


CHANDAIL AUTHENTIQUE



PRESENTED BY

CBOE
CHICAGO BOARD OPTIONS EXCHANGE



2009 - 10
CHICAGO BLACKHAWKS
MEDIA GUIDE



CREDITS



CREDITS

Editors Brandon Faber, Adam Kempenaar, Paul Kennedy, Adam Rogowin and John Sandberg
 Design, Layout and Production John Sandberg
 Cover Design Chris Weibring
 Editorial Assistance Brad Boron and Lauren Lang
 Photography Bill Smith, Rudy Ayasse and Getty Images
 Printing The Graphic Arts Studio, Inc.

© 2009 Chicago Blackhawks

The information contained in this publication was compiled by the Chicago Blackhawks and is provided as a courtesy to our media and fans, and may be used only for personal and editorial purposes. Any commercial use of this information without the prior written consent of the Chicago Blackhawks is prohibited.



TABLE OF CONTENTS

Credits 1
 Table of Contents 2-3
 Front Office Directory 4-5

LEADERSHIP

W. Rockwell "Rocky" Wirtz 8
 John F. McDonough 9
 Jay Blunk 10
 Stan Bowman 11
 Kevin Cheveldayoff 12
 Al MacIsaac 12
 Scotty Bowman 13
 Dale Tallon 13
 Marc Bergevin 14
 Mark Bernard 14
 Norm Maciver 14
 Mark Kelley 15
 Ron Anderson 15
 Michel Dumas 15
 Scouts/Hockey Operations 16
 Front Office Directors 17
 Front Office Staff 18-21
 Joel Quenneville 22-23
 John Torchetti 24
 Mike Haviland 25
 Stephane Waile 26
 Paul Goodman 26
 Brad Aldrich 27
 Paul Vincent 27
 Wade Flaherty 27
 Training & Medical Staff 28
 Equipment Staff 29

PLAYERS

Cam Barker 32-33
 Dave Bolland 34-35
 Troy Brouwer 36-37
 Adam Burish 38-39
 Dustin Byfuglien 40-41
 Brian Campbell 42-43
 Ben Eager 44-45
 Colin Fraser 46-47
 Niklas Hjalmarsson 48-49
 Marian Hossa 50-51
 Cristobal Huet 52-53
 Aaron Johnson 54-55
 Patrick Kane 56-57
 Duncan Keith 58-59
 Tomas Kopecky 60-61
 Andrew Ladd 62-63
 John Madden 64-65
 Brent Seabrook 66-67
 Patrick Sharp 68-69
 Brent Sopel 70-71
 Jonathan Toews 72-73
 Kris Versteeg 74-75
 Campbell/Hossa Statistics 76
 Huet Statistics 77
 Madden/Sharp Statistics 78
 Sopel Statistics 79

Game-by-Game Summaries 80-91
 Barker/Bolland 80
 Brouwer/Burish 81
 Byfuglien/Campbell 82
 Eager/Fraser 83
 Hjalmarsson/Hossa 84
 Huet/Johnson 85
 Kane/Keith 86
 Kopecky/Ladd 87
 Madden/Seabrook 88
 Sharp/Sopel 89
 Toews/Versteeg 90
 Dowell/Hendry/Niemi/Skille 91

In the System 92-105
 Akim Aliu 92
 Kyle Beach 92
 Dan Bertram 93
 Bryan Bickell 93
 Danny Bois 94
 Mike Brennan 94
 Evan Brophy 95
 Jonathan Carlsson 95
 Joe Charlebois 96
 Brian Connelly 96
 Corey Crawford 97
 Mark Cullen 97
 Simon Danis-Pepin 98
 Nathan Davis 98
 Jake Dowell 99
 Joe Fallon 99
 Jordan Hendry 100
 Adam Hobson 100
 Rob Klinkhammer 101
 Peter MacArthur 101
 Igor Makarov 102
 Antti Niemi 102
 Joe Palmer 103
 Richard Petiot 103
 Alec Richards 104
 Jean-Claude Sawyer 104
 Jack Skille 105
 Brennan Turner 105

Future Hawks 106-
 Chris Auger 106
 Braden Birch 106
 Daniel Delisle 106
 Byron Froese 107
 David Gilbert 107
 Joe Gleason 107
 Karel Hromas 108
 Dennis Istomin 108
 Marcus Kruger 108
 Tony Lagerstrom 109
 Shawn Lalonde 109
 Joe Lavin 109
 Peter Leblanc 110
 Dylan Olsen 110
 David Pacan 110
 Paul Phillips 111

Brandon Pirri 111
 Jakob Sindel 111
 Ben Smith 112
 Bill Sweatt 112
 Teigan Zahn 112

Future Draft Picks 113
 2009 NHL Draft Selections 114-115
 All-Time Draft Selections 116-125
 2009-10 Roster 126-129
 How the Hawks Were Built 130

2008-09 REVIEW

2008-09 Season Notes 132-134
 2008-09 Game Summaries 135-143
 Game-by-Game Results 144-145
 Team Scoring 146
 Home/Away Statistics 147
 Statistical Breakdown 148
 National Recognition 149
 Monthly Breakdown: Oct./Nov. 150
 Monthly Breakdown: Dec./Jan. 151
 Monthly Breakdown: Feb./March... 152
 Monthly Breakdown: April 153
 Injury Report 154
 Transactions 155
 Milestones 156
 Team Highs 157-158
 Individual Highs 159
 The Last Time 160
 2009 NHL All-Star Game 161
 NHL Winter Classic 2009 162
 Television/Radio Notes 163
 2008-09 Season Timeline 164-175

OPPONENTS

Anaheim Ducks 178-179
 Atlanta Thrashers 180-181
 Boston Bruins 182-183
 Buffalo Sabres 184-185
 Calgary Flames 186-187
 Carolina Hurricanes 188-189
 Colorado Avalanche 190-191
 Columbus Blue Jackets 192-193
 Dallas Stars 194-195
 Detroit Red Wings 196-197
 Edmonton Oilers 198-199
 Florida Panthers 200-201
 Los Angeles Kings 202-203
 Minnesota Wild 204-205
 Montreal Canadiens 206-207
 Nashville Predators 208-209
 New Jersey Devils 210-211
 New York Islanders 212-213
 New York Rangers 214-215
 Ottawa Senators 216-217
 Philadelphia Flyers 218-219
 Phoenix Coyotes 220-221
 Pittsburgh Penguins 222-223
 St. Louis Blues 224-225
 San Jose Sharks 226-227

GATE 3 TABLE OF CONTENTS

| | |
|-------------------------------|---------|
| Tampa Bay Lightning | 228-229 |
| Toronto Maple Leafs | 230-231 |
| Vancouver Canucks | 232-233 |
| Washington Capitals | 234-235 |
| Chicago Stadium History | 236 |

TRADITION

| | |
|-------------------------------------|---------|
| Retired Sweaters | 238-244 |
| Stan Mikita | 238 |
| Bobby Hull | 239 |
| Glenn Hall | 240 |
| Tony Esposito | 241 |
| Denis Savard | 242 |
| Pierre Pilote | 243 |
| Keith Magnuson | 244 |
| Through the Years | 245 |
| Trophy Winners | 246-249 |
| Stanley Cup Championships | 250-252 |
| 1933-1934 | 250 |
| 1937-1938 | 251 |
| 1960-1961 | 252 |
| Hall of Fame Inductees | 253 |
| NHL All-Star Teams | 254 |
| NHL All-Star Games in Chicago | 255 |

RECORDS

| | |
|--------------------------------|---------|
| Season-by-Season Results | 258-259 |
| Home/Away Results | 260-261 |
| Coaching Ledger | 262 |
| Vs. Defunct Clubs | 263 |
| Lifetime Leaders | 264-267 |
| Scoring Leaders | 268-269 |
| Single-Season Leaders | 270-271 |
| Hat Tricks | 272-275 |
| Shutouts | 276-281 |
| Penalty Shots | 282-283 |
| Double Figure Goal Games | 284 |
| Individual Records | 285-289 |
| Team Records | 290-294 |

PLAYOFFS

| | |
|--------------------------------|---------|
| 2009 Playoff Notes | 296 |
| 2009 Statistics | 297 |
| Statistical Breakdown | 298 |
| First Round Game Recaps | 299 |
| Second Round Game Recaps | 300 |
| Third Round Game Recaps | 301 |
| Playoffs Record | 302 |
| Vs. Opponent | 303-304 |
| Year-by-Year Results | 305-308 |
| Playoff Leaders | 309-310 |
| Hat Tricks | 311 |
| Overtime Goals | 312 |
| Goalies | 313-314 |
| Shutouts | 315 |
| Playoffs Summary | 316 |
| Individual Records | 317-319 |
| Team Records | 320-323 |
| Playoff Coaching Ledger | 324 |

HISTORY

| | |
|-------------------------|---------|
| Dates to Remember | 326-331 |
| 1926-27 | 332 |
| 1927-28 | 333 |
| 1928-29 | 334 |
| 1929-30 | 335 |
| 1930-31 | 336 |
| 1931-32 | 337 |
| 1932-33 | 338 |
| 1933-34 | 339 |
| 1934-35 | 340 |
| 1935-36 | 341 |
| 1936-37 | 342 |
| 1937-38 | 343 |
| 1938-39 | 344 |
| 1939-40 | 345 |
| 1940-41 | 346 |
| 1941-42 | 347 |
| 1942-43 | 348 |
| 1943-44 | 349 |
| 1944-45 | 350 |
| 1945-46 | 351 |
| 1946-47 | 352 |
| 1947-48 | 353 |
| 1948-49 | 354 |
| 1949-50 | 355 |
| 1950-51 | 356 |
| 1951-52 | 357 |
| 1952-53 | 358 |
| 1953-54 | 359 |
| 1954-55 | 360 |
| 1955-56 | 361 |
| 1956-57 | 362 |
| 1957-58 | 363 |
| 1958-59 | 364 |
| 1959-60 | 365 |
| 1960-61 | 366 |
| 1961-62 | 367 |
| 1962-63 | 368 |
| 1963-64 | 369 |
| 1964-65 | 370 |
| 1965-66 | 371 |
| 1966-67 | 372 |
| 1967-68 | 373 |
| 1968-69 | 374 |
| 1969-70 | 375 |
| 1970-71 | 376 |
| 1971-72 | 377 |
| 1972-73 | 378 |
| 1973-74 | 379 |
| 1974-75 | 380 |
| 1975-76 | 381 |
| 1976-77 | 382 |
| 1977-78 | 383 |
| 1978-79 | 384 |
| 1979-80 | 385 |
| 1980-81 | 386 |
| 1981-82 | 387 |
| 1982-83 | 388 |
| 1983-84 | 389 |
| 1984-85 | 390 |

| | |
|--------------------------------|---------|
| 1985-86 | 391 |
| 1986-87 | 392 |
| 1987-88 | 393 |
| 1988-89 | 394 |
| 1989-90 | 395 |
| 1990-91 | 396 |
| 1991-92 | 397 |
| 1992-93 | 398 |
| 1993-94 | 399 |
| 1994-95 | 400 |
| 1995-96 | 401 |
| 1996-97 | 402 |
| 1997-98 | 403 |
| 1998-99 | 404 |
| 1999-2000 | 405 |
| 2000-01 | 406 |
| 2001-02 | 407 |
| 2002-03 | 408 |
| 2003-04 | 409 |
| 2005-06 | 410 |
| 2006-07 | 411 |
| 2007-08 | 412 |
| All-Time Roster | 413-423 |
| All-Time Goalie Register | 424 |

MINORS

| | |
|--------------------------------|-----|
| Rockford Staff Directory | 426 |
| Rockford Coaching Staff | 427 |
| 2008-09 Statistics | 428 |
| 2009-10 Schedule | 429 |
| Toledo Staff Directory | 430 |
| Toledo Coaching Staff | 431 |
| 2009-10 Schedule | 432 |

NHL

| | |
|---|---------|
| 2008-09 Standings & Leaders | 434-435 |
| 2008-09 Award Finalists & Winners | 436 |
| 2009 Playoffs Bracket | 437 |
| 2009 NHL Draft Results | 438 |
| 2009-10 Critical Dates | 439 |
| On-Ice Officials | 440 |
| NHL Directory | 441 |
| NHL Club Directory | 442-444 |
| Playoff Alignment | 445 |

MEDIA

| | |
|-------------------------------------|---------|
| Media Information | 448 |
| Media Relations Staff | 449 |
| Television/Radio Broadcasters | 450-452 |
| Traveling Media | 453 |
| NHL Premiere 2009 | 454 |
| Blackhawks Convention | 455 |
| Youth Hockey | 456 |
| chicagoblackhawks.com | 457 |
| Training Camp Festival | 458 |
| United Center | 459 |
| United Center Seating Chart | 460 |

FRONT OFFICE DIRECTORY

MANAGEMENT

W. Rockwell "Rocky" Wirtz Chairman
John F. McDonough President
Jay Blunk Senior Vice President, Business Operations
Stan Bowman General Manager
Kevin Cheveldayoff Assistant General Manager
Al MacIsaac Sr. Dir. of Hockey Admin./Asst. to the Pres.
Dale Tallon Senior Advisor, Hockey Operations
Scotty Bowman Senior Advisor, Hockey Operations

COACHING STAFF

Joel Quenneville Head Coach
John Torchetti
Mike Haviland Assistant Coaches
Stephane Waite Goaltending Coach
Paul Godman Strength and Conditioning Coach
Paul Vincent Skating Coach
Brad Aldrich Video Coach
Bill Peters Head Coach, Rockford (AHL)
Ted Dent Assistant Coach, Rockford (AHL)
Wade Flaherty Developmental Goaltending Coach

HOCKEY OPERATIONS/SCOUTS

Marc Bergevin Director, Player Personnel
Mark Bernard GM, Minor League Affiliations
Norm Maciver Director of Player Development
Mark Kelley Director of Amateur Scouting
Ron Anderson Director of Player Recruitment
Michel Dumas Chief Amateur Scout
Tony Ommen Director, Team Services
Ian Gentile Scouting Coordinator
Mike Doneghey
Bruce Franklin
Tim Keon
Darrell May
Peter Nevin
Jad Ramsay
Ryan Stewart Amateur Scouts
Niklas Blomgren Head European Scout
Karl Pavlik
Ruslan Shabanov European Amateur Scouts
Dennis Bonvie
Gord Donnelly
Don Lever
Jim Pappin
Steve Smith Pro Scouts
Mats Hallin European Pro Scout
Corey Krawiec Intern, Hockey Operations

TRAINING/EQUIPMENT STAFF

Mike Gapski Head Athletic Trainer
Troy Parchman Equipment Manager
Pawel Prylinski Massage Therapist
Jeff Thomas Assistant Athletic Trainer
Clinton Reif Assistant Equipment Manager
Jim Heintzelman Equipment Assistant
DJ Jones Head Athletic Trainer, Rockford

Jared Schomburg Strength and Conditioning Coach, Rockford
David Cencer Video Coach, Rockford
Russ Holden Head Equipment Manager, Rockford
Tim Clive Assistant Equipment Manager, Rockford

MEDICAL STAFF

Michael Terry Head Team Physician - Orthopedics
William Harper Head Team Internist
..... University of Chicago Medical Center
Sherwin Ho
Martin Leland Team Physicians, Orthopedics
..... University of Chicago Medical Center
Ari Levy
Todd Stern Team Physicians, Internal Medicine
Russ Baer
Anthony LaVacca
Martin Marcus Team Dentists
Louise Sclafani Eye Doctor
Jim Gary Mental Skills Coach

COMMUNITY RELATIONS

Pete Hassen Sr. Dir., Market Develop. & Comm. Affairs
Annie Camins Director, Youth Hockey
Elizabeth Queen
Brooke Scheyer Coordinator, Community Relations
Ashley Hinton Youth Hockey Assistant
Joe Doyle Mascot Coordinator
Emily Jungles Intern, Community Relations

CORPORATE SPONSORSHIPS

Steve Waight Senior Director, Corporate Sponsorships
Kelly Smith Manager, Client Services
Sara Bailey
Steve McNelley
Rich Sommers
Bart Miller Account Executives, Corporate Sponsorships
Mark McGuire, Jr. Market Research Coordinator
Kristin Ludden Administrative Assistant, Client Services
Tom Phelan Intern, Corporate Sponsorships

EXECUTIVE STAFF

Julie Kavanaugh Sr. Exec. Assistant to GM/Hockey Ops.
Jillian Smith Executive Assistant to the President
Kayla Kindred Exec. Asst. to the Senior V.P., Business Ops.

FINANCE

TJ Skattum Director, Finance
Michael Dorsch Accounting Manager
Patricia Walsh Payroll Administrator

HUMAN RESOURCES

Marie Sutura Director, Human Resources
Kyleen King Human Resources Assistant

FRONT OFFICE DIRECTORY

MARKETING AND BUSINESS DEVELOPMENT/ GAME PRESENTATION

Dave Knickerbocker ... Sr. Exec. Dir., Marketing & Business
Patrick Dahl Manager, New Media & Advertising
Tom O'Grady Executive Producer, Game Presentation
Chris Weibring Graphic Designer
Scott Hanson Editor/Motion Graphics Designer
Brian Howe Coordinator, Event Marketing
A.J. Dolan Assistant, Marketing
Alex Seaton
Morgan Sharar-Stoppel Intern, Marketing
Matthew Dominick Intern, New Media/Video

MEDIA RELATIONS

Brandon Faber Director, Media Relations
Adam Rogowin Manager, Media Relations
Paul Kennedy Coordinator, Media Relations

NEW MEDIA AND PUBLICATIONS

Adam Kempenaar ... Director, New Media and Publications
John Sandberg Coordinator, Publications
Brad Boron Assistant, New Media & Publications
Lauren Lang Intern, New Media & Publications

TICKETING

Chris Werner ... Sr. Exec. Dir., Ticket & Business Develop.
James K. Bare Executive Director, Ticket Operations
Dan Rozenblat Director, Ticket Sales and Service
Steve DiLenardi Manager, Group Sales
Julie Lovins Senior Customer Service Manager
Trisha Ithal Season Ticket Services Manager

Liz Breuer
Brad Chase
Tracy Cunningham
Jordan Horst
T.R. Johnson
Janelle Miller
Cathy Moran
Kathie Raimondi
Aaron Salisbury
Andy Vardjian Customer Service Executives
Andy Roan
Jake Tuton
Greg Zinsmeister Account Executives, Ticket Sales
Eric Dumais
Nick Zombolas Account Executives, Group Sales
Allison Westfall Ticket Sales Administrator

BROADCASTERS

Pat Foley Television Play-By-Play
Eddie Olczyk Television Color Analyst
John Wiedeman Radio Play-By-Play
Troy Murray Radio Color Analyst
Steve Konroyd Television Studio Host
Judd Sirott Radio Studio Host

MISCELLANEOUS

Bill Smith Team Photographer
Rudy Ayasse Assistant Photographer
Frank Pellico Organist
Gene Honda Public Address Announcer
Harvey Wittenberg Press Box Announcer/Web Contributor





Every time the lamp is lit, so is your phone.

Keeping up with all the action, on and off the ice, with Blackhawks Text Alerts sent straight to your phone. Get the latest news, scores, stats, trades and injury reports. It's your connection to everything Blackhawks.

Sign up for text alerts at www.vtext.com.



Proud Sponsor of
the Chicago Blackhawks

America's Largest and Most Reliable Wireless Network

Call 1.800.2BUY.VZW

Click verizonwireless.com

Visit any store

Additional charges, compatible phone & coverage, which varies by feature/service, required. Always download content legally. Network details & coverage maps at verizonwireless.com. © 2009 Verizon Wireless. NHL is a registered trademark and NHL Mobile is a trademark of the National Hockey League. Chicago Blackhawks' logo is a trademark and Chicago Blackhawks' name is a registered trademark of the NHL teams. © NHL 2009. All Rights Reserved.

LEADERSHIP

A. F. S.
19





MANAGEMENT

LEADERSHIP



W. ROCKWELL WIRTZ CHAIRMAN

W. Rockwell "Rocky" Wirtz was named chairman of the Chicago Blackhawks and president of Wirtz Corporation on Oct. 5, 2007, following the passing of his father, William W. Wirtz, who served as president of the club for 41 years. In his role as chairman of the Blackhawks, he oversees all aspects of the club's operations with one goal in mind: winning a Stanley Cup championship.

When the Wirtz family purchased the Chicago Blackhawks in 1954, he was just two years old. "Rocky," as he is commonly called by family, friends and fans, grew up within the walls of the storied Chicago Stadium.

Along with the Blackhawks, Rocky's role as president of Wirtz Corporation extends to a vast array of businesses, including Wirtz Beverage Group, a leading national distributor of the world's top luxury and premium wine, spirits and beer brands. The company proudly represents those products in a growing list of markets that presently include Illinois, Iowa, Minnesota, Nevada and Wisconsin. The company, headquartered in Chicago, employs more than 3,000 professionals nationally. Wirtz Beverage Illinois is the state's leading wine and spirits distributor.

Rocky oversees Wirtz Realty which holds both commercial and residential properties, an insurance company and banks in Illinois and Florida. Wirtz is also the co-chairman of the Executive Committee of the United Center with Jerry Reinsdorf.

Continuing his family's commitment, Rocky is involved with numerous civic and charitable organizations as well as being active in fundraising endeavors.

His dedication and commitment to Chicago Blackhawk Charities is unwavering. Founded by his late father, Blackhawk Charities has donated millions of dollars to more than 20 organizations, including Amateur Hockey Association of Illinois, Rehabilitation Institute of Chicago, Chicago Children's Advocacy Center, National Runaway Switchboard, Dreams For Kids, Snow City Arts Foundation, Boys and Girls Clubs, Cathedral Shelter and more.

He currently serves as chairman of Wine and Spirits Wholesalers of America (WSWA), a national trade organization representing the wholesale tier of the wine and spirits industry. Rocky also serves on the Board of Trustees of the Field Museum and North Shore Country Day School in Winnetka, Illinois. He is also a former trustee of Loyola Academy in Wilmette, Illinois and a former trustee of Northwestern University where he established the Virginia Wadsworth Wirtz Endowment for Visiting Artists at Northwestern in honor of his grandmother.

Rocky earned a Bachelor of Science degree in Communications from Northwestern University in 1975. He and his wife, Marilyn, reside in the northern suburbs. He has three children: Daniel, Hillary and Kendall, one granddaughter, Rosemary. Marilyn has one daughter, Elizabeth.



GATE

3 1/2

MANAGEMENT



JOHN McDONOUGH **PRESIDENT**

John McDonough was named president of the Chicago Blackhawks on November 20, 2007. Under his guidance, in what *Forbes Magazine* has called the "The Greatest Sports-Business Turnaround Ever," the Blackhawks have moved quickly to revitalize the team's profile and re-energize its fan base.

Under McDonough's leadership, the Blackhawks became one of the biggest sports stories of the year, earning a coveted nomination for *SportsBusiness Journal's* 2009 Professional Sports Team of the Year. Entering the 2009-10 season, the Blackhawks have entertained 51 consecutive capacity crowds at the United Center and have grown a season ticketholder base from 3,400 to over 14,000 in under a year. For the first time in franchise history, the Blackhawks welcomed over 1,000,000 fans to the United Center during a single season in 2008-09 (1,052,261), while establishing an NHL club record by attracting a league-leading average of 21,783 to their 40 home dates at the United Center.

McDonough was also instrumental in bringing NHL 2009 Winter Classic to Chicago, a contest which matched up the Blackhawks and Detroit Red Wings in front of 40,818 fans at Wrigley Field on Jan. 1, 2009. The game drew an 11.8 overnight rating and a 21 share on NBC in Chicago and over 4.4 million U.S. viewers overall, making it the most-watched NHL game in almost 34 years, according to Nielsen Media Research.

Shortly after his arrival, the club welcomed back Blackhawks legends and Hall of Famers Bobby Hull, Stan Mikita and Tony Esposito as official team ambassadors and instituted the annual Blackhawks Convention, the first of its kind in the National Hockey League. In addition, in a landmark partnership with Comcast SportsNet and WGN Television, the Blackhawks announced that all 82 regular season games would be televised for the first time in franchise history in 2008-09. The Blackhawks also announced an exciting new radio partnership with arguably the most prominent call letters in North America as "The Voice of Chicago," *News/Talk 720 WGN Radio*.

Prior to joining the Blackhawks, McDonough served as president of the Chicago Cubs. During his tenure, the Cubs won the 2007 National League Central Division while setting an all-time franchise attendance record. As the Cubs chief, and in his previous role as senior vice president of marketing and broadcasting, he was widely viewed as a sports marketing and management innovator who played a major role in growing the Cubs' fan base and attracting sponsorships for one of the most successful pro sports franchises in America.


During his 24 years with the Cubs organization, the club consistently reached record attendance and revenue figures. In addition, McDonough was the architect of the celebrity "guest conductor" 7th inning stretch concept at Wrigley Field and created the annual Cubs Convention, which is now viewed as a prototype for professional team and league fan festivals.

With McDonough's many achievements have also come several honors and awards, including Major League Baseball's Marketing Excellence Award; the Chicago Baseball Veterans Committee Man of the Year; Chicago Baseball Executive of the Year; and America's Top Ten Marketing Executives by *Promo Magazine*.

He has also been recognized with the St. Mary's University Alumni Appreciation Award; the Bill Vecek Lifetime Achievement Award; the 2008 Executive of the Year Award by the Chicago chapter of the Public Relations Society of America; and was named to the Chicagoland Sports Hall of Fame in 2008.

McDonough sits on the Board of Governance at Notre Dame High School, the Advisory board of directors for the Illinois chapter of Juvenile Diabetes Research Foundation International, the Faculty Advisory Board at Northwestern University for Master of Arts in Sports Administration, the National Hockey League Club Business Advisory Board and the National Hockey League Board of Governors.

A Chicago native, McDonough is a graduate of Notre Dame High School in Niles, Ill., and St. Mary's University in Winona, Minn. He currently resides in the Northwest suburbs with his wife, Karen. They have three children, Colleen, Ryan and Michael.





MANAGEMENT

LEADERSHIP



JAY BLUNK SENIOR VICE PRESIDENT, BUSINESS OPERATIONS

Jay Blunk enters his third season as the Chicago Blackhawks' senior vice president of business operations after joining the team on January 3, 2008.

A 22-year Chicago Cubs front office veteran, Blunk has engineered broad changes to the business landscape of the Blackhawks, adopting the general business philosophy of fan accessibility and bold, innovative strategies. In recognition of the teams' achievements, the Blackhawks earned a nomination for SportsBusiness Journal's 2009 Professional Sports Team of the Year.

In 2008-09, the Blackhawks became one of professional sports' biggest success stories, in what Forbes.com dubbed "arguably the most remarkable turnaround in the history of sports in the United States." During the 2008-09 season, the Blackhawks drew more than 1 million fans (1,052,261) for the first time in franchise history, set a league record by attracting an average of 21,783 fans to their 40 United Center contest and surpassed the franchise regular-season attendance record of 835,972. Dating back to the 2007-08 campaign, the Blackhawks have entertained 51 consecutive capacity crowds, the franchise's season ticket base has risen to more than 14,000 and merchandise sales have increased by 317 percent.

Blunk also worked in partnership with Blackhawks president John McDonough, Chicago Cubs officials and NHL officials to bring the NHL Winter Classic 2009 to Wrigley Field, an event which matched up the Blackhawks and Detroit Red Wings in front of 40,818 fans on January 1, 2009. The television broadcast of the game drew an 11.8 overnight rating and a 21 share on NBC 5 in Chicago and 4.4 million U.S. viewers overall, making it the most-watched NHL game in 34 years, according to Nielsen Media Research.

In his initial months with the Blackhawks, Blunk worked to secure the radio broadcast rights with new broadcast partner WGN News/Talk 720, in addition to working with the Hawks' marketing department in hiring Ogilvy as the team's new advertising agency and creating the Blackhawks Heritage Series, which honored Blackhawks greats throughout the season, achieving the overall business goal of building a bridge to the heritage of the franchise. Blunk also led sweeping changes across the Blackhawks' media channels, including the development of Blackhawks TV, the redesign of the Blackhawks' publications and chicagoblackhawks.com.

Blunk has overseen new concepts such as the Blackhawks Training Camp Festival, which includes the "Mad Dash to Madison" run and skate, 3-on-3 street hockey tournament and behind-the-scenes look at a Hawks practice. Blunk also developed first-of-their-kind cross-promotional partnerships with both the Chicago Cubs and White Sox, as well as a wealth of other civic organizations, which built the foundation for a 12-month-a-year marketing strategy.

During his tenure with the Cubs, Blunk held several marketing, sales, branding, promotions and advertising positions, the last of which was vice president in charge of marketing and broadcasting. He was responsible for the development of a wealth of promotional events over his more than two decades at Wrigley Field. Blunk was also a member of the Cubs organization when they drew over three million fans every season since 2003, setting the team's all-time record for attendance in 2007.

Blunk joined the Cubs after graduating from Illinois State University in 1986. He came to the Blackhawks after directing many of the Cubs' successful marketing strategies and is widely-viewed in the industry as an energetic sports marketing innovator.

Blunk serves on the Board of Directors for Chicago Blackhawk Charities, which supports programs and institutions throughout Illinois that work towards creating a better tomorrow for the youth of today. Blunk and his wife, Marci, have three children: Brandon, Maggie and Cameron.





STAN BOWMAN GENERAL MANAGER

Stan Bowman was named the ninth General Manager in Blackhawks history on July 14, 2009. Prior to being named General Manager, Bowman served for eight years in the Blackhawks operations department, most recently as Assistant General Manager, Hockey Operations (2007-09).

Bowman and his father Scotty are part of an elite group, becoming just the seventh father-son GM tandem in the history of the National Hockey League.

Stan, 36, originally joined the Blackhawks in 2001, serving for four seasons as Special Assistant to the General Manager before being promoted to Director of Hockey Operations, a role he served in for two years (2005-07). In his most recent role as Assistant General Manager, Hockey Operations, Bowman attended to the day-to-day administration of the Blackhawks' hockey operations department with his primary responsibilities including all CBA-related matters such as contract negotiations, free agency, salary arbitration, player movement and player assignment. He also tracked the progress of the Blackhawks prospects by working closely with the staff of the club's minor league affiliate in Rockford, while also assisting with player evaluation, prospect development and professional and amateur scouting.

Bowman played an integral part in the recent major free agent signings of Marian Hossa, Tomas Kopecky and John Madden in 2009 and Brian Campbell and Cristobal Huet in 2008 while weighing in on the decision making that brought players such as Patrick Sharp, Kris Versteeg and Andrew Ladd to the club in trades.

Bowman graduated from the University of Notre Dame in 1995 with degrees in Finance and Computer Applications. When he arrived at the Blackhawks in 2001, Bowman worked extensively on financial budgets and developing programs to track player movement and player evaluation. He was born in Montreal where his father, legendary National Hockey League fixture and Blackhawks Senior Advisor Scotty Bowman was coaching at the time.

Stan and his wife Suzanne have two sons, Will and Camden.





HOCKEY OPERATIONS

LEADERSHIP



KEVIN CHEVELDAYOFF **ASSISTANT GENERAL MANAGER**

Kevin Cheveldayoff enters his first season as Blackhawks assistant general manager after being named to the position on August 3, 2009.

"We are excited to be bringing Kevin on board, his track record at the American Hockey League level is un-matched," said GM Stan Bowman. "Our organization is committed to winning and Kevin is the perfect addition to help us reach our ultimate goal of winning the Stanley Cup."

Cheveldayoff spent the previous 12 seasons as the general manager of the American Hockey League's Chicago Wolves, guiding the franchise to four league championships, which included the 2008 and 2002 AHL Calder Cups and 2000 and 1998 IHL Turner Cups. Overall, the Blaine Lake, Saskatchewan native has been a part of six league championships during his 15-year management career, which includes two Turner Cups in three seasons as the assistant vice president of hockey operations and assistant coach for the Denver and Utah Grizzlies (1995-96).

Cheveldayoff was the architect of 12 Wolves teams that compiled a .615 regular-season winning percentage (544-320-114) and ten postseason berths from 1997 to 2009. Eight of those clubs reached the 100-point mark during the regular season while earning four division titles and six postseason conference championships.

Originally drafted by the New York Islanders with their first pick (16th overall) in the 1988 NHL Entry Draft, Cheveldayoff began his career in the AHL with the Capital District Islanders, serving as the alternate captain from 1991 to 1993. He held the same role with the Salt Lake Golden Eagles in 1993-94, earning the team's "Unsung Hero Award" after racking up a career-high 216 penalty minutes in 73 games. Known as a defensive defenseman during his playing days, a knee injury cut his professional career short after five seasons.

Cheveldayoff and his wife, Janet, have one son, Chase, and one daughter, Alexi.



AL MacISAAC **SENIOR DIRECTOR, HOCKEY ADMINISTRATION/ ASSISTANT TO THE PRESIDENT**

Al MacIsaac enters his tenth season as a member of the Blackhawks hockey operations department, and his second as senior director of hockey administration / assistant to the president, previously serving as director of player evaluation. He was named to his current position on December 8, 2008.

In 1994, MacIsaac joined the Norfolk Admirals' front office as the assistant general manager. He was named general manager of hockey operations for the Admirals in July 1996. In 1997-98, the Admirals, then the Blackhawks' minor league

affiliate, won their third ECHL Championship.

A native from Antigonish, Nova Scotia, MacIsaac was the Buffalo Sabres' 12th-round draft choice in 1987. He attended St. Francis Xavier University in Nova Scotia for four years, where he tallied 112 career points (54 goals, 58 assists).

After college, he joined the Hampton Roads Admirals as a defenseman for the 1991-92 season and led the team with a +33 rating. He represented the Admirals in the 1993 ECHL All-Star Game. During that same season, MacIsaac made appearances with the AHL's Baltimore Skipjacks and Cape Breton Oilers.

MacIsaac has won four titles in his career, and three as a player: the CHL's Memorial Cup (1987), the ECHL Championship (1992) and the Calder Cup (1993).

Al and his wife, Dawn, have three daughters, Madison, Delaney and Emersyn and reside in Virginia Beach, Virginia.



HOCKEY OPERATIONS



SCOTTY BOWMAN **SENIOR ADVISOR, HOCKEY OPERATIONS**

Scotty Bowman enters his second season with the Blackhawks after being named senior advisor, hockey operations on July 31, 2008. A part of 11 Stanley Cup-winning teams, including nine as a head coach, Bowman brings 41 years of hockey experience to the Blackhawks.

Bowman, a Montreal native, is the NHL's all-time leader with 1,224 regular-season wins and 223 postseason victories. Prior to joining the Blackhawks, Bowman served as a consultant in the Detroit Red Wings front office for seven years.


Inducted into the Hockey Hall of Fame as a builder in 1991, Bowman is the only man in the history of the sport to lead three different teams to the Stanley Cup and has reached the league finals 13 times as a bench boss. He has captured the Cup with the Montreal Canadiens (1973, 1976, 1977, 1978 and 1979), Pittsburgh Penguins (1992) and Red Wings (1997, 1998 and 2002). He served as the director of player development on Pittsburgh's 1991 Stanley Cup-winning club and most recently celebrated his 11th league title with the Red Wings in 2007-08.

Bowman has coached an NHL-record 2,141 contests and has captured the Jack Adams Award as the league's best coach twice (1977 and 1996). He also spent time as head coach of both the St. Louis Blues (1967-71) and Buffalo Sabres (1979-87), while guiding his squads to the postseason in 29 of his 30 years as a head coach.

Bowman broke into coaching after a head injury ended his playing career in juniors and accepted his first NHL head coaching gig with the St. Louis Blues during their expansion season in 1967-68 at the age of 34.

He is also a 2004 member of the Canadian Sports Hall of Fame. Other major awards include the Lester Patrick Trophy in 2001, presented by the NHL and USA Hockey for outstanding service to hockey in the United States, and the Wayne Gretzky Award of Excellence, presented to him in 2002 by the United States Hockey Hall of Fame.

He and his wife, Suella, have five children, including son Stan, who was named the ninth general manager in franchise history on July 14, 2009.



DALE TALLON **SENIOR ADVISOR, HOCKEY OPERATIONS**

Dale Tallon enters his first season as senior advisor, hockey operations, having been appointed to the position on July 14, 2009. Tallon's relationship with the Blackhawks spans four decades as a player, broadcaster and front office member. He most recently held the title of general manager from June 2005 through July 2009.

Previously, Tallon served as assistant general manager, having been named to the position on November 5, 2003. He also served four years (1998-2002) as director of player personnel before he returned to the radio and television booth prior to the 2002-03 season as color analyst for Blackhawks hockey.

A defenseman, Tallon was Vancouver's first-round selection (2nd overall) in the 1970 NHL Entry Draft. The Noranda, Quebec native immediately jumped into the NHL with the Canucks in the 1970-71 season, scoring 56 points (14 goals, 42 assists) as a rookie. He recorded a career-high 17 goals in 69 games with Vancouver during the 1971-72 season and appeared in the 1971 and 1972 NHL All-Star Games. In 1972, Tallon was picked as an alternate for Team Canada at the 1972 Summit Series against the USSR.

Tallon was traded to Chicago for Jerry Korab and Gary Smith on May 14, 1973. During his five-year Blackhawks career (1973-78), Tallon scored 44 goals and added 112 assists for 156 points with 296 penalty minutes, often sharing the blue line with Keith Magnuson. Tallon was dealt to Pittsburgh on October 9, 1978 for a second-round choice (Ken Solheim) in the 1980 NHL Entry Draft, where he finished his career two years later.

During his 10-year NHL career, Tallon scored 98 goals and added 238 assists for 336 points in 642 games. After retiring following the 1979-80 NHL season, Tallon served as color analyst for the Blackhawks' radio and television broadcasts for 16 seasons.

Tallon and his wife, Meg, have two daughters, Lauren and Kristen, and reside in the northern suburbs.

LEADERSHIP



HOCKEY OPERATIONS

LEADERSHIP



MARC BERGEVIN DIRECTOR, PLAYER PERSONNEL

Marc Bergevin enters his fourth season with the Blackhawks and first season as the team's director of player personnel after being named to the position on July 15, 2009. Bergevin has held various other positions in the organization, most recently as assistant coach under Joel Quenneville last season.

In his current role, the Montreal native will oversee both the pro and amateur scouting departments while monitoring the progress of the organization's prospects, reporting directly to Blackhawks GM Stan Bowman.

Prior to being an assistant coach, Bergevin served three seasons with the Blackhawks' scouting staff. Bergevin served as director of pro scouting during the 2007-08 season.

Originally drafted by the Blackhawks in the third round (60th overall) of the 1983 Entry Draft, Bergevin spent 20 seasons in the National Hockey League as a defenseman, collecting 181 points (36 goals, 145 assists) in 1,191 games with Chicago (1984-89), the New York Islanders (1989-90), Hartford Whalers (1990-92), Tampa Bay Lightning (1992-95; 2002-03), Detroit Red Wings (1995-96), St. Louis Blues (1996-2001; 2001-02) and Pittsburgh Penguins (2000-01; 2002-03).

Bergevin also skated in 80 career Stanley Cup Playoff contests with five different teams, recording 9 points (3 goals, 6 assists) and 52 penalty minutes.

Bergevin and his wife, Ruth, reside in San Diego and have three children: two sons, Wes and Rhett, and a daughter, Elle.



MARK BERNARD GENERAL MANAGER, MINOR LEAGUE AFFILIATIONS

Mark Bernard enters his second season as the Blackhawks' general manager of minor league affiliations after being named to the position on July 3, 2008.

In his role, Bernard oversees all day-to-day operations of Chicago's American Hockey League affiliate, the Rockford IceHogs. Bernard previously held the title of the IceHogs' general manager (2006-08).

Bernard joined the Blackhawks from the AHL's Norfolk Admirals, where he served as vice president and assistant general manager. He joined the Admirals organization in June 2006 as assistant general manager and was named interim vice president in October 2006 before his appointment to vice president one month later.

In 2008, the Ontario native was named the winner of the James C. Hendy Memorial Award as the American Hockey League's most outstanding executive.

Bernard played parts of 14 professional seasons as a goaltender, which included stops in the AHL, ECHL, CHL and CoHL. He helped the ECHL's Hampton Roads Admirals capture consecutive Kelly Cups in 1991 and 1992, earning playoff MVP honors in '92. After his playing career, he coached the United Hockey League's Rockford IceHogs in 2003-04 and the EIHL's (United Kingdom) Basingstoke Bison from 2004 to 2006.

Mark and his wife, Julie, reside in Rockford and have two children, Jackson and MacKenzie.




NORM MACIVER DIRECTOR OF PLAYER DEVELOPMENT

Norm Maciver enters his second season with the Blackhawks after being named the team's director of player development on July 1, 2008. Maciver brings more than 20 years of professional hockey experience to the Blackhawks as both an NHL player and coach.

After retiring from professional hockey in 1999, Maciver returned to the University of Minnesota-Duluth, where he was a two-time first-team All-American, to become a graduate assistant coach for the Bulldogs. He joined the American Hockey League's Springfield Falcons as an assistant coach in 2000 and became an assistant coach for the Boston Bruins in 2003.

As an NHL player, Maciver played in 500 career games and scored 285 points (55 goals, 230 assists), with stops in New York, Hartford, Edmonton, Ottawa, Pittsburgh, Winnipeg and Phoenix. Maciver was given the AHL's Eddie Shore Award as the league's best defenseman in 1991 and won the IHL's Turner Cup with the Houston Aeros in 1999.

Maciver and his wife, Lisa, reside in Minnesota with their five children: son Steven and daughters Danielle, Jordan, Jenna and Brooke.



MARK KELLEY **DIRECTOR, AMATEUR SCOUTING**

Mark Kelley enters his fourth season with the Blackhawks, and his second as the team's director of amateur scouting.

Kelley, a 20-year scouting veteran, joined the Blackhawks in 2006 as an amateur scout. Before joining the team, he worked for the Pittsburgh Penguins (1993-2006) and Quebec Nordiques (1988-1994) in an amateur scouting capacity, traveling throughout Europe and North America in search of hockey's best young talent. He also served as assistant general manager of Russia's CSKA Red Army team in Moscow (1993-95).

A 1980 graduate of Colby College, Kelley spent three years playing hockey in the Austrian League in Europe before returning as an assistant coach for his alma mater.

Kelley and his wife, Sabrina, live in Canton, Michigan, with their sons, Kyle and Tyler.



RON ANDERSON **DIRECTOR, PLAYER RECRUITMENT**

Ron Anderson enters his 10th season with the Blackhawks and his second as the team's director of player recruitment after previously serving as an amateur scout.

A Moncton, New Brunswick native, Anderson spent 18 years on the coaching staff of Merrimack College, including 15 as head coach (1983-1998), where he won three consecutive ECAC championships and achieved an undefeated season in 1987-88. Anderson had a five-year professional career with Boston (1972-74), Washington (1974-76) and Vienna (1977-78). He also racked up 173 points (88 goals, 85 assists) in 185 career American Hockey League games with the Boston Braves, Richmond Robins and New Haven Nighthawks from 1972-76 and was named the league's rookie of the year in 1973.

A 1974 graduate of Boston University, Anderson won back-to-back NCAA championships as a player in 1971 and 1972.



MICHEL DUMAS **CHIEF AMATEUR SCOUT**

Michel Dumas enters his 33rd year as a member of the Blackhawks' scouting staff, and his 18th as chief amateur scout.

In his current role, Dumas watches hundreds of junior hockey games each season in preparation for the annual National Hockey League Entry Draft. The Blackhawks have built a solid foundation for the future of the organization as players acquired in the draft, including Patrick Kane, Jonathan Toews, Duncan Keith and many others, have developed and made sizeable contributions in the NHL.

Dumas, a goaltender, saw little action in the NHL playing behind the Hall of Famer and Blackhawks ambassador Tony Esposito. He played parts of two seasons (1974-75, '76-77) in Chicago, posting a 2-1-2 record with a 3.98 goals against average in eight career games. In '74-75 he posted a 2-0-0 record with a 3.74 GAA in three games.

Michel and his wife, Paule, live in Quebec.



HOCKEY OPERATIONS

LEADERSHIP



TONY OMMEN
DIRECTOR, TEAM SERVICES



IAN GENTILE
SCOUTING COORDINATOR



JULIE KAVANAUGH
SR. EXECUTIVE ASSISTANT TO GM/HOCKEY OPERATIONS



NIKLAS BLOMGREN
HEAD EUROPEAN AMATEUR SCOUT



DENNIS BONVIE
PRO SCOUT



MIKE DONEGHEY
AMATEUR SCOUT



GORD DONNELLY
PRO SCOUT



BRUCE FRANKLIN
AMATEUR SCOUT



MATS HALLIN
EUROPEAN PRO SCOUT



TIM KEON
AMATEUR SCOUT

GATE HOCKEY OPERATIONS



DON LEVER
PRO SCOUT



DARRELL MAY
AMATEUR SCOUT



PETER NEVIN
AMATEUR SCOUT



JIM PAPPIN
PRO SCOUT



KARL PAVLIK
EUROPEAN AMATEUR
SCOUT



JAD RAMSAY
AMATEUR SCOUT



RUSLAN SHABANOV
EUROPEAN AMATEUR
SCOUT



STEVE SMITH
PRO SCOUT



RYAN STEWART
AMATEUR SCOUT

LEADERSHIP



FRONT OFFICE DIRECTORS

LEADERSHIP



JAMES K. BARE
EXECUTIVE DIRECTOR,
TICKET OPERATIONS



ANNIE CAMINS
DIRECTOR, YOUTH HOCKEY



BRANDON FABER
DIRECTOR, MEDIA
RELATIONS



PETE HASSEN
SR. DIR., MARKET DEVELOPMENT
& COMMUNITY AFFAIRS



ADAM KEMPEENAAR
DIRECTOR, NEW MEDIA &
PUBLICATIONS



DAVE KNICKERBOCKER
SR. EXEC. DIR., MARKETING
& BUSINESS DEVELOPMENT



DAN ROZENBLAT
DIRECTOR, TICKET SALES
& SERVICE



TJ SKATTUM
DIRECTOR, FINANCE



MARIE SUTERA
DIRECTOR, HUMAN
RESOURCES



STEVE WAIGHT
SR. DIRECTOR, CORPORATE
SPONSORSHIPS



CHRIS WERNER
SR. EXEC. DIRECTOR,
TICKET & BUSINESS
DEVELOPMENT

GATE FRONT OFFICE STAFF



SARA BAILEY
ACCOUNT EXECUTIVE,
CORPORATE SPONSORSHIPS



BRAD BORON
ASSISTANT, NEW MEDIA &
PUBLICATIONS



LIZ BREWER
CUSTOMER SERVICE
EXECUTIVE



BRAD CHASE
CUSTOMER SERVICE
EXECUTIVE



TRACY CUNNINGHAM
CUSTOMER SERVICE
EXECUTIVE



PATRICK DAHL
MANAGER, NEW MEDIA &
ADVERTISING



STEVE DILENARDI
MANAGER, GROUP SALES



A.J. DOLAN
ASSISTANT, MARKETING



MICHAEL DORSCH
ACCOUNTING MANAGER



JOE DOYLE
MASCOT COORDINATOR



ERIC DUMAIS
ACCOUNT EXECUTIVE,
GROUP SALES



SCOTT HANSON
EDITOR/MOTION
GRAPHICS DESIGNER



ASHLEY HINTON
YOUTH HOCKEY
ASSISTANT



JORDAN HORST
CUSTOMER SERVICE
EXECUTIVE



BRIAN HOWE
COORDINATOR, EVENT
MARKETING



TRISHA ITHAL
MANAGER, SEASON TICKET
SERVICES

LEADERSHIP



FRONT OFFICE STAFF

LEADERSHIP



T.R. JOHNSON
CUSTOMER SERVICE
EXECUTIVE



PAUL KENNEDY
COORDINATOR, MEDIA
RELATIONS



KAYLA KINDRED
EXECUTIVE ASSISTANT TO
THE SENIOR VP, BUS. OPS.



KYLEEN KING
ASSISTANT, HUMAN
RESOURCES



JULIE LOVINS
SENIOR MANAGER,
CUSTOMER SERVICE



KRISTIN LUDDEN
ADMINISTRATIVE ASSISTANT,
CLIENT SERVICES



MARK MCGUIRE, JR.
COORDINATOR, MARKET
RESEARCH



STEVE MCNELEY
ACCOUNT EXECUTIVE,
CORPORATE SPONSORSHIPS



BART MILLER
ACCOUNT EXECUTIVE,
CORPORATE SPONSORSHIPS



JANELLE MILLER
CUSTOMER SERVICE
EXECUTIVE



CATHY MORAN
CUSTOMER SERVICE
EXECUTIVE



TOM O'GRADY
EXECUTIVE PRODUCER,
GAME PRESENTATION



ELIZABETH QUEEN
COORDINATOR,
COMMUNITY RELATIONS



KATHIE RAIMONDI
CUSTOMER SERVICE
EXECUTIVE



ANDY ROAN
ACCOUNT EXECUTIVE,
TICKET SALES



ADAM ROGOWIN
MANAGER, MEDIA
RELATIONS

GATE FRONT OFFICE STAFF



AARON SALSURY
CUSTOMER SERVICE
EXECUTIVE



JOHN SANDBERG
COORDINATOR,
PUBLICATIONS



BROOKE SCHEYER
COORDINATOR,
COMMUNITY RELATIONS



JILLIAN SMITH
EXECUTIVE ASSISTANT
TO THE PRESIDENT



KELLY SMITH
MANAGER,
CLIENT SERVICES



RICH SOMMERS
ACCOUNT EXECUTIVE,
CORPORATE SPONSORSHIPS



JAKE TUTON
ACCOUNT EXECUTIVE,
TICKET SALES



ANDY VARDIJAN
CUSTOMER SERVICE
EXECUTIVE



PATRICIA WALSH
PAYROLL ADMINISTRATOR



CHRIS WEIBRING
GRAPHIC DESIGNER



ALLISON WESTFALL
ADMINISTRATOR,
TICKET SALES




GREG ZINSMEISTER
ACCOUNT EXECUTIVE,
TICKET SALES



NICK ZOMBOLAS
ACCOUNT EXECUTIVE,
GROUP SALES

COACHING STAFF

LEADERSHIP



JOEL QUENNEVILLE HEAD COACH

Joel Quenneville enters his second season with the Blackhawks after being named the 37th head coach in franchise history on October 16, 2008. He originally joined the organization as a pro scout in September 2008.

In his first season as the Blackhawks' bench boss, Quenneville guided the team to its first playoff appearance since 2001, taking them all the way to the Western Conference Finals before losing in five games to Detroit. In Quenneville's 78 regular-season games as Blackhawks head coach, the team compiled a record of 45-22-11 and earned the conference's fourth seed in the 2009 Stanley Cup

Playoffs.

Quenneville has been a proven winner throughout his career, registering a .597 regular-season winning percentage (483-305-129) in parts of 12 years as a head coach in the NHL, including seven full seasons with the St. Louis Blues (1996-2004) and three with the Colorado Avalanche (2005-08). The Windsor, Ontario native has guided ten of his 12 teams to the postseason, which includes reaching at least the second round on seven occasions.

One of only three men in the history of the NHL to have played in and coached 800 or more games, Quenneville has notched at least 40 wins in eight of his nine full seasons as a head coach, which includes a career-best 51 victories – and 113 points – in 1999-2000 with St. Louis when the team captured the President's Trophy for the league's best record. He is the winningest coach in Blues history, having compiled a 307-191-95 record at that post. Quenneville was awarded the 2000 Jack Adams Trophy as the league's top coach and also served as the head coach of the North American All-Stars at the 2001 NHL All-Star Game.

Quenneville was drafted by the Toronto Maple Leafs in the first round (21st overall) of the 1978 NHL Entry Draft. He spent 13 seasons as an NHL defenseman, netting 54 goals, 136 assists, 190 points and 705 penalty minutes in 803 career games with the Toronto Maple Leafs (1979-80), Colorado Rockies (1980-82), New Jersey Devils (1982-83), Hartford Whalers (1983-90) and Washington Capitals (1990-91).

He retired as an active player after the 1991-92 season, when he served as a player-coach for the American Hockey League's St. John's Maple Leafs. Quenneville broke into coaching with the AHL's Springfield Indians before serving as an assistant coach for the Quebec Nordiques/Colorado Avalanche organization for two and a half seasons. He helped Colorado capture the 1996 Stanley Cup in that position before accepting his first NHL head coaching job with St. Louis for the 1996-97 campaign.

Quenneville and his wife, Elizabeth, have three children: Dylan, Lily and Anna.



GATE COACHING STAFF

LEADERSHIP

NHL HEAD COACH

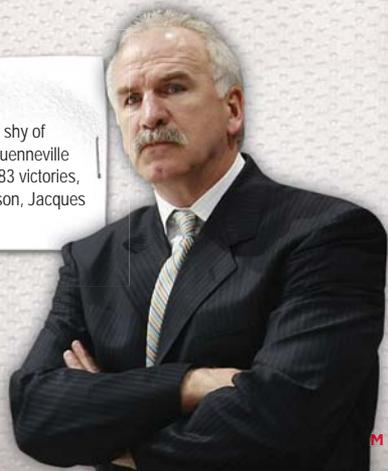
| SEASON | CLUB | LEAGUE | REGULAR SEASON | | | | | PLAYOFFS | | | | | SEASON NOTES |
|---------|-----------|--------|----------------|-----|-----|------|------|----------|----|----|------|------|----------------------|
| | | | GC | W | L | T/OT | PCT | GC | W | L | T/OT | PCT | |
| 1996-97 | St. Louis | NHL | 80 | 40 | 18 | 22 | .538 | 6 | 2 | 4 | - | .333 | Lost in first round |
| 1997-98 | St. Louis | NHL | 82 | 45 | 29 | 8 | .598 | 10 | 6 | 4 | - | .600 | Lost in second round |
| 1998-99 | St. Louis | NHL | 82 | 37 | 32 | 13 | .530 | 13 | 6 | 7 | - | .462 | Lost in second round |
| 1999-00 | St. Louis | NHL | 82 | 51 | 19 | 12 | .695 | 7 | 3 | 4 | - | .429 | Lost in first round |
| 2000-01 | St. Louis | NHL | 82 | 43 | 22 | 17 | .628 | 15 | 9 | 6 | - | .600 | Lost in conf. final |
| 2001-02 | St. Louis | NHL | 82 | 43 | 27 | 12 | .598 | 10 | 5 | 5 | - | .500 | Lost in second round |
| 2002-03 | St. Louis | NHL | 82 | 41 | 24 | 17 | .604 | 7 | 3 | 4 | - | .429 | Lost in first round |
| 2003-04 | St. Louis | NHL | 61 | 29 | 23 | 9 | .549 | - | - | - | - | - | (replaced midseason) |
| 2005-06 | Colorado | NHL | 82 | 43 | 30 | 9 | .579 | 9 | 4 | 5 | - | .444 | Lost in second round |
| 2006-07 | Colorado | NHL | 82 | 44 | 31 | 7 | .579 | - | - | - | - | - | Did Not Qualify |
| 2007-08 | Colorado | NHL | 82 | 44 | 31 | 7 | .579 | 10 | 4 | 6 | - | .400 | Lost in second round |
| 2008-09 | CHICAGO | NHL | 78 | 45 | 22 | 11 | .577 | - | - | - | - | - | Lost in conf. final |
| TOTALS | | | 957 | 483 | 305 | 129 | .597 | 87 | 42 | 45 | - | .482 | |

NHL PLAYER

| SEASON | CLUB | LEAGUE | REGULAR SEASON | | | | | PLAYOFFS | | | | |
|------------|---------------|--------|----------------|----|-----|-----|-----|----------|---|---|-----|-----|
| | | | GP | G | A | PTS | PIM | GP | G | A | PTS | PIM |
| 1975-76 | Windsor | OHA | 66 | 15 | 33 | 48 | 61 | - | - | - | - | - |
| 1976-77 | Windsor | OHA | 65 | 19 | 59 | 78 | 169 | - | - | - | - | - |
| 1977-78 | Windsor | OHA | 66 | 27 | 76 | 103 | 114 | - | - | - | - | - |
| 1978-79 | New Brunswick | AHL | 16 | 1 | 10 | 11 | 10 | - | - | - | - | - |
| | Toronto | NHL | 61 | 2 | 9 | 11 | 60 | 6 | 0 | 1 | 1 | 4 |
| 1979-80 | Toronto | NHL | 32 | 1 | 4 | 5 | 24 | - | - | - | - | - |
| | Colorado | NHL | 35 | 5 | 7 | 12 | 26 | - | - | - | - | - |
| 1980-81 | Colorado | NHL | 71 | 10 | 24 | 34 | 86 | - | - | - | - | - |
| 1981-82 | Colorado | NHL | 64 | 5 | 10 | 15 | 55 | - | - | - | - | - |
| 1982-83 | New Jersey | NHL | 74 | 5 | 12 | 17 | 46 | - | - | - | - | - |
| 1983-84 | Hartford | NHL | 80 | 5 | 8 | 13 | 95 | - | - | - | - | - |
| 1984-85 | Hartford | NHL | 79 | 6 | 16 | 22 | 96 | - | - | - | - | - |
| 1985-86 | Hartford | NHL | 71 | 5 | 20 | 25 | 83 | 10 | 0 | 2 | 2 | 12 |
| 1986-87 | Hartford | NHL | 37 | 3 | 7 | 10 | 24 | 6 | 0 | 0 | 0 | 0 |
| 1987-88 | Hartford | NHL | 77 | 1 | 8 | 9 | 44 | 6 | 0 | 2 | 2 | 2 |
| 1988-89 | Hartford | NHL | 69 | 4 | 7 | 11 | 32 | 4 | 0 | 3 | 3 | 4 |
| 1989-90 | Hartford | NHL | 44 | 1 | 4 | 5 | 34 | - | - | - | - | - |
| 1990-91 | Baltimore | AHL | 59 | 6 | 13 | 19 | 58 | 6 | 1 | 1 | 2 | 6 |
| | Washington | NHL | 9 | 1 | 0 | 1 | 0 | - | - | - | - | - |
| 1991-92 | St. John's | AHL | 73 | 7 | 23 | 30 | 58 | 16 | 0 | 1 | 1 | 10 |
| NHL TOTALS | | | 803 | 54 | 136 | 190 | 705 | 32 | 0 | 8 | 8 | 22 |

DID YOU KNOW?

Joel Quenneville begins the 2009-10 regular-season 17 wins shy of recording the 500th of his National Hockey League career. Quenneville begins the campaign 15th on the League's all-time list with 483 victories, sixth-best among active coaches behind Pat Quinn, Ron Wilson, Jacques Lemaire, Jacques Martin, and Ken Hitchcock.



COACHING STAFF

LEADERSHIP



JOHN TORCHETTI ASSISTANT COACH

John Torchetti enters his third season as an assistant coach for the Blackhawks after being named to the coaching staff on May 15, 2007. Torchetti came to the Blackhawks staff with 11 seasons of professional coaching experience. His coaching résumé includes time in the East Coast Hockey League, Central Hockey League, International Hockey League, American Hockey League and National Hockey League. Torchetti has twice been named Coach of the Year, first with the CHL's San Antonio Iguanas in 1994-95, then with the Fort Wayne Komets of the IHL in 1997-98.

Prior to joining the Blackhawks, Torchetti served for one season as the head coach of the Moncton Wildcats in the Quebec Major Junior Hockey League. His Wildcats posted a record of 39-25-4, good for 84 points and fourth place overall in the QMJHL, as well as a 3-4 record in seven playoff contests.

Torchetti's NHL coaching résumé includes time with Tampa Bay (1999-00 to 2000-01), Florida (2002-03 to 2003-04) and Los Angeles (2005-06). While he was an assistant coach for Florida, Torchetti was asked to serve as interim head coach at the conclusion of the 2003-04 season and finished with a record of 10-12-4-1 in 27 games behind the bench. He was also brought in with 12 games left in 2005-06 to serve as interim head coach of the Los Angeles Kings, earning a record of 5-7-0.

Torchetti also spent time as an assistant general manager of the San Antonio Dragons of the IHL during the 1996-97 season and general manager of the Detroit Vipers of the IHL during the 1998-99 season. His Vipers posted a 50-12-11 mark and an Eastern Conference Championship.

Torchetti's professional playing career spanned eight seasons as a left winger in the Atlantic Coast League, ECHL and AHL. Throughout his career, he made seven appearances in the league finals, winning four championships.





COACHING STAFF



MIKE HAVILAND **ASSISTANT COACH**

Mike Haviland enters his second season as an assistant coach for the Blackhawks after being named to the coaching staff on July 23, 2008.

Haviland came to the Blackhawks after spending the three seasons as the head coach of the organization's American Hockey League affiliate in Norfolk (2005-07) and Rockford (2007-08). The Middletown, N.J. native has never missed the playoffs during his seven-year minor league coaching career, which includes capturing the East Coast Hockey League's Kelly Cup in 2003 with the Atlantic City Boardwalk Bullies and in 2005 with the Trenton Titans.

In 2007-08, Haviland guided the IceHogs to a 44-26-4-6 regular-season record (.613) before taking the squad to the second round of the playoffs. Haviland posted a .600 or better winning percentage in six of his seven seasons as a head coach and never finished with a winning percentage lower than .588.

Haviland began his professional coaching career as an assistant for Trenton in 1999 before becoming head coach of the Boardwalk Bullies in 2001. After a one-year stop as the head coach of the Titans (2004-05), Haviland joined the Blackhawks organization when he was named head coach of the Norfolk Admirals in 2005-06. Haviland earned the Louis A.R. Pieri Memorial Award, given annually to the AHL's most outstanding coach, following Norfolk's 2006-07 campaign.

Haviland played two years of professional hockey, including four games with the AHL's Binghamton Whalers (2 goals) in 1989-90 and the ECHL's Richmond Renegades and Winston-Salem Thunderbirds (5 goals, 5 assists) in 1990-91 before an injury cut his career short.



LEADERSHIP

COACHING STAFF

LEADERSHIP



STEPHANE WAITE GOALTENDING COACH

Stephane Waite enters his sixth season with the Blackhawks as goaltending coach after joining the team during the 2003-04 campaign.

A native of Sherbrooke, Quebec, Waite has more than 25 years of experience as a goaltending coach and consultant. At an early age, Waite knew he wanted to teach and coach the art of goaltending. With that goal in mind, he honed his skills while playing or coaching at every level of hockey. Prior to joining the Blackhawks, Waite served as Sherwood Hockey's pro goaltender representative (2001-04) and was also a goaltending consultant for IMG Hockey (2000-04).

Waite has served as a goaltending coach for several minor and junior teams throughout his career, including: Lewiston Maineiacs, QMJHL (2003-04); Magog Cantonniers, Midget AA (1997-04); Sherbrooke Castors, QMJHL (1998-03); Coaticook Frontaliers, Junior AAA (1997-01); Team Quebec, World Championship Under-17 (1990, 2000-01); Le Triplet High School (1998-01); Head Coach of Waterloo 94's (semi pro); Sherbrooke Faucons, QMJHL (1993-96); Saint-Jean Lynx, QMJHL (1990-91); Saint-Jean Castors, QMJHL (1987-89); Trois-Rivieres Draveurs, QMJHL (1986-87); Shawinigan Cataractes, QMJHL (1985-86); Cantonniers De L'Est, Midget AAA (1983-89); Quebec Hockey Federation (1985-86); and Sherbrooke Inter City (1981-83).

Waite has also run his own goaltending camp in Quebec since 1999 and has worked at a variety of other hockey camps over the years. He has coached many current and past NHL goaltenders in addition to many up-and-coming NHL prospects.

Stephane and his wife, Annie, have a son, Frederick.



PAUL GOODMAN STRENGTH & CONDITIONING COACH

Paul Goodman enters his second season with the Blackhawks after being named strength and conditioning coach on June 25, 2008.

Goodman joined the Blackhawks after serving six years as head strength and conditioning coach at the University of Vermont. In 2006, the National Strength and Conditioning Association (NSCA) named Goodman the State / Provincial Director of the Year and he was also a finalist for the NSCA's College Strength and Conditioning Professional of the Year award.

In addition to his time at UVM, Goodman has also spent time with U.S.A. Women's Hockey and the New York Rangers, and has worked as a personal trainer for NHL players such as Martin St. Louis and Dany Heatley.

Goodman is a 1996 graduate and 2002 postgraduate of the University of Wisconsin, and he received his master's degree while serving as a member of the Badgers' strength and conditioning staff.



BRAD ALDRICH **VIDEO COACH**

Brad Aldrich enters his second season with the Blackhawks as video coach after being named to the position on August 1, 2008.

Aldrich joined the Blackhawks after spending two years as the coordinator of hockey operations / video coordinator at the University of Notre Dame. He has also held various positions in coaching and administration with the San Jose Sharks, Michigan Tech Hockey and USA Junior Hockey Team. Aldrich will also serve as video coach for USA Hockey's Men's team during the 2010 Olympics in Vancouver.

Aldrich graduated with cum laude honors from Northern Michigan University in 2005 with a major in Social Studies and a minor in Physical Education, Coaching Emphasis.



PAUL VINCENT **SKATING COACH**

Paul Vincent enters his second year with the Blackhawks after being named skating coach on July 15, 2008.

Vincent began his coaching career teaching hockey skills in 1971 and has become one of the industry leaders in skating and hockey skill development. Vincent has worked with scores of athletes across the United States and all over the world. After initially focusing on youth hockey, Vincent began consulting with local universities at Harvard in 1979. He has worked with Boston College (1980-90), Northeastern University (1983), Dartmouth (2005-07), Union College (2007) and

won an NCAA Championship with R.P.I. in 1985.

While continuing his work with prep and college players, Vincent brought his unique drills and philosophies to the National Hockey League in 1983. Working first with New Jersey, he later worked as the skating and skills coach with Tampa Bay (1999-02), Florida (2002-04) and Boston (2004-08).

Vincent lives in Falmouth, Mass. with his wife, Gayle, and five children: Leon, Curtis, Megan, Emily and Jake.



WADE FLAHERTY **DEVELOPMENTAL GOALTENDING COACH**

Wade Flaherty enters his second season with the Blackhawks as developmental goaltending coach after being named to the position on January 28, 2009. Flaherty, a veteran of 20 professional hockey seasons, works with head goaltending coach Stephane Waite to monitor all netminders in the Blackhawks' organization.

Flaherty joined the Blackhawks coaching staff following an 11-year NHL career. In stints with San Jose (1991-97), the New York Islanders (1997-2001), Tampa Bay (2000-01), Florida (2001-02) and Nashville (2002-03), Flaherty appeared in 120 NHL games. The Buffalo Sabres' 10th-round pick (181st overall) in the 1988 NHL Entry Draft, Flaherty has appeared in 677 career professional regular-season contests, which includes 283 in the American Hockey League, 247 in the now-defunct International Hockey League and 27 in the ECHL, racking up 301 wins along the way.

Flaherty finished his career in 2007-08 as a member of the AHL's Rockford IceHogs, notching a 13-8-1 record with a 2.54 goals-against average and a .917 save percentage in 31 appearances. He helped the Milwaukee Admirals capture the AHL's 2004 Calder Cup, earning the Jack A. Butterfield Award as the Calder Cup Playoffs' Most Valuable Player.

Flaherty broke into professional hockey in 1989-90 with the ECHL's Greensboro Monarchs, helping the club win the Riley Cup that season while earning postseason MVP honors.



TRAINING & MEDICAL STAFF

LEADERSHIP



MIKE GAPSKI HEAD ATHLETIC TRAINER

Mike Gapski enters his 22nd year with the Blackhawks. A Chicago native, Gapski fulfilled a lifelong dream of working for his hometown NHL team when he accepted the Blackhawks' head athletic trainer position in 1987.

A graduate of Chicago's St. Rita High School, Gapski attended Daley Junior College before receiving an undergraduate degree in physical education with honors from the University of Illinois-Chicago in 1982. He stayed at UIC for five years serving as assistant athletic trainer for three years and head trainer for the final two.

A certified member of the National Athletic Trainers' Association, Gapski was honored to serve as athletic trainer for the 1991 and 2003 NHL All-Star Games and for Team Canada at the 1991 Canada Cup.

Gapski and his wife, Lynne, have four children, Michael, Steven, Gillian, and Ryan, and reside in the southern suburbs.



PAWEŁ PRYLINSKI
MASSAGE THERAPIST



MICHAEL TERRY
HEAD TEAM PHYSICIAN
ORTHOPEDICS



JEFF THOMAS
ASSISTANT ATHLETIC
TRAINER



WILLIAM HARPER
HEAD TEAM INTERNIST
UNIVERSITY OF CHICAGO
MEDICAL CENTER



RUSS BAER
TEAM DENTIST



SHERWIN HO
TEAM PHYSICIAN - ORTHOPEDICS
UNIVERSITY OF CHICAGO
MEDICAL CENTER



ANTHONY LAVACCA
TEAM DENTIST



MARTIN LELAND
TEAM PHYSICIAN - ORTHOPEDICS
UNIVERSITY OF CHICAGO
MEDICAL CENTER



ARI LEVY
TEAM PHYSICIAN
INTERNAL MEDICINE



TODD STERN
TEAM PHYSICIAN
INTERNAL MEDICINE



JIM GARY
MENTAL SKILLS COACH



DJ JONES
HEAD ATHLETIC TRAINER
ROCKFORD (AHL)



LEADERSHIP



TROY PARCHMAN **EQUIPMENT MANAGER**

Troy Parchman enters his 15th year with the Blackhawks after joining the organization in 1994.


A native of Moose Jaw, Saskatchewan, Parchman has more than 25 years of equipment management experience. He served as equipment manager for the University of Saskatchewan football and hockey teams from 1982-88, while earning undergraduate degrees in physical education and sociology.

From 1988 to 1994, he served as equipment manager for the Canadian National Hockey team, where he worked consecutive World Hockey Championships

from 1991-94.

Troy has received numerous professional honors, such as being selected to provide equipment management services for Team Canada at the 1992 and '94 Winter Olympics, as well as the 2003 NHL All-Star Game and the 2004 World Championships.

Troy and his wife, Whitney, have a son, Evan, and reside in the suburbs.



CLINTON REIF **ASSISTANT EQUIPMENT MANAGER**

Clinton Reif enters his fourth season with the Chicago Blackhawks' equipment staff, and his first as assistant equipment manager after being named to the position on July 1, 2009.

Prior to joining the Blackhawks before the 2005-06 season, Reif spent one season with the American Hockey League's Chicago Wolves. Before his stint with the Wolves, Reif spent two seasons with the Orlando Seals (ACHL), one each with the Mobile Mystics (ECHL), Orlando Solar Bears (IHL) and Fort Wayne Komets (IHL).

Reif and his wife, Kelly, reside in the western suburbs have two children: a daughter, Florence, and a son, C.J.



JIM HEINTZELMAN **EQUIPMENT ASSISTANT**

Jim Heintzelman enters his first season as the Blackhawks' equipment assistant after being named to the position on July 1, 2009.

Before joining the Blackhawks, Heintzelman spent the previous two seasons as the head equipment manager with the team's American Hockey League affiliate in Rockford. Jim came to the IceHogs after spending 10 seasons with the AHL's Grand Rapids Griffins.

In 2004, Heintzelman served as one of the equipment managers for the AHL's 2004 All-Star Game in Grand Rapids.



RUSS HOLDEN
HEAD EQUIPMENT
MANAGER, ROCKFORD (AHL)



TIM CLIVE
ASSISTANT EQUIPMENT
MANAGER, ROCKFORD (AHL)



DAVID CENCER
VIDEO COACH, ROCKFORD (AHL)



SHANE LAWSON
STRENGTH & CONDITIONING
COACH, ROCKFORD (AHL)

Fan's
best friend.



The Most Blackhawks
Games and Team Coverage.

PLAYERS

J. Keith






Position: Defense
Shoots: Left
Height: 6-3
Weight: 213
Birthdate: April 4, 1986
Birthplace: Winnipeg, Manitoba
Acquired: 2004 NHL Draft (RD 1)

Career Highs

| | | | |
|----------------|----|---------|------------|
| SOG | 5 | | Four Times |
| Goals | 1 | | 13 Times |
| Assists | 3 | vs. PIT | 2/27/09 |
| Points | 3 | | Twice |
| PIM | 19 | vs. VAN | 3/2/08 |

Versus NHL

| | GP | G | A | PTS | PIM |
|-------------|------------|-----------|-----------|-----------|------------|
| ANA | 9 | 1 | 2 | 3 | 8 |
| ATL | 1 | 0 | 2 | 2 | 0 |
| BOS | 2 | 0 | 2 | 2 | 2 |
| BUF | 1 | 0 | 0 | 0 | 0 |
| CGY | 8 | 0 | 5 | 5 | 0 |
| CAR | 2 | 0 | 1 | 1 | 0 |
| CBJ | 14 | 1 | 8 | 9 | 16 |
| COL | 8 | 1 | 2 | 3 | 2 |
| DAL | 7 | 1 | 2 | 3 | 10 |
| DET | 12 | 1 | 3 | 4 | 19 |
| EDM | 8 | 2 | 4 | 6 | 0 |
| FLA | 1 | 0 | 0 | 0 | 2 |
| LA | 9 | 0 | 1 | 1 | 5 |
| MIN | 9 | 1 | 0 | 1 | 4 |
| MTL | 2 | 0 | 0 | 0 | 0 |
| NSH | 12 | 1 | 2 | 3 | 17 |
| NJ | 2 | 1 | 0 | 1 | 0 |
| NYI | 1 | 0 | 1 | 1 | 2 |
| NYR | 2 | 0 | 1 | 1 | 17 |
| OTT | 3 | 0 | 0 | 0 | 0 |
| PHX | 6 | 1 | 0 | 1 | 0 |
| PIT | 2 | 0 | 3 | 3 | 4 |
| SJ | 10 | 1 | 7 | 8 | 8 |
| STL | 8 | 0 | 2 | 2 | 14 |
| TB | 1 | 0 | 1 | 1 | 0 |
| TOR | 1 | 0 | 0 | 0 | 0 |
| VAN | 7 | 1 | 4 | 5 | 31 |
| WSH | 1 | 0 | 0 | 0 | 0 |
| TOT. | 149 | 13 | 53 | 66 | 161 |



Draft Position: Blackhawks' first-round choice (third overall) in the 2004 NHL Entry Draft.

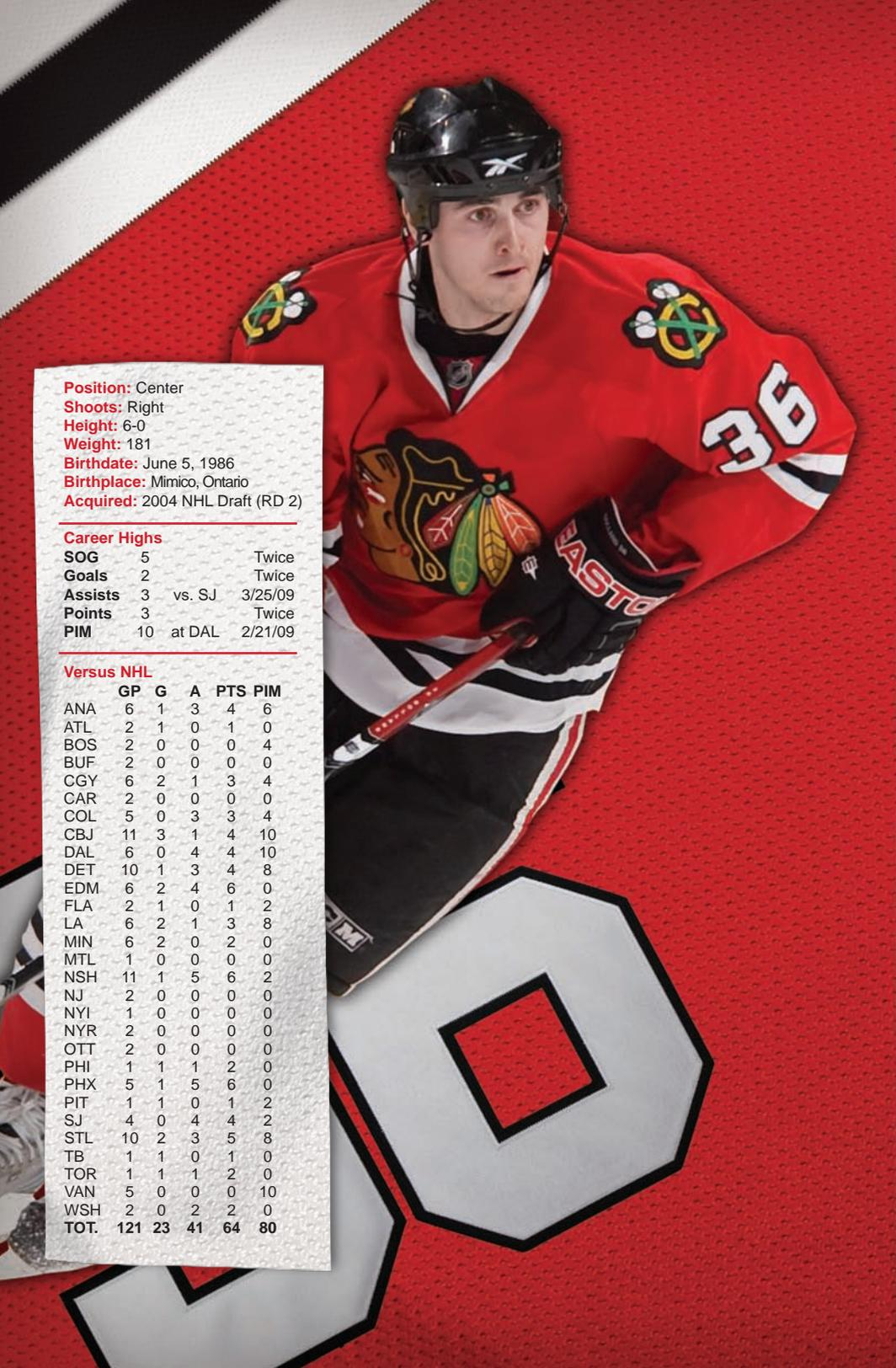
2008-09: Ranked third among team defensemen with 34 assists and 40 points, both career-highs, while appearing in a career-best 68 contests ... Ranked fourth among team blueliners with six goals, matching a career-most ... Registered 24 of his 34 assists on the power play, the most on the club ... Led team defensemen and finished second on the squad with 29 power-play points ... Tied for third among NHL blueliners with 29 power-play points ... Tallied a career-high three assists, all of which were recorded on the power play, on Feb. 27 against Pittsburgh ... Tallied multiple points in a game nine times ... Notched the first three-point game of his career with a goal and two assists on Nov. 16 against San Jose ... Racked up points in a career-high nine straight games (2G, 8A) from March 7 to March 25, tied for the longest streak on the club ... Recorded multiple points in consecutive games for the first time in his career on Feb. 7 and 11, posting two assists in each contest ... Skated in his 100th career NHL game on Dec. 12 ... Accrued a season-high 17 penalty minutes on Jan. 16 against the New York Rangers ... Ranked second among team blueliners with 65 penalty minutes ... Started the season with the AHL's Rockford IceHogs, collecting three goals, five points and a +3 plus/minus rating in seven games before being recalled for the remainder of the season on Oct. 27 ... Missed two games due to injury (Dec. 26 and March 22) ... Logged a career-high 26:22 time on ice on Nov. 18 at Phoenix.

2009 Playoffs: Led Chicago defensemen with three goals and ranked third with nine points in 17 contests during his Stanley Cup Playoff debut ... Tallied three goals and six points in the team's first five postseason games ... Registered a goal, an assist and a team-high six shots in Game 1 of the Western Conference Quaterfinals against the Calgary Flames on April 16 in his NHL postseason debut ... Matched a postseason-high two points (G, A) on April 22 at Calgary.

Career: 2007-08: Recorded NHL career-highs in games (45), goals (six), assists (12), points (18) and penalty minutes (52) with the Blackhawks ... Started the season with the Rockford IceHogs (AHL), recording eight goals, 19 points and 67 penalty minutes in 29 outings before being recalled Dec. 20 ... Named to the AHL Canadian All-Star Team for the 2008 AHL All-Star Classic, but did not participate due to NHL recall ... Matched a season-high two points three times ... Racked up a career-high 19 penalty minutes March 2 against Vancouver. **2006-07:** Posted eight points (one goal, seven assists) and 44 penalty minutes in 35 tilts with the Blackhawks ... Recorded his first NHL goal, a power-play strike, Jan. 14 against Minnesota ... Collected five goals, 15 points and 53 penalty minutes in 34 regular-season outings with the Norfolk Admirals (AHL) ... Netted four points (one goal, three assists) in six playoff contests with the Admirals. **2005-06:** Made his NHL debut with the Blackhawks, appearing in one game (Oct. 14 at Colorado), notching one blocked shot in 11:02 of ice time ... Accrued five goals and 13 assists in 26 games for Medicine Hat (WHL) in his final year of juniors. **2004-05:** Tallied 15 goals, 33 assists, 48 points, a +19 plus/minus rating and 99 penalty minutes in 52 outings with Medicine Hat ... Added six points (three goals, three assists) in 12 playoff games ... Ranked No. 1 Blackhawks prospect by The Hockey News. **2003-04:** Racked up 65 points (21 goals, 44 assists) and 105 penalty minutes in 69 regular-season games with Medicine Hat ... Recorded 12 points (three goals, nine assists) in 20 postseason outings. **2002-03:** Played 64 games for Medicine Hat, tallying 47 points (10 goals, 37 assists) and 79 penalty minutes ... Registered seven points (three goals, four assists) in 11 playoff games. **2001-02:** Made his WHL debut, posting one assist in three games with Medicine Hat.

International Career: Captured Gold Medals with Team Canada at the 2005 and 2006 U20 World Junior Championships ... Ranked second among all defensemen in 2006 with six points (two goals, four assists).

| Regular Season Record | | | | | | | | | | Playoffs | | | | |
|-----------------------|--------------|--------|-----|----|----|-----|-----|-----|----|----------|---|-----|-----|-----|
| Season | Team | League | GP | G | A | PTS | +/- | PIM | GP | G | A | PTS | +/- | PIM |
| 2001-02 | Medicine Hat | WHL | 3 | 0 | 1 | 1 | - | 0 | - | - | - | - | - | - |
| | Cornwall | CJHL | 72 | 6 | 23 | 29 | - | 132 | - | - | - | - | - | - |
| 2002-03 | Medicine Hat | WHL | 64 | 10 | 37 | 47 | -16 | 79 | 11 | 3 | 4 | 7 | - | 17 |
| 2003-04 | Medicine Hat | WHL | 69 | 21 | 44 | 65 | 17 | 105 | 20 | 3 | 9 | 12 | - | 18 |
| | Medicine Hat | M-Cup | 4 | 0 | 2 | 2 | - | 10 | - | - | - | - | - | - |
| 2004-05 | Medicine Hat | WHL | 52 | 15 | 33 | 48 | 19 | 99 | 12 | 3 | 3 | 6 | - | 16 |
| | Canada | WJC-A | 3 | 1 | 0 | 1 | - | 4 | - | - | - | - | - | - |
| 2005-06 | CHICAGO | NHL | 1 | 0 | 0 | 0 | - | 0 | - | - | - | - | - | - |
| | Medicine Hat | WHL | 26 | 5 | 13 | 18 | 4 | 63 | 13 | 4 | 8 | 12 | 5 | 59 |
| 2006-07 | Canada | WJC-A | 6 | 2 | 4 | 6 | - | 18 | - | - | - | - | - | - |
| | CHICAGO | NHL | 35 | 1 | 7 | 8 | -12 | 44 | - | - | - | - | - | - |
| 2007-08 | Norfolk | AHL | 34 | 5 | 10 | 15 | 6 | 53 | 6 | 1 | 3 | 4 | 5 | 13 |
| | CHICAGO | NHL | 45 | 6 | 12 | 18 | -3 | 52 | - | - | - | - | - | - |
| 2008-09 | Rockford | AHL | 29 | 8 | 11 | 19 | 2 | 67 | - | - | - | - | - | - |
| | CHICAGO | NHL | 68 | 6 | 34 | 40 | -6 | 65 | - | - | - | - | - | - |
| NHL TOTALS | | | 149 | 13 | 53 | 66 | -21 | 161 | - | - | - | - | - | - |

A photograph of a Chicago Blackhawks player in a red jersey with the number 36, wearing a black helmet and holding a red hockey stick. The player is looking towards the camera. The background is a red textured surface with a large white octagonal logo in the foreground.

Position: Center
Shoots: Right
Height: 6-0
Weight: 181
Birthdate: June 5, 1986
Birthplace: Mimico, Ontario
Acquired: 2004 NHL Draft (RD 2)

Career Highs

| | | | |
|----------------|----|--------|---------|
| SOG | 5 | | Twice |
| Goals | 2 | | Twice |
| Assists | 3 | vs. SJ | 3/25/09 |
| Points | 3 | | Twice |
| PIM | 10 | at DAL | 2/21/09 |

Versus NHL


| | GP | G | A | PTS | PIM |
|-------------|------------|-----------|-----------|-----------|-----------|
| ANA | 6 | 1 | 3 | 4 | 6 |
| ATL | 2 | 1 | 0 | 1 | 0 |
| BOS | 2 | 0 | 0 | 0 | 4 |
| BUF | 2 | 0 | 0 | 0 | 0 |
| CGY | 6 | 2 | 1 | 3 | 4 |
| CAR | 2 | 0 | 0 | 0 | 0 |
| COL | 5 | 0 | 3 | 3 | 4 |
| CBJ | 11 | 3 | 1 | 4 | 10 |
| DAL | 6 | 0 | 4 | 4 | 10 |
| DET | 10 | 1 | 3 | 4 | 8 |
| EDM | 6 | 2 | 4 | 6 | 0 |
| FLA | 2 | 1 | 0 | 1 | 2 |
| LA | 6 | 2 | 1 | 3 | 8 |
| MIN | 6 | 2 | 0 | 2 | 0 |
| MTL | 1 | 0 | 0 | 0 | 0 |
| NSH | 11 | 1 | 5 | 6 | 2 |
| NJ | 2 | 0 | 0 | 0 | 0 |
| NYI | 1 | 0 | 0 | 0 | 0 |
| NYR | 2 | 0 | 0 | 0 | 0 |
| OTT | 2 | 0 | 0 | 0 | 0 |
| PHI | 1 | 1 | 1 | 2 | 0 |
| PHX | 5 | 1 | 5 | 6 | 0 |
| PIT | 1 | 1 | 0 | 1 | 2 |
| SJ | 4 | 0 | 4 | 4 | 2 |
| STL | 10 | 2 | 3 | 5 | 8 |
| TB | 1 | 1 | 0 | 1 | 0 |
| TOR | 1 | 1 | 1 | 2 | 0 |
| VAN | 5 | 0 | 0 | 0 | 10 |
| WSH | 2 | 0 | 2 | 2 | 0 |
| TOT. | 121 | 23 | 41 | 64 | 80 |

DAVE BOLLAND

PLAYERS

Draft Position: Blackhawks' second-round choice (32nd overall) in the 2004 NHL Entry Draft.

2008-09: Appeared in 81 of Chicago's 82 games, ranking sixth on the club with a career-high 19 goals, seventh with a career-best 47 points and ninth with a career-most 28 assists ... Finished second on the club with a 17.1 shooting percentage and tied for fifth with a +19 plus/minus rating ... Recorded four game-winning goals, tied for third on the squad ... Netted his first career overtime-winner on Nov. 22 at Toronto ... Dished out a career-high three assists on March 25 against San Jose ... Collected multiple points 10 times, which includes two three-point outings ... Netted a career high two goals and accrued the first three-point game of his NHL career on Nov. 14 against St. Louis ... Ranked second on the club with two short-handed goals ... Tallied points in a career high five straight matchups from Jan. 28 to Feb. 5, racking up three goals and four assists during that span ... Accrued a career-high 10 penalty minutes on Feb. 21 against Dallas ... Logged a season-high 21:31 time on ice on March 18 at Columbus ... Missed his only game of the season due to injury on April 1.



2009 Playoffs: Tied for third on the team with eight assists and fourth with 12 points in 17 tilts during his Stanley Cup Playoff debut ... Netted his first career Stanley Cup Playoff goal in Game 1 of the Western Conference Semifinals against Vancouver on April 30 ... Potted an NHL postseason career-high two goals, including his first-ever Stanley Cup Playoff short-handed marker, on May 2 against Vancouver (Game 2) ... Dished out a postseason-best two assists in Game 4 of the Western Conference Semifinals on May 7 against Vancouver ... Netted the game-winning goal with 5:05 remaining in regulation on May 9 in Game 5 of the Western Conference Semifinals at Vancouver ... Ranked second on the team with four goals and third with six points in the six-game conference semifinals series against Vancouver ... Shared the team lead with three assists and three points during the conference finals, which includes tying a postseason high with two assists on May 22 in Game 3 of the Western Conference Final against Detroit.

Career: 2007-08: Appeared in a career-high 39 NHL games with the Blackhawks, netting 17 points (four goals, 13 assists) and 28 penalty minutes ... Collected 10 points (six goals, four assists) and 22 penalty minutes in 16 tilts with the AHL's Rockford IceHogs ... Netted a career-high two goals Feb. 20 against Minnesota ... Dished out a career-best two assists Feb. 14 at Nashville ... Logged a season-most 20:21 of ice time and posted an assist March 22 at Nashville ... Suffered a broken finger Dec. 23 against Edmonton ... Notched his first NHL point with an assist Oct. 27 at Dallas. **2006-07:** Made his NHL debut in one game with the Blackhawks (Oct. 25) and was held scoreless ... Recorded 17 goals, 32 assists and 49 points in 65 regular-season contests with the AHL's Norfolk Admirals during his rookie campaign ... Netted his first pro points (goal, assist) Nov. 11, which included the overtime-winner ... Accrued a season-high three points three times, which included dishing out a career-best three assists Feb. 18 ... Potted two markers for his first pro multi-goal game March 17 ... Racked up points in six-straight games, a season-most, from Jan. 20 to Feb. 7 ... Named the AHL Rookie of the Month for February after netting six goals and 10 helpers in 13 tilts ... Notched four assists in six playoff match-ups. **2005-06:** Shared the OHL lead with 57 goals and ranked second with 130 points during his final junior season with the London Knights ... Named to the OHL First All-Star Team ... Established an OHL record with 15 goals in 15 postseason contests ... Notched 24 points during the playoffs ... Matched an OHL season-high with an eight-game point streak (tied with Blackhawks prospects Michael Blunden and Bryan Bickell) from Sept. 29 to Oct. 14 (11 goals, 12 assists) ... Netted 14 points (eight goals, six assists) during a five-game point streak from Feb. 12 to Feb. 24. **2004-05:** Helped London capture the OHL Championship and the Memorial Cup, the franchise's first ... Ranked third on the Knights during the regular-season with 34 goals and 51 assists and fourth with 85 points in 66 outings ... Racked up 11 goals, 14 assists and 25 points in 18 postseason contests. **2003-04:** Ranked second on London with 37 goals and fifth with 67 points in 65 games ... Shared second with 16 power-play tallies and ranked second with three short-handed strikes ... Netted 13 points (three goals, 10 assists) in 15 playoff outings ... Appeared in the 2004 CHL Top Prospects Game and skated for the Western Conference at the 2004 OHL All-Star Game ... Captured London's Most Improved Player Award. **2002-03:** Made his junior debut, registering 10 assists and 17 points in 64 regular-season games before adding three points (two goals, one assist) in 14 playoff match-ups.

International Career: Captured the Gold Medal with Team Canada at the 2006 World Junior Championships.

Regular Season Record

Playoffs

| Season | Team | League | GP | G | A | PTS | +/- | PIM | GP | G | A | PTS | +/- | PIM |
|------------|----------|--------|-----|----|----|-----|-----|-----|----|----|----|-----|-----|-----|
| 2002-03 | London | OHL | 64 | 7 | 10 | 17 | - | 21 | 14 | 2 | 1 | 3 | - | 2 |
| 2003-04 | London | OHL | 65 | 37 | 30 | 67 | - | 58 | 15 | 3 | 10 | 13 | - | 18 |
| 2004-05 | London | OHL | 66 | 34 | 51 | 85 | - | 97 | 18 | 11 | 14 | 25 | - | 30 |
| | London | M-Cup | 4 | 1 | 2 | 3 | - | 8 | - | - | - | - | - | - |
| 2005-06 | London | OHL | 59 | 57 | 73 | 130 | - | 104 | 15 | 15 | 9 | 24 | - | 41 |
| | Canada | WJC-A | 6 | 3 | 2 | 5 | - | 14 | - | - | - | - | - | - |
| 2006-07 | CHICAGO | NHL | 1 | 0 | 0 | 0 | -1 | 0 | - | - | - | - | - | - |
| | Norfolk | AHL | 65 | 17 | 32 | 49 | - | 53 | 6 | 0 | 4 | 4 | - | 17 |
| 2007-08 | CHICAGO | NHL | 39 | 4 | 13 | 17 | 6 | 28 | - | - | - | - | - | - |
| | Rockford | AHL | 16 | 6 | 4 | 10 | 2 | 22 | 7 | 0 | 0 | 0 | 0 | 8 |
| 2008-09 | CHICAGO | NHL | 81 | 19 | 28 | 47 | 19 | 52 | - | - | - | - | - | - |
| NHL TOTALS | | | 121 | 23 | 41 | 64 | 24 | 80 | - | - | - | - | - | - |

A photograph of a Chicago Blackhawks player in a red jersey, black helmet, and black Reebok hockey gloves. The player is lying on a red textured surface, possibly an ice rink, with a black and white geometric pattern in the background. The player's jersey features the number 22 and the Blackhawks logo. The player is holding a hockey stick with both hands.

Position: Right Wing
Shoots: Right
Height: 6-2
Weight: 213
Birthdate: August 17, 1985
Birthplace: Vancouver, B.C.
Acquired: 2004 NHL Draft (RD 7)

Career Highs

SOG 6 at TOR 11/22/08
Goals 2 at EDM 12/16/08
Assists 2 Twice
Points 3 at EDM 12/16/08
PIM 7 at CBJ 2/11/07

Versus NHL

| | GP | G | A | PTS | PIM |
|-------------|-----------|-----------|-----------|-----------|-----------|
| ANA | 4 | 1 | 0 | 1 | 0 |
| ATL | 1 | 0 | 0 | 0 | 0 |
| BOS | 2 | 0 | 0 | 0 | 4 |
| CGY | 6 | 2 | 2 | 4 | 5 |
| CAR | 1 | 1 | 0 | 1 | 2 |
| COL | 5 | 1 | 0 | 1 | 0 |
| CBJ | 6 | 0 | 1 | 1 | 9 |
| DAL | 5 | 1 | 5 | 6 | 2 |
| DET | 7 | 0 | 2 | 2 | 0 |
| EDM | 5 | 2 | 1 | 3 | 2 |
| FLA | 1 | 0 | 0 | 0 | 0 |
| LA | 5 | 0 | 0 | 0 | 2 |
| MIN | 4 | 0 | 0 | 0 | 2 |
| NSH | 4 | 0 | 1 | 1 | 6 |
| NJ | 2 | 0 | 0 | 0 | 2 |
| NYI | 1 | 0 | 1 | 1 | 0 |
| OTT | 1 | 1 | 0 | 1 | 5 |
| PHI | 1 | 0 | 1 | 1 | 5 |
| PHX | 3 | 0 | 0 | 0 | 5 |
| PIT | 1 | 0 | 0 | 0 | 0 |
| SJ | 5 | 0 | 1 | 1 | 2 |
| STL | 5 | 1 | 1 | 2 | 0 |
| TB | 1 | 0 | 1 | 1 | 2 |
| TOR | 1 | 0 | 0 | 0 | 0 |
| VAN | 4 | 0 | 0 | 0 | 2 |
| TOT. | 81 | 10 | 17 | 27 | 57 |

TROY BROWER

PLAYERS



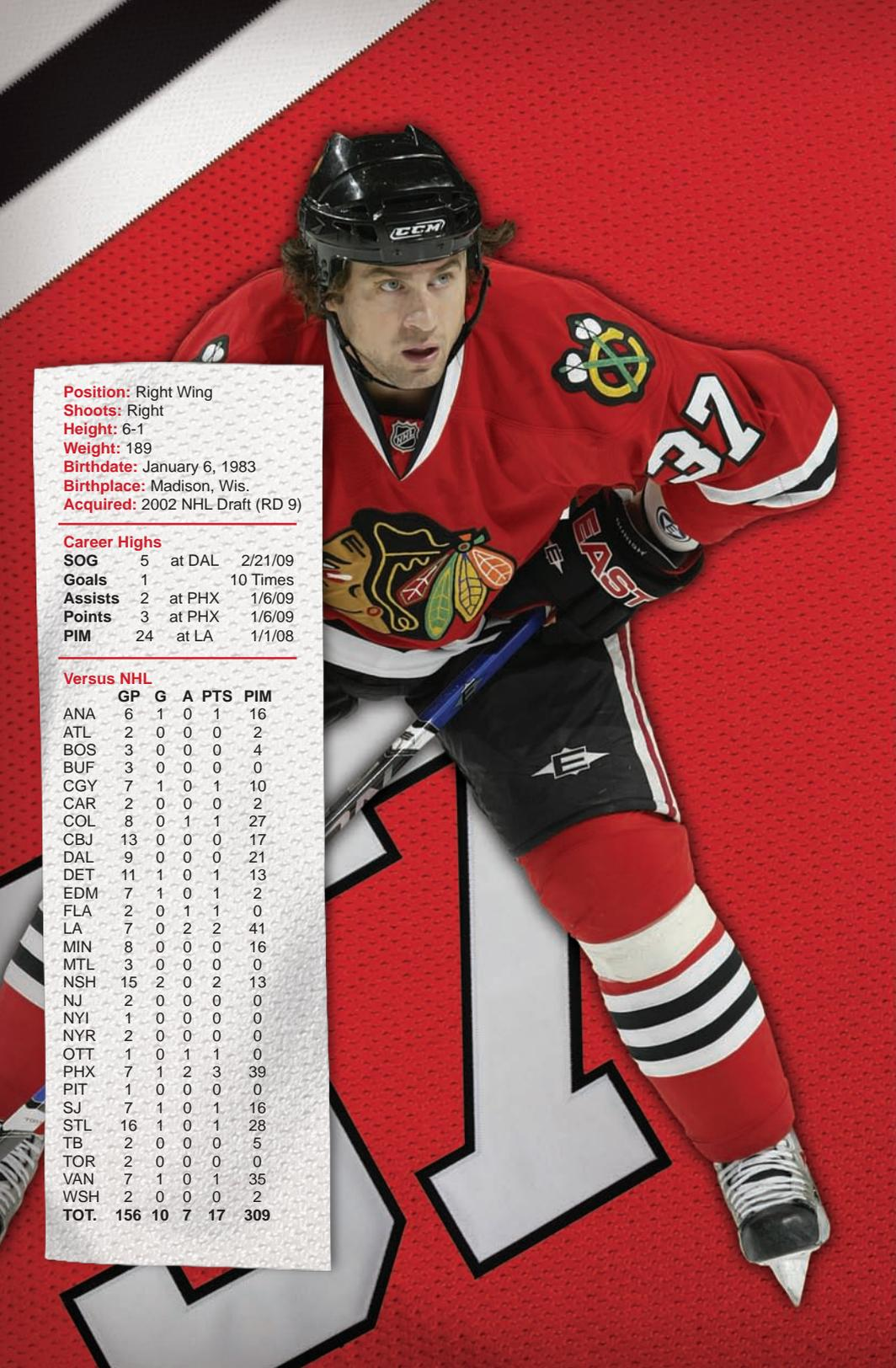
Draft Position: Blackhawks' 13th choice (214th overall) in the 2004 NHL Entry Draft.

2008-09: Appeared in 69 games during his first full NHL campaign, ranking second among team rookies with 10 goals, 16 assists and 26 points ... Ranked second among team forwards and third overall while holding fifth among NHL rookies with 125 hits ... Chicago recorded a perfect 9-0-0 mark when he posted at least one goal in a game ... Established career highs with two goals and three points on Dec. 16 against Edmonton ... Notched five multiple-point outings, which includes accruing the first two points of his season (2A) on Oct. 25 against Detroit ... Started the season with the AHL's Rockford IceHogs, collecting eight points (2G, 6A) in five games before being recalled for the remainder of the season on Oct. 21 ... Recorded points in back to back games for the first time in his career on Feb. 14 and 17, netting a goal and two assists ... Recorded his first career NHL goal on Nov. 3 against Colorado ... Tallied the first power-play goal of his NHL career on Nov. 9 against Calgary and the first short-handed goal of his NHL career on Feb. 5 at Calgary ... Accrued 50 penalty minutes and a +7 plus/minus rating ... Logged a season-high 22:54 time on ice on March 11 against Carolina ... Missed four games due to injury from March 31 to April 5.

2009 Playoffs: Tallied two assists in 17 games during his Stanley Cup Playoff debut ... Tied for third on the team with 50 hits ... Notched his first career Stanley Cup Playoff point, an assist, and eight hits on May 2 against Vancouver (Game 2) ... Registered a team playoff-high nine hits on May 5 against Vancouver (Game 3) ... Recorded 29 hits during the six-game conference semifinals series against Vancouver.

Career: 2007-08: Collected one assist – his first career NHL point – in two games with the Blackhawks ... Posted the helper on March 23 against St. Louis ... Ranked fifth in the AHL with 35 goals in 75 games with the Rockford IceHogs, which includes a league-best 25 power-play markers ... Ranked third on the IceHogs with 54 points and a career-high 154 penalty minutes ... Posted multiple points nine times, which includes a pair of two-goal outings ... Registered two season-high four-game point streaks ... Recorded at least one shot in 70 of his 75 regular-season games, which includes a streak of 41 straight contests from Nov. 16 to Feb. 24 ... Shared the team lead with five goals and notched nine points in 12 playoff contests. **2006-07:** Made his NHL debut, racking up seven penalty minutes in 10 games with the Blackhawks ... Spent the majority of his rookie campaign with the AHL's Norfolk Admirals, tying for third in the AHL with 41 goals and ranking second on the squad with 79 points ... Shared second in the league with 20 man-advantage markers ... Named to the AHL All-Rookie Team and AHL Second All-Star Team ... Potted his first career hat trick on Dec. 20 against Bridgeport, one of seven multiple-marker performances ... Netted a point in a career-high 10 consecutive matchups from Feb. 25 to March 17, accumulating 11 goals and six helpers ... Collected multiple points 20 times, which includes five three-point performances and three season-best four-point outings ... Tallied a goal in six straight contests from March 4 to 17 and in nine of his last 12 regular-season games with Rockford from March 4 to April 15 ... Named the AHL Rookie of the Month for March ... Recorded one goal and four penalty minutes in six postseason tilts. **2005-06:** Wrapped up his junior career with the Moose Jaw Warriors (WHL), leading the league in points (122) while serving as team captain ... Paced the squad and ranked second in the WHL in goals (49) and led the club in assists (53) in 72 regular-season contests ... Ranked second in the league with a +37 plus/minus rating ... Strung together a league-best nine-game point streak from Jan. 14 to Feb. 3 (11 goals, three assists) ... Named to the Eastern Conference First All-Star Team ... Accrued 14 points (10 goals, four assists) in 17 postseason outings. **2004-05:** Ranked second on Moose Jaw with 22 goals and 47 points in 71 matchups ... Accrued a career-high 132 penalty minutes, which ranked second on the squad ... Ranked fourth on the club with 25 helpers ... Tallied three points (one goal, two assists) and eight penalty minutes in five postseason tilts. **2003-04:** Ranked third on Moose Jaw in goals (23), assists (26) and points (49) in 72 regular-season contests ... Potted three goals in 10 postseason matchups. **2002-03:** Posted 21 points (nine goals, 12 assists) and 54 penalty minutes in 59 regular-season tilts with the Warriors ... Posted three points (one goal, two assists) and 14 penalty minutes in 13 playoff outings ... Made his junior debut at the age of 16, accruing seven penalty minutes in 13 regular-season contests with Moose Jaw.

| Regular Season Record | | | | | | | | | | Playoffs | | | | | |
|-----------------------|-----------|--------|----|----|----|-----|-----|-----|----|----------|---|-----|-----|-----|--|
| Season | Team | League | GP | G | A | PTS | +/- | PIM | GP | G | A | PTS | +/- | PIM | |
| 2001-02 | Moose Jaw | WHL | 13 | 0 | 0 | 0 | -1 | 7 | - | - | - | - | - | - | |
| 2002-03 | Moose Jaw | WHL | 59 | 9 | 12 | 21 | 9 | 54 | 13 | 1 | 2 | 3 | - | 14 | |
| 2003-04 | Moose Jaw | WHL | 72 | 23 | 26 | 49 | 15 | 111 | 10 | 3 | 0 | 3 | - | 12 | |
| 2004-05 | Moose Jaw | WHL | 71 | 22 | 25 | 47 | -26 | 132 | 5 | 1 | 2 | 3 | - | 8 | |
| 2005-06 | Moose Jaw | WHL | 72 | 49 | 53 | 102 | 37 | 122 | 17 | 10 | 4 | 14 | 2 | 34 | |
| 2006-07 | CHICAGO | NHL | 10 | 0 | 0 | 0 | -7 | 7 | - | - | - | - | - | - | |
| | Norfolk | AHL | 66 | 41 | 38 | 79 | 15 | 70 | 6 | 1 | 0 | 1 | -4 | 4 | |
| 2007-08 | CHICAGO | NHL | 2 | 0 | 1 | 1 | 1 | 0 | - | - | - | - | - | - | |
| | Rockford | AHL | 75 | 35 | 19 | 54 | -8 | 154 | 12 | 5 | 4 | 9 | 2 | 16 | |
| 2008-09 | CHICAGO | NHL | 69 | 10 | 16 | 26 | 7 | 50 | - | - | - | - | - | - | |
| NHL TOTALS | | | 81 | 10 | 17 | 27 | 1 | 57 | - | - | - | - | - | - | |



Position: Right Wing
Shoots: Right
Height: 6-1
Weight: 189
Birthdate: January 6, 1983
Birthplace: Madison, Wis.
Acquired: 2002 NHL Draft (RD 9)

Career Highs

| | | | |
|----------------|----|--------|----------|
| SOG | 5 | at DAL | 2/21/09 |
| Goals | 1 | | 10 Times |
| Assists | 2 | at PHX | 1/6/09 |
| Points | 3 | at PHX | 1/6/09 |
| PIM | 24 | at LA | 1/1/08 |

Versus NHL

| | GP | G | A | PTS | PIM |
|-------------|------------|-----------|----------|-----------|------------|
| ANA | 6 | 1 | 0 | 1 | 16 |
| ATL | 2 | 0 | 0 | 0 | 2 |
| BOS | 3 | 0 | 0 | 0 | 4 |
| BUF | 3 | 0 | 0 | 0 | 0 |
| CGY | 7 | 1 | 0 | 1 | 10 |
| CAR | 2 | 0 | 0 | 0 | 2 |
| COL | 8 | 0 | 1 | 1 | 27 |
| CBJ | 13 | 0 | 0 | 0 | 17 |
| DAL | 9 | 0 | 0 | 0 | 21 |
| DET | 11 | 1 | 0 | 1 | 13 |
| EDM | 7 | 1 | 0 | 1 | 2 |
| FLA | 2 | 0 | 1 | 1 | 0 |
| LA | 7 | 0 | 2 | 2 | 41 |
| MIN | 8 | 0 | 0 | 0 | 16 |
| MTL | 3 | 0 | 0 | 0 | 0 |
| NSH | 15 | 2 | 0 | 2 | 13 |
| NJ | 2 | 0 | 0 | 0 | 0 |
| NYI | 1 | 0 | 0 | 0 | 0 |
| NYR | 2 | 0 | 0 | 0 | 0 |
| OTT | 1 | 0 | 1 | 1 | 0 |
| PHX | 7 | 1 | 2 | 3 | 39 |
| PIT | 1 | 0 | 0 | 0 | 0 |
| SJ | 7 | 1 | 0 | 1 | 16 |
| STL | 16 | 1 | 0 | 1 | 28 |
| TB | 2 | 0 | 0 | 0 | 5 |
| TOR | 2 | 0 | 0 | 0 | 0 |
| VAN | 7 | 1 | 0 | 1 | 35 |
| WSH | 2 | 0 | 0 | 0 | 2 |
| TOT. | 156 | 10 | 7 | 17 | 309 |

ADAM BURISH

Draft Position: Blackhawks' ninth-round choice (282nd overall) in the 2002 NHL Entry Draft.

2008-09: Recorded career highs with six goals and nine points in 66 games ... Ranked second on the club with 93 penalty minutes ... Notched five of his six goals and eight of his nine points on the road ... Netted his only goal and point at the United Center on March 20 against Edmonton ... Tallied two game-winning markers ... Recorded a career-high three points (G, 2A) and a career-best +4 plus/minus rating on Jan. 6 at Phoenix after being held off the scoresheet in his previous 20 tilts to start the season ... Missed 14 games due to injury from Nov. 26 to Dec. 28 ... Accrued a season-high 17 penalty minutes on Nov. 3 against Colorado ... Skated in his 100th career NHL game on Oct. 31.

2009 Playoffs: Tallied three goals and five points in 17 games during his Stanley Cup Playoff debut ... Shared the team lead with a +3 plus/minus rating and finished second with 30 penalty minutes ... Netted the Western Conference Quarterfinals series-clinching goal, his first-ever Stanley Cup Playoff point, on April 27 against Calgary ... Tallied an NHL playoff career high two assists and a +3 plus/minus rating on May 2 against Vancouver (Game 2) ... Bagged his second goal of the postseason in the series-clinching Game 6 of the Western Conference Semifinals against Vancouver on May 11 ... Netted goals in two straight games (May 11 and 17), which includes the first marker of the Western Conference Final against Detroit.

Career: 2007-08: Skated in his first full NHL season, collecting four goals and four assists ... Ranked third in the NHL with a team-high 214 penalty minutes ... Became the first Blackhawks player since Bob Probert to rack up more than 200 penalty minutes in a single season ... Notched his first-career NHL point with an assist Dec. 12 against Los Angeles ... Potted his first-career NHL goal Jan. 22 at San Jose ... Accrued a season-high 24 penalty minutes Jan. 1 at Los Angeles ... Named the Blackhawks Man of the Year by AHL. **2006-07:** Appeared in nine games with the Blackhawks during his NHL debut, notching two penalty minutes ... Made his NHL debut Oct. 14 against St. Louis ... Posted 21 points (11 goals, 10 assists) in 64 games with the Norfolk Admirals (AHL) ... Tallied his first professional point with an overtime goal on Nov. 12 against Manchester. **2005-06:** Captained the University of Wisconsin to the NCAA Championship during his senior year ... Ranked third on the Badgers with 24 assists and 33 points ... Posted an assist on both markers in the NCAA Championship game ... Won the team's National W Club Community Service Award and was a Community All-American. **2004-05:** Potted a collegiate career-high 13 goals and tallied 20 points in 41 contests during his junior year with the Badgers ... Served as team captain. **2003-04:** Appeared in all 43 tilts with the Badgers, racking up 63 penalty minutes, six goals and 19 points. **2002-03:** Dished out six assists in 19 games during his freshman year with the Badgers. **2001-02:** Registered 57 points (24 goals, 33 assists) in 61 games with the Green Bay Gamblers (USHL) ... Led the Gamblers with 12 power-play goals and eight game-winners.

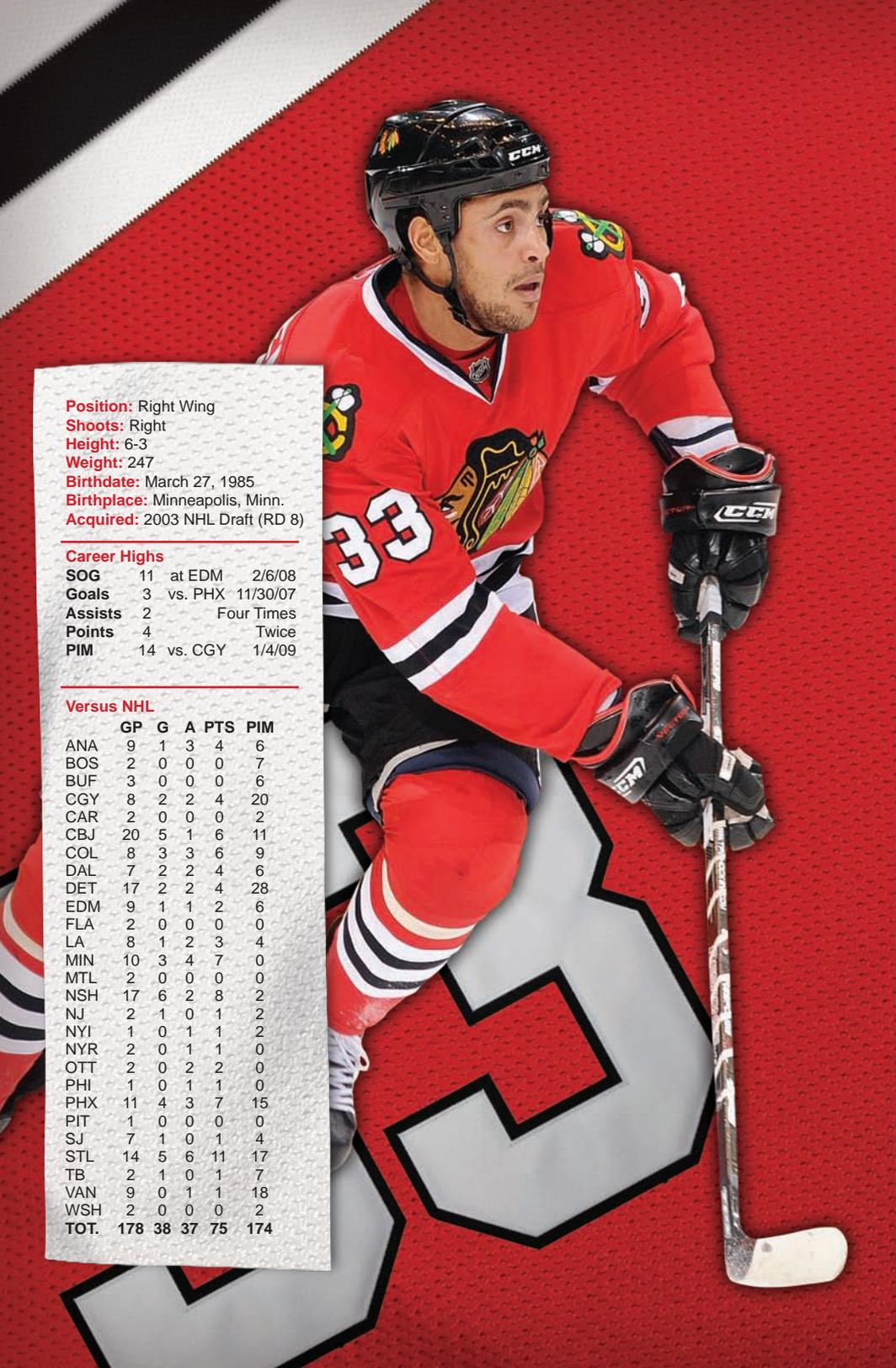


PLAYERS

Regular Season Record

Playoffs

| Season | Team | League | GP | G | A | PTS | +/- | PIM | GP | G | A | PTS | +/- | PIM |
|------------|---------------|--------|-----|----|----|-----|-----|-----|----|---|---|-----|-----|-----|
| 2000-01 | Edgewood High | WI | 22 | 25 | 30 | 55 | - | 22 | - | - | - | - | - | - |
| 2001-02 | Green Bay | USHL | 61 | 24 | 33 | 57 | - | 122 | 1 | 0 | 0 | 0 | - | 0 |
| 2002-03 | Wisconsin | WCHA | 19 | 0 | 6 | 6 | - | 32 | - | - | - | - | - | - |
| 2003-04 | Wisconsin | WCHA | 43 | 6 | 13 | 19 | - | 63 | - | - | - | - | - | - |
| 2004-05 | Wisconsin | WCHA | 41 | 13 | 7 | 20 | - | 41 | - | - | - | - | - | - |
| 2005-06 | Wisconsin | WCHA | 42 | 9 | 24 | 33 | - | 67 | - | - | - | - | - | - |
| 2006-07 | CHICAGO | NHL | 9 | 0 | 0 | 0 | -4 | 2 | - | - | - | - | - | - |
| | Norfolk | AHL | 64 | 11 | 10 | 21 | -2 | 146 | 6 | 1 | 1 | 2 | - | 4 |
| 2007-08 | CHICAGO | NHL | 81 | 4 | 4 | 8 | -13 | 214 | - | - | - | - | - | - |
| | United States | WC-A | 7 | 0 | 3 | 3 | - | 27 | - | - | - | - | - | - |
| 2008-09 | CHICAGO | NHL | 66 | 6 | 3 | 9 | 3 | 93 | - | - | - | - | - | - |
| NHL TOTALS | | | 156 | 10 | 7 | 17 | -14 | 309 | - | - | - | - | - | - |



Position: Right Wing
Shoots: Right
Height: 6-3
Weight: 247
Birthdate: March 27, 1985
Birthplace: Minneapolis, Minn.
Acquired: 2003 NHL Draft (RD 8)

Career Highs

SOG 11 at EDM 2/6/08
Goals 3 vs. PHX 11/30/07
Assists 2 Four Times
Points 4 Twice
PIM 14 vs. CGY 1/4/09

Versus NHL

| | GP | G | A | PTS | PIM |
|------|-----|----|----|-----|-----|
| ANA | 9 | 1 | 3 | 4 | 6 |
| BOS | 2 | 0 | 0 | 0 | 7 |
| BUF | 3 | 0 | 0 | 0 | 6 |
| CGY | 8 | 2 | 2 | 4 | 20 |
| CAR | 2 | 0 | 0 | 0 | 2 |
| CBJ | 20 | 5 | 1 | 6 | 11 |
| COL | 8 | 3 | 3 | 6 | 9 |
| DAL | 7 | 2 | 2 | 4 | 6 |
| DET | 17 | 2 | 2 | 4 | 28 |
| EDM | 9 | 1 | 1 | 2 | 6 |
| FLA | 2 | 0 | 0 | 0 | 0 |
| LA | 8 | 1 | 2 | 3 | 4 |
| MIN | 10 | 3 | 4 | 7 | 0 |
| MTL | 2 | 0 | 0 | 0 | 0 |
| NSH | 17 | 6 | 2 | 8 | 2 |
| NJ | 2 | 1 | 0 | 1 | 2 |
| NYI | 1 | 0 | 1 | 1 | 2 |
| NYR | 2 | 0 | 1 | 1 | 0 |
| OTT | 2 | 0 | 2 | 2 | 0 |
| PHI | 1 | 0 | 1 | 1 | 0 |
| PHX | 11 | 4 | 3 | 7 | 15 |
| PIT | 1 | 0 | 0 | 0 | 0 |
| SJ | 7 | 1 | 0 | 1 | 4 |
| STL | 14 | 5 | 6 | 11 | 17 |
| TB | 2 | 1 | 0 | 1 | 7 |
| VAN | 9 | 0 | 1 | 1 | 18 |
| WSH | 2 | 0 | 0 | 0 | 2 |
| TOT. | 178 | 38 | 37 | 75 | 174 |

DUSTIN BYFUGLIEN

PLAYERS



Draft Position: Blackhawks' eighth-round choice (245th overall) in the 2003 NHL Entry Draft.

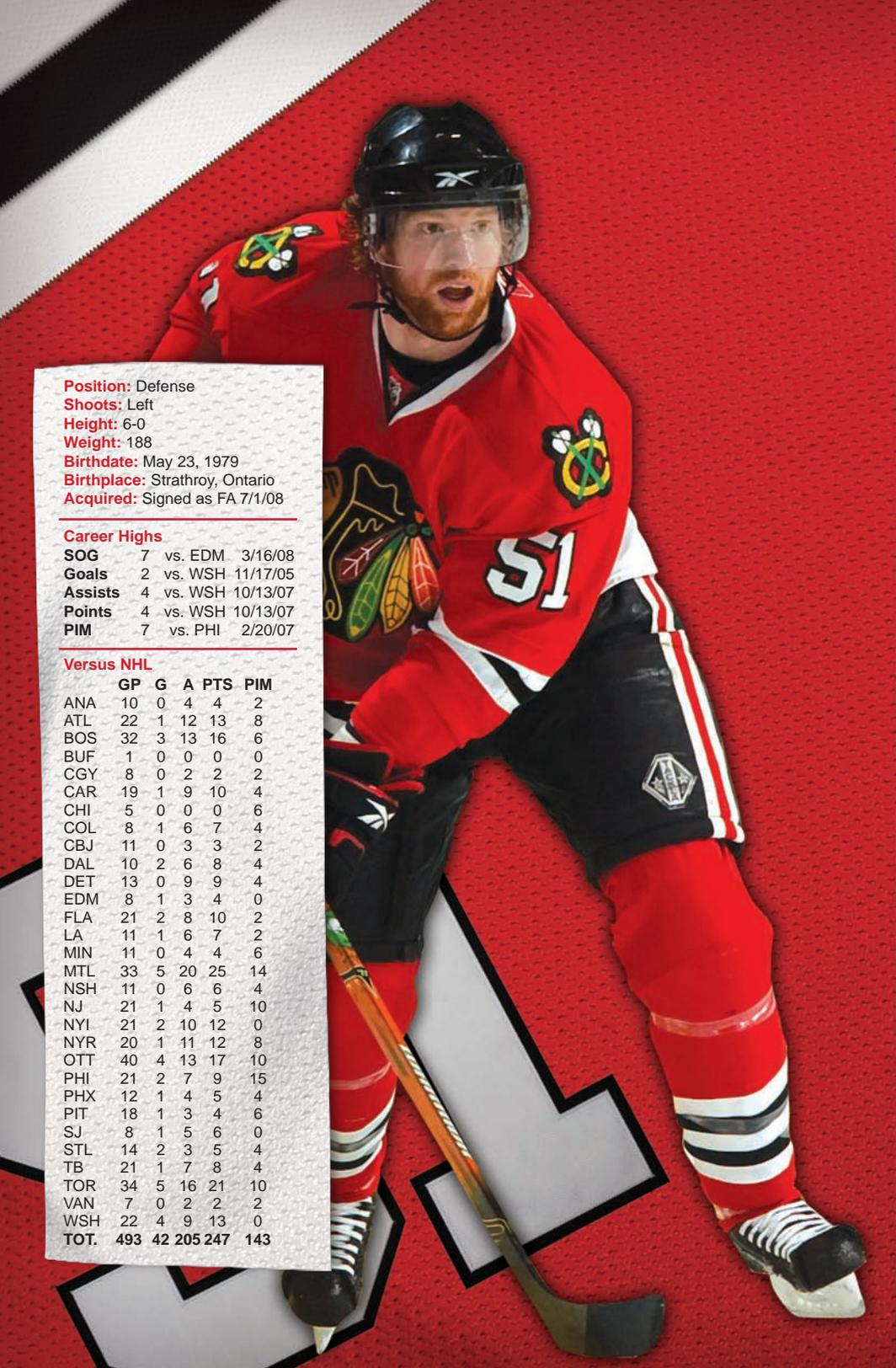
2008-09: Shared seventh on the club with 15 goals and finished 11th with 31 points in a career-high 77 games ... Led team forwards and ranked second overall with 169 hits ... Ranked third on the squad with 202 shots, which includes posting at least one over his final 35 regular-season contests ... Accumulated five points (2G, 3A) over his final seven regular-season matchups ... Recorded a career-high four points (2G, 2A) on Dec. 28 at Minnesota to help lift the Blackhawks to their ninth straight win, establishing a franchise record ... Was one of two Chicago players to notch four points in a game ... Tallied two goals in a game twice (Dec. 12 and 28) ... Tallied a season-high two assists twice (Nov. 3 and Dec. 28) ... Accumulated a season-high 15 penalty minutes on Jan. 4 against Calgary ... Recorded a team single-game high eight hits on Jan. 21 against St. Louis ... Netted Chicago's only penalty shot goal of the season on April 11 at Detroit, becoming the first Blackhawks player in over 32 years to post a game-winning penalty shot goal (Cliff Koroll, Oct. 24, 1976) ... Ranked third on the team with 81 penalty minutes ... Posted points in back to back contests four times ... Missed three games due to injury from Nov. 20 to 26.

2009 Playoffs: Registered nine points (3G, 6A) in 17 games during his Stanley Cup Playoff debut ... Tied for the NHL lead with 78 hits at the end of the conference finals ... Netted all three of his goals and six of his nine points on the road ... Recorded a game-high seven hits in both Games 1 and 2 of the Western Conference Quarterfinals against Calgary (April 16 and 18) ... Tallied his first career Stanley Cup Playoff point with an assist on April 25 against Calgary ... Netted a postseason career high two assists and three points in Chicago's Game 6 conference quarterfinals clincher over Calgary ... Netted a postseason career-high two goals on May 9 in Game 5 of the Western Conference Semifinals at Vancouver ... Dished out an assist in Game 6 of the Western Conference Semifinals against Vancouver on May 11, his fourth point (G, 3A) in series-clinching contests ... Tallied points in a playoff-best three straight games from May 9 to 17 (2G, 2A).

Career: 2007-08: Ranked fifth on the Blackhawks with 19 goals and shared fifth with 36 points in 67 games ... Tied for second on the squad with seven power-play tallies and four game-winners ... Notched points in a season-high three-straight games from Nov. 28 to Dec. 1, collecting six points (four goals, two assists) ... Netted consecutive power-play game-winning goals March 4 at Minnesota and March 5 against Anaheim ... Posted a career-high 11 shots on goal, one shy of matching a franchise record, Feb. 6 at Edmonton ... Logged a season-high 25:27 in ice time Jan. 8 at Montreal ... Recorded his first-career hat trick, tying the team record for goals in a game by a blueliner, in a span of 5:29 in the first period against Phoenix Nov. 30 ... Posted a career-high four points Nov. 30 ... Assigned to Rockford (AHL) Oct. 3 and registered seven points (two goals, five assists) in eight games before being recalled Nov. 3. **2006-07:** Appeared in nine games for the Blackhawks, tallying three points (one goal, two assists) ... Appeared in 63 games with the Norfolk Admirals (AHL), tallying 44 points (16 goals, 28 assists) ... Missed nine games due to injury from Nov. 24 to Dec. 10 ... Set a Norfolk franchise record for shots in a single season with 241 ... Named to the Second AHL All-Star Team and represented the Admirals on the Planet USA AHL All-Star Team ... Won the CCM Vector Hardest Shot event at the AHL All-Star Skills Competition ... Had a six-game point and assist streak (one goal, six assists) from March 17 to March 31. **2005-06:** Made his NHL debut, recording five points (three goals, two assists), 45 shots and 40 hits in 25 contests with the Blackhawks ... Tallied the game-winning goal in his first-career NHL contest March 1 against Nashville ... Registered eight goals and 15 assists in 53 games for Norfolk ... Appeared in four playoff games for the Admirals, netting one goal and two assists. **2004-05:** Notched junior career-highs with 36 assists, 58 points and 184 penalty minutes in 64 contests with Prince George ... Named the HUSKY WHL Player of the Month for December. **2003-04:** Recorded 45 points (16 goals, 29 assists) and 137 penalty minutes in 66 games for Prince George. **2002-03:** Made his WHL debut, splitting the season between Brandon and Prince George ... Notched two points (one goal, one assist) in eight games with Brandon, and posted nine goals and 37 points in 48 match-ups with Prince George ... Added four points (one goal, three assists) in five playoff tilts with Prince George. **2001-02:** Accumulated 62 points (32 goals, 30 assists) in 52 outings for the Chicago Mission (MAHL).

International Career: Selected to play for Team USA at the 2008 World Championships, but did not participate due to injury.

| Regular Season Record | | | | | | | | | | Playoffs | | | | | |
|-----------------------|---------------|--------|-----|----|----|-----|-----|-----|----|----------|---|-----|-----|-----|--|
| Season | Team | League | GP | G | A | PTS | +/- | PIM | GP | G | A | PTS | +/- | PIM | |
| 2001-02 | Chicago | MAHL | 52 | 32 | 30 | 62 | - | 40 | - | - | - | - | - | - | |
| | Brandon | WHL | 3 | 0 | 0 | 0 | 0 | 0 | - | - | - | - | - | - | |
| 2002-03 | Prince George | WHL | 48 | 9 | 28 | 37 | 10 | 74 | 5 | 1 | 3 | 4 | - | 12 | |
| | Brandon | WHL | 8 | 1 | 1 | 2 | 1 | 4 | - | - | - | - | - | - | |
| 2003-04 | Prince George | WHL | 66 | 16 | 29 | 45 | -1 | 137 | - | - | - | - | - | - | |
| 2004-05 | Prince George | WHL | 64 | 22 | 36 | 58 | -5 | 184 | - | - | - | - | - | - | |
| 2005-06 | CHICAGO | NHL | 25 | 3 | 2 | 5 | -6 | 24 | - | - | - | - | - | - | |
| | Norfolk | AHL | 53 | 8 | 15 | 23 | -1 | 75 | 4 | 1 | 2 | 3 | -6 | 4 | |
| 2006-07 | CHICAGO | NHL | 9 | 1 | 2 | 3 | -2 | 10 | - | - | - | - | - | - | |
| | Norfolk | AHL | 63 | 16 | 28 | 44 | 12 | 146 | 6 | 0 | 2 | 2 | -3 | 18 | |
| 2007-08 | CHICAGO | NHL | 67 | 19 | 17 | 36 | -7 | 59 | - | - | - | - | - | - | |
| | Rockford | AHL | 8 | 2 | 5 | 7 | 6 | 25 | - | - | - | - | - | - | |
| 2008-09 | CHICAGO | NHL | 77 | 15 | 16 | 31 | 7 | 81 | - | - | - | - | - | - | |
| NHL TOTALS | | | 178 | 38 | 37 | 75 | -8 | 174 | - | - | - | - | - | - | |

A full-page photograph of a Chicago Blackhawks player in a red home jersey, black pants, and a black helmet with a clear visor. The player is in a ready stance on an ice rink, holding a hockey stick. The jersey features the number 51 and the Blackhawks logo. The background is a red textured surface with a large white arrow graphic pointing downwards.

Position: Defense
Shoots: Left
Height: 6-0
Weight: 188
Birthdate: May 23, 1979
Birthplace: Strathroy, Ontario
Acquired: Signed as FA 7/1/08

Career Highs

SOG 7 vs. EDM 3/16/08
Goals 2 vs. WSH 11/17/05
Assists 4 vs. WSH 10/13/07
Points 4 vs. WSH 10/13/07
PIM 7 vs. PHI 2/20/07

Versus NHL

| | GP | G | A | PTS | PIM |
|------|-----|----|-----|-----|-----|
| ANA | 10 | 0 | 4 | 4 | 2 |
| ATL | 22 | 1 | 12 | 13 | 8 |
| BOS | 32 | 3 | 13 | 16 | 6 |
| BUF | 1 | 0 | 0 | 0 | 0 |
| CGY | 8 | 0 | 2 | 2 | 2 |
| CAR | 19 | 1 | 9 | 10 | 4 |
| CHI | 5 | 0 | 0 | 0 | 6 |
| COL | 8 | 1 | 6 | 7 | 4 |
| CBJ | 11 | 0 | 3 | 3 | 2 |
| DAL | 10 | 2 | 6 | 8 | 4 |
| DET | 13 | 0 | 9 | 9 | 4 |
| EDM | 8 | 1 | 3 | 4 | 0 |
| FLA | 21 | 2 | 8 | 10 | 2 |
| LA | 11 | 1 | 6 | 7 | 2 |
| MIN | 11 | 0 | 4 | 4 | 6 |
| MTL | 33 | 5 | 20 | 25 | 14 |
| NSH | 11 | 0 | 6 | 6 | 4 |
| NJ | 21 | 1 | 4 | 5 | 10 |
| NYI | 21 | 2 | 10 | 12 | 0 |
| NYR | 20 | 1 | 11 | 12 | 8 |
| OTT | 40 | 4 | 13 | 17 | 10 |
| PHI | 21 | 2 | 7 | 9 | 15 |
| PHX | 12 | 1 | 4 | 5 | 4 |
| PIT | 18 | 1 | 3 | 4 | 6 |
| SJ | 8 | 1 | 5 | 6 | 0 |
| STL | 14 | 2 | 3 | 5 | 4 |
| TB | 21 | 1 | 7 | 8 | 4 |
| TOR | 34 | 5 | 16 | 21 | 10 |
| VAN | 7 | 0 | 2 | 2 | 2 |
| WSH | 22 | 4 | 9 | 13 | 0 |
| TOT. | 493 | 42 | 205 | 247 | 143 |

BRIAN CAMPBELL

Draft Position: Buffalo Sabres' sixth-round choice (156th overall) in the 1997 NHL Entry Draft.


Career Transactions: Traded to the San Jose Sharks by Buffalo with a seventh-round choice in the 2008 NHL Draft (Drew Daniels) for Steve Bernier and a first-round selection in the 2008 NHL Entry Draft (Tyler Ennis) Feb. 26, 2008 ... Signed as a free agent by the Blackhawks July 1, 2008.

2008-09: Paced Blackhawks defenseman with a career-high 45 assists and a career-best 52 points and ranked third among team blueliners with seven goals while appearing in all 82 contests during his Blackhawks debut ... Tied for second on the club with 45 assists and ranked fifth with 52 points ... Led NHL defenseman with 31 assists and 35 points on the road ... Tied for third among league blueliners in assists (45) and finished 10th in points (52), the most by a Chicago defenseman in 13 years ... Recorded 24 of his 52 points on the power play (4G, 20A), third-best on the club ... Named to the starting lineup for the Western Conference in the 2009 NHL All-Star Game in Montreal, posting an assist in his third career appearance in the league's midseason classic ... Appeared on the ice for 113 of Chicago's 260 goals this season, the most on the club ... Ranked third on the club in time on ice (22:34) ... Finished the regular season on a four-game assist streak, collecting five helpers during that span ... Registered points in a season-best five consecutive matchups from Oct. 25 to Nov. 3, accruing an assist in each matchup ... Posted 10 multiple-point performances, which includes accruing a season-high three points (G, 2A) on Nov. 16 against San Jose ... Posted two assists in a game six times ... Notched his 200th career NHL assist against Montreal on March 31 ... Posted a season-high +4 plus/minus rating on Jan. 6 against Phoenix ... Logged a season-high 31:47 time on ice on Nov. 18 against Phoenix ... Potted his first game-winning goal as a member of the Blackhawks on Dec. 16 at Edmonton ... Netted his first goal in a Blackhawks uniform on Oct. 15 against Phoenix ... Finished the regular season having appeared in 320 consecutive game, the second-longest active streak among NHL blueliners behind Jay Bouwmeester.

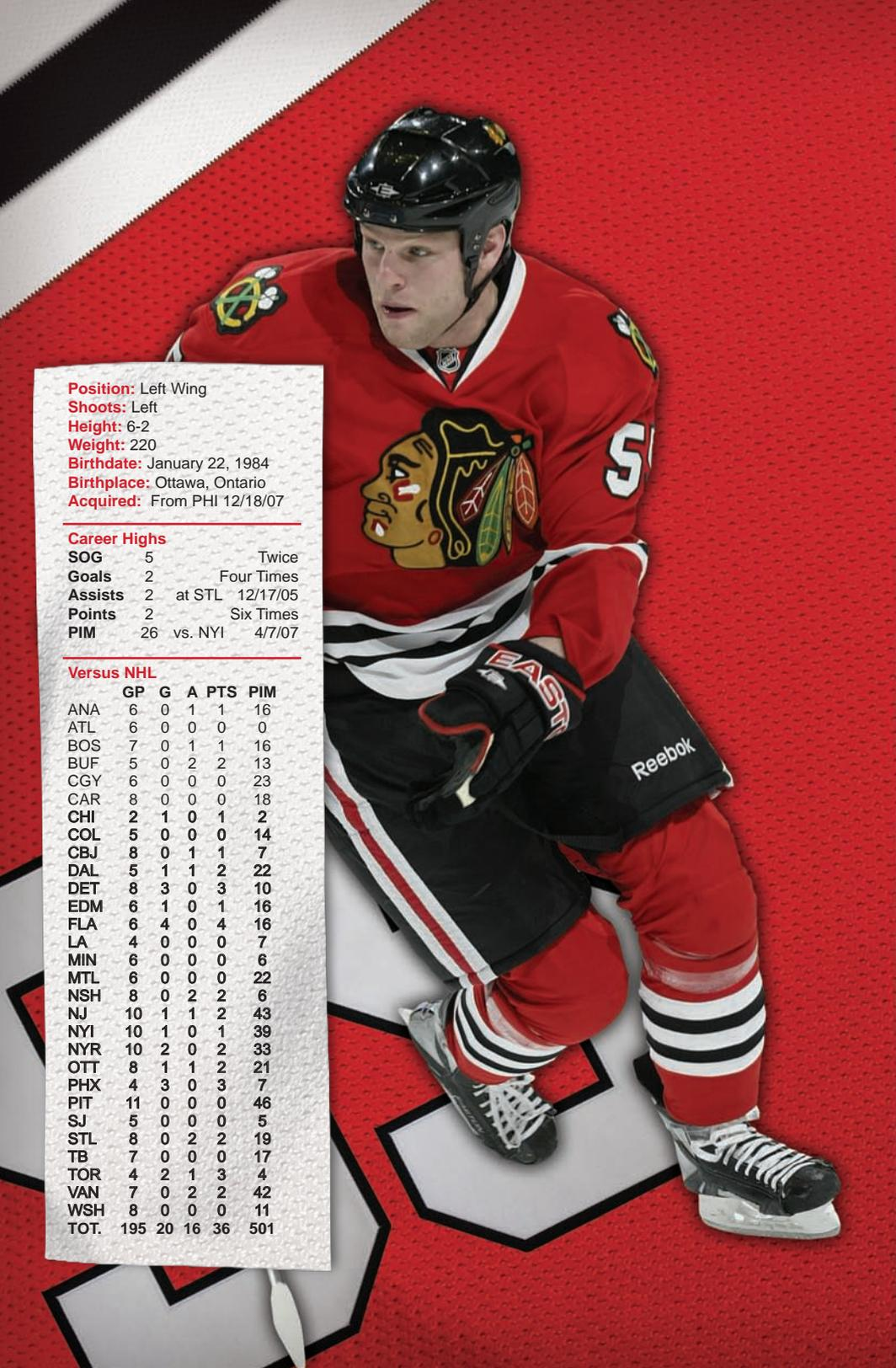
2009 Playoffs: Tied for fourth among NHL defensemen with eight assists and 10 points in 17 matchups at the conclusion of the conference finals ... Ranked second among club blueliners with two goals ... Dished out a postseason-high two assists on April 22 at Calgary ... Matched a postseason-high two assists in both Game 5 (May 9) and Game 6 (May 11) of the Western Conference Semifinals against Vancouver ... Led Chicago with a +5 plus/minus rating during the conference semifinals ... Netted a goal on April 27 against Calgary (Game 6 of the Western Conference Quarterfinals), snapping a streak of 49 games without a marker dating back to the regular season ... Netted his second goal of the playoffs on May 5 in Game 3 of the Western Conference Semifinals against Vancouver.

Career: **2007-08:** Ranked second among NHL defensemen with 54 assists and tied for third with 62 points – both career-highs – in 83 regular-season games ... Started the season with the Buffalo Sabres, his eighth campaign with the team, notching five goals and 38 assists before being traded to the San Jose Sharks Feb. 26 ... Acquired by the Sharks from the Sabres along with a seventh-round selection in the 2008 NHL Entry Draft for Steve Bernier and a first-round selection in the 2008 NHL Entry Draft ... Collected 19 points (three goals, 16 assists) in the final 20 regular-season contests of the season with San Jose ... Accrued seven points (one goal, six assists) in 13 Stanley Cup Playoff games with San Jose ... Established a career-best with a six-game point/assist streak from March 21 to April 1, racking up one goal and six helpers ... Racked up 13 multi-point outings, which included nine games with two-or-more assists ... Notched a season-best in points with four assists Oct. 13 against Washington (while with Buffalo) ... Represented the Sabres in the 2008 NHL All-Star Game, his second-consecutive appearance in the mid-season classic ... Potted a goal in the 2007 NHL Winter Classic Jan. 1 in Buffalo's 2-1 shootout loss against Pittsburgh ... Named Buffalo's captain for the month of December ... **2006-07:** Paced Buffalo defensemen with 42 assists and 48 points in 82 games ... Named captain for the month of December ... Registered seven points (four goals, three assists) in 16 playoff games to help the squad reach the Eastern Conference Finals. **2005-06:** Potted a career-high 12 goals, leading team defensemen ... Paced club blueliners in assists (32) and points (44) ... Five of his 12 markers were game-winners, tied for the most on the team and third-best among league blueliners ... Skated in his first-career NHL All-Star Game ... Netted his first-career two-goal game Nov. 17 against Washington ... Accrued six assists in 18 postseason contests to help the team reach Game 7 of the Eastern Conference Finals. **2004-05:** Skated with Jorick Heliskki of the Finnish League during the NHL lockout, collecting 12 goals and 25 points in 44 outings. **2003-04:** Registered eight assists and 11 points in 53 games with the Sabres. **2002-03:** Spent his first full season in the NHL, racking up 17 assists and 19 points in 65 outings with Buffalo. **2001-02:** Notched six points (three goals, three assists) in 29 tilts with the Sabres ... Recorded 35 assists and 37 points in 45 contests with the AHL's Rochester Americans. **2000-01:** Appeared in eight games with the Sabres, accruing two penalty minutes ... Tied for the lead among Americans defensemen with 32 points (seven goals, 25 assists) ... Selected to the Canadian Team in the AHL All-Star Classic. **1999-2000:** Made his NHL debut, collecting one goal and five points in 12 contests with Buffalo ... Ranked second among Americans defensemen with 26 points (two goals, 24 assists) in 67 outings ... Dished out three assists in 21 Calder Cup Playoff games to help Rochester reach the Calder Cup Finals. **1998-99:** Captured the Memorial Cup with the Ottawa 67's while being named the Canadian Major Junior Player of the Year ... Led OHL defensemen with 87 points (12 goals, 75 assists) en route to being named the OHL MVP and an OHL First All-Star ... Awarded the George Parsons Trophy as the Memorial Cup Tournament's Most Sportsmanlike Player ... Made his professional debut when he skated in two postseason games with the Rochester Americans. **1997-98:** Netted 53 points (14 goals, 39 assists) in 66 regular-season contests with Ottawa and 15 points (one goal, 14 assists) in 13 postseason outings. **1996-97:** Racked up 36 assists and 43 points in 66 regular-season tilts with the 67's and 13 points (two goals and 11 assists) in 24 postseason match-ups helping the squad reach the OHL Finals. **1995-96:** Made his junior debut, posting 22 assists and 27 points in 66 regular-season tilts before accruing one assist in four postseason match-ups.

Career Statistics on page 76.



PLAYERS



Position: Left Wing
Shoots: Left
Height: 6-2
Weight: 220
Birthdate: January 22, 1984
Birthplace: Ottawa, Ontario
Acquired: From PHI 12/18/07

Career Highs

SOG 5 Twice
Goals 2 Four Times
Assists 2 at STL 12/17/05
Points 2 Six Times
PIM 26 vs. NYI 4/7/07

Versus NHL

| | GP | G | A | PTS | PIM |
|------|-----|----|----|-----|-----|
| ANA | 6 | 0 | 1 | 1 | 16 |
| ATL | 6 | 0 | 0 | 0 | 0 |
| BOS | 7 | 0 | 1 | 1 | 16 |
| BUF | 5 | 0 | 2 | 2 | 13 |
| CGY | 6 | 0 | 0 | 0 | 23 |
| CAR | 8 | 0 | 0 | 0 | 18 |
| CHI | 2 | 1 | 0 | 1 | 2 |
| COL | 5 | 0 | 0 | 0 | 14 |
| CBJ | 8 | 0 | 1 | 1 | 7 |
| DAL | 5 | 1 | 1 | 2 | 22 |
| DET | 8 | 3 | 0 | 3 | 10 |
| EDM | 6 | 1 | 0 | 1 | 16 |
| FLA | 6 | 4 | 0 | 4 | 16 |
| LA | 4 | 0 | 0 | 0 | 7 |
| MIN | 6 | 0 | 0 | 0 | 6 |
| MTL | 6 | 0 | 0 | 0 | 22 |
| NSH | 8 | 0 | 2 | 2 | 6 |
| NJ | 10 | 1 | 1 | 2 | 43 |
| NYI | 10 | 1 | 0 | 1 | 39 |
| NYR | 10 | 2 | 0 | 2 | 33 |
| OTT | 8 | 1 | 1 | 2 | 21 |
| PHX | 4 | 3 | 0 | 3 | 7 |
| PIT | 11 | 0 | 0 | 0 | 46 |
| SJ | 5 | 0 | 0 | 0 | 5 |
| STL | 8 | 0 | 2 | 2 | 19 |
| TB | 7 | 0 | 0 | 0 | 17 |
| TOR | 4 | 2 | 1 | 3 | 4 |
| VAN | 7 | 0 | 2 | 2 | 42 |
| WSH | 8 | 0 | 0 | 0 | 11 |
| TOT. | 195 | 20 | 16 | 36 | 501 |



Draft Position: Phoenix Coyotes' first-round choice (23rd overall) in the 2002 NHL Entry Draft.


Career Transactions: Traded to the Philadelphia Flyers by Phoenix with Sean Burke and Branko Radivojevic for Mike Comrie Feb. 9, 2004 ... Traded to the Blackhawks by Philadelphia for Jim Vandermeer Dec. 18, 2007.

2008-09: Posted career highs in goals (11), points (15) and games played (74) ... Led the team and ranked 13th in the NHL with 161 penalty minutes ... Tied a career-high with two goals twice (Dec. 7 and Feb. 7) ... Accrued a season-high 19 penalty minutes on March 29 against Vancouver ... Netted multiple points three times, which includes tallying a goal and an assist on Nov. 20 at Dallas ... Ranked sixth on the club with 95 hits despite skating in an average time on ice of 8:31 per contest ... Netted goals in back to back tilts on Nov. 20 and Nov. 22 ... Suspended for the first three games of the season (Oct. 10 to 13) for his actions in a preseason game on Oct. 2 ... Suspended for three games from March 22 to March 27 for his actions on March 20 against Edmonton.

2009 Playoffs: Registered two points (G, A) in 17 outings ... Paced the NHL at the conclusion of the conference finals with 61 penalty minutes ... Tallied his first career Stanley Cup Playoff point, an assist, in Game 1 of the Western Conference Semifinals against Vancouver on April 30 ... Netted his first career NHL postseason goal, which held up to be the game winner, on May 2 against Vancouver (Game 2) ... Accrued a team postseason-high 20 penalty minutes on May 24 against Detroit in Game 4 of the Western Conference Final.

Career: 2007-08: Tallied two assists and 27 penalty minutes in nine games with the Blackhawks after being acquired in a trade from the Philadelphia Flyers for Jim Vandermeer Dec. 18 ... Held scoreless and racked up 67 penalty minutes in 23 contests with the Flyers ... Posted an assist in his first tilt with the Blackhawks Dec. 19 ... Missed the remainder of the season after having surgery to repair a shoulder injury March 24 ... Skated in his 100th-career NHL game in the Flyers' Nov. 10 match up against Pittsburgh. **2006-07:** Led the NHL with 233 penalty minutes and notched 11 points (six goals, five assists) in 63 contests with the Flyers ... Appeared in three games with the AHL's Philadelphia Phantoms (21 penalty minutes) ... Won the Pelle Lindbergh Trophy as the Flyers' most improved player. **2005-06:** Made his NHL debut, notching eight points (three goals, five assists) and 18 penalty minutes in 25 match-ups with the Flyers ... Appeared in two Stanley Cup Playoff games, accruing 26 penalty minutes ... Racked up a career-high 256 penalty minutes and 18 points (six goals, 12 assists) in 49 games with the Phantoms. **2004-05:** Captured the AHL's Calder Cup with the Phantoms during his first full professional season ... Tallied 17 points (seven goals, 10 assists) and 232 penalty minutes in 66 regular-season games ... Racked up 71 penalty minutes and two points (one goal, one assist) in 16 Calder Cup Playoff match-ups. **2003-04:** Made his pro debut with the Phantoms in five regular-season games and three playoff tilts (one assist, eight penalty minutes) ... Wrapped up his junior career with the OHL's Oshawa Generals, notching career-highs in goals (24), assists (27), points (52) and penalty minutes (204) in 61 contests ... Added five points (two goals, three assists) and 31 penalty minutes in seven playoff outings. **2002-03:** Notched 40 points (16 goals, 24 assists) and 216 penalty minutes in 58 regular-season games with Oshawa. **2001-02:** Racked up a junior career-high 255 penalty minutes and posted 37 points (14 goals, 23 assists) in 63 tilts with the Generals. **2000-01:** Made his junior debut, accruing 10 points (four goals, six assists) and 120 penalty minutes in 61 outings.

| Regular Season Record | | | | | | | | | | Playoffs | | | | | |
|-----------------------|-------------------|--------|----|-----|----|-----|-----|-----|-----|----------|---|-----|-----|-----|----|
| Season | Team | League | GP | G | A | PTS | +/- | PIM | GP | G | A | PTS | +/- | PIM | |
| 1999-2000 | Ott. Jr. Senators | CJHL | 50 | 8 | 11 | 19 | - | 119 | - | - | - | - | - | - | |
| 2000-2001 | Oshawa | OHL | 61 | 4 | 6 | 10 | - | 120 | - | - | - | - | - | - | |
| | Canada | U-18 | 5 | 1 | 1 | 2 | - | 4 | - | - | - | - | - | - | |
| 2001-2002 | Oshawa | OHL | 63 | 14 | 23 | 37 | -16 | 255 | 5 | 0 | 1 | 1 | - | 13 | |
| | Canada | WJ18-A | 8 | 1 | 3 | 4 | - | 45 | - | - | - | - | - | - | |
| 2002-2003 | Oshawa | OHL | 58 | 16 | 24 | 40 | 3 | 216 | 8 | 0 | 4 | 4 | -1 | 8 | |
| 2003-2004 | Oshawa | OHL | 61 | 25 | 27 | 52 | -3 | 204 | 7 | 2 | 3 | 5 | 0 | 31 | |
| | Philadelphia | AHL | 5 | 0 | 0 | 0 | 0 | 0 | 3 | 0 | 1 | 1 | 0 | 8 | |
| 2004-2005 | Philadelphia | AHL | 66 | 7 | 10 | 17 | 12 | 232 | 16 | 1 | 1 | 2 | -3 | 71 | |
| 2005-2006 | PHILADELPHIA | NHL | 25 | 3 | 5 | 8 | 0 | 18 | 2 | 0 | 0 | 0 | -4 | 26 | |
| | Philadelphia | AHL | 49 | 6 | 12 | 18 | -6 | 251 | - | - | - | - | - | - | |
| 2006-2007 | PHILADELPHIA | NHL | 63 | 6 | 5 | 11 | -13 | 233 | - | - | - | - | - | - | |
| | Philadelphia | AHL | 3 | 0 | 0 | 0 | 1 | 21 | - | - | - | - | - | - | |
| 2007-2008 | PHILADELPHIA | NHL | 23 | 0 | 0 | 0 | -8 | 62 | - | - | - | - | - | - | |
| | CHICAGO | NHL | 9 | 0 | 2 | 2 | -1 | 27 | - | - | - | - | - | - | |
| 2008-2009 | CHICAGO | NHL | 75 | 11 | 4 | 15 | 1 | 161 | - | - | - | - | - | - | |
| NHL TOTALS | | | | 195 | 20 | 16 | 36 | -21 | 501 | 2 | 0 | 0 | 0 | -4 | 26 |

A full-page photograph of a Chicago Blackhawks player in a red jersey with the number 46, wearing a black CCM helmet and Reebok skates. The player is in a ready stance on a red ice surface. A white and black hockey stick is visible in the top left corner. The background is a red textured surface.

Position: Center
Shoots: Left
Height: 6-1
Weight: 188
Birthdate: January 28, 1985
Birthplace: Sicamous, B.C.
Acquired: From PHI 2/19/04

Career Highs

| | | |
|----------------|---|-----------------|
| SOG | 3 | Six Times |
| Goals | 1 | Six Times |
| Assists | 2 | Twice |
| Points | 3 | at EDM 12/16/08 |
| PIM | 7 | at NYR 10/10/08 |

Versus NHL

| | GP | G | A | PTS | PIM |
|-------------|-----------|----------|-----------|-----------|-----------|
| ANA | 5 | 0 | 2 | 2 | 2 |
| ATL | 1 | 0 | 0 | 0 | 0 |
| BOS | 2 | 0 | 0 | 0 | 2 |
| BUF | 1 | 0 | 0 | 0 | 0 |
| CGY | 5 | 1 | 1 | 2 | 7 |
| CAR | 1 | 0 | 0 | 0 | 0 |
| COL | 4 | 0 | 1 | 1 | 7 |
| CBJ | 6 | 0 | 0 | 0 | 5 |
| DAL | 4 | 1 | 0 | 1 | 0 |
| DET | 6 | 0 | 1 | 1 | 0 |
| EDM | 4 | 1 | 3 | 4 | 7 |
| FLA | 1 | 0 | 1 | 1 | 0 |
| LA | 4 | 0 | 0 | 0 | 5 |
| MIN | 4 | 0 | 0 | 0 | 2 |
| MTL | 1 | 0 | 0 | 0 | 2 |
| NSH | 6 | 0 | 0 | 0 | 0 |
| NJ | 2 | 0 | 0 | 0 | 0 |
| NYI | 1 | 0 | 0 | 0 | 0 |
| NYR | 2 | 0 | 0 | 0 | 7 |
| OTT | 1 | 0 | 0 | 0 | 0 |
| PHI | 1 | 0 | 0 | 0 | 0 |
| PHX | 6 | 2 | 2 | 4 | 12 |
| PIT | 1 | 0 | 0 | 0 | 0 |
| SJ | 4 | 0 | 0 | 0 | 0 |
| STL | 7 | 1 | 0 | 1 | 4 |
| TB | 1 | 0 | 0 | 0 | 0 |
| TOR | 1 | 0 | 0 | 0 | 0 |
| VAN | 4 | 0 | 0 | 0 | 2 |
| WSH | 1 | 0 | 0 | 0 | 0 |
| TOT. | 87 | 6 | 11 | 17 | 64 |


Draft Position: Philadelphia Flyers' third choice (69th overall) in the 2003 NHL Entry Draft.

Career Transactions: Traded to the Blackhawks by Philadelphia with Jim Vandermeer and the Los Angeles Kings' second round choice (previously acquired, Blackhawks selected Bryan Bickell) in the 2004 NHL Entry Draft for Alex Zhamnov and Washington's fourth round choice (previously acquired, Philadelphia selected R. J. Anderson) in the 2004 NHL Entry Draft on Feb. 19, 2004.

2008-09: Appeared in 81 games during his first full NHL season, ranking third among team rookies in goals (6), assists (11) and points (17) ... Collected a career-high three points (G, 2A) against Edmonton on Dec. 16 ... Tallied a career-best two assists on Dec. 7 against Phoenix ... Recorded his first career NHL point with a goal on Oct. 15 against Phoenix ... Accrued a season-high seven penalty minutes in the first contest of the season on Oct. 10 at the New York Rangers ... Shared eighth on the team with 55 penalty minutes ... Netted the first short-handed goal of his career on April 1 against St. Louis.

2009 Playoffs: Posted two penalty minutes in two contests during his Stanley Cup Playoff debut ... Made his first appearance on April 20 in Game 3 of the Western Conference Quarterfinals at Calgary ... Recorded four shots on May 27 in Game 5 of the Western Conference Final at Detroit.

Career: 2007-08: Appeared in an NHL career-high five games with the Blackhawks, racking up seven penalty minutes ... Registered professional career highs with 17 goals, 41 points and 165 penalty minutes in 75 regular-season contests with the AHL's Rockford IceHogs ... Ranked second on the IceHogs with a +16 plus/minus rating and career-most 165 penalty minutes ... Placed fourth on the club with 24 assists and fifth with his 41 points ... Tallied three points (one goal, two assists) and 28 penalty minutes in 12 playoff outings ... Recorded points in a season-high seven straight tilts from Dec. 22 to Jan. 4 accruing four goals and four assists ... Matched a season-high three points twice and posted 11 multiple-point performances overall ... Racked up a career-high 32 penalty minutes on Oct. 16. **2006-07:** Made his NHL debut with the Blackhawks, posting two penalty minutes on one game (Jan. 7) ... Ranked third on the AHL's Norfolk Admirals with 158 penalty minutes while placing 11th with 36 points (12 goals, 24 assists) in 67 regular-season contests ... Posted a season-high three points (one goal, two assists) on Dec. 27 ... Matched a season-high with two goals on Nov. 17 and Feb. 7 ... Recorded one goal and 21 penalty minutes in six playoff contests. **2005-06:** Ranked third on the Admirals with 145 penalty minutes and chipped in 12 goals and 13 assists in 75 regular-season outings during his first full professional season ... Notched his first career professional point with a goal and an assist on Oct. 8 ... Established a Norfolk team record by notching at least one penalty minute in 13 straight games from Oct. 21 to Nov. 20 ... Posted a season-high two points four times, which includes matching a season-best with two helpers on Dec. 2 and Jan. 7. **2004-05:** Made his professional debut in three regular-season games (20 penalty minutes) and six postseason contests (one goal, two penalty minutes) with Norfolk ... Finished his junior career with the WHL's Red Deer Rebels, ranking second on the team with 43 assists and third with 67 points, both career-highs ... Shared the team lead with a +17 plus/minus rating and tied for third with 24 markers ... Tied for the club lead with five assists and seven points in seven playoff outings. **2003-04:** Paced Red Deer with 24 goals, 29 assists and 53 points and ranked second with 174 penalty minutes in 70 regular-season outings ... Ranked second on the squad during the postseason with 14 points, which includes sharing second with five goals and nine assists, in 19 postseason games. **2002-03:** Ranked second on Red Deer with a career-high 192 penalty minutes and collected 15 goals, 37 assists, 52 points and a +24 plus/minus rating in 69 regular-season tilts ... Registered 13 points (seven goals, six assists) and 40 penalty minutes in 22 postseason contests to help the Rebels reach the WHL Finals for the second consecutive year. **2001-02:** Made his junior debut, ranking seventh among WHL rookies and on Red Deer with 42 points (11 goals, 31 assists) in 67 regular-season contests ... Posted a +25 plus/minus rating, second-best among team rookies ... Helped the Rebels reach the WHL Finals with three points (two goals, one assist) and 39 penalty minutes in 23 playoff match-ups.



Regular Season Record

| Regular Season Record | | | | | | | Playoffs | | | | | | | |
|-----------------------|----------------|--------|----|----|----|-----|----------|-----|----|---|---|-----|-----|-----|
| Season | Team | League | GP | G | A | PTS | +/- | PIM | GP | G | A | PTS | +/- | PIM |
| 2000-01 | Port Coquitlam | PIJHL | 38 | 16 | 24 | 40 | - | 90 | 8 | 2 | 2 | 4 | 0 | 21 |
| 2001-02 | Red Deer | WHL | 67 | 11 | 31 | 42 | - | 126 | 23 | 2 | 1 | 3 | - | 39 |
| 2002-03 | Red Deer | WHL | 69 | 15 | 37 | 52 | 24 | 192 | 22 | 7 | 6 | 13 | - | 40 |
| 2003-04 | Red Deer | WHL | 70 | 24 | 29 | 53 | -6 | 174 | 19 | 5 | 9 | 14 | - | 24 |
| 2004-05 | Red Deer | WHL | 63 | 24 | 43 | 67 | 17 | 148 | 7 | 2 | 5 | 7 | - | 8 |
| | Norfolk | AHL | 3 | 0 | 0 | 0 | - | 20 | 6 | 1 | 0 | 1 | -2 | 2 |
| | Canada | WJC-A | 6 | 1 | 4 | 5 | - | 2 | - | - | - | - | - | - |
| 2005-06 | Norfolk | AHL | 75 | 12 | 13 | 25 | 3 | 145 | 4 | 0 | 0 | 0 | -1 | 7 |
| 2006-07 | CHICAGO | nhl | 1 | 0 | 0 | 0 | -1 | 2 | - | - | - | - | - | - |
| | Norfolk | ahl | 67 | 12 | 24 | 36 | 6 | 158 | 6 | 1 | 0 | 1 | -4 | 21 |
| 2007-08 | CHICAGO | NHL | 5 | 0 | 0 | 0 | -2 | 7 | - | - | - | - | - | - |
| | Rockford | AHL | 75 | 17 | 24 | 41 | 16 | 165 | 12 | 1 | 2 | 3 | 4 | 28 |
| 2008-09 | CHICAGO | NHL | 81 | 6 | 11 | 17 | 3 | 55 | - | - | - | - | - | - |
| NHL TOTALS | | | 87 | 6 | 11 | 17 | 0 | 64 | - | - | - | - | - | - |


Position: Defense
Shoots: Left
Height: 6-2
Weight: 200
Birthdate: June 6, 1987
Birthplace: Eskjo, Sweden
Acquired: 2005 NHL Draft (RD 4)

Career Highs

SOG 2 Four Times
Goals 1 at DET 4/11/09
Assists 1 Three Times
Points 1 Four Times
PIM 5 vs. STL 3/23/08

Versus NHL

| | GP | G | A | PTS | PIM |
|-------------|-----------|----------|----------|----------|-----------|
| ANA | 1 | 0 | 0 | 0 | 0 |
| CAR | 2 | 0 | 0 | 0 | 0 |
| COL | 1 | 0 | 0 | 0 | 0 |
| CBJ | 6 | 0 | 0 | 0 | 2 |
| DAL | 1 | 0 | 0 | 0 | 2 |
| DET | 4 | 1 | 0 | 1 | 2 |
| EDM | 2 | 0 | 0 | 0 | 0 |
| LA | 1 | 0 | 0 | 0 | 0 |
| MIN | 1 | 0 | 0 | 0 | 2 |
| MTL | 1 | 0 | 0 | 0 | 0 |
| NSH | 3 | 0 | 0 | 0 | 0 |
| NJ | 2 | 0 | 0 | 0 | 0 |
| NYI | 1 | 0 | 0 | 0 | 0 |
| NYR | 1 | 0 | 0 | 0 | 0 |
| SJ | 2 | 0 | 1 | 1 | 0 |
| STL | 3 | 0 | 2 | 2 | 5 |
| VAN | 2 | 0 | 0 | 0 | 0 |
| TOT. | 34 | 1 | 3 | 4 | 13 |




NIKLAS HJALMARSSON

Draft Position: Blackhawks' fifth choice (108th overall) in the 2005 NHL Entry Draft.

2008-09: Appeared in 21 games with the Blackhawks over three recalls, notching three points (G, 2A) and a +4 plus/minus rating ... Dressed in 19 of Chicago's final 20 regular-season games after being recalled from Rockford (AHL) on March 4 ... Recorded the first goal of his NHL career 16 seconds into the April 11 matchup at Detroit ... Tallied his first point of the season (A) and logged a season-high 25:33 time on ice on March 25 against San Jose ... Notched 15 assists, 18 points, a +12 plus/minus rating and 53 penalty minutes in 52 contests with Rockford ... Started the season with Chicago and was held scoreless in the regular-season opener on Oct. 10 at the New York Rangers ... Missed seven games from Oct. 15 to 25 due to injury.

2009 Playoffs: Appeared in all 17 contests during his Stanley Cup Playoff debut, posting one assist and six penalty minutes ... Paced NHL rookie defensemen and ranked second overall on the squad with 31 blocked shots ... Tallied his first career Stanley Cup Playoff point with an assist on April 25 against Calgary in Game 5 of the conference quarterfinals ... Recorded a playoff-best five blocked shots in Game 6 of the Western Conference Semifinals against the Vancouver Canucks on May 11 ... Matched a postseason-high with five blocked shots in Game 1 of the Western Conference Final against Detroit on May 17.

Career: 2007-08: Made his professional debut, splitting the season between the Blackhawks and the AHL's Rockford IceHogs ... Dished out one assist and posted 13 penalty minutes in 13 tilts with the Blackhawks ... Recorded his first NHL point and recorded a +3 plus/minus rating on March 23 in a 4-3 overtime win over St. Louis ... Appeared in 47 regular-season contests with Rockford, registering nine assists, 13 points and 31 penalty minutes ... Accrued four helpers and eight penalty minutes in 12 Calder Cup Playoff contests with the IceHogs ... Matched a season-high two points three times with the IceHogs, which includes two two-helper outings. **2006-07:** Skated in 37 games for HV 71 Jonkoping of the Swedish Elite League, posting two goals and 24 penalty minutes. **2005-06:** Recorded three points (one goal, two assists) in four contests with HV 71 Jonkoping. **2004-05:** Made his Swedish Elite League debut and was held scoreless in 14 contests.

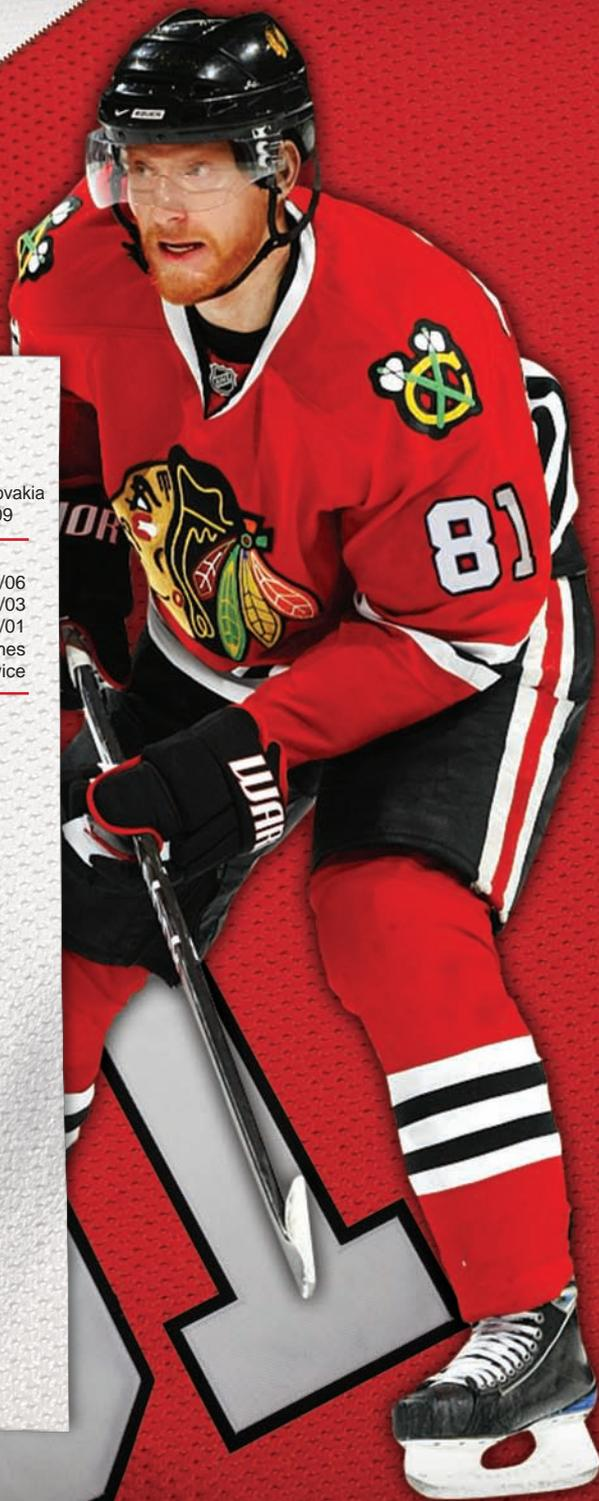


PLAYERS

Regular Season Record

Playoffs

| Season | Team | League | GP | G | A | PTS | +/- | PIM | GP | G | A | PTS | +/- | PIM |
|------------|---------------|-------------|----|---|----|-----|-----|-----|----|---|---|-----|-----|-----|
| 2003-04 | HV 71 JR. | Sweden Jr. | 15 | 1 | 3 | 4 | - | 14 | 2 | 0 | 0 | 0 | - | 8 |
| 2004-05 | HV 71 U-18 | Sweden U-18 | 3 | 0 | 2 | 2 | - | 4 | - | - | - | - | - | - |
| | HV 71 JR. | Sweden Jr. | 31 | 4 | 11 | 15 | - | 87 | - | - | - | - | - | - |
| | HV 71 | Sweden | 14 | 0 | 0 | 0 | - | 0 | - | - | - | - | - | - |
| 2005-06 | HV 71 JR. | Sweden Jr. | 7 | 3 | 2 | 5 | - | 12 | - | - | - | - | - | - |
| | HV 71 | Sweden | 4 | 1 | 2 | 3 | - | 0 | 12 | 0 | 1 | 1 | - | 4 |
| 2006-07 | HV 71 | Sweden | 37 | 2 | 0 | 2 | - | 24 | 14 | 1 | 1 | 2 | - | 0 |
| | HV 71 | Sweden Jr. | 7 | 0 | 2 | 2 | - | 14 | 14 | 1 | 1 | 2 | 0 | 0 |
| | IK Oskarshamn | Sweden-2 | 8 | 1 | 2 | 3 | - | 6 | - | - | - | - | - | - |
| | Sweden | 4 NAT. | 5 | 0 | 1 | 1 | - | 14 | - | - | - | - | - | - |
| | Sweden | WJC-A | 7 | 2 | 1 | 3 | - | 4 | - | - | - | - | - | - |
| 2007-08 | CHICAGO | NHL | 13 | 0 | 1 | 1 | -2 | 13 | - | - | - | - | - | - |
| | Rockford | AHL | 47 | 4 | 9 | 13 | -8 | 31 | 12 | 0 | 4 | 4 | 2 | 8 |
| 2008-09 | CHICAGO | NHL | 21 | 1 | 2 | 3 | 4 | 0 | - | - | - | - | - | - |
| NHL TOTALS | | | 34 | 1 | 3 | 4 | 2 | 13 | - | - | - | - | - | - |



Position: Right Wing
Shoots: Left
Height: 6-1
Weight: 210
Birthdate: Jan 12, 1979
Birthplace: Stara Lubovna, Slovakia
Acquired: Signed as FA 7/1/09

Career Highs

| | | | |
|----------------|----|------------|---------|
| SOG | 16 | vs CAR | 11/1/06 |
| Goals | 4 | vs ATL | 1/2/03 |
| Assists | 5 | vs TBL | 1/4/01 |
| Points | 5 | Four Times | |
| PIM | 15 | Twice | |

Versus NHL

| | GP | G | A | PTS | PIM |
|-------------|------------|------------|------------|------------|------------|
| ANA | 16 | 9 | 4 | 13 | 2 |
| ATL | 21 | 16 | 9 | 25 | 8 |
| BOS | 42 | 16 | 22 | 38 | 32 |
| BUF | 40 | 15 | 11 | 26 | 16 |
| CGY | 14 | 2 | 5 | 7 | 8 |
| CHI | 13 | 5 | 6 | 11 | 12 |
| CBJ | 11 | 11 | 4 | 15 | 6 |
| DAL | 15 | 8 | 7 | 15 | 10 |
| DET | 11 | 6 | 2 | 8 | 6 |
| EDM | 16 | 8 | 3 | 11 | 4 |
| FLA | 45 | 29 | 26 | 55 | 18 |
| CAR | 46 | 22 | 28 | 50 | 33 |
| COL | 12 | 8 | 5 | 13 | 2 |
| LA | 13 | 7 | 4 | 11 | 4 |
| MIN | 10 | 3 | 4 | 7 | 4 |
| MTL | 42 | 7 | 20 | 27 | 18 |
| NSH | 14 | 2 | 3 | 5 | 15 |
| NJ | 37 | 17 | 17 | 34 | 22 |
| NYI | 37 | 18 | 18 | 36 | 26 |
| NYR | 40 | 18 | 24 | 42 | 28 |
| OTT | 12 | 3 | 15 | 18 | 6 |
| PHI | 38 | 11 | 16 | 27 | 20 |
| PHX | 13 | 8 | 3 | 11 | 8 |
| PIT | 36 | 10 | 32 | 42 | 22 |
| STL | 16 | 7 | 4 | 11 | 8 |
| SJ | 15 | 11 | 4 | 15 | 10 |
| TB | 48 | 22 | 31 | 53 | 35 |
| TOR | 41 | 14 | 22 | 36 | 22 |
| VAN | 16 | 3 | 4 | 7 | 14 |
| WSH | 45 | 23 | 27 | 50 | 39 |
| TOT. | 775 | 339 | 380 | 719 | 458 |

Draft Position: Ottawa Senators first-round choice (12th overall) in the 1997 NHL Entry Draft.

Career Transactions: Traded to the Atlanta Thrashers by Ottawa with Greg DeVries for Dany Heatley Aug. 23, 2005 ... Traded to the Pittsburgh Penguins by Atlanta with Pascal Dupuis for Colby Armstrong, Erik Christensen, Angelo Esposito, and Pittsburgh's first-round choice in the 2008 NHL Entry Draft (Daulton Leveille) Feb. 26, 2008 ... Signed as a free agent by the Detroit Red Wings July 2, 2008 ... Signed as a free agent by the Blackhawks July 1, 2009.

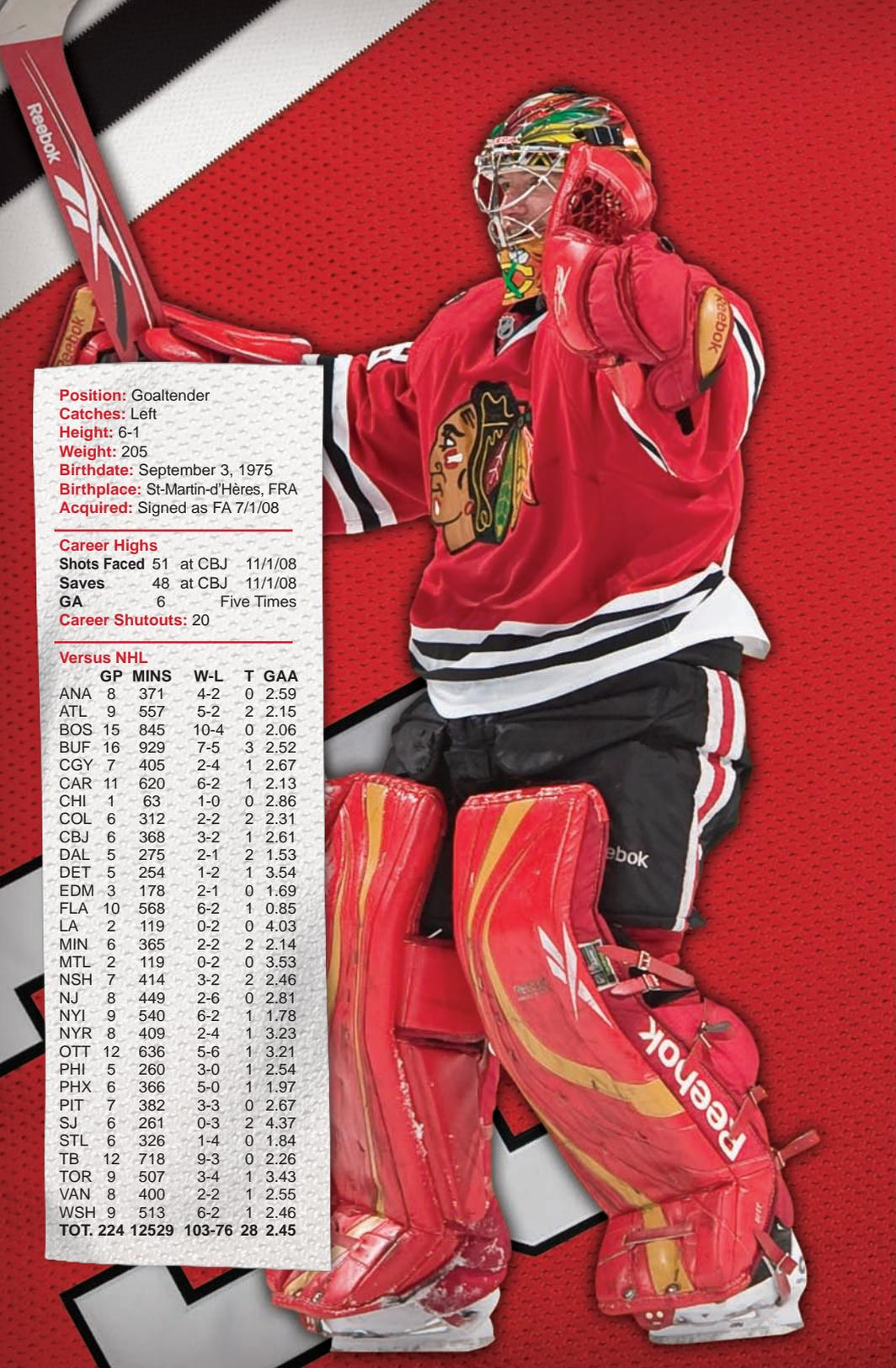
2008-09: Led Detroit with 40 goals and added 31 assists in 74 regular-season contests in his first season with Red Wings ... Tied for fifth in the National Hockey League with 40 goals ... Ranked eighth among NHL forwards, and 12th overall, with a +27 plus/minus rating ... Became just the eighth player in NHL history to record 40 goals with three different teams (Atlanta, Ottawa) ... Tied for fifth on Detroit with 15 points (6G, 9A) in 23 Stanley Cup Playoff games ... Ranked fourth on the Red Wings with six goals ... Posted three multi-goal games ... Tallied postseason-high three points (2G, A) on May 24 vs. Chicago ... Scored his 300th career goal with an overtime marker on Oct. 18 against the New York Rangers ... Tallied a season-high three points on four different occasions ... Posted eight multi-goal games ... Compiled a season-high nine-game point streak (6G, 8A) from Oct. 16 to Oct. 30 ... Named to the NHL Second All-Star Team following the season.

Career: **2007-08:** Tallied 29 goals and 37 assists in 72 games with Atlanta Thrashers (60) and Pittsburgh Penguins (12) ... Traded from Atlanta to Pittsburgh with Pascal Dupuis on Feb. 26 in exchange for Pittsburgh's first-round pick in the 2008 NHL Entry Draft (Daulton Leveille), Colby Armstrong, Erik Christensen, and Angelo Esposito ... Recorded 21 multi-point games including six straight from Nov. 9 to Nov. 21 ... Represented the Thrashers at the 2008 NHL All-Star Game at Atlanta's Phillips Arena and posted two points (G, A) ... Recorded the seventh hat trick of his career on Jan. 15 against Detroit ... Finished second on the Penguins and third in the NHL with 26 postseason points (12G, 14A) ... Tied for team lead with five power-play goals in the postseason ... Shared Pittsburgh team lead with a +8 plus/minus rating in the postseason. **2006-07:** Led Atlanta and finished sixth in the NHL with Thrashers' franchise record 100 points on 42 goals and career-high 57 assists ... Tallied 30 or more goals for the sixth consecutive season ... Ranked fourth in the NHL with 17 power-play goals ... Established an Atlanta record with +18 plus/minus rating ... Represented Thrashers at 2007 NHL All-Star Game in Dallas and tallied four assists ... Notched a career-best 32 multi-point games ... Recorded 11-game point streak (7G, 11A) from Feb. 17 to March 12. **2005-06:** Finished third on Thrashers and 11th in NHL with 92 points (39G, 53A) in first season with Atlanta ... Led NHL and established Thrashers record with seven shorthanded goals ... Shared team lead with club record seven game-winning goals ... Posted 25 multi-point efforts ... Named NHL's Offensive Player of the Week ending Dec. 23 after registering two goals and four assists. **2004-05:** Split season between Dukla Trencin (22G, 20A) of Slovakian Extraliga and Mora IK (18G, 16A) of Swedish Elite League. **2003-04:** Led Ottawa and finished fifth in the NHL with 82 points (36G, 46A) in 81 games ... Led Senators and ranked sixth in the NHL with 36 goals ... Led NHL with 39 power play points ... Led Ottawa with three goals, including two game-winners, in seven postseason games. **2002-03:** Led Senators and ranked 14th in NHL with 80 points (45G, 35A) in 80 regular-season games ... Led team and ranked fourth in NHL with career-high 45 goals ... Posted career-high ten game-winning goals ... Set Ottawa club record for hat tricks in a season with three ... Recorded first four-goal game in Senators history and added an assist for career-high five points on Jan. 2 against Atlanta ... Led Ottawa with 11 assists and 16 points in 18 postseason games. **2001-02:** Ranked second on Senators with 31 goals and 35 assists, while his 66 points ranked third on the team ... Shared team lead with nine power play goals ... Notched four goals and six assists in 12 postseason contests. **2000-01:** Finished second on Ottawa with 75 points (32G, 43A) in 81 games with Senators ... Finished second on club with 11 power play goals and seven game winning markers. **1999-2000:** Ranked third on Ottawa with 56 points (29G, 27A) ... Tied for the team lead with 29 goals ... Earned Molson Cup, given annually to Senators player with most points in three-star voting during season. **1998-99:** Led Ottawa rookies with 30 points (15G, 15A) in first full NHL season ... Tallied first career NHL goal on Dec. 9 against Florida ... Finished second in voting for Calder Memorial Trophy as NHL's Rookie of the Year ... Named to NHL's All-Rookie Team. **1997-98:** Notched one assist in seven regular-season games with Ottawa ... Made NHL debut on Oct. 1 at Montreal.

International Career: Has skated for Slovakia in the World Championships seven times since tallying two points as an 18-year old in 1997 ... Posted career-high seven points in 1999, 2004, 2005, and 2006 World Championship tournaments ... Made his Olympic debut for Slovakia at 2002 Games in Salt Lake City, posting six points in just two games ... Tallied ten points in six games in 2006 Winter Olympics in Turin, Italy ... Represented Slovakia in World Junior Championships in 1997 and 1998 ... Scored one goal in four games at the 2004 World Cup of Hockey.

Career Statistics on page 76.



A full-page photograph of a Chicago Blackhawks goaltender in his red home jersey and gear. He is wearing a red helmet with a colorful design, red Reebok gloves, and large red and yellow Reebok leg pads. He is holding a red Reebok hockey stick. The background is a red textured surface with a black and white geometric pattern.

Position: Goaltender

Catches: Left

Height: 6-1

Weight: 205

Birthdate: September 3, 1975

Birthplace: St-Martin-d'Hères, FRA

Acquired: Signed as FA 7/1/08

Career Highs

Shots Faced 51 at CBJ 11/1/08

Saves 48 at CBJ 11/1/08

GA 6 Five Times

Career Shutouts: 20

Versus NHL

| | GP | MINS | W-L | T | GAA |
|------|-----|-------|--------|----|------|
| ANA | 8 | 371 | 4-2 | 0 | 2.59 |
| ATL | 9 | 557 | 5-2 | 2 | 2.15 |
| BOS | 15 | 845 | 10-4 | 0 | 2.06 |
| BUF | 16 | 929 | 7-5 | 3 | 2.52 |
| CGY | 7 | 405 | 2-4 | 1 | 2.67 |
| CAR | 11 | 620 | 6-2 | 1 | 2.13 |
| CHI | 1 | 63 | 1-0 | 0 | 2.86 |
| COL | 6 | 312 | 2-2 | 2 | 2.31 |
| CBJ | 6 | 368 | 3-2 | 1 | 2.61 |
| DAL | 5 | 275 | 2-1 | 2 | 1.53 |
| DET | 5 | 254 | 1-2 | 1 | 3.54 |
| EDM | 3 | 178 | 2-1 | 0 | 1.69 |
| FLA | 10 | 568 | 6-2 | 1 | 0.85 |
| LA | 2 | 119 | 0-2 | 0 | 4.03 |
| MIN | 6 | 365 | 2-2 | 2 | 2.14 |
| MTL | 2 | 119 | 0-2 | 0 | 3.53 |
| NSH | 7 | 414 | 3-2 | 2 | 2.46 |
| NJ | 8 | 449 | 2-6 | 0 | 2.81 |
| NYI | 9 | 540 | 6-2 | 1 | 1.78 |
| NYR | 8 | 409 | 2-4 | 1 | 3.23 |
| OTT | 12 | 636 | 5-6 | 1 | 3.21 |
| PHI | 5 | 260 | 3-0 | 1 | 2.54 |
| PHX | 6 | 366 | 5-0 | 1 | 1.97 |
| PIT | 7 | 382 | 3-3 | 0 | 2.67 |
| SJ | 6 | 261 | 0-3 | 2 | 4.37 |
| STL | 6 | 326 | 1-4 | 0 | 1.84 |
| TB | 12 | 718 | 9-3 | 0 | 2.26 |
| TOR | 9 | 507 | 3-4 | 1 | 3.43 |
| VAN | 8 | 400 | 2-2 | 1 | 2.55 |
| WSH | 9 | 513 | 6-2 | 1 | 2.46 |
| TOT. | 224 | 12529 | 103-76 | 28 | 2.45 |

Draft Position: Los Angeles Kings' seventh-round choice (214th overall) in the 2001 NHL Entry Draft.

Career Transactions: Traded to the Montreal Canadiens by Los Angeles with Radek Bonk for Mathieu Garon and San Jose's third-round choice (previously acquired, Los Angeles selected Paul Baier) in the 2004 NHL Entry Draft June 26, 2004 ... Traded to the Washington Capitals by Montreal for a second-round choice in the 2009 NHL Entry Draft Feb. 26, 2008 ... Signed as a free agent by the Blackhawks July 1, 2008.


2008-09: Recorded the second 20-win season of his career, notching a 20-15-3 mark with a 2.53 goals-against average and a .909 save percentage in 41 appearances ... Shared the team lead with three shutouts (Dec. 10 against Ottawa, Jan. 6 at Phoenix and Feb. 19 at Florida) ... Held opponents to two or fewer goals 24 times, which includes 14 with one or fewer ... Recorded a career and team season high 48 saves while facing a career and team season high 51 shots in a 4-3 shootout win on Nov. 1 at Columbus ... Earned his first win as a member of the Blackhawks on Oct. 19 against Vancouver ... Made his Blackhawks debut on Oct. 10 in a 4-2 loss against the New York Rangers (25 saves) ... Posted a 2-2 mark in the shootout this season, thwarting seven of 12 attempts (.58).

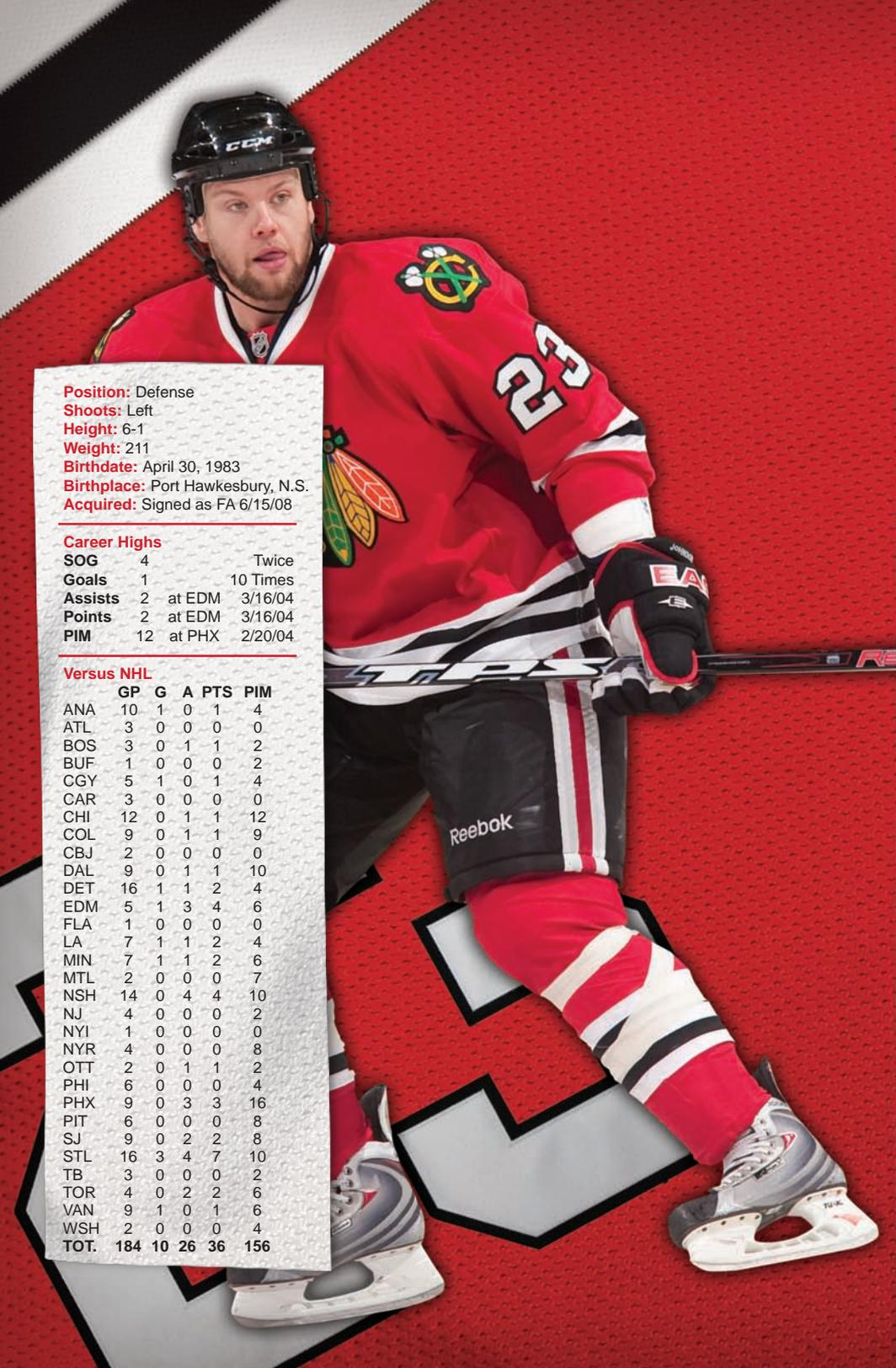
2009 Playoffs: Recorded a 1-2 mark with a 3.23 goals-against average and a .910 save percentage in three appearances ... Started Chicago's final two games of the conference finals and appeared in the final seven periods, making his debut in the third frame of Game 3 ... Earned the overtime victory on May 22 in Game 3, posting saves on all six shots he faced in 21:52 of relief work ... Notched a team postseason-high 44 saves on a team postseason-most 46 shots against on May 27 in Game 5 of the Western Conference Final against Detroit.

Career: 2007-08: Split the regular-season with the Montreal Canadiens and Washington Capitals, registering a 32-14-6 record with a 2.32 goals-against average and a .920 save percentage in a career-high 52 appearances ... Ranked sixth in the NHL with a .920 save percentage, 10th with a 2.32 goals-against average and shared 11th with his 32 wins ... Posted four shutouts during the campaign, two with each squad ... Acquired by Washington from Montreal at the NHL Trade Deadline Feb. 26, in exchange for a second-round selection in the 2009 Entry Draft ... Appeared in 13 regular-season contests with the Capitals after the trade, racking up an 11-2 record with a 1.63 goals-against average and a .936 save percentage ... Posted wins in each of his last nine starts to finish the regular season ... Notched a 3-4 record with a 2.93 goals-against average and a .909 save percentage, while logging every minute of action during the Capitals' first round postseason series loss to the Philadelphia Flyers ... Faced over 30 shots in six of the seven tilts ... Accrued a 21-12-6 mark with a 2.56 goals-against average and a .916 save percentage in 39 regular-season appearances with Montreal ... Backstopped Montreal to a 5-1 win over Florida Dec. 28, matching a season-high with 40 saves ... Tied a season-high with 40 saves on a season-most 44 shots in a 5-4 shootout loss against Nashville Dec. 1 while with the Canadiens ... Appeared in a career-most 3,048:53 minutes during the regular season. **2006-07:** Led Montreal goaltenders with 19 wins (19-6-3), a 2.81 goals-against average, a .916 save percentage and 42 appearances ... Tied for the club lead with two shutouts ... Played in the 2007 NHL All-Star Game ... Missed the final 20 games of the regular season after suffering a hamstring injury Feb. 14. **2005-06:** Recorded 18 victories for Montreal (18-11-4), seven of which were a career-high seven shutouts, which tied for second in the NHL ... Recorded career-bests with a 2.20 goals-against average and a .929 save percentage in 36 appearances ... Appeared in four games with the AHL's Hamilton Bulldogs on a conditioning stint, notching an 0-4 mark with a 3.79 goals-against average and a .862 save percentage. **2004-05:** Played for the Mannheim Eagles (Germany), posting a 2.79 goals-against average and a .915 save percentage in 36 games. **2003-04:** Spent his first full year in the NHL with the Los Angeles Kings, posting a 10-16-10 mark with a 2.43 goals-against average and a .907 save percentage – both team-bests – in 42 games. **2002-03:** Made his North American professional debut with the Los Angeles Kings and the AHL's Manchester Monarchs ... Posted a 4-4-1 mark with a 2.33 goals-against average and a .913 save percentage in 12 contests with the Kings ... Backstopped Manchester to 16 wins (16-8-5) with a 2.29 goals-against average and a .922 save percentage.

International Career: Represented France in the 1998 and 2002 Olympics ... French Elite League MVP and top goaltender in 1998 ... Three-time Swiss Elite League top goaltender (1999, 2000, 2001).

Career Statistics on page 77.





Position: Defense
Shoots: Left
Height: 6-1
Weight: 211
Birthdate: April 30, 1983
Birthplace: Port Hawkesbury, N.S.
Acquired: Signed as FA 6/15/08

Career Highs

| | | | |
|----------------|----|--------|----------|
| SOG | 4 | | Twice |
| Goals | 1 | | 10 Times |
| Assists | 2 | at EDM | 3/16/04 |
| Points | 2 | at EDM | 3/16/04 |
| PIM | 12 | at PHX | 2/20/04 |

Versus NHL

| | GP | G | A | PTS | PIM |
|------|-----|----|----|-----|-----|
| ANA | 10 | 1 | 0 | 1 | 4 |
| ATL | 3 | 0 | 0 | 0 | 0 |
| BOS | 3 | 0 | 1 | 1 | 2 |
| BUF | 1 | 0 | 0 | 0 | 2 |
| CGY | 5 | 1 | 0 | 1 | 4 |
| CAR | 3 | 0 | 0 | 0 | 0 |
| CHI | 12 | 0 | 1 | 1 | 12 |
| COL | 9 | 0 | 1 | 1 | 9 |
| CBJ | 2 | 0 | 0 | 0 | 0 |
| DAL | 9 | 0 | 1 | 1 | 10 |
| DET | 16 | 1 | 1 | 2 | 4 |
| EDM | 5 | 1 | 3 | 4 | 6 |
| FLA | 1 | 0 | 0 | 0 | 0 |
| LA | 7 | 1 | 1 | 2 | 4 |
| MIN | 7 | 1 | 1 | 2 | 6 |
| MTL | 2 | 0 | 0 | 0 | 7 |
| NSH | 14 | 0 | 4 | 4 | 10 |
| NJ | 4 | 0 | 0 | 0 | 2 |
| NYI | 1 | 0 | 0 | 0 | 0 |
| NYR | 4 | 0 | 0 | 0 | 8 |
| OTT | 2 | 0 | 1 | 1 | 2 |
| PHI | 6 | 0 | 0 | 0 | 4 |
| PHX | 9 | 0 | 3 | 3 | 16 |
| PIT | 6 | 0 | 0 | 0 | 8 |
| SJ | 9 | 0 | 2 | 2 | 8 |
| STL | 16 | 3 | 4 | 7 | 10 |
| TB | 3 | 0 | 0 | 0 | 2 |
| TOR | 4 | 0 | 2 | 2 | 6 |
| VAN | 9 | 1 | 0 | 1 | 6 |
| WSH | 2 | 0 | 0 | 0 | 4 |
| TOT. | 184 | 10 | 26 | 36 | 156 |

AARON JOHNSON

Draft Position: Columbus Blue Jackets' fourth choice (85th overall) in the 2001 NHL Entry Draft.

Career Transactions: Signed as a free agent by the New York Islanders on July 12, 2007 ... Signed as a free agent by the Blackhawks on July 10, 2008.

2008-09: Matched a career high with three goals and posted eight points in 38 games ... Shared fifth on the team with a +19 plus/minus rating, which includes posting an even or plus rating in 35 of his 38 contests ... Notched an even or plus rating in his first 31 tilts of the season (Oct. 13 to March 25) ... Missed 11 games from Nov. 28 to Dec. 30 while on Injured Reserve ... Ranked second among NHL defensemen and tied for fourth overall in the league with a +13 plus/minus rating in 18 games at the time he was placed on Injured Reserve ... Tallied goals in back to back games on Oct. 22 and 25, his first markers since the 2006-07 season ... Netted his third marker of the season and notched a career-best +3 plus/minus rating on Nov. 9 against Calgary ... Logged a season-high 26:38 time on ice in the regular-season finale against Detroit on April 12 ... Credited with 35 blocked shots in 38 games ... Started the season with the AHL's Rockford IceHogs, netting one assist before being recalled by Chicago for the remainder of the season on Oct. 13.

2009 Playoffs: Did not appear in any games.

Career: **2007-08:** Notched two assists and 30 penalty minutes in 30 games with the New York Islanders ... Dished both of his assists in a three game span from Feb. 14 to Feb. 18 ... Missed 34 games due to a sprained knee ... Held off the scoresheet in two games with the AHL's Bridgeport Sound Tigers on a conditioning stint. **2006-07:** Collected NHL career highs with three goals, seven assists, 10 points and 38 penalty minutes in a career-best 61 games with the Columbus Blue Jackets. **2005-06:** Appeared in 26 contests with Columbus posting eight points (two goals, six assists) and 23 penalty minutes ... Registered 24 assists, 29 points and 122 penalty minutes in 49 regular-season games with the AHL's Syracuse Crunch ... Collected three assists, four points and 19 penalty minutes in six Calder Cup Playoff contests with Syracuse. **2004-05:** Notched a professional career-high 140 penalty minutes and accrued 23 points (six goals, 17 assists) in 77 contests with Syracuse. **2003-04:** Made his NHL debut, netting eight points (two goals, six assists) and 32 penalty minutes in 29 contests with Columbus. Tallied 21 points (six goals, 15 assists) and 83 penalty minutes in 49 games with Syracuse ... Recorded five points (two goals, three assists) and 27 penalty minutes in seven Calder Cup Playoff contests with the Crunch. **2002-03:** Split his final season of juniors between the QMJHL's Quebec Remparts and Rimouski Oceanic, accruing 10 goals, 51 assists, 61 points and 82 penalty minutes in 57 regular-season contests ... Tallied 37 points (six goals, 31 assists) in 32 regular-season contests with Quebec before adding eight points (four goals, four assists) in 11 postseason contests. **2001-02:** Paced Rimouski defenseman with 17 goals, 49 assists, 66 points and 172 penalty minutes in 68 regular-season tilts ... Notched three points (one goal, two assists) and 12 penalty minutes in seven playoff matchups. **2000-01:** Ranked second among Rimouski blueliners with 12 goals, 41 assists, 53 points and 128 penalty minutes in 64 regular-season contests ... Racked up six points (two goals, four assists) and 35 penalty minutes in 11 postseason contests. **1999-2000:** Made his junior debut, notching 15 points (one goal, 14 assists) and 57 penalty minutes in 63 regular-season outings with Rimouski before being held scoreless in eight postseason contests.



PLAYERS

| Regular Season Record | | | | | | | | | Playoffs | | | | | |
|-----------------------|--------------|--------|-----|----|----|-----|-----|-----|----------|---|---|-----|-----|-----|
| Season | Team | League | GP | G | A | PTS | +/- | PIM | GP | G | A | PTS | +/- | PIM |
| 1998-99 | Cape Breton | NSAHA | 56 | 28 | 42 | 70 | - | 98 | - | - | - | - | - | - |
| 1999-00 | Rimouski | QMJHL | 63 | 1 | 14 | 15 | - | 57 | 8 | 0 | 0 | 0 | - | 0 |
| | Rimouski | M-Cup | 1 | 0 | 0 | 0 | - | 2 | - | - | - | - | - | - |
| 2000-01 | Rimouski | QMJHL | 64 | 12 | 41 | 53 | - | 128 | 11 | 2 | 4 | 6 | - | 35 |
| 2001-02 | Rimouski | QMJHL | 68 | 17 | 49 | 66 | 28 | 172 | 7 | 1 | 2 | 3 | - | 12 |
| 2002-03 | Rimouski | QMJHL | 25 | 4 | 20 | 24 | -1 | 41 | - | - | - | - | - | - |
| | Quebec | QMJHL | 32 | 6 | 31 | 37 | 11 | 41 | 11 | 4 | 4 | 8 | - | 25 |
| 2003-04 | COLUMBUS | NHL | 29 | 2 | 6 | 8 | -2 | 32 | - | - | - | - | - | - |
| | Syracuse | AHL | 49 | 6 | 15 | 21 | 0 | 83 | 7 | 2 | 3 | 5 | -2 | 27 |
| 2004-05 | Syracuse | AHL | 77 | 6 | 17 | 23 | -13 | 140 | - | - | - | - | - | - |
| 2005-06 | COLUMBUS | NHL | 26 | 2 | 6 | 8 | 9 | 23 | - | - | - | - | - | - |
| | Syracuse | AHL | 49 | 5 | 24 | 29 | -4 | 122 | 6 | 1 | 3 | 4 | -1 | 19 |
| 2006-07 | COLUMBUS | NHL | 61 | 3 | 7 | 10 | -9 | 38 | - | - | - | - | - | - |
| 2007-08 | NY ISLANDERS | NHL | 30 | 0 | 2 | 2 | 2 | 30 | - | - | - | - | - | - |
| 2008-09 | CHICAGO | NHL | 38 | 3 | 5 | 8 | 19 | 33 | - | - | - | - | - | - |
| NHL TOTALS | | | 184 | 10 | 26 | 36 | 19 | 156 | - | - | - | - | - | - |


Position: Right Wing
Shoots: Left
Height: 5-10
Weight: 175
Birthdate: Nov. 19, 1988
Birthplace: Buffalo, New York
Acquired: 2007 NHL Draft (RD 1)

Career Highs

SOG 7 Three Times
Goals 2 Five Times
Assists 3 vs. TB 11/28/07
Points 4 vs. CBJ 10/23/07
PIM 8 vs. OTT 12/10/08


Versus NHL

| | GP | G | A | PTS | PIM |
|-------------|------------|-----------|-----------|------------|-----------|
| ANA | 8 | 1 | 5 | 6 | 2 |
| ATL | 2 | 1 | 1 | 2 | 4 |
| BOS | 3 | 1 | 2 | 3 | 0 |
| BUF | 2 | 1 | 0 | 1 | 2 |
| CGY | 7 | 2 | 4 | 6 | 4 |
| CAR | 2 | 0 | 1 | 1 | 2 |
| COL | 8 | 2 | 6 | 8 | 6 |
| CBJ | 14 | 6 | 8 | 14 | 12 |
| DAL | 8 | 5 | 6 | 11 | 2 |
| DET | 14 | 4 | 8 | 12 | 6 |
| EDM | 8 | 1 | 5 | 6 | 10 |
| FLA | 2 | 0 | 0 | 0 | 4 |
| LA | 8 | 1 | 7 | 8 | 6 |
| MIN | 8 | 1 | 1 | 2 | 2 |
| MTL | 2 | 0 | 0 | 0 | 0 |
| NSH | 14 | 4 | 11 | 15 | 0 |
| NJ | 2 | 0 | 1 | 1 | 0 |
| NYI | 1 | 1 | 0 | 1 | 2 |
| NYR | 2 | 1 | 0 | 1 | 0 |
| OTT | 2 | 1 | 0 | 1 | 8 |
| PHI | 1 | 0 | 2 | 2 | 0 |
| PHX | 7 | 0 | 6 | 6 | 8 |
| PIT | 1 | 0 | 1 | 1 | 0 |
| SJ | 8 | 1 | 5 | 6 | 0 |
| STL | 14 | 6 | 5 | 11 | 12 |
| TB | 2 | 1 | 5 | 6 | 0 |
| TOR | 2 | 1 | 2 | 3 | 0 |
| VAN | 8 | 4 | 3 | 7 | 2 |
| WSH | 2 | 0 | 1 | 1 | 0 |
| TOT. | 162 | 46 | 96 | 142 | 94 |



PATRICK KANE

PLAYERS



Draft Position: Blackhawks' first-round choice (first overall) in the 2007 NHL Entry Draft.

2008-09: Ranked second on the club with 70 points, shared second with 45 assists and finished fifth with 25 goals in 80 games ... Notched 35 of his points on the power play (50.0 percent), the most on the team and tied for 11th in the NHL ... Paced Chicago with 13 power-play markers, tied for 13th in the league ... Led the team with 36 points on road and shared the lead with 17 goals away from the United Center ... Named to the Western Conference's starting lineup for the 2009 NHL All-Star Game in Montreal, finishing as the leading vote-getter on the team ... Notched two points (G, A) in his first career professional All-Star Game ... Participated in the Fan Fav NHL Breakaway Challenge during the Skills Competition the day before ... Led the club with 254 shots and paced team forwards in time on ice (18:39) ... Registered at least one shot in 77 of his 80 matchups ... Posted points in a season-high five consecutive games on six different occasions (Oct. 31 to Nov. 12; Nov. 16 to Nov. 26; Nov. 29 to Dec. 10; Dec. 14 to Dec. 26; Feb. 21 to March 1 and March 11 to 28) ... Notched 16 multiple-point performances, which includes six with a season-high three points ... Potted two goals in a game twice (Oct. 18 and Nov. 20) ... Tallied two assists in a contest nine times ... Tallied a season-high +3 plus/minus rating on April 7 at Nashville ... Shared third on the team with four game-winning goals ... Accrued a career high eight penalty minutes on Dec. 10 against Ottawa ... Missed two games due to injury (Jan. 4 and 6).

2009 Playoffs: Led the club with nine goals and ranked second with 14 points in 16 contests during his Stanley Cup Playoff debut ... Posted his first career Stanley Cup Playoff point with an assist on April 18 against Calgary ... Bagged the first goal of his professional postseason career on April 22 at Calgary ... Tallied two points (PPG, A) on April 27 against Calgary (Game 6) ... Paced Chicago with two first-goals during the opening round against Calgary ... Netted two goals in Game 1 of the Western Conference Semifinals against Vancouver on April 30 ... Posted his third straight game with a goal and with two points (G, A) on May 2 against Vancouver (Game 2) ... Notched his first professional hat trick and registered a postseason career-high four points in the series-clinching Game 6 of the Western Conference Semifinals against Vancouver on May 11 ... Became the third-youngest player in Stanley Cup Playoff history to post a hat trick (20 years, 173 days) when he netted three goals on May 11, behind Ted Kennedy and Wayne Gretzky ... Paced Chicago with six goals and eight points during the six-game conference finals ... Tallied two points (G, A) in the final two matchups of the conference finals against Detroit ... Missed Game 3 of the Western Conference Quarterfinals on April 20 at Calgary due to injury ... Netted Chicago's first goal of the regular season (Oct. 10) and final marker of the Stanley Cup Playoffs (May 27).

Career: 2007-08: Captured the Calder Trophy as the NHL's top rookie, becoming the eighth Blackhawks player to accomplish that feat ... Led the team and NHL rookies with 72 points, which shared 28th in the league ... Established a franchise record by a rookie with 51 assists, which paced the team and ranked second among league first-year pros ... Tied for third on the team with 21 goals ... Led the squad and NHL rookies with 28 power-play points ... Tied for second on the team and led league first-year pros with seven power-play markers ... Shared the NHL lead with seven shootout goals and converted on 77.8-percent of his attempts during the season (7-for-9) ... Collected multiple-points 18 times, which included a season-high four points (two goals, two assists) Oct. 23 against Columbus ... Matched a season-high with two goals three times ... Dished out a season-most three assists Nov. 28 against Tampa Bay ... Tallied two goals in the Young Stars Game during the NHL All-Star Weekend in Atlanta ... Earned NHL Rookie of the Month honors for October after registering 16 points (five goals, 11 assists), the most in October by a rookie since Teemu Selanne in 1992 ... Notched a season-high six-game point streak from Dec. 23 to Jan. 4, collecting one goal and six assists ... Potted his first NHL goal Oct. 19 against Colorado, as part of a three-point night ... Netted the game-winning shootout goal against Detroit Oct. 6 ... Made his NHL debut Oct. 4, and registered his first-career point with an assist two nights later against Detroit. **2006-07:** Captured the OHL scoring title with 145 points (62 goals, 83 assists) in 58 games (2.5 points per game) ... Earned the Emms Family Award as the OHL Rookie of the Year and was runner up to John Tavares for the Red Tilson Trophy as league MVP.

International Career: Represented Team USA at the 2007 World Junior Hockey Championship and was selected to the First All-Star Team after sharing second in points ... Finished second on the United States National Top Development Team in career goals (84) and points (172), and tied for first in assists (88) ... Won a Gold Medal at the 2006 IIHF World Under-18 Championship, leading the team in goals (seven) and the tournament in points (12) ... Played on the US Under-17 Select Team at the 2004 Under-17 Five Nations Tournament in Halle, Germany, and led the team with seven points in four games.

Regular Season Record

Playoffs

| Season | Team | League | GP | G | A | PTS | +/- | PIM | GP | G | A | PTS | +/- | PIM |
|------------|---------------|---------|-----|----|----|-----|-----|-----|----|----|----|-----|-----|-----|
| 2003-04 | Detroit | MWEHL | 70 | 83 | 77 | 160 | - | - | - | - | - | - | - | - |
| 2004-05 | US-U17 | USNTDP | 63 | 32 | 38 | 70 | - | 16 | 9 | 7 | 8 | 15 | 0 | 2 |
| 2005-06 | US-U18 | USNTDP | 58 | 52 | 50 | 102 | - | 22 | - | - | - | - | - | - |
| 2006-07 | London | OHL | 58 | 62 | 83 | 145 | 42 | 52 | 16 | 10 | 21 | 31 | 2 | 16 |
| | USA | WJC-U20 | 7 | 5 | 4 | 9 | - | 4 | - | - | - | - | - | - |
| 2007-08 | CHICAGO | NHL | 82 | 21 | 51 | 72 | -5 | 52 | - | - | - | - | - | - |
| | United States | WC-A | 7 | 3 | 7 | 10 | - | 0 | - | - | - | - | - | - |
| 2008-09 | CHICAGO | NHL | 80 | 25 | 45 | 70 | -2 | 42 | - | - | - | - | - | - |
| NHL TOTALS | | | 162 | 46 | 96 | 142 | -7 | 94 | - | - | - | - | - | - |

Position: Defense

Shoots: Left

Height: 6-1

Weight: 194

Birthdate: July 16, 1983

Birthplace: Winnipeg, Manitoba

Acquired: 2002 NHL Draft (RD 2)

Career Highs

SOG 7 vs. NJ 3/27/09

Goals 2 at STL 2/2/06

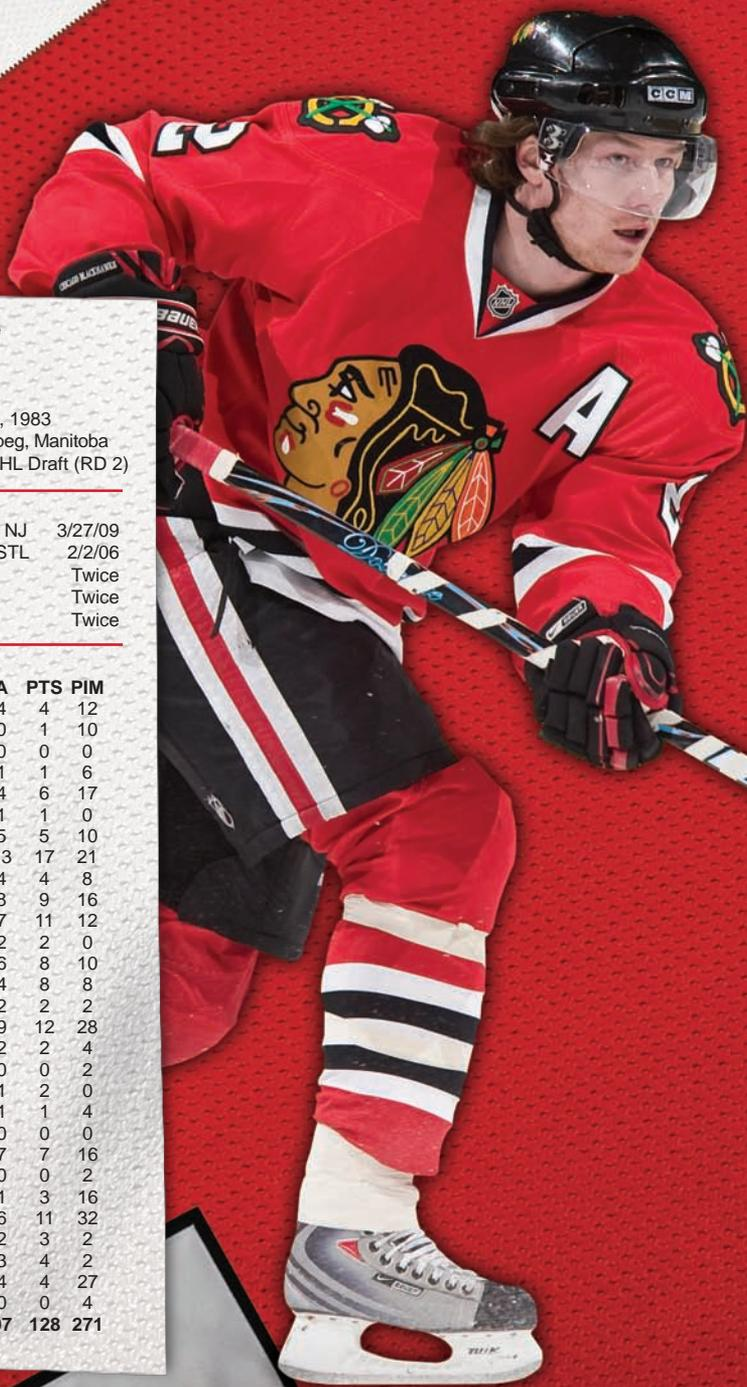
Assists 3 Twice

Points 3 Twice

PIM 12 Twice


Versus NHL

| | GP | G | A | PTS | PIM |
|------|-----|----|----|-----|-----|
| ANA | 16 | 0 | 4 | 4 | 12 |
| ATL | 3 | 1 | 0 | 1 | 10 |
| BOS | 4 | 0 | 0 | 0 | 0 |
| BUF | 3 | 0 | 1 | 1 | 6 |
| CGY | 16 | 2 | 4 | 6 | 17 |
| CAR | 3 | 0 | 1 | 1 | 0 |
| COL | 16 | 0 | 5 | 5 | 10 |
| CBJ | 30 | 4 | 13 | 17 | 21 |
| DAL | 15 | 0 | 4 | 4 | 8 |
| DET | 29 | 1 | 8 | 9 | 16 |
| EDM | 16 | 4 | 7 | 11 | 12 |
| FLA | 3 | 0 | 2 | 2 | 0 |
| LA | 16 | 2 | 6 | 8 | 10 |
| MIN | 15 | 4 | 4 | 8 | 8 |
| MTL | 3 | 0 | 2 | 2 | 2 |
| NSH | 30 | 3 | 9 | 12 | 28 |
| NJ | 4 | 0 | 2 | 2 | 4 |
| NYI | 3 | 0 | 0 | 0 | 2 |
| NYR | 3 | 1 | 1 | 2 | 0 |
| OTT | 3 | 0 | 1 | 1 | 4 |
| PHI | 3 | 0 | 0 | 0 | 0 |
| PHX | 16 | 0 | 7 | 7 | 16 |
| PIT | 3 | 0 | 0 | 0 | 2 |
| SJ | 16 | 2 | 1 | 3 | 16 |
| STL | 28 | 5 | 6 | 11 | 32 |
| TB | 3 | 1 | 2 | 3 | 2 |
| TOR | 3 | 1 | 3 | 4 | 2 |
| VAN | 16 | 0 | 4 | 4 | 27 |
| WSH | 3 | 0 | 0 | 0 | 4 |
| TOT. | 322 | 31 | 97 | 128 | 271 |



DUNCAN KEITH

PLAYERS



Draft Position: Blackhawks' second-round choice (54th overall) in the 2002 NHL Entry Draft.

2008-09: Led NHL defensemen and tied for fourth overall in the NHL with a career-high +33 plus/minus rating ... Shared the lead among team defensemen with eight goals and ranked second among team blueliners with a career-high 36 assists and a career-best 44 points in 77 games ... Led the Blackhawks in ice time for the fourth consecutive season, averaging 25:34 per game, seventh-best in the league ... Posted points in a career high five straight contests from Jan. 11 to 31, racking up one goal and five assists during that span ... Posted a season-high +4 plus/minus rating on Jan. 6 against Phoenix ... Racked up a +2 or better rating 17 times ... Tied a career-high with three assists, his only three-point outing of the season, on March 22 against Los Angeles ... Recorded 13 multiple-point performances ... Tallied the overtime-winner on Dec. 19 in Calgary, his 100th career NHL point ... Logged a season-high 32:00 on Oct. 18 at St. Louis ... Missed four games from Jan. 16 to Jan. 21 due to injury, snapping a streak that saw him skate in 273 consecutive games and 285 of 286 matchups to start his NHL career ... Missed the regular-season finale on April 12 (healthy) ... Served as an assistant captain.

2009 Playoffs: Collected six assists and 10 penalty minutes in 17 games during his Stanley Cup Playoff debut ... Ranked second on Chicago in time on ice (24:38) and third in blocked shots (30) ... Tallied his first career Stanley Cup Playoff points, dishing out two assists in Game 1 of the Western Conference Semifinals against Vancouver on April 30 ... Tallied an assist in three straight games from April 30 to May 5, notching four helpers during that span ... Shared the Blackhawks lead with five assists during the Western Conference Semifinals against Vancouver.

Career: 2007-08: Tied for the team lead with 82 games played, the second-consecutive season he appeared in every Blackhawks contest ... Paced the team, ranked second among NHL defensemen and fifth overall with a +30 plus/minus rating ... Led the squad for the third-straight season with 25:33 time on ice, just over four minutes longer than the next-closest player ... Logged a season-high 34:14 in ice time Jan. 8 against Montreal ... Skated in his 200th-career NHL tilt Dec. 30 against Los Angeles ... Paced team defensemen with 12 goals and tied for first with 32 points, both career-highs ... Served as the lone Chicago representative in the NHL All-Star Game, the first of his career, Jan. 27 ... Matched a season-high two points five times, which included a season-best two assists (twice) ... Tallied a point in a season-high three-straight games from Feb. 2 to Feb. 7 (one goal, two assists). **2006-07:** Dished out a career-best 29 assists and posted 31 points, which both led team defensemen, while skating in all 82 tilts ... Paced the squad in average ice time (23:35) and blocked shots (148) ... Posted a career-high in assists and points with three Dec. 16 against Columbus ... Awarded his first-career penalty shot March 30 against Columbus and missed against Brian Boucher. **2005-06:** Made his NHL debut and appeared in 81 of Chicago's 82 contests, posting 21 points (nine goals, 12 assists) ... Ranked second among NHL rookie blueliners with a team-best 23:25 average ice time and shared fourth among NHL first-year defensemen with his nine markers ... Skated 24:18 minutes in his NHL debut Oct. 5 against Anaheim ... Accrued a career-high 79 penalty minutes. **2004-05:** Recorded 17 assists and 26 points in 79 AHL games with the Norfolk Admirals ... Posted the only hat trick of his professional career Feb. 18 ... Racked up 14 penalty minutes and was held scoreless in six Calder Cup Playoff match-ups. **2003-04:** Made his professional debut in 75 games with Norfolk, posting seven goals, 25 points and 44 penalty minutes ... Made his professional postseason debut, accruing two points (one goal, one assist) in eight tilts. **2002-03:** Split the season between Kelowna (WHL) and Michigan State (CCHA) ... Amassed 46 points (11 goals, 35 assists) and a +32 plus/minus rating in 37 match-ups with Kelowna ... Added 14 points (three goals, 11 assists) in 19 playoff outings with Kelowna ... Opened the season with Michigan State, posting three goals and five assists in 13 contests. **2001-02:** Recorded 15 points (three goals, 12 assists) and 18 penalty minutes in 41 games with Michigan State. **2000-01:** Played in 60 games for Penticon of the BCHL, accruing 64 assists, 82 points and 61 penalty minutes ... Appeared in nine playoff games for Penticon, registering 10 points (four goals, six assists) and 18 penalty minutes.

Regular Season Record

Playoffs

| Season | Team | League | GP | G | A | PTS | +/- | PIM | GP | G | A | PTS | +/- | PIM |
|------------|----------------|--------|-----|----|----|-----|-----|-----|----|---|----|-----|-----|-----|
| 1998-99 | Penticton | BCAHA | 44 | 51 | 57 | 108 | - | 45 | - | - | - | - | - | - |
| 1999-00 | Penticton | BCHL | 59 | 9 | 27 | 36 | - | 37 | - | - | - | - | - | - |
| 2000-01 | Penticton | BCHL | 60 | 18 | 64 | 82 | - | 61 | 9 | 4 | 6 | 10 | - | 18 |
| 2001-02 | Michigan State | CCHA | 41 | 3 | 12 | 15 | - | 18 | - | - | - | - | - | - |
| 2002-03 | Kelowna | WHL | 37 | 11 | 35 | 46 | 32 | 60 | 19 | 3 | 11 | 14 | - | 12 |
| | Michigan State | CCHA | 15 | 3 | 6 | 9 | - | 8 | - | - | - | - | - | - |
| 2003-04 | Norfolk | AHL | 75 | 7 | 18 | 25 | -8 | 44 | 8 | 1 | 1 | 2 | -2 | 6 |
| 2004-05 | Norfolk | AHL | 79 | 9 | 17 | 26 | - | 78 | 6 | 0 | 0 | 0 | -3 | 14 |
| 2005-06 | CHICAGO | NHL | 81 | 9 | 12 | 21 | -11 | 79 | - | - | - | - | - | - |
| 2006-07 | CHICAGO | NHL | 82 | 2 | 29 | 31 | - | 76 | - | - | - | - | - | - |
| 2007-08 | CHICAGO | NHL | 82 | 12 | 20 | 32 | 30 | 56 | - | - | - | - | - | - |
| | Canada | WC-A | 9 | 0 | 2 | 2 | - | 6 | - | - | - | - | - | - |
| 2008-09 | CHICAGO | NHL | 77 | 8 | 36 | 44 | 33 | 60 | - | - | - | - | - | - |
| NHL TOTALS | | | 322 | 31 | 97 | 128 | 52 | 271 | - | - | - | - | - | - |

Position: Center
Shoots: Left
Height: 6-3
Weight: 200
Birthdate: Feb. 5, 1982
Birthplace: Ilava, Slovakia
Acquired: Signed as FA 7/1/09

Career Highs

SOG 7 at CBJ 3/16/08
Goals 1 12 Times
Assists 2 at STL 3/3/09
Points 3 at STL 3/3/09
PIM 5 at CHI 11/11/07

Versus NHL

| | GP | G | A | PTS | PIM |
|-------------|------------|-----------|-----------|-----------|------------|
| ANA | 9 | 1 | 2 | 3 | 4 |
| ATL | 3 | 0 | 0 | 0 | 0 |
| BOS | 2 | 0 | 0 | 0 | 0 |
| BUF | 4 | 0 | 0 | 0 | 2 |
| CAR | 2 | 0 | 0 | 0 | 4 |
| CGY | 9 | 0 | 1 | 1 | 4 |
| CHI | 14 | 1 | 2 | 3 | 7 |
| COL | 8 | 0 | 1 | 1 | 4 |
| CBJ | 14 | 1 | 1 | 2 | 22 |
| DAL | 10 | 0 | 1 | 1 | 6 |
| EDM | 9 | 1 | 0 | 1 | 10 |
| FLA | 2 | 0 | 0 | 0 | 2 |
| LA | 8 | 2 | 1 | 3 | 4 |
| MIN | 9 | 2 | 2 | 4 | 2 |
| MTL | 2 | 0 | 0 | 0 | 2 |
| NSH | 14 | 1 | 0 | 1 | 10 |
| NJ | 1 | 0 | 1 | 1 | 0 |
| NYI | 1 | 0 | 0 | 0 | 0 |
| NYR | 1 | 0 | 0 | 0 | 0 |
| OTT | 3 | 0 | 0 | 0 | 0 |
| PHI | 1 | 0 | 0 | 0 | 2 |
| PHX | 8 | 0 | 1 | 1 | 2 |
| PIT | 3 | 0 | 0 | 0 | 0 |
| STL | 18 | 2 | 4 | 6 | 10 |
| SJ | 11 | 0 | 2 | 2 | 8 |
| TB | 2 | 1 | 0 | 1 | 0 |
| VAN | 10 | 0 | 1 | 1 | 6 |
| WSH | 2 | 0 | 0 | 0 | 0 |
| TOT. | 183 | 12 | 20 | 32 | 113 |


TOMAS KOPECKY

Draft Position: Detroit Red Wings second-round choice (38th overall) in the 2000 NHL Entry Draft.

Career Transactions: Signed as a free agent by the Blackhawks July 1, 2009.

2008-09: Posted career-highs in goals (6), assists (13), and points (19) in a career-high 79 regular-season games with the Red Wings ... Finished second on the team with 109 hits ... Tallied one assist and seven penalty minutes in eight Stanley Cup Playoff contests ... Tallied a season-high three points (G, 2A) on March 3 at St. Louis ... Tallied points in three consecutive games from Feb. 20 to Feb. 27 and collected seven points in six games from Feb. 20 to March 4.

Career: 2007-08: Helped the Red Wings win the Stanley Cup after collecting five goals and seven assists in 77 regular-season games with Detroit ... Registered first career assists on Oct. 12 vs. Chicago ... Missed the entire postseason after sustaining a season-ending injury on April 3. **2006-07:** Tallied one goal in 26 regular-season games with Red Wings ... Notched his first career NHL goal on Oct. 18 at Anaheim ... Missed the last 52 games of the regular-season due to injury ... Appeared in four of Detroit's 18 postseason contests. **2005-06:** Made his NHL debut on Feb. 26 at San Jose ... Tallied 32 goals and 40 assists with the AHL's Grand Rapids Griffins ... Tied a Griffins record for goals in a period (3) and power-play goals in a period (2) ... Tied for sixth in the AHL with a +24 plus/minus rating. **2004-05:** Collected eight goals and eight assists in 48 regular-season games with Grand Rapids ... Missed 28 games due to injury ... Converted five-of-eight shootout attempts, tying for fourth in the AHL with a 62.5 shooting percentage. **2003-04:** Tallied six goals and six assists in 48 games with Grand Rapids. **2002-03:** Posted 17 goals and 21 assists in 70 games in first season with AHL's Grand Rapids Griffins ... Tied for second among AHL rookies with +18 plus/minus rating.



PLAYERS

| Regular Season Record | | | | | | | | | | Playoffs | | | | | |
|-----------------------|--------------|-----------|----|-----|----|-----|-----|-----|-----|----------|---|-----|-----|-----|----|
| Season | Team | League | GP | G | A | PTS | +/- | PIM | GP | G | A | PTS | +/- | PIM | |
| 1997-98 | Dukla Jr. | SLOVAK-JR | 41 | 19 | 22 | 41 | - | - | - | - | - | - | - | - | |
| 1998-99 | Dukla Jr. | SLOVAK-JR | 44 | 13 | 16 | 29 | - | 18 | - | - | - | - | - | - | |
| 1999-00 | Dukla | SLOVAKIA | 52 | 3 | 4 | 7 | - | 24 | 5 | 0 | 0 | 0 | - | 0 | |
| | Slovakia | WJC-A | 7 | 0 | 2 | 2 | - | 4 | - | - | - | - | - | - | |
| | Slovakia | WJ18-A | 1 | 0 | 0 | 0 | - | 0 | - | - | - | - | - | - | |
| 2000-01 | Lethbridge | WHL | 49 | 22 | 28 | 50 | -14 | 52 | 5 | 1 | 1 | 2 | - | 6 | |
| | Slovakia | WJC-A | 7 | 2 | 2 | 4 | - | 16 | - | - | - | - | - | - | |
| | Cincinnati | AHL | 1 | 0 | 0 | 0 | 0 | 0 | - | - | - | - | - | - | |
| 2001-02 | Lethbridge | WHL | 60 | 34 | 42 | 76 | 13 | 94 | 4 | 2 | 1 | 3 | - | 15 | |
| | Slovakia | WJC-A | 7 | 3 | 5 | 8 | - | 22 | - | - | - | - | - | - | |
| | Cincinnati | AHL | 2 | 1 | 1 | 2 | 1 | 6 | 2 | 0 | 0 | 0 | - | 0 | |
| 2002-03 | Grand Rapids | AHL | 70 | 17 | 21 | 38 | 18 | 32 | 14 | 0 | 0 | 0 | -4 | 6 | |
| 2003-04 | Grand Rapids | AHL | 48 | 6 | 6 | 12 | -3 | 28 | 1 | 0 | 0 | 0 | -3 | 2 | |
| 2004-05 | Grand Rapids | AHL | 48 | 8 | 8 | 16 | 1 | 35 | - | - | - | - | - | - | |
| 2005-06 | DETROIT | NHL | 1 | 0 | 0 | 0 | 1 | 2 | - | - | - | - | - | - | |
| | Grand Rapids | AHL | 77 | 32 | 37 | 69 | 24 | 108 | 16 | 3 | 4 | 7 | 0 | 25 | |
| 2006-07 | DETROIT | NHL | 26 | 1 | 0 | 1 | -2 | 22 | 4 | 0 | 0 | 0 | -1 | 6 | |
| 2007-08 | DETROIT | NHL | 77 | 5 | 7 | 12 | 2 | 43 | - | - | - | - | - | - | |
| 2008-09 | DETROIT | NHL | 79 | 6 | 13 | 19 | -7 | 46 | 8 | 0 | 1 | 1 | 0 | 7 | |
| NHL TOTALS | | | | 183 | 12 | 20 | 32 | -6 | 113 | 12 | 0 | 1 | 1 | -1 | 13 |



Position: Left Wing
Shoots: Left
Height: 6-2
Weight: 198
Birthdate: December 12, 1985
Birthplace: Maple Ridge, BC
Acquired: From CAR 2/26/08

Career Highs


SOG 7 at COL 1/8/09
Goals 2 Four Times
Assists 3 Twice
Points 4 vs. PHX 12/7/08
PIM 12 at NYR 12/26/07

Versus NHL

| | GP | G | A | PTS | PIM |
|-------------|------------|-----------|-----------|------------|------------|
| ANA | 5 | 1 | 1 | 2 | 2 |
| ATL | 16 | 2 | 2 | 4 | 6 |
| BOS | 12 | 3 | 3 | 6 | 5 |
| BUF | 5 | 0 | 1 | 1 | 0 |
| CGY | 6 | 2 | 4 | 6 | 4 |
| CAR | 2 | 0 | 0 | 0 | 0 |
| COL | 6 | 3 | 1 | 4 | 4 |
| CBJ | 10 | 1 | 4 | 5 | 2 |
| DAL | 7 | 3 | 1 | 4 | 0 |
| DET | 10 | 3 | 2 | 5 | 0 |
| EDM | 7 | 0 | 6 | 6 | 0 |
| FLA | 13 | 2 | 4 | 6 | 4 |
| LA | 5 | 0 | 2 | 2 | 0 |
| MIN | 6 | 1 | 2 | 3 | 2 |
| MTL | 10 | 1 | 2 | 3 | 15 |
| NSH | 9 | 1 | 3 | 4 | 4 |
| NJ | 10 | 0 | 3 | 3 | 6 |
| NYI | 6 | 1 | 0 | 1 | 2 |
| NYR | 10 | 1 | 1 | 2 | 20 |
| OTT | 7 | 1 | 0 | 1 | 0 |
| PHI | 7 | 2 | 1 | 3 | 2 |
| PHX | 7 | 2 | 3 | 5 | 2 |
| PIT | 7 | 1 | 4 | 5 | 4 |
| SJ | 6 | 4 | 2 | 6 | 2 |
| STL | 8 | 1 | 4 | 5 | 4 |
| TB | 11 | 2 | 1 | 3 | 13 |
| TOR | 8 | 2 | 2 | 4 | 0 |
| VAN | 6 | 1 | 1 | 2 | 2 |
| WSH | 17 | 5 | 5 | 10 | 8 |
| TOT. | 239 | 46 | 65 | 111 | 113 |

ANDREW LADD

PLAYERS



Draft Position: Carolina Hurricanes' first-round choice (fourth overall) in the 2004 NHL Entry Draft.

Career Transactions: Traded to the Blackhawks by Carolina for Tuomo Ruutu Feb. 26, 2008.

2008-09: Recorded career highs in goals (15), assists (34) and points (49) while appearing in all 82 games this season ... Ranked sixth with 49 points, tied for sixth with 34 points and shared seventh with 15 goals ... Chicago posted a 12-0-1 mark when he lit the lamp ... Ranked second among club forwards and third overall with a +26 plus/minus rating and shared fourth on the squad with 195 shots ... Finished the regular season with seven points (2G, 5A) over the final seven games ... Recorded a career high four points, which includes dishing out a career-best three assists, on Dec. 7 at Phoenix ... Was one of just two Chicago players to net four points in a single game ... Tallied three points in a game three times (Nov. 3, Dec. 16, Feb. 5) and finished with nine multiple-point performances ... Matched a team season-high three assists twice within a nine-day span in December (Dec. 7 and 16) ... Tallied 15 points (4G, 11A) during December ... Potted a career-high two goals twice (Nov. 3 and March 25) ... netted the 100th point of his NHL career by posting an assist on March 7 at Boston ... Logged a season-high 19:43 time on ice on Jan. 28 at Anaheim ... Skated in his 200th career NHL game on Jan. 17 at St. Louis ... Posted points in a season-high six straight games from Dec. 12 to 26 ... Tallied an assist in four straight contests, tying a season-most, from April 1 to 7.

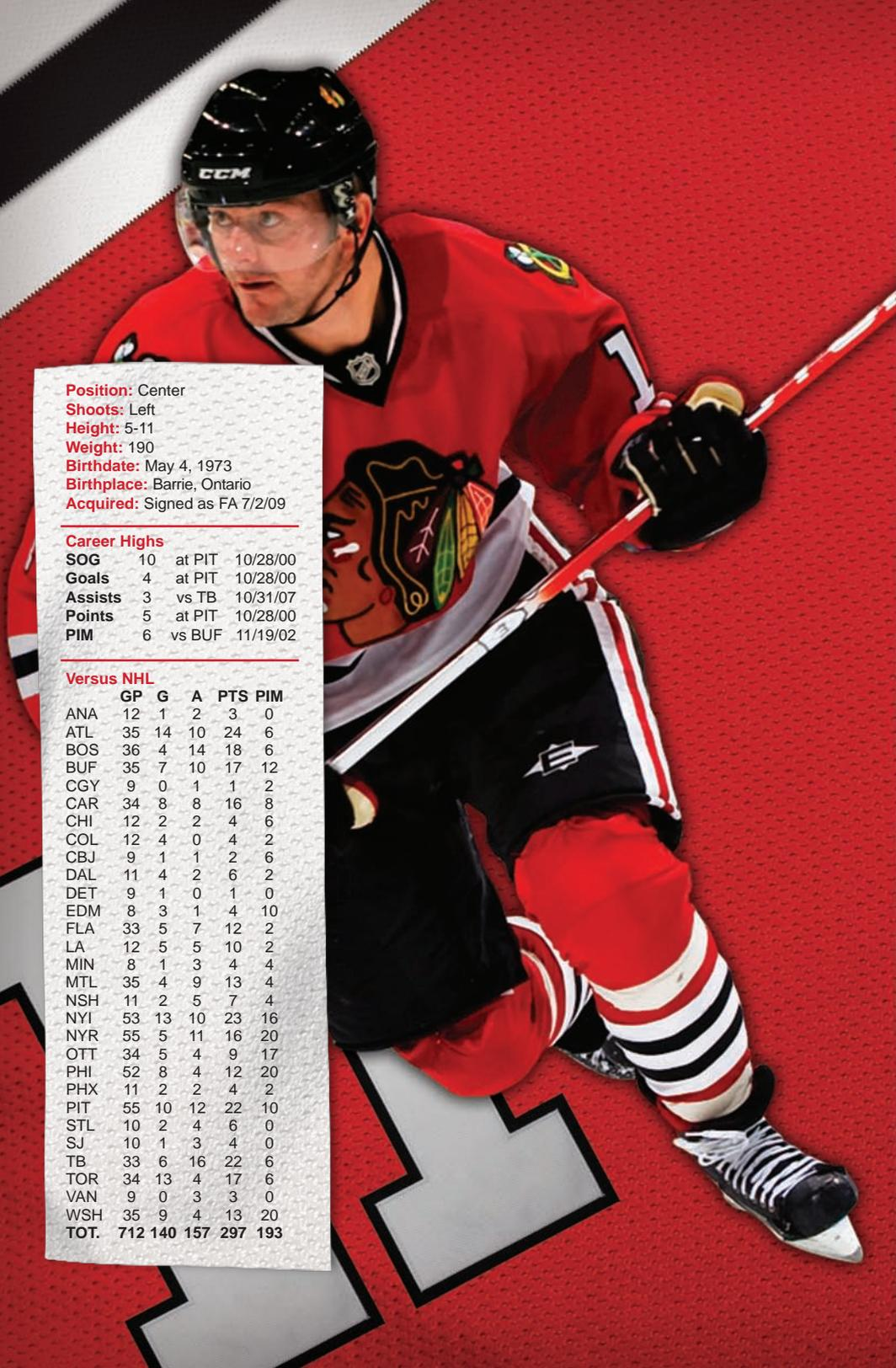
2009 Playoffs: Tallied three goals and four points in 17 games ... Shared the team lead with a +3 plus/minus rating and tied for third with 50 hits... Notched his first point of the postseason with a goal on April 25 against Calgary (Game 5) ... Netted the overtime-winning goal and added an assist for a postseason-high two points in Game 4 of the Western Conference Semifinals on May 7 against Vancouver ... Bagged his third goal of the playoffs on May 22 in Game 3 of the Western Conference Final against Detroit.

Career: **2007-08:** Recorded 12 points (five goals, seven assists) in 20 games with the Blackhawks after being acquired at the NHL Trade Deadline Feb. 26 from Carolina in exchange for Tuomo Ruutu ... Posted nine goals and nine assists in 43 outings with the Hurricanes ... Led Carolina forwards in plus/minus (+9) at the time of the trade ... Missed 19 games due to injury (Ankle: Oct. 9 to Nov. 14; Illness: Dec. 18; facial surgery: Jan. 4 and Jan. 5)... Netted his first goal as a member of the Blackhawks in his second contest Feb. 28 at Dallas ... Posted at least one point in six of his first 10 games with Chicago, which included a two-assist outing March 9 against Edmonton, and one goal and one assist March 14 at Columbus. **2006-07:** Ranked seventh on Carolina with 11 goals and accrued 21 points in 65 games. **2005-06:** Captured the Stanley Cup as a member of the Hurricanes during his professional debut ... Collected six goals and 11 points in 29 regular-season contests with Carolina before netting five points (two goals, three assists) in 17 Stanley Cup Playoff outings ... Bagged 19 points (11 goals, eight assists) and 28 penalty minutes in 25 AHL tilts with the Lowell Lock Monsters. **2004-05:** Ranked third on the Calgary Hitmen (WHL) with 19 goals and 45 points and fourth with 26 assists ... Led the squad with 167 penalty minutes ... Accrued seven goals, 11 points and 18 penalty minutes in 12 postseason tilt. **2003-04:** Paced Calgary with 30 goals, tied for first with 75 points and ranked second with 45 helpers and 119 penalty minutes ... Recorded seven points (one

Regular Season Record

Playoffs

| Season | Team | League | GP | G | A | PTS | +/- | PIM | GP | G | A | PTS | +/- | PIM |
|------------|----------------|--------|-----|----|----|-----|-----|-----|----|---|---|-----|-----|-----|
| 2000-2001 | Okanagan | BCAHA | 6 | 4 | 8 | 12 | | 10 | - | - | - | - | - | - |
| 2001-2002 | Port Coquitlam | BCAHA | 50 | 50 | 41 | 91 | | 49 | - | - | - | - | - | - |
| | Vancouver | WHL | 1 | 0 | 0 | 0 | 0 | 0 | - | - | - | - | - | - |
| 2002-2003 | Coquitlam | BCHL | 58 | 15 | 40 | 55 | | 61 | - | - | - | - | - | - |
| 2003-2004 | Calgary | WHL | 71 | 30 | 45 | 75 | 39 | 119 | 7 | 1 | 6 | 7 | - | 10 |
| 2004-2005 | Calgary | WHL | 65 | 19 | 26 | 45 | 16 | 167 | 12 | 7 | 4 | 11 | - | 18 |
| | Canada | WJC-A | 6 | 3 | 4 | 7 | | 2 | - | - | - | - | - | - |
| 2005-2006 | CAROLINA | NHL | 29 | 6 | 5 | 11 | 0 | 4 | 17 | 2 | 3 | 5 | 0 | 4 |
| | Lowell | AHL | 25 | 11 | 8 | 19 | -9 | 28 | - | - | - | - | - | - |
| 2006-2007 | CAROLINA | NHL | 65 | 11 | 10 | 21 | 1 | 46 | - | - | - | - | - | - |
| 2007-2008 | CAROLINA | NHL | 43 | 9 | 9 | 18 | 9 | 31 | - | - | - | - | - | - |
| | Albany | AHL | 2 | 1 | 0 | 1 | -2 | 4 | - | - | - | - | - | - |
| 2008-2009 | CHICAGO | NHL | 20 | 5 | 7 | 12 | 4 | 4 | - | - | - | - | - | - |
| | CHICAGO | NHL | 82 | 15 | 34 | 49 | 26 | 28 | - | - | - | - | - | - |
| NHL TOTALS | | | 239 | 46 | 65 | 111 | 40 | 113 | 17 | 2 | 3 | 5 | 0 | 4 |

A Chicago Blackhawks player in a red jersey and black helmet is shown in action on the ice. He is wearing a CCM helmet and holding a hockey stick. The background is a red textured surface with a large black and white graphic of a hockey stick.

Position: Center
Shoots: Left
Height: 5-11
Weight: 190
Birthdate: May 4, 1973
Birthplace: Barrie, Ontario
Acquired: Signed as FA 7/2/09

Career Highs

SOG 10 at PIT 10/28/00
Goals 4 at PIT 10/28/00
Assists 3 vs TB 10/31/07
Points 5 at PIT 10/28/00
PIM 6 vs BUF 11/19/02

Versus NHL

| | GP | G | A | PTS | PIM |
|-------------|------------|------------|------------|------------|------------|
| ANA | 12 | 1 | 2 | 3 | 0 |
| ATL | 35 | 14 | 10 | 24 | 6 |
| BOS | 36 | 4 | 14 | 18 | 6 |
| BUF | 35 | 7 | 10 | 17 | 12 |
| CGY | 9 | 0 | 1 | 1 | 2 |
| CAR | 34 | 8 | 8 | 16 | 8 |
| CHI | 12 | 2 | 2 | 4 | 6 |
| COL | 12 | 4 | 0 | 4 | 2 |
| CBJ | 9 | 1 | 1 | 2 | 6 |
| DAL | 11 | 4 | 2 | 6 | 2 |
| DET | 9 | 1 | 0 | 1 | 0 |
| EDM | 8 | 3 | 1 | 4 | 10 |
| FLA | 33 | 5 | 7 | 12 | 2 |
| LA | 12 | 5 | 5 | 10 | 2 |
| MIN | 8 | 1 | 3 | 4 | 4 |
| MTL | 35 | 4 | 9 | 13 | 4 |
| NSH | 11 | 2 | 5 | 7 | 4 |
| NYI | 53 | 13 | 10 | 23 | 16 |
| NYR | 55 | 5 | 11 | 16 | 20 |
| OTT | 34 | 5 | 4 | 9 | 17 |
| PHI | 52 | 8 | 4 | 12 | 20 |
| PHX | 11 | 2 | 2 | 4 | 2 |
| PIT | 55 | 10 | 12 | 22 | 10 |
| STL | 10 | 2 | 4 | 6 | 0 |
| SJ | 10 | 1 | 3 | 4 | 0 |
| TB | 33 | 6 | 16 | 22 | 6 |
| TOR | 34 | 13 | 4 | 17 | 6 |
| VAN | 9 | 0 | 3 | 3 | 0 |
| WSH | 35 | 9 | 4 | 13 | 20 |
| TOT. | 712 | 140 | 157 | 297 | 193 |

Draft Position: Undrafted

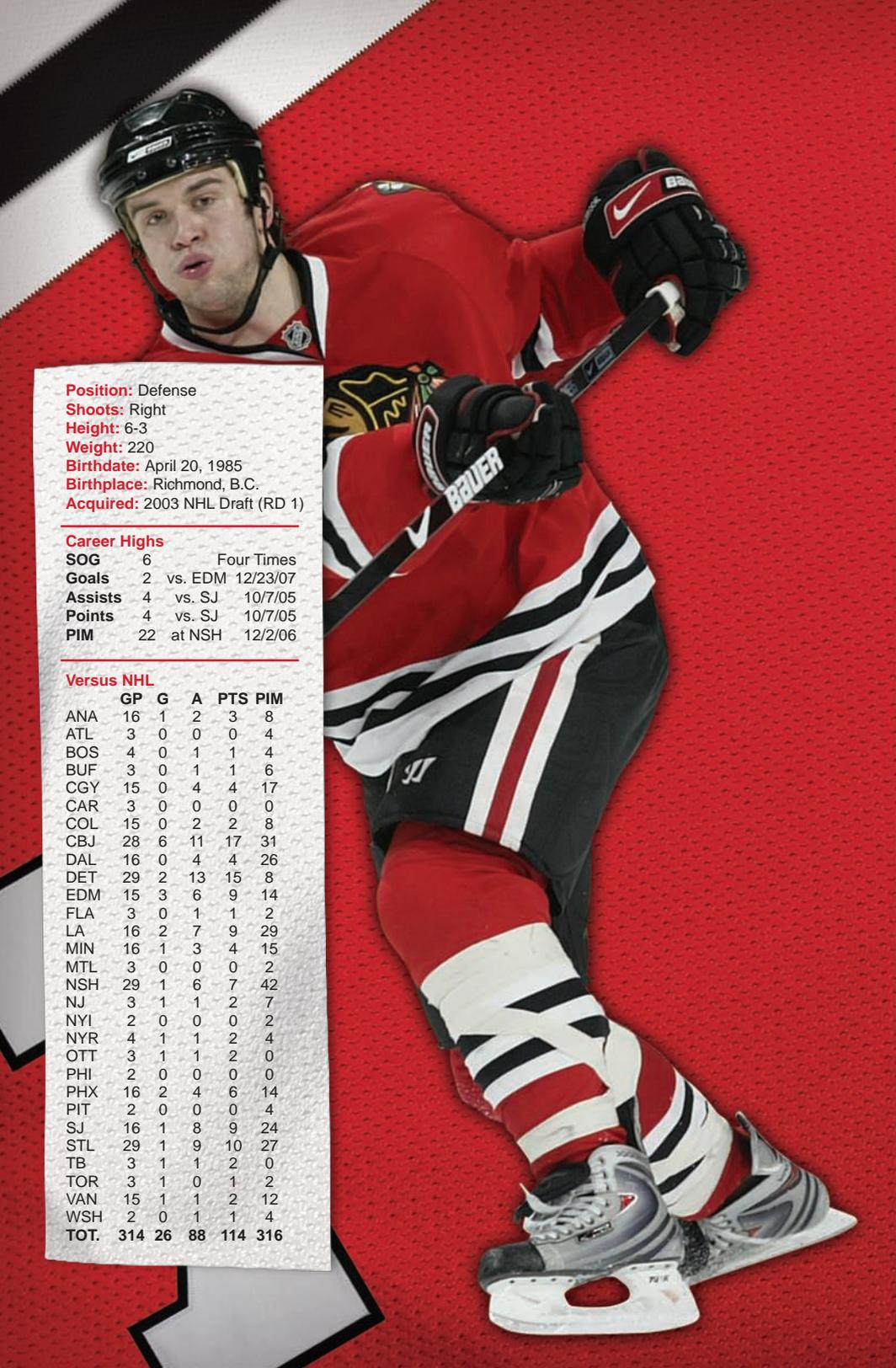
Career Transactions: Signed as an undrafted free agent by the New Jersey Devils on June 26, 1997 ... Signed as a free agent by the Blackhawks on July 1, 2009.

2008-09: Netted seven goals and 16 assists in 76 regular-season games with New Jersey ... Served as an alternate captain ... Tallied one assist in seven postseason contests for the Devils, who were eliminated in seven games by Carolina in the Eastern Conference Quarterfinals ... Tallied points in career-high five consecutive games from Jan. 13 to 21 ... Posted points in back-to-back games three times, including consecutive games with two assists on Jan. 19 at Nashville and Jan. 21 against Montreal ... Netted a season-high two goals on Oct. 22 against Dallas ... Scored his franchise-record 17th short-handed goal on Feb. 6 at Atlanta.



Career: **2007-08:** Ranked third with 20 goals and fourth on the Devils with a career-high 43 points (20G, 23A) in 80 regular-season games ... Established a career-high with his 23 assists ... Posted ten multi-point games ... Tallied a career-high three assists and added a goal for a season-high four points on Oct. 31 against Tampa Bay ... Netted a season-high two goals twice ... Compiled a season-high four-game point streak (3G, A) from Feb. 18 to 24 ... Notched his first career overtime goal on Feb. 24 at Washington ... Skated in his 600th career NHL game on Jan. 12 at Buffalo ... Finished second in voting for the Frank J. Selke Trophy as the League's outstanding defensive forward ... Tallied two goals and an assist in five postseason contests ... Scored his first career playoff overtime goal on April 13 against the New York Rangers. **2006-07:** Potted 12 goals and dished out 20 assists in 74 regular-season games with the Devils ... Led New Jersey with three game-winning goals ... Posted a season-high three points (2G, A) on Oct. 12 against Toronto ... Tallied two points (G, A) in 11 postseason games. **2005-06:** Collected 36 points (16G, 20A) while skating in all 82 regular-season games with the Devils ... Ranked fourth on the team with 16 goals ... Recorded points in a season-high four consecutive games (3G, A) from March 28 to April 2 ... Scored his 100th career NHL goal on April 1 at Philadelphia ... Recorded four goals and one assist in nine postseason contests ... Tallied a hat trick, including an NHL record-tying two short-handed goals, in Game 2 of Eastern Conference Quarterfinals on April 24 against the New York Rangers. **2004-05:** Held scoreless in three games with HIFK Helsinki of SM-liiga (Finland). **2003-04:** Tallied 35 points (12G, 23A) in 80 regular-season games with New Jersey ... Established a career-high with 23 helpers during season ... Finished second in voting for Frank J. Selke Trophy as the League's outstanding defensive forward ... Held scoreless in five postseason games. **2002-03:** Helped lead New Jersey Devils to Stanley Cup Championship with 19 goals and 22 assists in 80 regular-season games ... Posted the second hat trick of his career and added an assist for a season-high four points on Feb. 5 at Washington ... Missed the March 27 game due to injury snapping streak of 189 consecutive games played ... Finished third on club with a career-high 16 points (6G, 10A) in 24 postseason games ... Finished second in voting for Frank J. Selke Trophy as the League's outstanding defensive forward ... Tied the Devils franchise record for points in a five-game series with eight (2G, 6A) during the Eastern Conference Quarterfinals against Boston. **2001-02:** Tallied 23 points (15G, 8A) while being the only Devils forward to skate in all 82 regular-season games ... Held scoreless in six playoff games. **2000-01:** Awarded the Frank J. Selke Trophy as the League's outstanding defensive forward ... Netted a career-high 23 goals and accrued 15 assists in 80 regular-season games for the Eastern Conference Champion Devils ... Tied for fourth on the team with 23 goals ... Established a career-high with a +24 plus/minus rating ... Notched a career-high four goals and added an assist for a career-best five-points on Oct. 28 at Pittsburgh ... Became part of the first pair of teammates (Randy McKay) since 1922 to both score four goals in a game that night ... Tallied four goals and three assists in 25 postseason games. **1999-2000:** Registered 16 goals and nine assists in 74 regular-season games for the Stanley Cup Champion New Jersey Devils during his first full NHL season ... Tied the then-rookie record and led the NHL with six short-handed goals ... Netted his first career NHL goal on Oct. 30 at Philadelphia ... Posted seven points (3G, 4A) in 20 Stanley Cup Playoff games ... Earned the Devils' Unsung Hero Award as voted by teammates. **1998-99:** Made his NHL debut on Jan. 6 at New York Rangers ... Collected his first career NHL point with an assist on Jan. 18 at San Jose ... Led the American Hockey League's Albany River Rats with 60 assists and 98 points in 75 regular-season games ... Ranked third in the AHL in scoring, third in assists, fourth with 38 goals, third with eight game-winning goals, and paced the league with 334 shots ... Represented Canada at AHL All-Star Classic in Philadelphia potting a goal ... Posted a season-high 15-game point streak (10G, 16A) from March 20 to April 16 ... Tallied an Albany franchise-record five points (2G, 3A) on March 17 against Hartford. **1997-98:** Recorded 20 goals and 36 assists in 74 regular-season games while making professional debut with Albany ... Ranked fourth on the club with 56 points ... Led the AHL with a +35 plus/minus rating ... Paced the River Rats with 16 points (3G, 13A) and a +8 plus/minus rating in 13 postseason games.

Career Statistics on page 78.



Position: Defense
Shoots: Right
Height: 6-3
Weight: 220
Birthdate: April 20, 1985
Birthplace: Richmond, B.C.
Acquired: 2003 NHL Draft (RD 1)


Career Highs

SOG 6 Four Times
Goals 2 vs. EDM 12/23/07
Assists 4 vs. SJ 10/7/05
Points 4 vs. SJ 10/7/05
PIM 22 at NSH 12/2/06

Versus NHL

| | GP | G | A | PTS | PIM |
|-------------|------------|-----------|-----------|------------|------------|
| ANA | 16 | 1 | 2 | 3 | 8 |
| ATL | 3 | 0 | 0 | 0 | 4 |
| BOS | 4 | 0 | 1 | 1 | 4 |
| BUF | 3 | 0 | 1 | 1 | 6 |
| CGY | 15 | 0 | 4 | 4 | 17 |
| CAR | 3 | 0 | 0 | 0 | 0 |
| COL | 15 | 0 | 2 | 2 | 8 |
| CBJ | 28 | 6 | 11 | 17 | 31 |
| DAL | 16 | 0 | 4 | 4 | 26 |
| DET | 29 | 2 | 13 | 15 | 8 |
| EDM | 15 | 3 | 6 | 9 | 14 |
| FLA | 3 | 0 | 1 | 1 | 2 |
| LA | 16 | 2 | 7 | 9 | 29 |
| MIN | 16 | 1 | 3 | 4 | 15 |
| MTL | 3 | 0 | 0 | 0 | 2 |
| NSH | 29 | 1 | 6 | 7 | 42 |
| NJ | 3 | 1 | 1 | 2 | 7 |
| NYI | 2 | 0 | 0 | 0 | 2 |
| NYR | 4 | 1 | 1 | 2 | 4 |
| OTT | 3 | 1 | 1 | 2 | 0 |
| PHI | 2 | 0 | 0 | 0 | 0 |
| PHX | 16 | 2 | 4 | 6 | 14 |
| PIT | 2 | 0 | 0 | 0 | 4 |
| SJ | 16 | 1 | 8 | 9 | 24 |
| STL | 29 | 1 | 9 | 10 | 27 |
| TB | 3 | 1 | 1 | 2 | 0 |
| TOR | 3 | 1 | 0 | 1 | 2 |
| VAN | 15 | 1 | 1 | 2 | 12 |
| WSH | 2 | 0 | 1 | 1 | 4 |
| TOT. | 314 | 26 | 88 | 114 | 316 |

BRENT SEABROOK



Draft Position: Blackhawks' first-round choice (14th overall) in the 2003 NHL Entry Draft.

2008-09: Appeared in all 82 games, sharing the lead among team defensemen with eight goals, tying a career high ... Ranked fourth among club blueliners with 18 assists and 26 points ... Led Chicago with 224 hits and 113 blocked shots and ranked fourth with a +23 plus/minus rating ... Ranked second on the team with an average of 23:19 time on ice ... Tied a season-high with two points three times, all of which were recorded in the final 16 contests of the regular season (March 13, 20 and 27) ... Registered the overtime-winner on March 27 against New Jersey ... Accrued the 100th point of his NHL career with an assist on Jan. 11 against Nashville ... Posted a point in a season-best three straight games from Nov. 1 to 9 (G, 2A) ... Accrued a season-high nine penalty minutes on Nov. 14 against St. Louis ... Finished the regular season having appeared in 213 consecutive games, the longest active streak in a Blackhawks uniform.

2009 Playoffs: Paced Chicago with 11 assists and led team defensemen with 12 points while appearing in all 17 games during his Stanley Cup Playoff debut ... Led all NHL blueliners with 11 assists and tied for second with 12 points at the conclusion of the conference finals ... Ranked second among NHL defensemen and fifth overall in the league with 68 hits at the conclusion of the conference finals ... Tied for third in the NHL with 37 blocked shots after the third round ... Paced Chicago with an average of 26:00 minutes per game, seventh-best in the NHL ... Shared the squad lead with three assists and three points during the conference finals ... Posted points (G, 6A) in a postseason-high five straight games (April 22 to May 2), two contests more than his longest streak during the regular season ... Notched his first Stanley Cup Playoff point with an assist on April 18 against Calgary (Game 2) ... Netted a postseason career-high two assists and three points, which includes his first-ever Stanley Cup Playoff goal, on April 25 against Calgary (Game 5) ... Led Chicago with 24 hits in the quarterfinals, tied for first with five assists and shared second with six points ... Recorded a team postseason-high six blocked shots in Game 2 of the Western Conference Final on May 19.

Career: 2007-08: Paced Blackhawks defensemen with 23 assists – fifth-best overall on the squad – and shared the lead among team blueliners with 32 points, while skating in all 82 games ... Ranked second on the squad with a 21:29 average time on ice ... Ranked third on the squad with 90 penalty minutes and tied for third with a +13 plus/minus rating ... Matched a season-high two points six times, which included a season-best two assists Jan. 16 against St. Louis, Feb. 23 at Los Angeles and March 30 against Columbus ... Notched a point in a season-high four-straight contests from March 29 to April 4, accruing five assists ... Logged a season-high 34:14 of ice time Jan. 8 at Montreal ... Netted a career-high two goals, including the game-winner, Dec. 23 against Edmonton. **2006-07:** Shared the lead among team defensemen with four goals and ranked second with 20 assists and 24 points in 81 games ... Missed his only game of the season Dec. 17 against Colorado due to back spasms ... Led Chicago with 104 penalty minutes and ranked second with 129 blocked shots and 146 hits ... Racked up a career-high 22 penalty minutes and two fighting majors Dec. 2 at Nashville ... Participated in the Young Stars Game as part of the 2007 NHL All-Star festivities Jan. 23 in Dallas. **2005-06:** Paced Blackhawks defensemen with 27 assists, 32 points and a +5 plus/minus rating in 69 contests as a rookie ... Ranked second among club rookies and sixth-overall on the squad with his 32 points ... Ranked second-overall on the team with 27 assists ... Dished out four assists in his second-career pro contest Oct. 7 against San Jose, matching the Blackhawks' record for points and assists in a match-up by a rookie ... Notched his first two-career NHL goals in overtime (Nov. 2 and Nov. 6) ... Posted an assist in his NHL debut Oct. 5 against Anaheim. **2004-05:** Wrapped up his junior career by ranking second on Lethbridge (WHL) with 42 assists, and third with 54 points and 107 penalty minutes in 63 contests ... Made his professional debut at the end of the campaign, appearing in three regular-season contests and six postseason tilts for the Norfolk Admirals (AHL). **2003-04:** Ranked second on Lethbridge with 29 assists, fifth with 41 points and tied for fourth with 107 penalty minutes in 61 games. **2002-03:** Ranked third on Lethbridge with 33 assists and fourth with 113 penalty minutes, while potting nine goals. **2001-02:** Collected 33 assists, 39 points and 70 penalty minutes in 67 regular-season tilts with Lethbridge ... Appeared in four postseason contests, posting four points (one goal, one assist). **2000-01:** Held scoreless in four games with Lethbridge during his junior debut.

International Career: Won the Gold Medal with Team Canada at the 2005 U20 World Junior Championships, posting three assists and a +6 plus/minus rating during the tournament ... Appeared in eight games with Team Canada at the 2006 World Championships.

| Regular Season Record | | | | | | | | | | Playoffs | | | | | |
|-----------------------|------------|--------|----|-----|----|-----|-----|-----|-----|----------|---|-----|-----|-----|--|
| Season | Team | League | GP | G | A | PTS | +/- | PIM | GP | G | A | PTS | +/- | PIM | |
| 2000-01 | Lethbridge | WHL | 4 | 0 | 0 | 0 | - | 55 | - | - | - | - | - | - | |
| | Delta | PIJHL | 54 | 16 | 26 | 42 | - | 55 | - | - | - | - | - | - | |
| 2001-02 | Lethbridge | WHL | 67 | 6 | 33 | 39 | - | 70 | 4 | 1 | 1 | 2 | - | 2 | |
| 2002-03 | Lethbridge | WHL | 69 | 9 | 33 | 42 | - | 113 | - | - | - | - | - | - | |
| | Canada | WJ18-A | 7 | 3 | 3 | 6 | - | 4 | - | - | - | - | - | - | |
| 2003-04 | Lethbridge | WHL | 61 | 12 | 29 | 41 | -3 | 107 | - | - | - | - | - | - | |
| | Canada | WJC-A | 6 | 1 | 2 | 3 | - | 2 | - | - | - | - | - | - | |
| 2004-05 | Lethbridge | WHL | 63 | 12 | 42 | 54 | 25 | 107 | 5 | 1 | 2 | 3 | 0 | 10 | |
| | Norfolk | AHL | 3 | 0 | 0 | 0 | -3 | 2 | 6 | 0 | 1 | 1 | -3 | 6 | |
| | Canada | WJC-A | 5 | 0 | 3 | 3 | - | 0 | - | - | - | - | - | - | |
| 2005-06 | CHICAGO | NHL | 69 | 5 | 27 | 32 | 5 | 60 | - | - | - | - | - | - | |
| | Canada | WC-A | 8 | 0 | 0 | 0 | - | 2 | - | - | - | - | - | - | |
| 2006-07 | CHICAGO | NHL | 81 | 4 | 20 | 24 | -6 | 104 | - | - | - | - | - | - | |
| 2007-08 | CHICAGO | NHL | 82 | 9 | 23 | 32 | 13 | 90 | - | - | - | - | - | - | |
| 2008-09 | CHICAGO | NHL | 82 | 8 | 18 | 26 | 23 | 62 | - | - | - | - | - | - | |
| NHL TOTALS | | | | 314 | 26 | 88 | 114 | 35 | 316 | - | - | - | - | - | |



Position: Left Wing
Shoots: Right
Height: 6-1
Weight: 197
Birthdate: December 27, 1981
Birthplace: Thunder Bay, Ontario
Acquired: From PHI 12/5/05

Career Highs

SOG 9 vs. WSH 3/19/08
Goals 3 at DET 11/17/07
Assists 2 Seven Times
Points 4 at DET 3/19/08
PIM 27 vs. OTT 3/5/04

Versus NHL

| | GP | G | A | PTS | PIM |
|-------------|------------|------------|-----------|------------|------------|
| ANA | 13 | 8 | 3 | 11 | 14 |
| ATL | 8 | 1 | 3 | 4 | 10 |
| BOS | 6 | 0 | 0 | 0 | 7 |
| BUF | 6 | 1 | 1 | 2 | 2 |
| CGY | 15 | 3 | 4 | 7 | 6 |
| CAR | 4 | 1 | 1 | 2 | 2 |
| CHI | 1 | 0 | 0 | 0 | 2 |
| COL | 13 | 6 | 3 | 9 | 14 |
| CBJ | 25 | 10 | 7 | 17 | 12 |
| DAL | 15 | 0 | 2 | 2 | 10 |
| DET | 26 | 9 | 8 | 17 | 32 |
| EDM | 13 | 5 | 2 | 7 | 6 |
| FLA | 5 | 0 | 1 | 1 | 2 |
| LA | 12 | 11 | 6 | 17 | 8 |
| MIN | 12 | 1 | 1 | 2 | 6 |
| MTL | 5 | 1 | 0 | 1 | 4 |
| NSH | 29 | 10 | 7 | 17 | 18 |
| NJ | 8 | 1 | 0 | 1 | 4 |
| NYI | 7 | 4 | 0 | 4 | 4 |
| NYR | 8 | 2 | 2 | 4 | 7 |
| OTT | 7 | 1 | 3 | 4 | 29 |
| PHI | 3 | 1 | 0 | 1 | 2 |
| PHX | 16 | 6 | 4 | 10 | 18 |
| PIT | 7 | 2 | 1 | 3 | 11 |
| SJ | 15 | 2 | 3 | 5 | 6 |
| STL | 26 | 3 | 12 | 15 | 29 |
| TB | 6 | 1 | 2 | 3 | 2 |
| TOR | 7 | 4 | 0 | 4 | 0 |
| VAN | 12 | 6 | 2 | 8 | 4 |
| WSH | 7 | 1 | 0 | 1 | 2 |
| TOT. | 337 | 101 | 78 | 179 | 273 |

Draft Position: Philadelphia Flyers' third-round choice (95th overall) in the 2001 NHL Entry Draft.


Career Transactions: Traded to the Blackhawks by Philadelphia with Eric Meloche for Matt Ellison and Chicago's third-round choice (later traded to Montreal, which selected Ryan White) in the 2006 NHL Entry Draft Dec. 5, 2005.

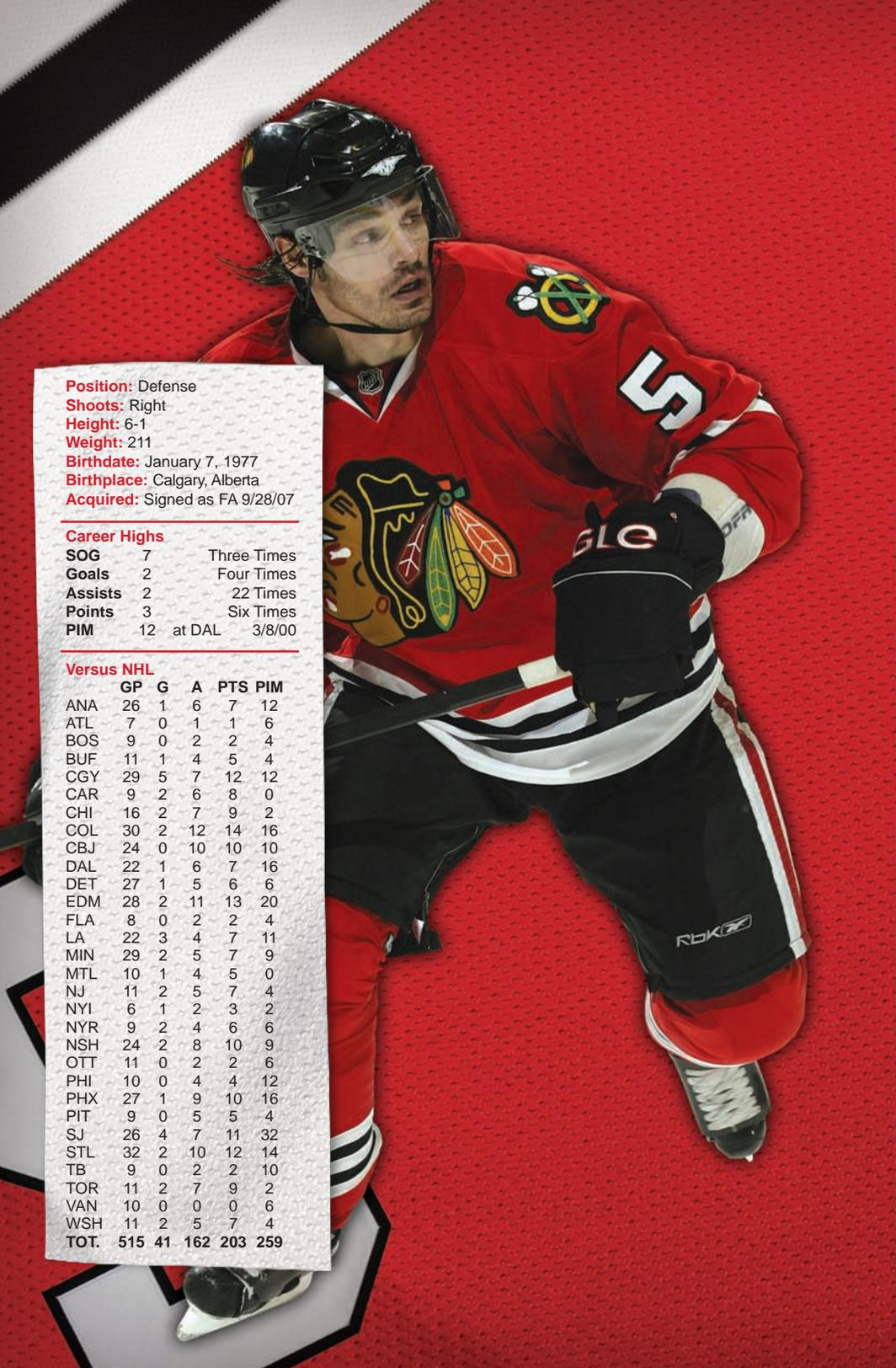
2008-09: Ranked third on the team with 26 goals and nine power-play markers and tied for eighth with 44 points despite appearing in just 61 of Chicago's 82 matchups ... Missed 16 games while on Injured Reserve from Feb. 17 to March 20 ... Missed the Blackhawks' final five regular-season tilts due to injury ... Matched a season-high three points three times, which includes posting two goals and an assist on March 22 against Los Angeles in his return off the Injured Reserve list ... Bagged the 100th goal of his NHL career with his second tally on March 22 ... Racked up two goals and three points on Oct. 19 against Vancouver and on Nov. 3 against Colorado ... Tallied two goals in a game four times (Oct. 19, Nov. 3, Nov. 22 and March 22) and multiple points eight times ... Netted four game-winning goals, tied for third on the team ... Tallied a point in a season-high seven consecutive contests from Oct. 13 to 27, racking up six goals and five points during that span ... Tallied a team season-high eight shots on Dec. 3 against Anaheim ... Logged a season-high 22:19 time on ice on Dec. 6 at Detroit ... Served as an assistant captain.

2009 Playoffs: Shared second on Chicago with seven goals and placed seventh with 11 points in 17 contests ... Ranked second on the club with 42 shots ... Posted the first multiple-point game of his Stanley Cup Playoff career with a goal and an assist against Calgary on April 18 (Game 2) ... Matched a playoff-high with two points in Game 3 on April 20 (PPG, A) ... Posted points in four straight games from April 18 to 25 (3G, 3A) ... Bagged a Stanley Cup Playoff career high two goals 3:06 apart in the second period on May 2 against Vancouver (Game 2) ... Matched a postseason-high with two goals, including the overtime-winner, on May 22 in Game 3 of the Western Conference Final against Detroit.

Career: **2007-08:** Led the Blackhawks and shared 13th in the NHL with a career-high 36 goals ... Shared the NHL lead with seven short-handed markers and paced the squad with nine power-play strikes, the second-consecutive season he led Chicago in each category ... Led the team with seven game-winning markers, ranked second with a career-best 62 points and fourth with a career-most 26 assists in 80 contests ... Led team forwards and ranked second overall on the club with a +23 plus/minus rating ... Posted a team-best +13 plus/minus rating on the road ... Scored all seven of his short-handed goals in the first 34 games of the campaign ... Notched the first hat trick of his career and posted a career-high four points Nov. 17 at Detroit ... Tallied three points in two-consecutive games Feb. 23 at Los Angeles and Feb. 24 at Anaheim, posting two goals and one assist in each tilt ... Missed two games due to illness (Nov. 24 and Nov. 25) ... Posted at least one point in a season-high six-straight games from Feb. 2 to Feb. 14, accruing five goals and two assists during that span ... Notched multiple-points 12 times, which included five contests with two or more markers ... Matched a club record by potting two short-handed goals, including the game-winner, Nov. 3 against St. Louis. **2006-07:** Ranked second on the Blackhawks with 20 goals and fifth with 35 points in 80 match-ups ... Missed his only two games of the season due to a sore neck Feb. 7 and Feb. 9 ... Led the team with three short-handed goals and shared the lead with five power-play goals. **2005-06:** Appeared in 50 games with the Blackhawks, recording nine goals and 14 assists after being acquired in a trade with the Philadelphia Flyers Dec. 5 ... Started the campaign with the Flyers, accruing five goals and eight points in 22 outings ... Registered his first Blackhawks points with two assists Dec. 11 against Atlanta. **2004-05:** Helped the Philadelphia Phantoms, the Flyers' AHL affiliate, capture the Calder Cup ... Ranked second in the AHL during the postseason with 21 points (eight goals, 13 assists) ... Tallied 23 goals, 29 assists, 52 points and 80 penalty minutes in 75 regular-season match-ups with the Phantoms ... Skated for the Canadian Team at the 2005 AHL All-Star Classic. **2003-04:** Tallied five goals, two assists and 55 penalty minutes in 41 outings – his first NHL points – in 41 tilts with the Flyers ... Registered 15 goals and 14 assists in 35 games with the AHL's Phantoms ... Notched his first-career NHL goal, which held up to be the game-winner, Jan. 16 against Toronto ... Appeared in 12 Stanley Cup Playoff games with Philadelphia, netting his first-career professional postseason goal. **2002-03:** Made his NHL debut, posting two penalty minutes in three games with the Flyers ... Spent the majority of the season in the AHL, where he was named the Phantoms' rookie of the year after posting 14 goals and 33 points in 53 match-ups ... Missed 26 contests due to a broken leg. **2001-02:** Capped his college career at the University of Vermont by leading the squad with 13 goals and 26 points in 31 outings as a sophomore. **2000-01:** Ranked third on Vermont with 12 goals and 15 assists while leading the squad with six power-play markers in 34 games as a freshman. **1999-00:** Named a USHL All-Star after posting 55 points (20 goals, 35 assists) in 56 games for Thunder Bay. **1998-99:** Tallied 43 points (19 goals, 24 assists) and 48 penalty minutes in 55 games played for Thunder Bay.

Career Statistics on page 78.





Position: Defense

Shoots: Right

Height: 6-1

Weight: 211

Birthdate: January 7, 1977

Birthplace: Calgary, Alberta

Acquired: Signed as FA 9/28/07

Career Highs


| | | |
|----------------|----|---------------|
| SOG | 7 | Three Times |
| Goals | 2 | Four Times |
| Assists | 2 | 22 Times |
| Points | 3 | Six Times |
| PIM | 12 | at DAL 3/8/00 |

Versus NHL

| | GP | G | A | PTS | PIM |
|-------------|------------|-----------|------------|------------|------------|
| ANA | 26 | 1 | 6 | 7 | 12 |
| ATL | 7 | 0 | 1 | 1 | 6 |
| BOS | 9 | 0 | 2 | 2 | 4 |
| BUF | 11 | 1 | 4 | 5 | 4 |
| CGY | 29 | 5 | 7 | 12 | 12 |
| CAR | 9 | 2 | 6 | 8 | 0 |
| CHI | 16 | 2 | 7 | 9 | 2 |
| COL | 30 | 2 | 12 | 14 | 16 |
| CBJ | 24 | 0 | 10 | 10 | 10 |
| DAL | 22 | 1 | 6 | 7 | 16 |
| DET | 27 | 1 | 5 | 6 | 6 |
| EDM | 28 | 2 | 11 | 13 | 20 |
| FLA | 8 | 0 | 2 | 2 | 4 |
| LA | 22 | 3 | 4 | 7 | 11 |
| MIN | 29 | 2 | 5 | 7 | 9 |
| MTL | 10 | 1 | 4 | 5 | 0 |
| NJ | 11 | 2 | 5 | 7 | 4 |
| NYI | 6 | 1 | 2 | 3 | 2 |
| NYR | 9 | 2 | 4 | 6 | 6 |
| NSH | 24 | 2 | 8 | 10 | 9 |
| OTT | 11 | 0 | 2 | 2 | 6 |
| PHI | 10 | 0 | 4 | 4 | 12 |
| PHX | 27 | 1 | 9 | 10 | 16 |
| PIT | 9 | 0 | 5 | 5 | 4 |
| SJ | 26 | 4 | 7 | 11 | 32 |
| STL | 32 | 2 | 10 | 12 | 14 |
| TB | 9 | 0 | 2 | 2 | 10 |
| TOR | 11 | 2 | 7 | 9 | 2 |
| VAN | 10 | 0 | 0 | 0 | 6 |
| WSH | 11 | 2 | 5 | 7 | 4 |
| TOT. | 515 | 41 | 162 | 203 | 259 |

Draft Position: Vancouver Canucks' sixth-round choice (144th overall) in the 1995 NHL Entry Draft.

Career Transactions: Traded to the New York Islanders by Vancouver for the Islanders' second-round choice (later traded to Anaheim – Anaheim selected Bryce Swan) in the 2006 NHL Entry Draft Aug. 3, 2005 ... Traded to the Los Angeles Kings by the Islanders with Mark Parrish for Denis Grebeshkov and Jeff Tambellini March 8, 2006 ... Traded to Vancouver by Los Angeles for Anaheim's second-round choice (previously acquired, Los Angeles selected Wayne Simmonds) in the 2007 NHL Entry Draft and Vancouver's fourth-round choice in the 2008 NHL Entry Draft (which Vancouver traded to the Buffalo Sabres, which selected Justin Jokinen) Feb. 26, 2006 ... Signed as a free agent by the Blackhawks September 28, 2007.



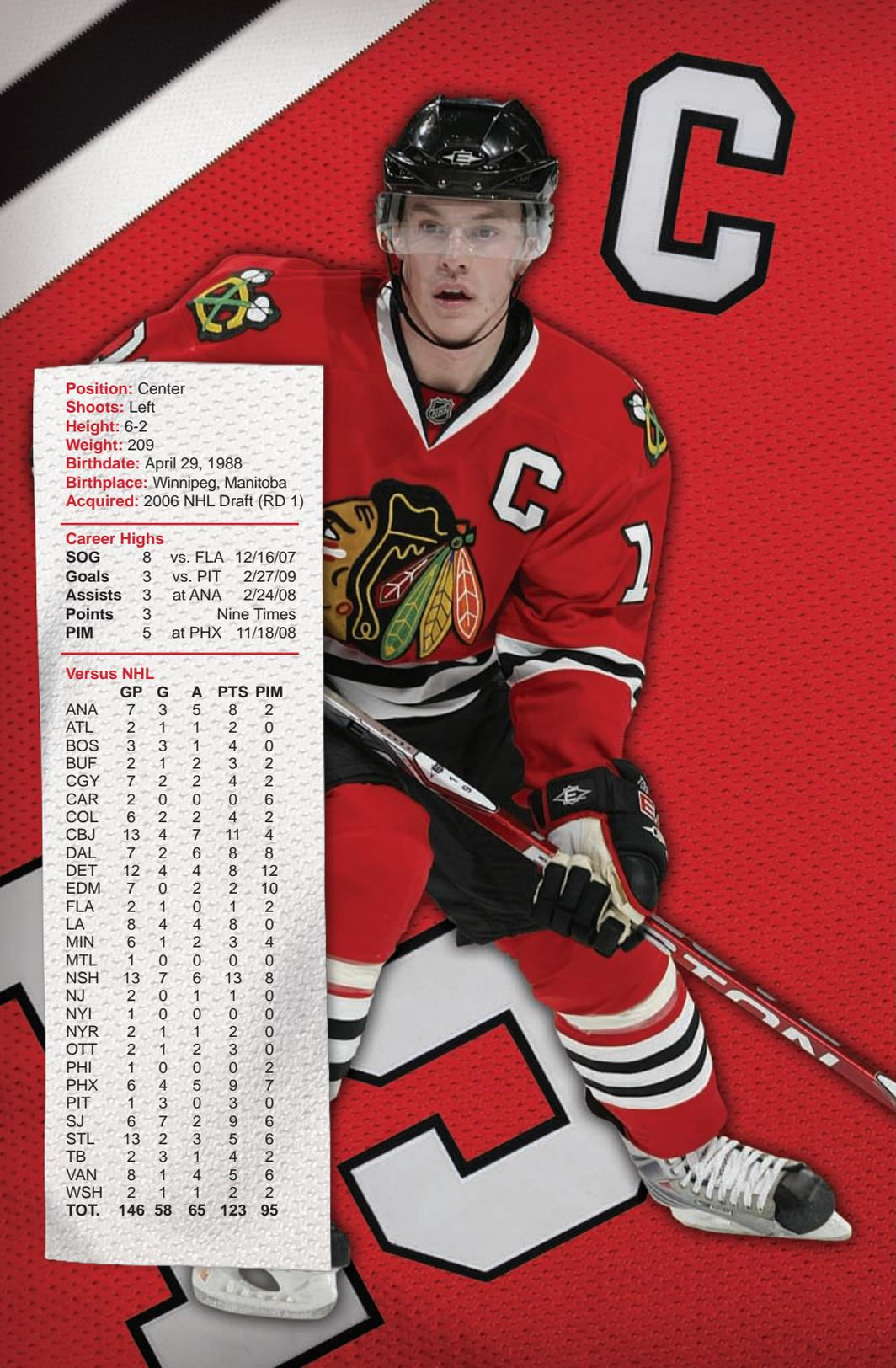
2008-09: Appeared in 23 games, notching two points (G, A) and eight penalty minutes ... Netted his only goal of the season on Oct. 31 against Dallas, which held up to be the game-winner ... Dished out an assist on Oct. 25 against Detroit ... Notched 45 blocked shots in his 23 matchups ... Missed 51 games due to injury, which includes two from Nov. 9 to 12 and 49 from Dec. 30 to April 12.

2009 Playoffs: Did not appear in any games.

Career: **2007-08:** Shared third among Blackhawks defensemen with 19 assists and ranked fourth with 20 points and a +9 plus/minus rating in 58 games ... Missed seven games due to a broken finger (Dec. 30 to Jan. 9), notching his only goal of the season in his return to the lineup Jan. 11 against Minnesota ... Matched a season-high two assists four times, all of which took place on the road ... Posted a +3 plus/minus rating three times. **2006-07:** Split the season between the Los Angeles Kings and Vancouver Canucks, collecting 23 assists, 28 points and 24 penalty minutes in 64 regular-season contests ... Traded to the Canucks by the Kings for a second-round draft pick in 2007 or 2008 and a fourth-round draft pick in 2008 ... Recorded five points (one goal and four assists) in 20 regular-season outings with the Canucks before notching two penalty minutes in 11 postseason outings. **2005-06:** Split the season between the New York Islanders and Los Angeles Kings, racking up 26 assists, 28 points and a career-most 70 penalty minutes in 68 regular-season contests ... Notched one assist in 11 regular-season match-ups with the Kings after being traded to the organization along with Mark Parrish for Denis Grebeshkov, Jeff Tambellini and a third-round selection in 2006. **2004-05:** Did Not Play. **2003-04:** Registered career-highs in goals (10), assists (32) and points (42) in 80 regular-season games with Vancouver ... Led Canucks blueliners in assists and points ... Notched one assist in seven playoff games. **2002-03:** Appeared in a career-high 81 contests with Vancouver, collecting 37 points (seven goals, 30 assists) and 23 penalty minutes ... Posted Stanley Cup Playoff career-highs in games (14), goals (two), assists (six), points (eight) and penalty minutes (four). **2001-02:** Skated in his first full NHL campaign, racking up 25 points (eight goals, 17 assists) and 44 penalty minutes in 66 contests with the Canucks ... Tallied two assists in six postseason contests. **2000-01:** Recorded 10 assists and 14 points in 52 regular-season games with Vancouver before posting two penalty minutes in four contests during his Stanley Cup Playoff debut ... Dished out one assist in four contests with the IHL's Kansas City Blades. **1999-2000:** Collected six points (two goals, four assists) and 12 penalty minutes in 18 tilts with Vancouver ... Recorded 25 assists, 31 points and 67 penalty minutes in 50 match-ups with the Syracuse Crunch. **1998-99:** Made his NHL debut, potting one goal in five games with the Canucks ... Recorded 10 goals, 21 assists, 31 points and 59 penalty minutes in 53 games with Syracuse. **1997-98:** Notched professional career-highs with 33 assists and 43 points in 76 regular-season contests with the Crunch before adding seven assists in five playoff outings. **1996-97:** Wrapped up his junior career, accruing 56 points (15 goals, 41 assists) and 109 penalty minutes in 62 regular-season games for the Swift Current Broncos (WHL) ... Skated in two regular-season contests and three playoff match-ups with the Crunch.

Junior Career: Appeared in 207 career WHL games with the Saskatoon Blades (1993-95) and Swift Current (1994-97), registering 35 goals, 120 assists, 155 points and 279 penalty minutes.

Career Statistics on page 79.



Position: Center
Shoots: Left
Height: 6-2
Weight: 209
Birthdate: April 29, 1988
Birthplace: Winnipeg, Manitoba
Acquired: 2006 NHL Draft (RD 1)

Career Highs


SOG 8 vs. FLA 12/16/07
Goals 3 vs. PIT 2/27/09
Assists 3 at ANA 2/24/08
Points 3 Nine Times
PIM 5 at PHX 11/18/08

Versus NHL

| | GP | G | A | PTS | PIM |
|-------------|------------|-----------|-----------|------------|-----------|
| ANA | 7 | 3 | 5 | 8 | 2 |
| ATL | 2 | 1 | 1 | 2 | 0 |
| BOS | 3 | 3 | 1 | 4 | 0 |
| BUF | 2 | 1 | 2 | 3 | 2 |
| CGY | 7 | 2 | 2 | 4 | 2 |
| CAR | 2 | 0 | 0 | 0 | 6 |
| COL | 6 | 2 | 2 | 4 | 2 |
| CBJ | 13 | 4 | 7 | 11 | 4 |
| DAL | 7 | 2 | 6 | 8 | 8 |
| DET | 12 | 4 | 4 | 8 | 12 |
| EDM | 7 | 0 | 2 | 2 | 10 |
| FLA | 2 | 1 | 0 | 1 | 2 |
| LA | 8 | 4 | 4 | 8 | 0 |
| MIN | 6 | 1 | 2 | 3 | 4 |
| MTL | 1 | 0 | 0 | 0 | 0 |
| NSH | 13 | 7 | 6 | 13 | 8 |
| NJ | 2 | 0 | 1 | 1 | 0 |
| NYI | 1 | 0 | 0 | 0 | 0 |
| NYR | 2 | 1 | 1 | 2 | 0 |
| OTT | 2 | 1 | 2 | 3 | 0 |
| PHI | 1 | 0 | 0 | 0 | 2 |
| PHX | 6 | 4 | 5 | 9 | 7 |
| PIT | 1 | 3 | 0 | 3 | 0 |
| SJ | 6 | 7 | 2 | 9 | 6 |
| STL | 13 | 2 | 3 | 5 | 6 |
| TB | 2 | 3 | 1 | 4 | 2 |
| VAN | 8 | 1 | 4 | 5 | 6 |
| WSH | 2 | 1 | 1 | 2 | 2 |
| TOT. | 146 | 58 | 65 | 123 | 95 |

JONATHAN TOEWS

PLAYERS



Draft Position: Blackhawks' first-round choice (third overall) in the 2006 NHL Entry Draft.

2008-09: Led the Blackhawks and tied for 16th in the NHL with 34 goals ... Named the 34th captain in Blackhawks history on July 17, making him the third-youngest player to earn that distinction in the history of the NHL ... Ranked second on the team with 12 power-play goals, third with 69 points and fifth with 35 assists while appearing in all 82 games ... Netted 17 goals and 29 points over his final 29 regular-season games and 25 of his 34 overall markers in the final 46 regular-season contests ... Named to the starting lineup for the Western Conference in the 2009 NHL All-Star Game in Montreal and notched a third-period goal in the contest ... Paced the club with seven game-winning goals and a 54.7 faceoff winning percentage ... Notched six of Chicago's 11 shootout goals, tied for third-best in the NHL ... Paced the team with a 17.4 shooting percentage and tied for fourth with 195 shots ... Shared the team lead with 17 goals on the road ... Recorded Chicago's only hat trick, the first of his NHL career, on Feb. 27 against Pittsburgh ... Finished with six multiple-goal games ... Ranked second on the club with 18 multiple-point performances, which includes accruing a season-high three points four times (Jan. 6, Feb. 14, Feb. 17 and Feb. 27) ... Tallied multiple points in a career-high three consecutive games from Dec. 3 to 7 (4G, 2A), which includes a goal in all three contests, a season high ... Named the NHL's "Second Star" for the week ending Dec. 7 ... Matched a season-high five-game point streak twice ... Tallied four goals and three assists during a five-game point streak from Feb. 14 to 22 before bagging six goals and two assists in five consecutive tilts from Feb. 27 to March 8 ... Tallied a season-high two assists in a game three times ... Dished out an assist in a season-most four straight matchups from Oct. 18 to 25 ... Netted his 100th career point on Feb. 17 at Tampa Bay ... Accrued the first fighting major of his NHL career on Nov. 18 against Phoenix (Martin Hanzal) ... Named the Blackhawks Man of the Year by AHL

2009 Playoffs: Tied for second on the club with seven goals and ranked third with 13 points in 17 tilts during his Stanley Cup Playoff debut ... Tied for the NHL lead with a team-best five power-play goals at the end of the conference finals ... Finished second in the NHL with a 59.4 faceoff winning percentage, which includes a team-best 146 wins ... Paced the club with 43 shots and shared the team lead with two game-winning goals ... Paced Chicago with three goals and tied for the team lead with three points during the conference finals ... Tallied two goals in a game three times ... Netted his first two Stanley Cup Playoffs goals, which includes the game-winner, on April 18 against Calgary ... Tallied a playoff-best two assists on April 20 against Calgary (Game 3) ... Recorded a postseason career-high three points, which includes two goals, in Game 6 of the Western Conference Semifinals against Vancouver on May 11 ... Netted the series-clinching goal at the 13:49 mark of the third period in Game 6 of the Western Conference Semifinals against Vancouver on May 11 ... Recorded his third two-goal performance of the playoffs in Game 2 of the Western Conference Final against Detroit on May 19, netting both of Chicago's markers in the 3-2 overtime loss.

Career: 2007-08: Led NHL rookies with 24 goals – second-best on the Blackhawks – and seven power-play markers, while ranking third with 54 points during his professional debut ... Ranked third on the team with 30 assists and tied for third with his 54 points, despite appearing in just 64-of-80 games ... Missed 16 games with a sprained knee suffered Jan. 1 ... Nominated for the Calder Trophy as the NHL's top rookie ... Ranked among NHL first-year pro leaders in game-winning goals (Tied-second), power-play assists (fourth), power-play points (fourth) and assists (sixth) ... Notched a point in 39-of-64 contests, which included 10 games with at least two points, and five games with a season-high three points ... Potted a season-high two goals Feb. 14 at Nashville ... Dished out a season-high three assists Feb. 24 at Anaheim ... Netted the overtime-winner and also had two assists Dec. 22 at Ottawa ... Began his Blackhawks and professional career with a point in each of his first 10 games (five goals, five assists), which is the second-longest streak to start a career in NHL history ... Scored his first NHL goal on his first shot, in his first game Oct. 10 against San Jose.

2006-07: Capped his collegiate career by ranking second on the University of North Dakota with 18 goals and 28 assists, and third with 46 points, in 34 games as a sophomore ... Served as the team's assistant captain ... Earned American Hockey Coaches Association (ACHA) First-Team West All-American honors ... Named a second team all-American by InsideCollegeHockey.com, second team all-American by U.S. College Hockey Online, second team All-WCHA and the WCHA Final Five All-Tournament Team ... Tallied 33 points (14 goals, 19 assists) in the team's final 21 games after returning from leading Canada to a Gold Medal at the World Junior Tournament. **2005-06:** Made his collegiate debut, ranking third on UND with 22 goals and fourth with 39 points in 42 contests as a freshman ... Earned the NCAA West Regional Most Outstanding Player award ... Won UND's Tom Hogaug Memorial Scholarship, which is awarded annually to a freshman hockey player who has demonstrated initiative, character and a sense of responsibility ... Led all WCHA rookies in goals (14) during conference play (28 games) ... Tied for national lead in NCAA postseason points per game (2.00 in three games) ... Racked up 21 points (11 goals, 10 assists) in his last 13 games of the season.

International Career: Represented Canada at the 2005 Under-18 World Championship, registering five goals and four assists ... Won a Gold Medal with Team Canada at the 2006 Under-20 World Championship ... Captured two Gold Medals with Team Canada in 2007, first at the Under-20 World Championship (four goals, three assists), and then as the only non-NHL player at the World Championships (two goals, five assists) ... Earned his third-career Gold Medal in 2008, when he captained Team Canada at the World Junior Championships.

Regular Season Record

Playoffs

| Season | Team | League | GP | G | A | PTS | +/- | PIM | Playoffs | | | | | |
|------------|------------------|---------|-----|----|----|-----|-----|-----|----------|---|---|-----|-----|-----|
| | | | | | | | | | GP | G | A | PTS | +/- | PIM |
| 2004-05 | Shat.-St. Mary's | HIGH-MN | 64 | 48 | 62 | 110 | - | 38 | - | - | - | - | - | - |
| 2005-06 | North Dakota | NCAA | 42 | 22 | 17 | 39 | - | 22 | - | - | - | - | - | - |
| 2006-07 | North Dakota | NCAA | 34 | 18 | 28 | 46 | - | 10 | - | - | - | - | - | - |
| | Canada | WJC-A | 6 | 4 | 3 | 7 | - | 12 | - | - | - | - | - | - |
| | Canada | WC-A | 9 | 2 | 5 | 7 | - | 6 | - | - | - | - | - | - |
| 2007-08 | CHICAGO | NHL | 64 | 24 | 30 | 54 | 11 | 44 | - | - | - | - | - | - |
| | Canada | WC-A | 9 | 2 | 3 | 5 | - | 8 | - | - | - | - | - | - |
| 2008-09 | CHICAGO | NHL | 82 | 34 | 35 | 69 | 12 | 51 | - | - | - | - | - | - |
| NHL TOTALS | | | 146 | 58 | 65 | 123 | 23 | 95 | - | - | - | - | - | - |

A Chicago Blackhawks player in a red jersey with the number 33 is shown in action on the ice. He is wearing a black CCM helmet and Bauer hockey gloves. The background is a red textured surface with a large white and black graphic of the number 33.

Position: Left Wing
Shoots: Right
Height: 5-10
Weight: 180
Birthdate: May 13, 1986
Birthplace: Lethbridge, Alberta
Acquired: From BOS 2/3/07

Career Highs


SOG 7 vs. CAR 3/11/09
Goals 2 vs. SJ 11/16/08
Assists 2 Seven Times
Points 3 Twice
PIM 27 vs. PHX 12/7/08

Versus NHL

| | GP | G | A | PTS | PIM |
|------|----|----|----|-----|-----|
| ANA | 4 | 0 | 3 | 3 | 2 |
| ATL | 1 | 0 | 1 | 1 | 0 |
| BOS | 2 | 1 | 0 | 1 | 0 |
| BUF | 1 | 0 | 2 | 2 | 0 |
| CGY | 5 | 2 | 1 | 3 | 0 |
| CAR | 1 | 1 | 0 | 1 | 0 |
| COL | 4 | 0 | 1 | 1 | 4 |
| CBJ | 6 | 2 | 4 | 6 | 4 |
| DAL | 6 | 2 | 3 | 5 | 0 |
| DET | 7 | 2 | 2 | 4 | 2 |
| EDM | 5 | 1 | 1 | 2 | 4 |
| FLA | 1 | 0 | 0 | 0 | 0 |
| LA | 3 | 0 | 0 | 0 | 0 |
| MIN | 5 | 1 | 2 | 3 | 0 |
| MTL | 2 | 1 | 0 | 1 | 0 |
| NSH | 7 | 0 | 1 | 1 | 4 |
| NJ | 2 | 1 | 0 | 1 | 2 |
| NYI | 1 | 1 | 0 | 1 | 2 |
| NYR | 2 | 0 | 1 | 1 | 0 |
| PHI | 1 | 1 | 0 | 1 | 0 |
| PHX | 5 | 3 | 3 | 6 | 29 |
| PIT | 1 | 0 | 0 | 0 | 2 |
| SJ | 4 | 3 | 1 | 4 | 6 |
| STL | 7 | 0 | 2 | 2 | 0 |
| TB | 1 | 0 | 0 | 0 | 0 |
| TOR | 1 | 0 | 1 | 1 | 0 |
| VAN | 5 | 1 | 4 | 5 | 0 |
| WSH | 1 | 1 | 0 | 1 | 0 |
| TOT. | 91 | 24 | 33 | 57 | 61 |

KRIS VERSTEEG

PLAYERS



Draft Position: Boston Bruins' fourth choice (134th overall) in the 2004 NHL Entry Draft.

Career Transactions: Traded to the Blackhawks by Boston with future considerations for Brandon Bochenski on Feb. 3, 2007.

2008-09: Paced NHL rookies with 31 assists, ranked second with 53 points and fourth with 22 goals in the 78 games this season ... Named as a finalist for the Calder Trophy ... Finished fourth on the Blackhawks in points and fifth in goals ... Paced the Blackhawks and tied a franchise record by a rookie with four short-handed goals (Billy Gardner in 1981-82) ... Led the club and tied for third in the NHL with seven short-handed points ... Ranked third on the club with a 15.8 shooting percentage ... Notched 13 multiple-point performances, which includes two with three points ... Tallied two assists and three points on both Nov. 20 at Dallas and Dec. 28 at Minnesota ... Racked up a team season-high 27 penalty minutes on Dec. 7 against Phoenix ... Tallied three game-winning goals, which includes being one of three NHL rookies to post an overtime winner (April 5 at Columbus) ... Registered two three-game goal streaks (Jan. 1 to 6 and March 11 to 17) ... Named to the NHL's YoungStars Game on Jan. 24 at the Bell Centre in Montreal but did not play in the contest due to injury ... Tallied three game-winning goals, which includes being one of three NHL rookies to post an overtime winner (April 5 at Columbus) ... Potted a career high two goals on Nov. 16 against San Jose ... Tallied two season-high five-game point streaks (Oct. 15 to 25 and Nov. 14 to 22) ... Recorded the first-ever goal at Wrigley Field when he dented the net 3:24 into the Winter Classic on Jan. 1 against Detroit before finishing with two points (G, A) ... Missed three games due to injury (Jan. 28, Jan. 29 and April 11) and one due to suspension (Dec. 10) ... Netted his first goal of the season 26 seconds into Chicago's second game of the season on Oct. 11 in Washington.

2009 Playoffs: Led NHL rookies with eight assists and 12 points and ranked second with four goals in 17 contests during his Stanley Cup Playoff debut ... Tied for third on Chicago with eight assists and 12 points ... Paced the club with seven power-play points ... Collected his first career Stanley Cup Playoff points, racking up a goal and two assists in the second period on April 22 at Calgary (Game 4) ... Netted two points (G, A) on April 25 in Game 5 ... Matched a postseason-high with two assists in Chicago's conference quarterfinals series clincher on April 27 in Game 6 ... Paced Chicago with seven points (2G, 5A) during the quarterfinals, all of which were tallied in a four-game streak from April 22 to 30 ... Tied a playoff-best four-game point streak from May 9 to 19, collecting two goals and two assists during that span.

Career: 2007-08: Made his NHL debut, collecting four points (two goals, two assists) and six penalty minutes in 13 games with the Blackhawks ... Notched all four of his points on the road, which includes his first NHL points with a goal and an assist on Jan. 3 at Phoenix ... Appeared in his first NHL game on Nov. 22 at Calgary ... Ranked third on the AHL's Rockford IceHogs with 31 assists, fourth with 49 points and tied for fourth with 18 goals in 56 regular-season games ... Paced Rockford with a career-high 174 penalty minutes ... Led the IceHogs with six postseason goals and ranked second with 11 points in 12 contests ... Posted 13 multiple-point outings during the regular-season with Rockford, which includes a season-high four points on April 5 against the San Antonio Rampage ... Notched a career-best +5 plus/minus rating on April 5 ... Collected points in a season-high nine straight tilts from Nov. 18 to Dec. 15, racking up four markers and seven helpers during that span ... Registered at least one shot in 54 of his 56 games with Rockford, which includes at least one in 44 consecutive matchups from Oct. 20 to March 29. **2006-07:** Split his first full professional season with the AHL's Providence Bruins and Norfolk Admirals, notching 26 goals, 46 assists and 72 points in 70 regular-season contests ... Ranked second among AHL rookies with his 46 helpers and fourth with his 72 points ... Started the season with Providence, racking up 49 points (22 goals, 27 assists) in 43 tilts ... Notched 19 assists and 23 points in 27 contests with Norfolk before accruing two penalty minutes in two playoff outings ... Dished out two assists in his first professional game (Oct. 7), one of 19 times he would collect multiple points ... Notched a season-high three points four times ... Posted 16 points (seven goals, nine assists) in 12 games during November ... Notched points in a season-high eight straight games twice (Jan. 17 to Feb. 2 and March 2 to 17) ... Recorded a season-high +4 plus/minus rating on Feb. 4. **2005-06:** Made his pro debut in 13 regular-season contests with Providence, netting six points (two goals, four assists) ... Posted six penalty minutes in three Calder Cup Playoff contests ... Capped his junior career splitting the WHL season with Kamloops and Red Deer ... Notched 12 points (six goals, six assists) and 24 penalty minutes in 14 tilts with Kamloops ... Notched 36 points (10 goals, 26 assists) and 103 penalty minutes in 57 matchups with Red Deer. **2004-05:** Tied for fourth on Lethbridge (WHL) with a career-best 22 goals and ranked fifth with 52 points in 68 regular-season games ... Tallied season-highs with three assists and four points on Feb. 11 ... Posted one assist and four penalty minutes in five playoff tilts. **2003-04:** Paced Lethbridge with a career-high 33 assists and ranked second with 49 points in 68 contests ... Made his junior debut, racking up 18 points (eight goals,

Regular Season Record

Playoffs

| Season | Team | League | GP | G | A | PTS | +/- | PIM | GP | G | A | PTS | +/- | PIM |
|------------|------------|--------|----|----|----|-----|-----|-----|----|---|---|-----|-----|-----|
| 2002-03 | Lethbridge | WHL | 57 | 8 | 10 | 18 | -11 | 32 | - | - | - | - | - | - |
| 2003-04 | Lethbridge | WHL | 68 | 16 | 33 | 49 | -5 | 85 | - | - | - | - | - | - |
| | Canada | WJ18-A | 7 | 0 | 2 | 2 | - | 4 | - | - | - | - | - | - |
| 2004-05 | Lethbridge | WHL | 68 | 22 | 30 | 52 | 15 | 68 | 5 | 0 | 1 | 1 | - | 4 |
| 2005-06 | Kamloops | WHL | 14 | 6 | 6 | 12 | 3 | 24 | - | - | - | - | - | - |
| | Red Deer | WHL | 57 | 10 | 26 | 36 | -9 | 103 | - | - | - | - | - | - |
| | Providence | AHL | 13 | 2 | 4 | 6 | 3 | 13 | 3 | 0 | 0 | 0 | -2 | 6 |
| 2006-07 | Providence | AHL | 43 | 22 | 27 | 49 | 15 | 19 | - | - | - | - | - | - |
| | Norfolk | AHL | 27 | 4 | 19 | 23 | 0 | 20 | 2 | 0 | 0 | 0 | -1 | 2 |
| 2007-08 | CHICAGO | NHL | 13 | 2 | 2 | 4 | -1 | 6 | - | - | - | - | - | - |
| | Rockford | AHL | 56 | 18 | 31 | 49 | 6 | 174 | 12 | 6 | 5 | 11 | 4 | 6 |
| 2008-09 | CHICAGO | NHL | 78 | 22 | 31 | 53 | 15 | 55 | - | - | - | - | - | - |
| NHL TOTALS | | | | 91 | 24 | 33 | 57 | 14 | 61 | - | - | - | - | - |

CAMPBELL/HOSSA STATISTICS

BRIAN CAMPBELL

Regular Season Record

Playoffs

| Season | Team | League | GP | G | A | PTS | +/ | PIM | GP | G | A | PTS | +/ | PIM |
|------------|-----------|---------|-----|----|-----|-----|-----|-----|----|---|----|-----|----|-----|
| 1994-1995 | Petrolia | OHA-B | 49 | 11 | 27 | 38 | - | 43 | - | - | - | - | - | - |
| 1995-1996 | Ottawa | OHL | 66 | 5 | 22 | 27 | - | 23 | 4 | 0 | 1 | 1 | - | 2 |
| 1996-1997 | Ottawa | OHL | 66 | 7 | 36 | 43 | - | 12 | 24 | 2 | 11 | 13 | - | 8 |
| 1997-1998 | Ottawa | OHL | 66 | 14 | 39 | 53 | 23 | 31 | 13 | 1 | 14 | 15 | - | 0 |
| 1998-1999 | Ottawa | OHL | 62 | 12 | 75 | 87 | 45 | 27 | 9 | 2 | 10 | 12 | - | 6 |
| | Canada | WJC-A | 7 | 1 | 1 | 2 | - | 4 | - | - | - | - | - | - |
| | Ottawa | M-Cup | 5 | 1 | 3 | 4 | - | 2 | - | - | - | - | - | - |
| | Rochester | AHL | - | - | - | - | - | - | 2 | 0 | 0 | 0 | - | 0 |
| 1999-2000 | BUFFALO | NHL | 12 | 1 | 4 | 5 | -2 | 4 | - | - | - | - | - | - |
| | Rochester | AHL | 67 | 2 | 24 | 26 | -4 | 22 | 21 | 0 | 3 | 3 | - | 0 |
| 2000-2001 | BUFFALO | NHL | 8 | 0 | 0 | 0 | -2 | 2 | - | - | - | - | - | - |
| | Rochester | AHL | 65 | 7 | 25 | 32 | 6 | 24 | 4 | 0 | 1 | 1 | - | 0 |
| 2001-2002 | BUFFALO | NHL | 29 | 3 | 3 | 6 | 0 | 12 | - | - | - | - | - | - |
| | Rochester | AHL | 45 | 2 | 35 | 37 | 9 | 13 | - | - | - | - | - | - |
| 2002-2003 | BUFFALO | NHL | 65 | 2 | 17 | 19 | -8 | 20 | - | - | - | - | - | - |
| 2003-2004 | BUFFALO | NHL | 53 | 3 | 8 | 11 | -8 | 12 | - | - | - | - | - | - |
| 2004-2005 | Jokerit | Finland | 44 | 12 | 13 | 25 | - | 12 | 12 | 3 | 4 | 7 | - | 6 |
| 2005-2006 | BUFFALO | NHL | 79 | 12 | 32 | 44 | -14 | 16 | 18 | 0 | 6 | 6 | -5 | 12 |
| 2006-2007 | BUFFALO | NHL | 82 | 6 | 42 | 48 | 28 | 35 | 16 | 3 | 4 | 7 | 0 | 14 |
| 2007-2008 | BUFFALO | NHL | 63 | 5 | 38 | 43 | -1 | 12 | - | - | - | - | - | - |
| | SAN JOSE | NHL | 20 | 3 | 16 | 19 | 9 | 8 | 13 | 1 | 6 | 7 | 3 | 4 |
| 2008-2009 | CHICAGO | NHL | 82 | 7 | 45 | 52 | 5 | 22 | - | - | - | - | - | - |
| NHL TOTALS | | | 493 | 42 | 205 | 247 | 7 | 143 | 47 | 4 | 16 | 20 | -2 | 30 |

MARIAN HOSSA

Regular Season Record

Playoffs

| Season | Team | League | GP | G | A | PTS | +/ | PIM | GP | G | A | PTS | +/ | PIM |
|------------|---------------|----------|-----|-----|-----|-----|-----|-----|----|----|----|-----|----|-----|
| 1997-98 | Portland | WHL | 53 | 45 | 40 | 85 | 41 | 50 | 16 | 13 | 6 | 19 | - | 6 |
| | OTTAWA | NHL | 7 | 0 | 1 | 1 | -1 | 0 | - | - | - | - | - | - |
| | Slovakia | WJC-A | 6 | 4 | 4 | 8 | - | 12 | - | - | - | - | - | - |
| | Portland | M-CUP | 4 | 5 | 4 | 9 | - | 4 | - | - | - | - | - | - |
| 1998-99 | OTTAWA | NHL | 60 | 15 | 15 | 30 | 18 | 37 | 4 | 0 | 2 | 2 | 1 | 4 |
| | Slovakia | WC-A | 6 | 5 | 2 | 7 | - | 8 | - | - | - | - | - | - |
| 1999-00 | OTTAWA | NHL | 78 | 29 | 27 | 56 | 5 | 32 | 6 | 0 | 0 | 0 | -8 | 2 |
| 2000-01 | OTTAWA | NHL | 81 | 32 | 43 | 75 | 19 | 44 | 4 | 1 | 1 | 2 | 1 | 4 |
| | Slovakia | WC-A | 6 | 1 | 2 | 3 | - | 2 | - | - | - | - | - | - |
| 2001-02 | OTTAWA | NHL | 80 | 31 | 35 | 66 | 11 | 50 | 12 | 4 | 6 | 10 | 2 | 2 |
| | Dukla Trencin | SLOVAKIA | 8 | 3 | 4 | 7 | - | 16 | - | - | - | - | - | - |
| | Slovakia | OLYMPICS | 2 | 4 | 2 | 6 | - | 0 | - | - | - | - | - | - |
| 2002-03 | OTTAWA | NHL | 80 | 45 | 35 | 80 | 8 | 34 | 18 | 5 | 11 | 16 | -1 | 6 |
| 2003-04 | OTTAWA | NHL | 81 | 36 | 46 | 82 | 4 | 46 | 7 | 3 | 1 | 4 | 2 | 0 |
| | Slovakia | WC-A | 9 | 2 | 5 | 7 | - | 2 | - | - | - | - | - | - |
| 2004-05 | Slovakia | W-CUP | 4 | 1 | 0 | 1 | -2 | 2 | - | - | - | - | - | - |
| | Dukla Trencin | SLOVAKIA | 25 | 22 | 20 | 42 | - | 38 | 5 | 4 | 5 | 9 | - | 14 |
| | Mora IK | SWEDEN | 24 | 18 | 14 | 32 | - | 22 | - | - | - | - | - | - |
| | Slovakia | WC-A | 7 | 4 | 3 | 7 | - | 6 | - | - | - | - | - | - |
| 2005-06 | ATLANTA | NHL | 80 | 39 | 53 | 92 | 17 | 67 | - | - | - | - | - | - |
| | Slovakia | OLYMPICS | 6 | 5 | 5 | 10 | - | 4 | - | - | - | - | - | - |
| | Slovakia | WC-A | 5 | 1 | 6 | 7 | - | 0 | - | - | - | - | - | - |
| 2006-07 | ATLANTA | NHL | 82 | 43 | 57 | 100 | 18 | 49 | 4 | 0 | 1 | 1 | -6 | 6 |
| | Slovakia | WC-A | 6 | 2 | 4 | 6 | - | 6 | - | - | - | - | - | - |
| 2007-08 | ATLANTA | NHL | 60 | 26 | 30 | 56 | -14 | 30 | - | - | - | - | - | - |
| | PITTSBURGH | NHL | 12 | 3 | 7 | 10 | 0 | 6 | 20 | 12 | 14 | 26 | 8 | 12 |
| 2008-09 | DETROIT | NHL | 74 | 40 | 31 | 71 | 27 | 63 | 23 | 6 | 9 | 15 | 5 | 10 |
| NHL TOTALS | | | 775 | 339 | 380 | 719 | 112 | 458 | 98 | 31 | 45 | 76 | 4 | 46 |

GATE
3 1/2

HUET STATISTICS

CRISTOBAL HUET

Regular Season Record

| Season | Team | League | GP | MINS | AVG | W-L | T/OL | EN | SO | GA | SA | SV% | A | PIM |
|------------|-------------|----------|-----|-------|------|--------|------|----|----|-----|------|------|---|-----|
| 1997-1998 | France | Olympics | 2 | 120 | 2.50 | 1-1 | 0 | - | 0 | 5 | - | - | - | - |
| 1998-1999 | Lugano | Swiss | 21 | 1275 | 2.73 | - | - | - | 1 | 58 | - | - | - | - |
| 1999-2000 | Lugano | Swiss | 31 | 1886 | 1.59 | - | - | - | 8 | 50 | - | - | - | - |
| 2000-2001 | Lugano | Swiss | 39 | 2365 | 1.95 | - | - | - | 6 | 77 | - | - | - | - |
| 2001-2002 | Lugano | Swiss | 39 | 2313 | 2.78 | - | - | - | 4 | 107 | - | - | - | - |
| 2001-2002 | France | Olympics | 3 | 179 | 3.36 | 0-2 | 1 | - | 0 | 10 | - | - | - | - |
| 2002-2003 | LOS ANGELES | NHL | 12 | 541 | 2.33 | 4-4 | 1 | - | 1 | 21 | 241 | .913 | - | - |
| 2002-2003 | Manchester | AHL | 30 | 1784 | 2.29 | 16-8 | 5 | - | 1 | 68 | 868 | .922 | - | - |
| 2003-2004 | LOS ANGELES | NHL | 41 | 2199 | 2.43 | 10-16 | 10 | - | 3 | 89 | 961 | .907 | - | - |
| 2004-2005 | Mannheim | Germany | 36 | 2001 | 2.79 | - | - | - | 1 | 93 | - | - | - | - |
| 2005-2006 | MONTREAL | NHL | 36 | 2102 | 2.20 | 18-11 | 4 | - | 7 | 77 | 1085 | .929 | - | - |
| 2005-2006 | Hamilton | AHL | 4 | 237 | 3.79 | 0-4 | - | - | 0 | 15 | 109 | .862 | - | - |
| 2006-2007 | MONTREAL | NHL | 42 | 2286 | 2.81 | 19-16 | 3 | - | 2 | 107 | 1280 | .916 | - | - |
| 2007-2008 | MONTREAL | NHL | 39 | 2277 | 2.55 | 21-12 | 6 | - | 2 | 97 | 1150 | .916 | - | - |
| 2007-2008 | WASHINGTON | NHL | 13 | 771 | 1.63 | 11-2 | 0 | - | 2 | 21 | 329 | .936 | - | - |
| 2008-2009 | CHICAGO | NHL | 41 | 2350 | 2.53 | 20-15 | 4 | - | 3 | 99 | 1087 | .909 | - | - |
| NHL TOTALS | | | 224 | 12529 | 2.45 | 103-76 | 28 | - | 20 | 511 | 6133 | .917 | - | - |

Postseason Record

| Season | Team | League | GP | MINS | AVG | W-L | T/OL | EN | SO | GA | SA | SV% | A | PIM |
|------------|------------|---------|----|------|------|-----|------|----|----|----|-----|------|---|-----|
| 1998-1999 | Lugano | Swiss | 10 | 628 | 1.72 | - | - | - | 1 | 18 | - | - | - | - |
| 1999-2000 | Lugano | Swiss | 13 | 783 | 2.22 | - | - | - | 0 | 29 | - | - | - | - |
| 2000-2001 | Lugano | Swiss | 18 | 1141 | 2.05 | - | - | - | 2 | 39 | - | - | - | - |
| 2001-2002 | Lugano | Swiss | 1 | 60 | 3.00 | 0-1 | - | - | 0 | 3 | - | - | - | - |
| 2002-2003 | Manchester | AHL | 1 | 30 | 8.08 | 0-1 | - | - | 0 | 4 | 18 | .778 | - | - |
| 2004-2005 | Mannheim | Germany | 14 | 850 | 2.82 | - | - | - | 2 | 40 | - | - | - | - |
| 2005-2006 | MONTREAL | NHL | 6 | 385 | 2.33 | 2-4 | - | - | 0 | 15 | 212 | .929 | - | - |
| 2007-2008 | WASHINGTON | NHL | 7 | 451 | 2.93 | 3-4 | - | - | 0 | 22 | 242 | .909 | - | - |
| 2008-2009 | CHICAGO | NHL | | | | | | | | | | | | |
| NHL TOTALS | | | 13 | 836 | 2.65 | 5-8 | - | - | 0 | 37 | 454 | .918 | - | - |



CRISTOBAL HUET

PLAYERS

MADDEN/SHARP STATISTICS

JOHN MADDEN

Regular Season Record

Playoffs

| Season | Team | League | GP | G | A | PTS | +/- | PIM | GP | G | A | PTS | +/- | PIM |
|------------|---------------|---------|-----|-----|-----|-----|-----|-----|-----|----|----|-----|-----|-----|
| 1989-90 | Alliston | OHA-C | 31 | 24 | 25 | 49 | - | 26 | - | - | - | - | - | - |
| 1990-91 | Alliston | OHA-C | 14 | 15 | 21 | 36 | - | 10 | - | - | - | - | - | - |
| 1991-92 | Barrie | OHA-B | 42 | 50 | 54 | 104 | - | 46 | 13 | 10 | 9 | 19 | - | 14 |
| 1992-93 | Barrie | COJHL | 43 | 49 | 75 | 124 | - | 62 | - | - | - | - | - | - |
| 1993-94 | Michigan | CCHA | 36 | 6 | 11 | 17 | - | 14 | - | - | - | - | - | - |
| 1994-95 | Michigan | CCHA | 39 | 21 | 22 | 43 | - | 8 | - | - | - | - | - | - |
| 1995-96 | Michigan | CCHA | 43 | 27 | 30 | 57 | - | 45 | - | - | - | - | - | - |
| 1996-97 | Michigan | CCHA | 42 | 26 | 37 | 63 | - | 56 | - | - | - | - | - | - |
| 1997-98 | Albany | AHL | 74 | 20 | 36 | 56 | 35 | 40 | 13 | 3 | 13 | 16 | - | 14 |
| 1998-99 | NEW JERSEY | NHL | 4 | 0 | 1 | 1 | -2 | 0 | - | - | - | - | - | - |
| | Albany | AHL | 75 | 38 | 60 | 98 | 24 | 44 | 5 | 2 | 2 | 4 | - | 6 |
| 1999-00 | NEW JERSEY | NHL | 74 | 16 | 9 | 25 | 7 | 6 | 20 | 3 | 4 | 7 | 4 | 0 |
| 2000-01 | NEW JERSEY | NHL | 80 | 23 | 15 | 38 | 24 | 12 | 25 | 4 | 3 | 7 | 2 | 6 |
| 2001-02 | NEW JERSEY | NHL | 82 | 15 | 8 | 23 | 6 | 25 | 6 | 0 | 0 | 0 | -1 | 0 |
| 2002-03 | NEW JERSEY | NHL | 80 | 19 | 22 | 41 | 13 | 26 | 24 | 6 | 10 | 16 | 10 | 2 |
| 2003-04 | NEW JERSEY | NHL | 80 | 12 | 23 | 35 | 7 | 22 | 5 | 0 | 0 | 0 | 0 | 0 |
| 2004-05 | HIFK Helsinki | FINLAND | 3 | 0 | 0 | 0 | - | 0 | - | - | - | - | - | - |
| 2005-06 | NEW JERSEY | NHL | 82 | 16 | 20 | 36 | -7 | 36 | 9 | 4 | 1 | 5 | 2 | 8 |
| 2006-07 | NEW JERSEY | NHL | 74 | 12 | 20 | 32 | -7 | 14 | 11 | 1 | 1 | 2 | -6 | 2 |
| 2007-08 | NEW JERSEY | NHL | 80 | 20 | 23 | 43 | 1 | 26 | 5 | 2 | 1 | 3 | -5 | 2 |
| 2008-09 | NEW JERSEY | NHL | 76 | 7 | 16 | 23 | -7 | 26 | 7 | 0 | 1 | 1 | -3 | 4 |
| NHL TOTALS | | | 712 | 140 | 157 | 297 | 35 | 193 | 112 | 20 | 21 | 41 | 3 | 24 |

PATRICK SHARP

Regular Season Record

Playoffs

| Season | Team | League | GP | G | A | PTS | +/- | PIM | GP | G | A | PTS | +/- | PIM |
|------------|--------------|--------|-----|-----|----|-----|-----|-----|----|---|----|-----|-----|-----|
| 1998-99 | Thunder Bay | USHL | 55 | 19 | 24 | 43 | - | 48 | 3 | 1 | 1 | 2 | - | 0 |
| 1999-00 | Thunder Bay | USHL | 56 | 20 | 35 | 55 | - | 41 | - | - | - | - | - | - |
| 2000-01 | Vermont | ECAC | 34 | 12 | 15 | 27 | - | 36 | - | - | - | - | - | - |
| 2001-02 | Vermont | ECAC | 31 | 13 | 13 | 26 | - | 50 | - | - | - | - | - | - |
| 2002-03 | PHILADELPHIA | NHL | 3 | 0 | 0 | 0 | 0 | 2 | - | - | - | - | - | - |
| | Philadelphia | AHL | 53 | 14 | 19 | 33 | -5 | 39 | - | - | - | - | - | - |
| 2003-04 | PHILADELPHIA | NHL | 41 | 5 | 2 | 7 | -3 | 55 | 12 | 1 | 0 | 1 | -2 | 2 |
| | Philadelphia | AHL | 35 | 15 | 14 | 29 | 5 | 45 | 1 | 2 | 0 | 2 | 0 | 0 |
| 2004-05 | Philadelphia | AHL | 75 | 23 | 29 | 52 | 3 | 80 | 21 | 8 | 13 | 21 | 9 | 20 |
| 2005-06 | PHILADELPHIA | NHL | 22 | 5 | 3 | 8 | 4 | 10 | - | - | - | - | - | - |
| | CHICAGO | NHL | 50 | 9 | 14 | 23 | 1 | 36 | - | - | - | - | - | - |
| 2006-07 | CHICAGO | NHL | 80 | 20 | 15 | 35 | -15 | 74 | - | - | - | - | - | - |
| 2007-08 | CHICAGO | NHL | 80 | 36 | 26 | 62 | 23 | 55 | - | - | - | - | - | - |
| | Canada | WC-A | 9 | 3 | 0 | 3 | - | 4 | - | - | - | - | - | - |
| 2008-09 | CHICAGO | NHL | 61 | 26 | 18 | 44 | 6 | 41 | - | - | - | - | - | - |
| NHL TOTALS | | | 337 | 101 | 78 | 179 | 16 | 273 | 12 | 1 | 0 | 1 | -2 | 2 |

GATE
3 1/2

SOPEL STATISTICS

BRENT SOPEL

Regular Season Record

Playoffs

| Season | Team | League | GP | G | A | PTS | + | - | PIM | GP | G | A | PTS | + | - | PIM |
|-------------------|-----------------|--------|------------|-----------|------------|------------|-----------|------------|-----|-----------|----------|----------|-----------|-----------|-----------|-----|
| 1992-1993 | Sask. Legion | SMHL | 36 | 7 | 17 | 24 | - | - | 95 | - | - | - | - | - | - | - |
| 1993-1994 | Sask. Blazers S | MHL | 34 | 9 | 30 | 39 | - | - | 180 | - | - | - | - | - | - | - |
| 1993-1994 | Saskatoon | WHL | 11 | 2 | 2 | 4 | - | - | 2 | - | - | - | - | - | - | - |
| 1994-1995 | Saskatoon | WHL | 22 | 1 | 10 | 11 | - | - | 31 | - | - | - | - | - | - | - |
| 1994-1995 | Swift Current | WHL | 41 | 4 | 19 | 23 | - | - | 50 | 3 | 0 | 3 | 3 | - | - | 0 |
| 1995-1996 | Swift Current | WHL | 71 | 13 | 48 | 61 | - | - | 87 | 6 | 1 | 2 | 3 | - | - | 4 |
| 1995-1996 | Syracuse | AHL | 1 | 0 | 0 | 0 | - | - | 0 | - | - | - | - | - | - | - |
| 1996-1997 | Swift Current | WHL | 62 | 15 | 41 | 56 | - | - | 109 | 10 | 5 | 11 | 16 | - | - | 32 |
| 1996-1997 | Syracuse | AHL | 2 | 0 | 0 | 0 | - | - | 0 | 3 | 0 | 0 | 0 | - | - | 0 |
| 1997-1998 | Syracuse | AHL | 76 | 10 | 33 | 43 | -4 | - | 70 | 5 | 0 | 7 | 7 | - | - | 12 |
| 1998-1999 | VANCOUVER | NHL | 5 | 1 | 0 | 1 | -1 | - | 4 | - | - | - | - | - | - | - |
| 1998-1999 | Syracuse | AHL | 53 | 10 | 21 | 31 | -33 | - | 59 | - | - | - | - | - | - | - |
| 1999-2000 | VANCOUVER | NHL | 18 | 2 | 4 | 6 | 9 | - | 12 | - | - | - | - | - | - | - |
| 1999-2000 | Syracuse | AHL | 50 | 6 | 25 | 31 | 11 | - | 67 | 4 | 0 | 2 | 2 | - | - | 8 |
| 2000-2001 | VANCOUVER | NHL | 52 | 4 | 10 | 14 | 4 | - | 10 | 4 | 0 | 0 | 0 | -1 | - | 2 |
| 2000-2001 | Kansas City | IHL | 4 | 0 | 1 | 1 | 0 | - | 0 | - | - | - | - | - | - | - |
| 2001-2002 | VANCOUVER | NHL | 66 | 8 | 17 | 25 | 21 | - | 44 | 6 | 0 | 2 | 2 | -1 | - | 2 |
| 2002-2003 | VANCOUVER | NHL | 81 | 7 | 30 | 37 | -15 | - | 23 | 14 | 2 | 6 | 8 | -2 | - | 4 |
| 2003-2004 | VANCOUVER | NHL | 80 | 10 | 32 | 42 | 11 | - | 36 | 7 | 0 | 1 | 1 | -4 | - | 0 |
| 2005-2006 | NY ISLANDERS | NHL | 57 | 2 | 25 | 27 | -9 | - | 64 | - | - | - | - | - | - | - |
| 2005-2006 | LOS ANGELES | NHL | 11 | 0 | 1 | 1 | -4 | - | 6 | - | - | - | - | - | - | - |
| 2006-2007 | LOS ANGELES | NHL | 44 | 4 | 19 | 23 | 2 | - | 14 | - | - | - | - | - | - | - |
| 2006-2007 | VANCOUVER | NHL | 20 | 1 | 4 | 5 | 0 | - | 10 | 11 | 0 | 0 | 0 | 1 | - | 2 |
| 2007-2008 | CHICAGO | NHL | 58 | 1 | 19 | 20 | 9 | - | 28 | - | - | - | - | - | - | - |
| 2008-2009 | CHICAGO | NHL | 23 | 1 | 1 | 2 | -4 | - | 8 | - | - | - | - | - | - | - |
| NHL TOTALS | | | 515 | 41 | 162 | 203 | 23 | 259 | | 42 | 2 | 9 | 11 | -7 | 10 | |

PLAYERS



PATRICK SHARP

GAME-BY-GAME STATISTICS

25 CAM BARKER

| OPP | DATE | TOI | G | A | TP | +/- | PIM | SOG |
|--------------------------------|-------|--------------|----------|-----------|-----------|-----------|-----------|------------|
| @NYP | 10/10 | | | | | | | |
| @WSH | 10/11 | | | | | | | |
| NSH | 10/13 | | | | | | | |
| PHX | 10/15 | | | | | | | |
| @STL | 10/18 | | | | | | | |
| VAN | 10/19 | | | | | | | |
| EDM | 10/22 | | | | | | | |
| DET | 10/25 | | | | | | | |
| @MIN | 10/27 | 13:35 | 0 | 0 | 0 | 0 | 2 | 1 |
| DAL | 10/31 | 17:46 | 1 | 1 | 2 | 1 | 2 | 5 |
| @CBJ | 11/1 | 20:45 | 0 | 0 | 0 | 0 | 0 | 0 |
| COL | 11/3 | 19:37 | 1 | 0 | 1 | -1 | 0 | 3 |
| CGY | 11/9 | 20:28 | 0 | 2 | 2 | 0 | 0 | 1 |
| BOS | 11/12 | 25:40 | 0 | 1 | 1 | 0 | 2 | 0 |
| STL | 11/14 | 18:32 | 0 | 0 | 0 | 0 | 5 | 3 |
| SJ | 11/16 | 22:18 | 1 | 2 | 3 | 0 | 2 | 3 |
| @PHX | 11/18 | 26:11 | 0 | 0 | 0 | 0 | 0 | 1 |
| @DAL | 11/20 | 24:15 | 0 | 0 | 0 | -1 | 0 | 0 |
| @TOR | 11/22 | 20:30 | 0 | 0 | 0 | -1 | 0 | 1 |
| SJ | 11/26 | 22:45 | 0 | 1 | 1 | 0 | 0 | 2 |
| @ANA | 11/28 | 19:14 | 0 | 0 | 0 | -1 | 0 | 0 |
| @LAK | 11/29 | 18:03 | 0 | 0 | 0 | -1 | 0 | 1 |
| ANA | 12/3 | 21:13 | 0 | 0 | 0 | -1 | 0 | 2 |
| @DET | 12/6 | 22:29 | 0 | 2 | 2 | 0 | 0 | 0 |
| PHX | 12/7 | 17:59 | 0 | 0 | 0 | 0 | 0 | 1 |
| OTT | 12/10 | 16:20 | 0 | 0 | 0 | 0 | 0 | 0 |
| @COL | 12/12 | 18:33 | 0 | 0 | 0 | 0 | 2 | 2 |
| CBJ | 12/14 | 19:25 | 0 | 1 | 1 | -1 | 0 | 1 |
| @EDM | 12/16 | 15:53 | 0 | 2 | 2 | 1 | 0 | 2 |
| @CGY | 12/19 | 14:31 | 0 | 1 | 1 | -1 | 0 | 0 |
| @VAN | 12/20 | 13:12 | 0 | 1 | 1 | 1 | 0 | 0 |
| PHI | 12/26 | | | | | | | |
| DID NOT PLAY - INJURY | | | | | | | | |
| @MIN | 12/28 | 16:55 | 0 | 0 | 0 | 1 | 0 | 0 |
| @DET | 12/30 | | | | | | | |
| DID NOT PLAY - HEALTHY SCRATCH | | | | | | | | |
| DET | 1/1 | 11:58 | 0 | 0 | 0 | 0 | 0 | 1 |
| CGY | 1/4 | | | | | | | |
| DID NOT PLAY - HEALTHY SCRATCH | | | | | | | | |
| @PHX | 1/6 | | | | | | | |
| @COL | 1/8 | | | | | | | |
| DID NOT PLAY - HEALTHY SCRATCH | | | | | | | | |
| @NSH | 1/10 | 12:46 | 0 | 0 | 0 | 0 | 0 | 2 |
| NSH | 1/11 | 13:49 | 0 | 0 | 0 | 0 | 2 | 0 |
| BUF | 1/14 | 15:35 | 0 | 0 | 0 | 0 | 0 | 1 |
| NYP | 1/16 | 17:26 | 0 | 1 | 1 | 0 | 17 | 1 |
| @STL | 1/17 | 20:59 | 0 | 1 | 1 | 1 | 0 | 0 |
| MIN | 1/19 | 19:50 | 0 | 0 | 0 | -1 | 0 | 3 |
| STL | 1/21 | 16:30 | 0 | 0 | 0 | -1 | 5 | 0 |
| @ANA | 1/28 | 17:39 | 0 | 0 | 0 | 0 | 0 | 0 |
| @LAK | 1/29 | 17:56 | 0 | 0 | 0 | 0 | 0 | 2 |
| @SJ | 1/31 | 16:11 | 0 | 1 | 1 | -1 | 2 | 0 |
| @EDM | 2/3 | 16:38 | 1 | 0 | 1 | 0 | 0 | 3 |
| @CGY | 2/5 | 15:44 | 0 | 0 | 0 | -1 | 0 | 0 |
| @VAN | 2/7 | 17:03 | 0 | 2 | 2 | 2 | 0 | 1 |
| @ATL | 2/11 | 17:04 | 0 | 2 | 2 | 0 | 0 | 1 |
| @STL | 2/13 | 19:53 | 0 | 0 | 0 | 0 | 0 | 2 |
| DAL | 2/14 | 18:49 | 0 | 0 | 0 | 1 | 0 | 2 |
| @TB | 2/17 | 21:50 | 0 | 1 | 1 | 0 | 0 | 4 |
| @FLA | 2/19 | 17:55 | 0 | 0 | 0 | 2 | 2 | 2 |
| @DAL | 2/21 | 16:46 | 0 | 1 | 1 | 1 | 4 | 1 |
| MIN | 2/22 | 11:34 | 0 | 0 | 0 | 0 | 0 | 1 |
| @NSH | 2/24 | 19:05 | 0 | 0 | 0 | 0 | 0 | 1 |
| PIT | 2/27 | 22:26 | 0 | 3 | 3 | -1 | 2 | 5 |
| LAK | 3/1 | 20:14 | 0 | 0 | 0 | -1 | 0 | 1 |
| ANA | 3/3 | 17:09 | 0 | 0 | 0 | -1 | 0 | 1 |
| @BOS | 3/7 | 17:44 | 0 | 1 | 1 | 0 | 0 | 2 |
| COL | 3/8 | 22:48 | 0 | 1 | 1 | -2 | 0 | 1 |
| CAR | 3/11 | 20:22 | 0 | 1 | 1 | 0 | 0 | 2 |
| CBJ | 3/13 | 19:17 | 0 | 1 | 1 | 0 | 2 | 2 |
| NYI | 3/15 | 19:40 | 0 | 1 | 1 | 0 | 2 | 5 |
| @NJ | 3/17 | 17:18 | 1 | 0 | 1 | -1 | 0 | 1 |
| @CBJ | 3/18 | 7:40 | 0 | 1 | 1 | -1 | 0 | 1 |
| EDM | 3/20 | 21:29 | 1 | 0 | 1 | 1 | 0 | 4 |
| LAK | 3/22 | | | | | | | |
| DID NOT PLAY - INJURY | | | | | | | | |
| SJ | 3/25 | 14:13 | 0 | 2 | 2 | 2 | 0 | 1 |
| NJ | 3/27 | 21:19 | 0 | 0 | 0 | -1 | 0 | 3 |
| VAN | 3/29 | 17:20 | 0 | 0 | 0 | 0 | 10 | 1 |
| @MTL | 3/31 | 20:04 | 0 | 0 | 0 | -1 | 0 | 1 |
| STL | 4/1 | 21:33 | 0 | 0 | 0 | 0 | 0 | 4 |
| NSH | 4/3 | 18:40 | 0 | 0 | 0 | 1 | 0 | 1 |
| @CBJ | 4/5 | 22:52 | 0 | 0 | 0 | 0 | 0 | 0 |
| @NSH | 4/7 | 15:46 | 0 | 0 | 0 | 2 | 2 | 0 |
| CBJ | 4/8 | 19:06 | 0 | 0 | 0 | -1 | 0 | 3 |
| @DET | 4/11 | 17:48 | 0 | 0 | 0 | -1 | 0 | 4 |
| DET | 4/12 | 13:26 | 0 | 0 | 0 | 0 | 0 | 1 |
| TOTALS | | 18:20 | 6 | 34 | 40 | -6 | 65 | 101 |

36 DAVE BOLLAND

| OPP | DATE | TOI | G | A | TP | +/- | PIM | SOG |
|-----------------------|-------|--------------|-----------|-----------|-----------|-----------|-----------|------------|
| @NYP | 10/10 | 15:23 | 0 | 0 | 0 | 0 | 0 | 0 |
| @WSH | 10/11 | 18:16 | 0 | 1 | 1 | 0 | 0 | 1 |
| NSH | 10/13 | 15:46 | 0 | 0 | 0 | 0 | 0 | 0 |
| PHX | 10/15 | 12:42 | 0 | 1 | 1 | 2 | 0 | 3 |
| @STL | 10/18 | 14:56 | 0 | 0 | 0 | 0 | 0 | 1 |
| VAN | 10/19 | 17:31 | 0 | 0 | 0 | -1 | 2 | 1 |
| EDM | 10/22 | 15:37 | 0 | 1 | 1 | 1 | 0 | 2 |
| DET | 10/25 | 19:10 | 0 | 0 | 0 | 1 | 0 | 2 |
| @MIN | 10/27 | 13:12 | 0 | 0 | 0 | 0 | 0 | 2 |
| DAL | 10/31 | 14:44 | 0 | 1 | 1 | 0 | 0 | 0 |
| @CBJ | 11/1 | 17:30 | 0 | 0 | 0 | -1 | 0 | 1 |
| COL | 11/3 | 15:34 | 0 | 2 | 2 | 1 | 0 | 1 |
| CGY | 11/9 | 16:23 | 0 | 0 | 0 | 0 | 0 | 1 |
| BOS | 11/12 | 13:58 | 0 | 0 | 0 | 0 | 2 | 2 |
| STL | 11/14 | 18:08 | 2 | 1 | 3 | 3 | 2 | 2 |
| SJ | 11/16 | 17:21 | 0 | 0 | 0 | -1 | 2 | 1 |
| @PHX | 11/18 | 19:02 | 0 | 0 | 0 | 0 | 0 | 0 |
| @DAL | 11/20 | 15:22 | 0 | 1 | 1 | 0 | 0 | 0 |
| @TOR | 11/22 | 14:40 | 1 | 1 | 2 | 1 | 0 | 3 |
| SJ | 11/26 | 15:58 | 0 | 0 | 0 | -2 | 0 | 0 |
| @ANA | 11/28 | 16:57 | 0 | 0 | 0 | 0 | 0 | 3 |
| @LAK | 11/29 | 14:07 | 0 | 0 | 0 | -2 | 2 | 0 |
| ANA | 12/3 | 18:24 | 1 | 0 | 1 | 1 | 2 | 2 |
| @DET | 12/6 | 12:51 | 0 | 1 | 1 | -1 | 0 | 0 |
| PHX | 12/7 | 10:35 | 1 | 1 | 2 | 2 | 0 | 1 |
| OTT | 12/10 | 15:06 | 0 | 0 | 0 | 0 | 0 | 1 |
| @COL | 12/12 | 15:06 | 0 | 1 | 1 | 1 | 0 | 2 |
| CBJ | 12/14 | 16:19 | 0 | 0 | 0 | 2 | 0 | 0 |
| @EDM | 12/16 | 15:09 | 0 | 1 | 1 | 1 | 0 | 2 |
| @CGY | 12/19 | 15:01 | 1 | 0 | 1 | 1 | 2 | 2 |
| @VAN | 12/20 | 15:29 | 0 | 0 | 0 | -1 | 4 | 3 |
| PHI | 12/26 | 15:14 | 1 | 1 | 2 | 1 | 0 | 4 |
| @MIN | 12/28 | 13:26 | 0 | 0 | 0 | 0 | 0 | 1 |
| @DET | 12/30 | 13:46 | 0 | 0 | 0 | -1 | 0 | 1 |
| DET | 1/1 | 14:33 | 0 | 0 | 0 | 0 | 0 | 2 |
| CGY | 1/4 | 17:07 | 0 | 0 | 0 | 2 | 0 | 2 |
| @PHX | 1/6 | 17:55 | 0 | 2 | 2 | 2 | 0 | 1 |
| @COL | 1/8 | 19:01 | 0 | 0 | 0 | -1 | 0 | 2 |
| @NSH | 1/10 | 16:51 | 0 | 0 | 0 | 0 | 0 | 1 |
| NSH | 1/11 | 15:28 | 1 | 0 | 1 | 2 | 0 | 2 |
| BUF | 1/14 | 18:54 | 0 | 0 | 0 | 1 | 0 | 0 |
| NYP | 1/16 | 17:04 | 0 | 0 | 0 | 0 | 0 | 1 |
| @STL | 1/17 | 16:25 | 0 | 1 | 1 | 1 | 0 | 0 |
| MIN | 1/19 | 13:48 | 0 | 0 | 0 | -1 | 0 | 0 |
| STL | 1/21 | 21:25 | 0 | 0 | 0 | 0 | 0 | 1 |
| @ANA | 1/28 | 20:34 | 0 | 1 | 1 | -1 | 0 | 1 |
| @LAK | 1/29 | 16:50 | 1 | 0 | 1 | -1 | 0 | 1 |
| @SJ | 1/31 | 16:22 | 0 | 1 | 1 | 2 | 0 | 1 |
| @EDM | 2/3 | 16:00 | 1 | 1 | 2 | 1 | 0 | 1 |
| @CGY | 2/5 | 16:32 | 1 | 1 | 2 | 2 | 2 | 2 |
| @VAN | 2/7 | 16:11 | 0 | 0 | 0 | -1 | 0 | 0 |
| @ATL | 2/11 | 17:47 | 1 | 0 | 1 | 1 | 0 | 2 |
| @STL | 2/13 | 16:43 | 0 | 0 | 0 | 0 | 0 | 1 |
| DAL | 2/14 | 13:49 | 0 | 1 | 1 | 1 | 0 | 1 |
| @TB | 2/17 | 17:27 | 1 | 0 | 1 | 1 | 0 | 3 |
| @FLA | 2/19 | 14:43 | 0 | 0 | 0 | 1 | 2 | 0 |
| @DAL | 2/21 | 14:18 | 0 | 0 | 0 | 0 | 10 | 1 |
| MIN | 2/22 | 18:10 | 0 | 0 | 0 | 0 | 0 | 5 |
| @NSH | 2/24 | 17:59 | 0 | 1 | 1 | 0 | 0 | 3 |
| PIT | 2/27 | 18:05 | 1 | 0 | 1 | 0 | 2 | 5 |
| LAK | 3/1 | 16:33 | 1 | 0 | 1 | 1 | 2 | 1 |
| ANA | 3/3 | 18:55 | 0 | 1 | 1 | 1 | 0 | 1 |
| @BOS | 3/7 | 18:10 | 0 | 0 | 0 | -2 | 2 | 1 |
| COL | 3/8 | 18:32 | 0 | 0 | 0 | -1 | 0 | 2 |
| CAR | 3/11 | 21:26 | 0 | 0 | 0 | 1 | 0 | 1 |
| CBJ | 3/13 | 16:20 | 0 | 0 | 0 | -2 | 2 | 0 |
| NYI | 3/15 | 18:11 | 0 | 0 | 0 | 0 | 0 | 1 |
| @NJ | 3/17 | 17:06 | 0 | 0 | 0 | 0 | 0 | 0 |
| @CBJ | 3/18 | 21:31 | 1 | 0 | 1 | 1 | 0 | 2 |
| EDM | 3/20 | 21:25 | 1 | 1 | 2 | 1 | 0 | 3 |
| LAK | 3/22 | 17:49 | 0 | 0 | 0 | 1 | 2 | 1 |
| SJ | 3/25 | 18:50 | 0 | 3 | 3 | 1 | 0 | 2 |
| NJ | 3/27 | 14:51 | 0 | 0 | 0 | 0 | 0 | 1 |
| VAN | 3/29 | 12:37 | 0 | 0 | 0 | -2 | 4 | 0 |
| @MTL | 3/31 | 16:36 | 0 | 0 | 0 | -1 | 0 | 1 |
| STL | 4/1 | | | | | | | |
| DID NOT PLAY - INJURY | | | | | | | | |
| NSH | 4/3 | 17:55 | 0 | 0 | 0 | 0 | 0 | 1 |
| @CBJ | 4/5 | 16:20 | 0 | 0 | 0 | 0 | 0 | 1 |
| @NSH | 4/7 | 13:34 | 0 | 0 | 0 | 0 | 0 | 1 |
| CBJ | 4/8 | 19:44 | 1 | 0 | 1 | 1 | 0 | 1 |
| @DET | 4/11 | 14:45 | 0 | 0 | 0 | 0 | 2 | 0 |
| DET | 4/12 | 12:21 | 1 | 0 | 1 | 0 | 2 | 3 |
| TOTALS | | 16:26 | 19 | 28 | 47 | 19 | 52 | 111 |

PLAYERS

GAME-BY-GAME STATISTICS

22 TROY BROUWER

| OPP | DATE | TOI | G | A | TP | +/- | PIM | SOG |
|---------------|-------|--------------|-----------|-----------|-----------|----------|-----------|------------|
| @NYR | 10/10 | | | | | | | |
| @WSH | 10/11 | | | | | | | |
| NSH | 10/13 | | | | | | | |
| PHX | 10/15 | | | | | | | |
| @STL | 10/18 | | | | | | | |
| VAN | 10/19 | | | | | | | |
| EDM | 10/22 | 13:33 | 0 | 0 | 1 | 2 | 0 | 1 |
| DET | 10/25 | 15:41 | 0 | 2 | 2 | 1 | 0 | 0 |
| @MIN | 10/27 | 14:46 | 0 | 0 | 0 | 0 | 0 | 1 |
| DAL | 10/31 | 15:07 | 0 | 1 | 1 | 1 | 0 | 3 |
| @CBJ | 11/1 | 11:21 | 0 | 0 | 0 | -1 | 2 | 2 |
| COL | 11/3 | 15:09 | 1 | 0 | 1 | 1 | 0 | 2 |
| CGY | 11/9 | 11:15 | 1 | 1 | 2 | 1 | 5 | 3 |
| BOS | 11/12 | 14:28 | 0 | 0 | 0 | 0 | 4 | 1 |
| STL | 11/14 | 15:45 | 0 | 0 | 0 | -1 | 0 | 2 |
| SJ | 11/16 | 17:13 | 0 | 0 | 0 | 1 | 2 | 4 |
| @PHX | 11/18 | 15:32 | 0 | 0 | 0 | 1 | 0 | 4 |
| @DAL | 11/20 | 18:38 | 0 | 2 | 2 | 1 | 0 | 1 |
| @TOR | 11/22 | 17:28 | 0 | 0 | 0 | 1 | 0 | 6 |
| SJ | 11/26 | 14:38 | 0 | 1 | 1 | 0 | 0 | 0 |
| @ANA | 11/28 | 15:25 | 0 | 0 | 0 | 0 | 0 | 3 |
| @LAK | 11/29 | 15:43 | 0 | 0 | 0 | -1 | 0 | 1 |
| ANA | 12/3 | 15:34 | 0 | 0 | 0 | 0 | 0 | 1 |
| @DET | 12/6 | 14:52 | 0 | 0 | 0 | 0 | 0 | 1 |
| PHX | 12/7 | 11:42 | 0 | 0 | 0 | 0 | 5 | 0 |
| OTT | 12/10 | 15:11 | 1 | 0 | 1 | 1 | 5 | 2 |
| @COL | 12/12 | 16:29 | 0 | 0 | 0 | -1 | 0 | 1 |
| CBJ | 12/14 | 13:29 | 0 | 0 | 0 | 0 | 0 | 2 |
| @EDM | 12/16 | 14:26 | 2 | 1 | 3 | 1 | 0 | 3 |
| @CGY | 12/19 | 12:26 | 0 | 0 | 0 | -2 | 0 | 0 |
| @VAN | 12/20 | 11:14 | 0 | 0 | 0 | 0 | 2 | 0 |
| PHI | 12/26 | 12:57 | 0 | 1 | 1 | 1 | 5 | 2 |
| @MIN | 12/28 | 14:24 | 0 | 0 | 0 | 0 | 0 | 2 |
| @DET | 12/30 | 15:19 | 0 | 0 | 0 | 0 | 0 | 5 |
| DET | 1/1 | 11:58 | 0 | 0 | 0 | -1 | 0 | 0 |
| CGY | 1/4 | 12:54 | 0 | 1 | 1 | 1 | 0 | 1 |
| @PHX | 1/6 | 14:33 | 0 | 0 | 0 | 1 | 0 | 1 |
| @COL | 1/8 | 9:03 | 0 | 0 | 0 | 0 | 0 | 0 |
| @NSH | 1/10 | 12:00 | 0 | 0 | 0 | 0 | 2 | 1 |
| NSH | 1/11 | | | | | | | |
| BUF | 1/14 | | | | | | | |
| NYR | 1/16 | | | | | | | |
| @STL | 1/17 | 13:26 | 1 | 0 | 1 | 0 | 0 | 3 |
| MIN | 1/19 | 15:03 | 0 | 0 | 0 | 0 | 0 | 2 |
| STL | 1/21 | 11:04 | 0 | 0 | 0 | 0 | 0 | 0 |
| @ANA | 1/28 | 12:24 | 0 | 0 | 0 | 0 | 0 | 1 |
| @LAK | 1/29 | 18:18 | 0 | 0 | 0 | 2 | 2 | 4 |
| @SJ | 1/31 | 12:40 | 0 | 0 | 0 | 0 | 0 | 3 |
| @EDM | 2/3 | 14:08 | 0 | 0 | 0 | 0 | 0 | 1 |
| @CGY | 2/5 | 12:37 | 1 | 0 | 1 | 2 | 0 | 1 |
| @VAN | 2/7 | 12:31 | 0 | 0 | 0 | -1 | 0 | 4 |
| @ATL | 2/11 | 12:55 | 0 | 0 | 0 | 0 | 0 | 2 |
| @STL | 2/13 | 15:43 | 0 | 0 | 0 | 0 | 0 | 2 |
| DAL | 2/14 | 17:36 | 1 | 1 | 2 | 2 | 0 | 3 |
| @TB | 2/17 | 16:24 | 0 | 1 | 1 | 1 | 2 | 5 |
| @FLA | 2/19 | 19:37 | 0 | 0 | 0 | 0 | 0 | 4 |
| @DAL | 2/21 | 16:09 | 0 | 1 | 1 | 1 | 2 | 1 |
| MIN | 2/22 | 16:56 | 0 | 0 | 0 | -1 | 2 | 1 |
| @NSH | 2/24 | 16:03 | 0 | 1 | 1 | 0 | 4 | 2 |
| PIT | 2/27 | 19:01 | 0 | 0 | 0 | 0 | 0 | 2 |
| LAK | 3/1 | 16:44 | 0 | 0 | 0 | 1 | 0 | 3 |
| ANA | 3/3 | 14:43 | 1 | 0 | 1 | -1 | 0 | 1 |
| @BOS | 3/7 | 18:53 | 0 | 0 | 0 | -1 | 0 | 2 |
| COL | 3/8 | 17:24 | 0 | 0 | 0 | -1 | 0 | 2 |
| CAR | 3/11 | 22:54 | 1 | 0 | 1 | 0 | 2 | 1 |
| CBJ | 3/13 | 17:57 | 0 | 0 | 0 | -2 | 0 | 3 |
| NYI | 3/15 | 20:29 | 0 | 1 | 1 | -1 | 0 | 3 |
| @NJ | 3/17 | 19:44 | 0 | 0 | 0 | -1 | 2 | 3 |
| @CBJ | 3/18 | 18:25 | 0 | 1 | 1 | 0 | 0 | 1 |
| EDM | 3/20 | 16:37 | 0 | 0 | 0 | 0 | 0 | 3 |
| LAK | 3/22 | 15:44 | 0 | 0 | 0 | 1 | 0 | 2 |
| SJ | 3/25 | 17:30 | 0 | 0 | 0 | 0 | 0 | 1 |
| NJ | 3/27 | 20:38 | 0 | 0 | 0 | -1 | 0 | 1 |
| VAN | 3/29 | 2:16 | 0 | 0 | 0 | 0 | 0 | 0 |
| @MTL | 3/31 | | | | | | | |
| STL | 4/1 | | | | | | | |
| NSH | 4/3 | | | | | | | |
| @CBJ | 4/5 | | | | | | | |
| @NSH | 4/7 | 12:07 | 0 | 0 | 0 | 0 | 0 | 1 |
| CBJ | 4/8 | 16:45 | 0 | 0 | 0 | 1 | 0 | 2 |
| @DET | 4/11 | 15:48 | 0 | 0 | 0 | -1 | 0 | 0 |
| DET | 4/12 | 14:25 | 0 | 0 | 0 | 0 | 0 | 0 |
| TOTALS | | 15:05 | 10 | 16 | 26 | 7 | 50 | 126 |

37 ADAM BURISH

| OPP | DATE | TOI | G | A | TP | +/- | PIM | SOG |
|---------------|-------|-------------|----------|----------|----------|----------|-----------|-----------|
| @NYR | 10/10 | 5:38 | 0 | 0 | 0 | 0 | 0 | 1 |
| @WSH | 10/11 | 10:41 | 0 | 0 | 0 | 0 | 0 | 2 |
| NSH | 10/13 | 6:09 | 0 | 0 | 0 | 0 | 0 | 2 |
| PHX | 10/15 | 8:54 | 0 | 0 | 0 | 0 | 0 | 16 |
| @STL | 10/18 | 12:03 | 0 | 0 | 0 | -1 | 0 | 1 |
| VAN | 10/19 | 7:28 | 0 | 0 | 0 | 0 | 0 | 5 |
| EDM | 10/22 | 12:50 | 0 | 0 | 0 | 0 | 0 | 1 |
| DET | 10/25 | 10:45 | 0 | 0 | 0 | 0 | 0 | 1 |
| @MIN | 10/27 | 8:31 | 0 | 0 | 0 | 0 | 0 | 2 |
| DAL | 10/31 | 6:55 | 0 | 0 | 0 | -1 | 0 | 2 |
| @CBJ | 11/1 | 12:22 | 0 | 0 | 0 | 0 | 0 | 1 |
| COL | 11/3 | 9:52 | 0 | 0 | 0 | 0 | 0 | 17 |
| CGY | 11/9 | 12:06 | 0 | 0 | 0 | 1 | 0 | 0 |
| BOS | 11/12 | 10:58 | 0 | 0 | 0 | 0 | 0 | 1 |
| STL | 11/14 | 10:28 | 0 | 0 | 0 | 0 | 0 | 3 |
| SJ | 11/16 | 7:59 | 0 | 0 | 0 | -1 | 5 | 0 |
| @PHX | 11/18 | 8:08 | 0 | 0 | 0 | -1 | 0 | 2 |
| @DAL | 11/20 | 7:42 | 0 | 0 | 0 | -1 | 0 | 0 |
| @TOR | 11/22 | 4:40 | 0 | 0 | 0 | -1 | 0 | 1 |
| SJ | 11/26 | | | | | | | |
| @ANA | 11/28 | | | | | | | |
| @LAK | 11/29 | | | | | | | |
| ANA | 12/3 | | | | | | | |
| @DET | 12/6 | | | | | | | |
| PHX | 12/7 | | | | | | | |
| OTT | 12/10 | | | | | | | |
| @COL | 12/12 | | | | | | | |
| CBJ | 12/14 | | | | | | | |
| @EDM | 12/16 | | | | | | | |
| @CGY | 12/19 | | | | | | | |
| @VAN | 12/20 | | | | | | | |
| PHI | 12/26 | | | | | | | |
| @MIN | 12/28 | | | | | | | |
| @DET | 12/30 | | | | | | | |
| DET | 1/1 | | | | | | | |
| CGY | 1/4 | 11:32 | 0 | 0 | 0 | 0 | 0 | 1 |
| @PHX | 1/6 | 8:51 | 1 | 2 | 3 | 4 | 0 | 2 |
| @COL | 1/8 | 8:04 | 0 | 0 | 0 | 0 | 0 | 3 |
| @NSH | 1/10 | 9:52 | 1 | 0 | 1 | 1 | 0 | 4 |
| NSH | 1/11 | 9:28 | 0 | 0 | 0 | 0 | 0 | 1 |
| BUF | 1/14 | 8:58 | 0 | 0 | 0 | 1 | 0 | 1 |
| NYR | 1/16 | 5:41 | 0 | 0 | 0 | 0 | 0 | 1 |
| @STL | 1/17 | 8:02 | 0 | 0 | 0 | 0 | 0 | 3 |
| MIN | 1/19 | 8:50 | 0 | 0 | 0 | 0 | 0 | 0 |
| STL | 1/21 | 8:28 | 0 | 0 | 0 | 0 | 0 | 5 |
| @ANA | 1/28 | 9:40 | 1 | 0 | 1 | 1 | 2 | 1 |
| @LAK | 1/29 | 13:24 | 0 | 0 | 0 | 0 | 0 | 1 |
| @SJ | 1/31 | 10:56 | 0 | 0 | 0 | 0 | 0 | 1 |
| @EDM | 2/3 | 8:51 | 0 | 0 | 0 | 0 | 0 | 2 |
| @CGY | 2/5 | 9:42 | 1 | 0 | 1 | 2 | 0 | 3 |
| @VAN | 2/7 | 8:35 | 1 | 0 | 1 | 1 | 2 | 1 |
| @ATL | 2/11 | 9:37 | 0 | 0 | 0 | 0 | 0 | 2 |
| @STL | 2/13 | 7:38 | 0 | 0 | 0 | 0 | 0 | 2 |
| DAL | 2/14 | 14:23 | 0 | 0 | 0 | 0 | 0 | 0 |
| @TB | 2/17 | 8:04 | 0 | 0 | 0 | 0 | 0 | 5 |
| @FLA | 2/19 | 9:47 | 0 | 1 | 1 | 2 | 0 | 2 |
| @DAL | 2/21 | 10:15 | 0 | 0 | 0 | 0 | 0 | 5 |
| MIN | 2/22 | 9:28 | 0 | 0 | 0 | 0 | 0 | 1 |
| @NSH | 2/24 | 13:06 | 0 | 0 | 0 | 0 | 0 | 0 |
| PIT | 2/27 | 8:15 | 0 | 0 | 0 | 0 | 0 | 1 |
| LAK | 3/1 | 10:35 | 0 | 0 | 0 | 0 | 0 | 0 |
| ANA | 3/3 | 10:43 | 0 | 0 | 0 | 0 | 0 | 1 |
| @BOS | 3/7 | 9:17 | 0 | 0 | 0 | -1 | 2 | 1 |
| COL | 3/8 | 11:21 | 0 | 0 | 0 | -1 | 0 | 3 |
| CAR | 3/11 | 6:13 | 0 | 0 | 0 | 0 | 0 | 1 |
| CBJ | 3/13 | 11:23 | 0 | 0 | 0 | -1 | 0 | 1 |
| NYI | 3/15 | 6:08 | 0 | 0 | 0 | 0 | 0 | 1 |
| @NJ | 3/17 | 8:04 | 0 | 0 | 0 | -1 | 0 | 0 |
| @CBJ | 3/18 | 5:14 | 0 | 0 | 0 | 0 | 0 | 0 |
| EDM | 3/20 | 7:30 | 1 | 0 | 1 | 0 | 0 | 1 |
| LAK | 3/22 | 7:04 | 0 | 0 | 0 | 0 | 0 | 0 |
| SJ | 3/25 | 9:46 | 0 | 0 | 0 | 1 | 2 | 0 |
| NJ | 3/27 | 6:09 | 0 | 0 | 0 | 0 | 0 | 2 |
| VAN | 3/29 | 6:56 | 0 | 0 | 0 | 0 | 0 | 16 |
| @MTL | 3/31 | 8:00 | 0 | 0 | 0 | 0 | 0 | 0 |
| STL | 4/1 | 9:02 | 0 | 0 | 0 | 0 | 0 | 0 |
| NSH | 4/3 | 8:09 | 0 | 0 | 0 | 0 | 0 | 3 |
| @CBJ | 4/5 | 10:43 | 0 | 0 | 0 | 0 | 0 | 1 |
| @NSH | 4/7 | 8:20 | 0 | 0 | 0 | -1 | 0 | 0 |
| CBJ | 4/8 | 8:13 | 0 | 0 | 0 | 0 | 0 | 0 |
| @DET | 4/11 | 12:52 | 0 | 0 | 0 | 0 | 0 | 1 |
| DET | 4/12 | 12:18 | 0 | 0 | 0 | 0 | 0 | 4 |
| TOTALS | | 9:12 | 6 | 3 | 9 | 3 | 93 | 83 |

PLAYERS

GAME-BY-GAME STATISTICS

PLAYERS

33 DUSTYN BYFUGLIEN

| OPP | DATE | TOI | G | A | TP | +/- | PIM | SOG |
|---------------|-------|--------------------------------|-----------|-----------|-----------|----------|-----------|------------|
| @NYR | 10/10 | 18:50 | 0 | 1 | 1 | 0 | 0 | 2 |
| @WSH | 10/11 | 11:42 | 0 | 0 | 0 | -2 | 0 | 0 |
| NSH | 10/13 | 21:16 | 0 | 0 | 0 | 1 | 0 | 2 |
| PHX | 10/15 | 13:51 | 0 | 0 | 0 | 0 | 7 | 1 |
| @STL | 10/18 | 17:01 | 0 | 0 | 0 | -2 | 0 | 0 |
| VAN | 10/19 | 13:50 | 0 | 1 | 1 | 0 | 0 | 2 |
| EDM | 10/22 | 15:06 | 0 | 0 | 0 | 0 | 0 | 4 |
| DET | 10/25 | 14:56 | 0 | 0 | 0 | 0 | 0 | 5 |
| @MIN | 10/27 | 13:39 | 0 | 0 | 0 | 0 | 0 | 2 |
| DAL | 10/31 | 13:26 | 1 | 0 | 1 | 1 | 0 | 4 |
| @CBJ | 11/1 | 12:49 | 0 | 0 | 0 | 0 | 0 | 1 |
| COL | 11/3 | 15:25 | 0 | 2 | 2 | 1 | 0 | 1 |
| CGY | 11/9 | 15:14 | 0 | 0 | 0 | 0 | 4 | 2 |
| BOS | 11/12 | 10:30 | 0 | 0 | 0 | 0 | 7 | 3 |
| STL | 11/14 | 14:47 | 1 | 0 | 1 | 1 | 5 | 3 |
| SJ | 11/16 | 14:25 | 0 | 0 | 0 | 0 | 2 | 2 |
| PHX | 11/18 | 16:20 | 0 | 0 | 0 | 0 | 0 | 3 |
| @DAL | 11/20 | DID NOT PLAY - INJURY | | | | | | |
| @TOR | 11/22 | DID NOT PLAY - INJURY | | | | | | |
| SJ | 11/26 | DID NOT PLAY - INJURY | | | | | | |
| @ANA | 11/28 | 14:21 | 0 | 0 | 0 | 0 | 0 | 3 |
| @LAK | 11/29 | 11:46 | 0 | 0 | 0 | -1 | 0 | 3 |
| ANA | 12/3 | 13:45 | 0 | 1 | 1 | 1 | 0 | 4 |
| @DET | 12/6 | 16:17 | 0 | 0 | 0 | 0 | 2 | 6 |
| PHX | 12/7 | 16:48 | 1 | 0 | 1 | 2 | 0 | 6 |
| OTT | 12/10 | 13:48 | 0 | 0 | 0 | 0 | 0 | 4 |
| @COL | 12/12 | 12:12 | 2 | 0 | 2 | 1 | 0 | 4 |
| CBJ | 12/14 | 15:41 | 0 | 0 | 0 | 0 | 0 | 1 |
| @EDM | 12/16 | 13:59 | 0 | 1 | 1 | -1 | 0 | 2 |
| @CGY | 12/19 | 13:41 | 0 | 0 | 0 | 0 | 2 | 4 |
| @VAN | 12/20 | 11:22 | 0 | 0 | 0 | 0 | 2 | 4 |
| PHI | 12/26 | 14:16 | 0 | 1 | 1 | 0 | 0 | 3 |
| @MIN | 12/28 | 17:26 | 2 | 2 | 4 | 3 | 0 | 5 |
| @DET | 12/30 | 12:27 | 0 | 0 | 0 | 0 | 2 | 3 |
| DET | 1/1 | 14:37 | 0 | 0 | 0 | -1 | 2 | 1 |
| CGY | 1/4 | 16:06 | 1 | 0 | 1 | -1 | 14 | 3 |
| @PHX | 1/6 | 11:47 | 0 | 0 | 0 | 0 | 2 | 0 |
| @COL | 1/8 | 13:39 | 0 | 0 | 0 | 0 | 0 | 3 |
| @NSH | 1/10 | 14:41 | 0 | 0 | 0 | 0 | 0 | 3 |
| NSH | 1/11 | 16:54 | 1 | 0 | 1 | 0 | 0 | 2 |
| BUF | 1/14 | 10:54 | 0 | 0 | 0 | 1 | 0 | 0 |
| NYR | 1/16 | 16:18 | 0 | 0 | 0 | 0 | 0 | 1 |
| @STL | 1/17 | 15:27 | 0 | 1 | 1 | 0 | 0 | 2 |
| MIN | 1/19 | 17:44 | 0 | 0 | 0 | 0 | 0 | 3 |
| STL | 1/21 | 16:50 | 0 | 0 | 0 | 0 | 2 | 0 |
| @ANA | 1/28 | 12:11 | 0 | 0 | 0 | -1 | 0 | 3 |
| @LAK | 1/29 | 14:16 | 0 | 0 | 0 | 0 | 0 | 2 |
| @SJ | 1/31 | 14:44 | 0 | 0 | 0 | 0 | 2 | 2 |
| @EDM | 2/3 | 15:42 | 0 | 0 | 0 | 0 | 2 | 4 |
| @CGY | 2/5 | 13:57 | 0 | 0 | 0 | 0 | 0 | 3 |
| @VAN | 2/7 | 14:35 | 0 | 0 | 0 | -2 | 0 | 2 |
| @ATL | 2/11 | DID NOT PLAY - HEALTHY SCRATCH | | | | | | |
| @STL | 2/13 | DID NOT PLAY - HEALTHY SCRATCH | | | | | | |
| DAL | 2/14 | 17:24 | 0 | 1 | 1 | 0 | 0 | 6 |
| @TB | 2/17 | 13:18 | 0 | 0 | 0 | -1 | 7 | 1 |
| @FLA | 2/19 | 16:25 | 0 | 0 | 0 | 0 | 0 | 2 |
| @DAL | 2/21 | 14:14 | 0 | 1 | 1 | 0 | 0 | 5 |
| MIN | 2/22 | 15:23 | 0 | 0 | 0 | 0 | 0 | 4 |
| @NSH | 2/24 | 12:23 | 1 | 0 | 1 | 0 | 0 | 4 |
| PIT | 2/27 | 11:44 | 0 | 0 | 0 | -1 | 0 | 2 |
| LAK | 3/1 | 14:02 | 1 | 0 | 1 | 1 | 0 | 2 |
| ANA | 3/3 | 14:38 | 0 | 0 | 0 | 0 | 0 | 2 |
| @BOS | 3/7 | 15:05 | 0 | 0 | 0 | 0 | 0 | 3 |
| COL | 3/8 | 12:59 | 0 | 0 | 0 | -1 | 5 | 1 |
| CAR | 3/11 | 15:54 | 0 | 0 | 0 | 0 | 0 | 2 |
| CBJ | 3/13 | 15:14 | 0 | 0 | 0 | 1 | 0 | 3 |
| NYI | 3/15 | 14:49 | 0 | 1 | 1 | 1 | 2 | 1 |
| @NJ | 3/17 | 16:45 | 1 | 0 | 1 | 1 | 0 | 7 |
| @CBJ | 3/18 | 14:57 | 0 | 0 | 0 | 0 | 0 | 2 |
| EDM | 3/20 | 16:15 | 0 | 0 | 0 | 0 | 0 | 3 |
| LAK | 3/22 | 14:23 | 0 | 0 | 0 | 0 | 0 | 2 |
| SJ | 3/25 | 12:59 | 1 | 0 | 1 | 1 | 0 | 2 |
| NJ | 3/27 | 13:32 | 0 | 0 | 0 | 0 | 2 | 4 |
| VAN | 3/29 | 13:56 | 0 | 0 | 0 | 0 | 4 | 1 |
| @MTL | 3/31 | 14:38 | 0 | 0 | 0 | 0 | 0 | 1 |
| STL | 4/1 | 17:54 | 0 | 1 | 1 | 1 | 0 | 4 |
| NSH | 4/3 | 19:26 | 0 | 1 | 1 | 0 | 0 | 2 |
| @CBJ | 4/5 | 18:24 | 0 | 0 | 0 | 0 | 0 | 1 |
| @NSH | 4/7 | 16:28 | 1 | 0 | 1 | 1 | 0 | 4 |
| CBJ | 4/8 | 18:37 | 0 | 0 | 0 | 0 | 0 | 1 |
| @DET | 4/11 | 17:19 | 2 | 0 | 2 | 22 | 0 | 6 |
| DET | 4/12 | 14:50 | 0 | 1 | 1 | 1 | 2 | 1 |
| TOTALS | | 14:52 | 15 | 16 | 31 | 7 | 81 | 202 |

51 BRIAN CAMPBELL

| OPP | DATE | TOI | G | A | TP | +/- | PIM | SOG |
|---------------|-------|--------------|----------|-----------|-----------|----------|-----------|------------|
| @NYR | 10/10 | 29:06 | 0 | 1 | 1 | 1 | 0 | 2 |
| @WSH | 10/11 | 26:58 | 0 | 0 | 0 | -2 | 0 | 0 |
| NSH | 10/13 | 29:27 | 0 | 0 | 0 | 0 | 0 | 0 |
| PHX | 10/15 | 26:17 | 1 | 0 | 1 | 2 | 0 | 2 |
| @STL | 10/18 | 27:57 | 1 | 1 | 2 | 1 | 0 | 2 |
| VAN | 10/19 | 22:04 | 0 | 0 | 0 | 1 | 0 | 3 |
| EDM | 10/22 | 26:52 | 0 | 0 | 0 | 1 | 0 | 6 |
| DET | 10/25 | 27:41 | 0 | 1 | 1 | 2 | 0 | 3 |
| @MIN | 10/27 | 28:05 | 0 | 1 | 1 | -1 | 0 | 1 |
| DAL | 10/31 | 20:49 | 0 | 1 | 1 | 1 | 0 | 0 |
| @CBJ | 11/1 | 24:21 | 0 | 1 | 1 | 0 | 0 | 0 |
| COL | 11/3 | 26:12 | 0 | 1 | 1 | 0 | 0 | 1 |
| CGY | 11/9 | 20:21 | 0 | 0 | 0 | 1 | 0 | 0 |
| BOS | 11/12 | 25:54 | 0 | 0 | 0 | 0 | 0 | 1 |
| STL | 11/14 | 23:13 | 0 | 0 | 0 | -2 | 0 | 2 |
| SJ | 11/16 | 25:21 | 1 | 2 | 3 | 0 | 0 | 4 |
| @PHX | 11/18 | 31:47 | 0 | 0 | 0 | 2 | 0 | 5 |
| @DAL | 11/20 | 27:52 | 1 | 1 | 2 | 0 | 0 | 2 |
| @TOR | 11/22 | 23:10 | 0 | 2 | 2 | -1 | 0 | 1 |
| SJ | 11/26 | 24:48 | 0 | 0 | 0 | 0 | 0 | 0 |
| @ANA | 11/28 | 25:38 | 0 | 0 | 0 | -1 | 0 | 0 |
| @LAK | 11/29 | 23:23 | 0 | 1 | 1 | -2 | 2 | 1 |
| ANA | 12/3 | 21:47 | 0 | 0 | 0 | 0 | 0 | 0 |
| @DET | 12/6 | 29:19 | 0 | 2 | 2 | 0 | 0 | 1 |
| PHX | 12/7 | 21:23 | 0 | 0 | 0 | 0 | 0 | 0 |
| OTT | 12/10 | 21:06 | 0 | 0 | 0 | 1 | 0 | 0 |
| @COL | 12/12 | 22:30 | 0 | 1 | 1 | -1 | 0 | 3 |
| CBJ | 12/14 | 23:05 | 0 | 0 | 0 | -1 | 0 | 1 |
| @EDM | 12/16 | 20:43 | 1 | 0 | 1 | 1 | 0 | 2 |
| @CGY | 12/19 | 18:35 | 0 | 2 | 2 | -1 | 0 | 1 |
| @VAN | 12/20 | 20:26 | 0 | 0 | 0 | 2 | 0 | 2 |
| PHI | 12/26 | 24:58 | 1 | 1 | 2 | 2 | 0 | 3 |
| @MIN | 12/28 | 19:12 | 0 | 1 | 1 | 1 | 0 | 0 |
| @DET | 12/30 | 20:46 | 0 | 0 | 0 | -1 | 0 | 4 |
| DET | 1/1 | 20:48 | 0 | 1 | 1 | -2 | 2 | 0 |
| CGY | 1/4 | 18:00 | 0 | 0 | 0 | -1 | 0 | 0 |
| @PHX | 1/6 | 19:24 | 0 | 1 | 1 | 4 | 2 | 2 |
| @COL | 1/8 | 21:03 | 0 | 1 | 0 | 0 | 0 | 2 |
| @NSH | 1/10 | 22:05 | 0 | 0 | 0 | 0 | 0 | 0 |
| NSH | 1/11 | 23:53 | 0 | 0 | 0 | 0 | 0 | 0 |
| BUF | 1/14 | 22:14 | 0 | 0 | 0 | 1 | 0 | 0 |
| NYR | 1/16 | 23:06 | 0 | 1 | 1 | 0 | 2 | 2 |
| @STL | 1/17 | 22:05 | 0 | 0 | 0 | 0 | 0 | 0 |
| MIN | 1/19 | 23:32 | 0 | 0 | 0 | -1 | 2 | 1 |
| STL | 1/21 | 25:58 | 0 | 0 | 0 | -1 | 0 | 1 |
| @ANA | 1/28 | 16:49 | 0 | 1 | 1 | 1 | 0 | 3 |
| @LAK | 1/29 | 20:54 | 0 | 2 | 2 | -1 | 0 | 0 |
| @SJ | 1/31 | 19:59 | 0 | 1 | 1 | 1 | 0 | 2 |
| @EDM | 2/3 | 19:06 | 0 | 1 | 1 | 0 | 0 | 1 |
| @CGY | 2/5 | 21:58 | 0 | 0 | 0 | 1 | 0 | 0 |
| @VAN | 2/7 | 22:07 | 0 | 1 | 1 | -1 | 2 | 2 |
| @ATL | 2/11 | 22:39 | 0 | 1 | 1 | 0 | 0 | 0 |
| @STL | 2/13 | 25:35 | 0 | 0 | 0 | 0 | 0 | 3 |
| DAL | 2/14 | 24:43 | 0 | 1 | 1 | 1 | 0 | 3 |
| @TB | 2/17 | 21:58 | 0 | 1 | 1 | 0 | 2 | 0 |
| @FLA | 2/19 | 24:48 | 0 | 0 | 0 | 1 | 0 | 1 |
| @DAL | 2/21 | 22:27 | 0 | 0 | 0 | 0 | 2 | 0 |
| MIN | 2/22 | 23:26 | 0 | 0 | 0 | 0 | 0 | 1 |
| @NSH | 2/24 | 16:37 | 0 | 2 | 2 | 0 | 0 | 0 |
| PIT | 2/27 | 18:37 | 0 | 0 | 0 | -3 | 2 | 0 |
| LAK | 3/1 | 18:31 | 0 | 1 | 1 | 2 | 0 | 5 |
| ANA | 3/3 | 19:44 | 0 | 0 | 0 | 1 | 0 | 1 |
| @BOS | 3/7 | 21:41 | 0 | 1 | 1 | -3 | 0 | 2 |
| COL | 3/8 | 19:02 | 0 | 1 | 1 | 0 | 0 | 2 |
| CAR | 3/11 | 24:23 | 0 | 0 | 0 | -1 | 0 | 2 |
| CBJ | 3/13 | 20:52 | 0 | 0 | 0 | -1 | 0 | 0 |
| NYI | 3/15 | 19:12 | 0 | 0 | 0 | 0 | 0 | 0 |
| @NJ | 3/17 | 20:27 | 0 | 1 | 1 | -1 | 0 | 2 |
| @CBJ | 3/18 | 21:33 | 0 | 0 | 0 | -2 | 2 | 0 |
| EDM | 3/20 | 24:04 | 0 | 1 | 1 | 2 | 0 | 2 |
| LAK | 3/22 | 25:57 | 0 | 0 | 0 | 0 | 0 | 2 |
| SJ | 3/25 | 25:27 | 0 | 0 | 0 | -1 | 0 | 1 |
| NJ | 3/27 | 18:08 | 0 | 0 | 0 | -1 | 0 | 0 |
| VAN | 3/29 | 21:11 | 0 | 0 | 0 | -1 | 0 | 3 |
| @MTL | 3/31 | 23:04 | 0 | 1 | 1 | 1 | 2 | 0 |
| STL | 4/1 | 20:00 | 0 | 0 | 0 | 0 | 0 | 2 |
| NSH | 4/3 | 19:42 | 0 | 0 | 0 | 1 | 0 | 2 |
| @CBJ | 4/5 | 18:23 | 0 | 0 | 0 | 1 | 0 | 0 |
| @NSH | 4/7 | 15:59 | 0 | 1 | 1 | 1 | 0 | 0 |
| CBJ | 4/8 | 20:07 | 0 | 1 | 1 | 1 | 0 | 2 |
| @DET | 4/11 | 18:48 | 0 | 2 | 2 | 2 | 0 | 0 |
| DET | 4/12 | 19:54 | 0 | 1 | 1 | 1 | 0 | 1 |
| TOTALS | | 22:34 | 7 | 45 | 52 | 5 | 22 | 108 |

GAME-BY-GAME STATISTICS

55 BEN LEAFER

| OPP | DATE | TOI | G | A | TP | +/- | PIM | SOG | |
|---------------|-------|-------------|--------------------------------|----------|-----------|----------|------------|-----------|--|
| @NYR | 10/10 | | DID NOT PLAY - SUSPENSION | | | | | | |
| @WSH | 10/11 | | DID NOT PLAY - SUSPENSION | | | | | | |
| NSH | 10/13 | | DID NOT PLAY - SUSPENSION | | | | | | |
| PHX | 10/15 | 8:13 | 0 | 0 | 0 | 0 | 2 | 0 | |
| @STL | 10/18 | 6:59 | 0 | 0 | 0 | -1 | 0 | 0 | |
| VAN | 10/19 | 6:59 | 0 | 0 | 0 | 0 | 9 | 0 | |
| EDM | 10/22 | 5:20 | 1 | 0 | 1 | 1 | 4 | 1 | |
| DET | 10/25 | 4:58 | 1 | 0 | 1 | 1 | 0 | 1 | |
| @MIN | 10/27 | 5:14 | 0 | 0 | 0 | 0 | 0 | 1 | |
| DAL | 10/31 | 4:49 | 0 | 0 | 0 | -1 | 6 | 0 | |
| @CBJ | 11/1 | | DID NOT PLAY - HEALTHY SCRATCH | | | | | | |
| COL | 11/3 | 4:36 | 0 | 0 | 0 | 0 | 5 | 1 | |
| CGY | 11/9 | 4:35 | 0 | 0 | 0 | 0 | 12 | 0 | |
| BOS | 11/12 | 4:49 | 0 | 0 | 0 | 0 | 0 | 0 | |
| STL | 11/14 | 5:08 | 0 | 0 | 0 | 0 | 5 | 0 | |
| SJ | 11/16 | 4:34 | 0 | 0 | 0 | -1 | 0 | 1 | |
| @PHX | 11/18 | 5:13 | 0 | 0 | 0 | 0 | 0 | 0 | |
| @DAL | 11/20 | 14:05 | 1 | 1 | 2 | 2 | 0 | 1 | |
| @TOR | 11/22 | 11:57 | 1 | 0 | 1 | 1 | 0 | 3 | |
| SJ | 11/26 | 12:51 | 0 | 0 | 0 | -1 | 0 | 0 | |
| @ANA | 11/28 | 8:58 | 0 | 0 | 0 | -1 | 0 | 2 | |
| @LAK | 11/29 | 8:27 | 0 | 0 | 0 | 0 | 0 | 1 | |
| ANA | 12/3 | 8:33 | 0 | 0 | 0 | 0 | 2 | 1 | |
| @DET | 12/6 | 6:48 | 0 | 0 | 0 | 0 | 2 | 1 | |
| PHX | 12/7 | 11:00 | 2 | 0 | 2 | 1 | 5 | 2 | |
| OTT | 12/10 | 9:33 | 0 | 0 | 0 | 0 | 0 | 1 | |
| @COL | 12/12 | 8:41 | 0 | 0 | 0 | 0 | 0 | 0 | |
| CBJ | 12/14 | 7:00 | 0 | 0 | 0 | 0 | 0 | 0 | |
| @EDM | 12/16 | 10:30 | 1 | 0 | 1 | 1 | 5 | 2 | |
| @CGY | 12/19 | 8:46 | 0 | 0 | 0 | 0 | 2 | 2 | |
| @VAN | 12/20 | 8:52 | 0 | 0 | 0 | 0 | 2 | 2 | |
| PHI | 12/26 | 9:23 | 0 | 0 | 0 | 0 | 0 | 2 | |
| @MIN | 12/28 | 9:04 | 0 | 0 | 0 | 0 | 2 | 0 | |
| @DET | 12/30 | 9:07 | 0 | 0 | 0 | 0 | 2 | 1 | |
| DET | 1/1 | 9:04 | 1 | 0 | 1 | 0 | 2 | 4 | |
| CGY | 1/4 | 6:31 | 0 | 0 | 0 | 0 | 7 | 1 | |
| @PHX | 1/6 | 10:53 | 1 | 0 | 1 | 1 | 0 | 3 | |
| @COL | 1/8 | 14:21 | 0 | 0 | 0 | 0 | 2 | 2 | |
| @NSH | 1/10 | 9:31 | 0 | 1 | 1 | 0 | 0 | 0 | |
| NSH | 1/11 | 9:53 | 0 | 0 | 0 | 0 | 0 | 1 | |
| BUF | 1/14 | 9:38 | 0 | 1 | 1 | 1 | 8 | 1 | |
| NYR | 1/16 | 9:20 | 0 | 0 | 0 | 0 | 0 | 0 | |
| @STL | 1/17 | 6:10 | 0 | 0 | 0 | 0 | 5 | 0 | |
| MIN | 1/19 | 7:55 | 0 | 0 | 0 | 0 | 0 | 2 | |
| STL | 1/21 | 8:25 | 0 | 0 | 0 | 0 | 0 | 0 | |
| @ANA | 1/28 | 9:11 | 0 | 0 | 0 | 1 | 0 | 1 | |
| @LAK | 1/29 | 8:30 | 0 | 0 | 0 | 0 | 2 | 0 | |
| @SJ | 1/31 | 4:57 | 0 | 0 | 0 | 0 | 0 | 0 | |
| @EDM | 2/3 | 8:18 | 0 | 0 | 0 | 0 | 0 | 3 | |
| @CGY | 2/5 | 5:25 | 0 | 0 | 0 | 1 | 2 | 3 | |
| @VAN | 2/7 | 6:37 | 0 | 1 | 1 | 1 | 2 | 3 | |
| @ATL | 2/11 | 7:52 | 0 | 0 | 0 | 0 | 0 | 3 | |
| @STL | 2/13 | 6:08 | 0 | 0 | 0 | 0 | 5 | 0 | |
| DAL | 2/14 | 11:48 | 0 | 0 | 0 | -1 | 10 | 0 | |
| @TB | 2/17 | 9:56 | 0 | 0 | 0 | 0 | 0 | 1 | |
| @FLA | 2/19 | 9:16 | 2 | 0 | 2 | 2 | 0 | 3 | |
| @DAL | 2/21 | 9:39 | 0 | 0 | 0 | 1 | 2 | 0 | |
| MIN | 2/22 | 7:14 | 0 | 0 | 0 | 0 | 2 | 2 | |
| @NSH | 2/24 | 8:48 | 0 | 0 | 0 | 1 | 2 | 2 | |
| PIT | 2/27 | 9:29 | 0 | 0 | 0 | 0 | 0 | 0 | |
| LAK | 3/1 | 8:17 | 0 | 0 | 0 | -1 | 5 | 1 | |
| ANA | 3/3 | 7:54 | 0 | 0 | 0 | 0 | 0 | 2 | |
| @BOS | 3/7 | 8:57 | 0 | 0 | 0 | -1 | 5 | 1 | |
| COL | 3/8 | 12:56 | 0 | 0 | 0 | -3 | 7 | 1 | |
| CAR | 3/11 | 13:04 | 0 | 0 | 0 | -1 | 0 | 2 | |
| CBJ | 3/13 | 9:37 | 0 | 0 | 0 | 0 | 0 | 1 | |
| NYI | 3/15 | 7:54 | 0 | 0 | 0 | 0 | 2 | 1 | |
| @NJ | 3/17 | 7:08 | 0 | 0 | 0 | 0 | 7 | 1 | |
| @CBJ | 3/18 | 5:52 | 0 | 0 | 0 | -1 | 0 | 0 | |
| EDM | 3/20 | 8:14 | 0 | 0 | 0 | 1 | 0 | 0 | |
| LAK | 3/22 | | DID NOT PLAY - SUSPENSION | | | | | | |
| SJ | 3/25 | | DID NOT PLAY - SUSPENSION | | | | | | |
| NJ | 3/27 | | DID NOT PLAY - SUSPENSION | | | | | | |
| VAN | 3/29 | 8:55 | 0 | 0 | 0 | 0 | 15 | 1 | |
| @MTL | 3/31 | 11:55 | 0 | 0 | 0 | -1 | 0 | 0 | |
| STL | 4/1 | 8:31 | 0 | 0 | 0 | 0 | 0 | 1 | |
| NSH | 4/3 | 12:44 | 0 | 0 | 0 | 0 | 0 | 1 | |
| @CBJ | 4/5 | 9:26 | 0 | 0 | 0 | 0 | 0 | 1 | |
| @NSH | 4/7 | 7:13 | 0 | 0 | 0 | -1 | 2 | 0 | |
| CBJ | 4/8 | 8:14 | 0 | 0 | 0 | 0 | 5 | 2 | |
| @DET | 4/11 | 11:58 | 1 | 0 | 1 | 0 | 0 | 4 | |
| DET | 4/12 | 10:23 | 0 | 0 | 0 | 0 | 0 | 1 | |
| TOTALS | | 8:31 | 11 | 4 | 15 | 1 | 161 | 80 | |

46 COLIN FRASER

| OPP | DATE | TOI | G | A | TP | +/- | PIM | SOG | |
|---------------|-------|--------------|--------------------------------|-----------|-----------|----------|-----------|-----------|--|
| @NYR | 10/10 | 5:37 | 0 | 0 | 0 | 0 | 7 | 0 | |
| @WSH | 10/11 | 6:19 | 0 | 0 | 0 | 0 | 0 | 0 | |
| NSH | 10/13 | 7:22 | 0 | 0 | 0 | 0 | 0 | 3 | |
| PHX | 10/15 | 15:50 | 1 | 0 | 1 | 2 | 0 | 2 | |
| @STL | 10/18 | 9:27 | 0 | 0 | 0 | 0 | 0 | 0 | |
| VAN | 10/19 | 8:48 | 0 | 0 | 0 | -1 | 2 | 0 | |
| EDM | 10/22 | 11:19 | 0 | 0 | 0 | 0 | 5 | 0 | |
| DET | 10/25 | 10:27 | 0 | 1 | 1 | 0 | 0 | 0 | |
| @MIN | 10/27 | 10:08 | 0 | 0 | 0 | -1 | 2 | 1 | |
| DAL | 10/31 | 8:55 | 0 | 0 | 0 | -1 | 0 | 0 | |
| @CBJ | 11/1 | 11:34 | 0 | 0 | 0 | 0 | 5 | 0 | |
| COL | 11/3 | 9:48 | 0 | 0 | 0 | 0 | 2 | 0 | |
| CGY | 11/9 | 11:36 | 0 | 1 | 1 | 1 | 0 | 0 | |
| BOS | 11/12 | 9:52 | 0 | 0 | 0 | 0 | 2 | 0 | |
| STL | 11/14 | 11:03 | 0 | 0 | 0 | -1 | 0 | 0 | |
| SJ | 11/16 | 9:14 | 0 | 0 | 0 | 0 | 0 | 1 | |
| @PHX | 11/18 | 10:25 | 0 | 0 | 0 | -1 | 5 | 2 | |
| @DAL | 11/20 | 11:03 | 0 | 0 | 0 | 0 | 0 | 3 | |
| @TOR | 11/22 | 8:21 | 0 | 0 | 0 | -1 | 0 | 0 | |
| SJ | 11/26 | 9:59 | 0 | 0 | 0 | 0 | 0 | 1 | |
| @ANA | 11/28 | 7:12 | 0 | 0 | 0 | -1 | 0 | 1 | |
| @LAK | 11/29 | 9:10 | 0 | 0 | 0 | 0 | 5 | 1 | |
| ANA | 12/3 | 9:35 | 0 | 1 | 1 | 1 | 0 | 0 | |
| @DET | 12/6 | 10:27 | 0 | 0 | 0 | 0 | 0 | 0 | |
| PHX | 12/7 | 16:04 | 2 | 2 | 2 | 1 | 0 | 0 | |
| OTT | 12/10 | 14:19 | 0 | 0 | 0 | 0 | 0 | 1 | |
| @COL | 12/12 | 13:03 | 0 | 1 | 1 | 0 | 0 | 0 | |
| CBJ | 12/14 | 11:44 | 0 | 0 | 0 | 1 | 0 | 0 | |
| @EDM | 12/16 | 13:27 | 1 | 2 | 3 | 2 | 0 | 2 | |
| @CGY | 12/19 | 12:16 | 0 | 0 | 0 | 0 | 2 | 1 | |
| @VAN | 12/20 | 13:39 | 0 | 0 | 0 | 1 | 0 | 0 | |
| PHI | 12/26 | 10:44 | 0 | 0 | 0 | 0 | 0 | 1 | |
| @MIN | 12/28 | 12:29 | 0 | 0 | 0 | 0 | 0 | 1 | |
| @DET | 12/30 | 14:07 | 0 | 0 | 0 | 0 | 0 | 1 | |
| DET | 1/1 | 13:38 | 0 | 0 | 0 | -1 | 0 | 1 | |
| CGY | 1/4 | 14:35 | 0 | 0 | 0 | 1 | 5 | 1 | |
| @PHX | 1/6 | 14:00 | 1 | 0 | 1 | 1 | 0 | 1 | |
| @COL | 1/8 | 9:42 | 0 | 0 | 0 | 0 | 0 | 2 | |
| @NSH | 1/10 | 11:24 | 0 | 0 | 0 | 1 | 0 | 1 | |
| NSH | 1/11 | 11:05 | 0 | 0 | 0 | -1 | 0 | 3 | |
| BUF | 1/14 | 12:27 | 0 | 0 | 0 | -1 | 0 | 1 | |
| NYR | 1/16 | 10:05 | 0 | 0 | 0 | 0 | 0 | 0 | |
| @STL | 1/17 | 14:07 | 0 | 0 | 0 | 0 | 0 | 0 | |
| MIN | 1/19 | 10:46 | 0 | 0 | 0 | 0 | 0 | 1 | |
| STL | 1/21 | 9:37 | 0 | 0 | 0 | 0 | 2 | 2 | |
| @ANA | 1/28 | 13:20 | 0 | 1 | 1 | 1 | 0 | 0 | |
| @LAK | 1/29 | 11:12 | 0 | 0 | 0 | 0 | 0 | 0 | |
| @SJ | 1/31 | 11:21 | 0 | 0 | 0 | 0 | 0 | 0 | |
| @EDM | 2/3 | 9:35 | 0 | 0 | 0 | 0 | 0 | 2 | |
| @CGY | 2/5 | 10:09 | 1 | 0 | 1 | 1 | 0 | 1 | |
| @VAN | 2/7 | 10:18 | 0 | 0 | 0 | 1 | 0 | 1 | |
| @ATL | 2/11 | 11:05 | 0 | 0 | 0 | 0 | 0 | 0 | |
| @STL | 2/13 | 6:43 | 0 | 0 | 0 | 0 | 2 | 0 | |
| DAL | 2/14 | 13:23 | 1 | 0 | 1 | 0 | 0 | 2 | |
| @TB | 2/17 | 8:17 | 0 | 0 | 0 | 0 | 0 | 0 | |
| @FLA | 2/19 | 9:30 | 0 | 1 | 1 | 2 | 0 | 0 | |
| @DAL | 2/21 | 10:33 | 0 | 0 | 0 | 0 | 0 | 3 | |
| MIN | 2/22 | 9:53 | 0 | 0 | 0 | 0 | 0 | 0 | |
| @NSH | 2/24 | 14:41 | 0 | 0 | 0 | 0 | 0 | 0 | |
| PIT | 2/27 | 10:49 | 0 | 0 | 0 | 0 | 0 | 0 | |
| LAK | 3/1 | 13:16 | 0 | 0 | 0 | 0 | 0 | 1 | |
| ANA | 3/3 | 13:02 | 0 | 0 | 0 | 0 | 0 | 3 | |
| @BOS | 3/7 | 10:51 | 0 | 0 | 0 | -1 | 0 | 0 | |
| COL | 3/8 | 16:20 | 0 | 0 | 0 | -2 | 5 | 1 | |
| CAR | 3/11 | 13:36 | 0 | 0 | 0 | -1 | 0 | 1 | |
| CBJ | 3/13 | 10:56 | 0 | 0 | 0 | 0 | 0 | 2 | |
| NYI | 3/15 | 10:56 | 0 | 0 | 0 | 0 | 0 | 1 | |
| @NJ | 3/17 | 9:28 | 0 | 0 | 0 | 0 | 0 | 2 | |
| @CBJ | 3/18 | 9:10 | 0 | 0 | 0 | -1 | 0 | 2 | |
| EDM | 3/20 | 8:05 | 0 | 1 | 1 | 0 | 2 | 1 | |
| LAK | 3/22 | 8:37 | 0 | 0 | 0 | 0 | 0 | 0 | |
| SJ | 3/25 | 10:42 | 0 | 0 | 0 | 1 | 0 | 0 | |
| NJ | 3/27 | 9:25 | 0 | 0 | 0 | 0 | 0 | 1 | |
| VAN | 3/29 | | DID NOT PLAY - HEALTHY SCRATCH | | | | | | |
| @MTL | 3/31 | 8:57 | 0 | 0 | 0 | 0 | 2 | 0 | |
| STL | 4/1 | 9:17 | 1 | 0 | 1 | 1 | 0 | 3 | |
| NSH | 4/3 | 8:43 | 0 | 0 | 0 | 0 | 0 | 1 | |
| @CBJ | 4/5 | 10:01 | 0 | 0 | 0 | 0 | 0 | 2 | |
| @NSH | 4/7 | 7:58 | 0 | 0 | 0 | -1 | 0 | 1 | |
| CBJ | 4/8 | 9:13 | 0 | 0 | 0 | 0 | 0 | 0 | |
| @DET | 4/11 | 12:36 | 0 | 0 | 0 | 0 | 0 | 0 | |
| DET | 4/12 | 14:03 | 0 | 0 | 0 | 0 | 0 | 1 | |
| TOTALS | | 10:53 | 6 | 11 | 17 | 3 | 55 | 67 | |

PLAYERS

GAME-BY-GAME STATISTICS



PLAYERS

4 NIKLAS HALMARSSON

| OPP | DATE | TOI | G | A | TP | +/- | PIM | SOG |
|---------------|-------|--------------|----------|----------|----------|----------|----------|-----------|
| @NYR | 10/10 | 3:51 | 0 | 0 | 0 | 0 | 0 | 0 |
| @WSH | 10/11 | | MINORS | | | | | |
| NSH | 10/13 | | MINORS | | | | | |
| PHX | 10/15 | | MINORS | | | | | |
| @STL | 10/18 | | MINORS | | | | | |
| VAN | 10/19 | | MINORS | | | | | |
| EDM | 10/22 | | MINORS | | | | | |
| DET | 10/25 | | MINORS | | | | | |
| @MIN | 10/27 | | MINORS | | | | | |
| DAL | 10/31 | | MINORS | | | | | |
| @CBJ | 11/1 | | MINORS | | | | | |
| COL | 11/3 | | MINORS | | | | | |
| CGY | 11/9 | | MINORS | | | | | |
| BOS | 11/12 | | MINORS | | | | | |
| STL | 11/14 | | MINORS | | | | | |
| SJ | 11/16 | | MINORS | | | | | |
| @PHX | 11/18 | | MINORS | | | | | |
| @DAL | 11/20 | | MINORS | | | | | |
| @TOR | 11/22 | | MINORS | | | | | |
| SJ | 11/26 | | MINORS | | | | | |
| @ANA | 11/28 | | MINORS | | | | | |
| @LAK | 11/29 | | MINORS | | | | | |
| ANA | 12/3 | | MINORS | | | | | |
| @DET | 12/6 | | MINORS | | | | | |
| PHX | 12/7 | | MINORS | | | | | |
| OTT | 12/10 | | MINORS | | | | | |
| @COL | 12/12 | | MINORS | | | | | |
| CBJ | 12/14 | | MINORS | | | | | |
| @EDM | 12/16 | | MINORS | | | | | |
| @CGY | 12/19 | | MINORS | | | | | |
| @VAN | 12/20 | | MINORS | | | | | |
| PHI | 12/26 | | MINORS | | | | | |
| @MIN | 12/28 | | MINORS | | | | | |
| @DET | 12/30 | | MINORS | | | | | |
| DET | 1/1 | | MINORS | | | | | |
| CGY | 1/4 | | MINORS | | | | | |
| @PHX | 1/6 | | MINORS | | | | | |
| @COL | 1/8 | | MINORS | | | | | |
| @NSH | 1/10 | | MINORS | | | | | |
| NSH | 1/11 | | MINORS | | | | | |
| BUF | 1/14 | | MINORS | | | | | |
| NYR | 1/16 | | MINORS | | | | | |
| @STL | 1/17 | | MINORS | | | | | |
| MIN | 1/19 | | MINORS | | | | | |
| STL | 1/21 | 14:57 | 0 | 0 | 0 | 0 | 0 | 1 |
| @ANA | 1/28 | | MINORS | | | | | |
| @LAK | 1/29 | | MINORS | | | | | |
| @SJ | 1/31 | | MINORS | | | | | |
| @EDM | 2/3 | | MINORS | | | | | |
| @CGY | 2/5 | | MINORS | | | | | |
| @VAN | 2/7 | | MINORS | | | | | |
| @ATL | 2/11 | | MINORS | | | | | |
| @STL | 2/13 | | MINORS | | | | | |
| DAL | 2/14 | | MINORS | | | | | |
| @TB | 2/17 | | MINORS | | | | | |
| @FLA | 2/19 | | MINORS | | | | | |
| @DAL | 2/21 | | MINORS | | | | | |
| MIN | 2/22 | | MINORS | | | | | |
| @NSH | 2/24 | | MINORS | | | | | |
| PIT | 2/27 | | MINORS | | | | | |
| LAK | 3/1 | | MINORS | | | | | |
| ANA | 3/3 | | MINORS | | | | | |
| @BOS | 3/7 | | MINORS | | | | | |
| COL | 3/8 | 13:13 | 0 | 0 | 0 | 0 | 0 | 0 |
| CAR | 3/11 | 11:10 | 0 | 0 | 0 | 0 | 0 | 0 |
| CBJ | 3/13 | 14:00 | 0 | 0 | 0 | 0 | 0 | 0 |
| NYI | 3/15 | 9:49 | 0 | 0 | 0 | 0 | 0 | 1 |
| @NJ | 3/17 | 13:45 | 0 | 0 | 0 | 0 | 0 | 0 |
| @CBJ | 3/18 | 17:39 | 0 | 0 | -1 | 0 | 1 | 1 |
| EDM | 3/20 | 19:11 | 0 | 0 | 0 | 0 | 0 | 0 |
| LAK | 3/22 | 17:07 | 0 | 0 | 0 | 0 | 0 | 0 |
| SJ | 3/25 | 22:54 | 0 | 1 | -1 | -1 | 0 | 2 |
| NJ | 3/27 | 16:31 | 0 | 0 | 0 | 0 | 0 | 1 |
| VAN | 3/29 | 18:18 | 0 | 0 | -1 | -1 | 0 | 2 |
| @MTL | 3/31 | 15:50 | 0 | 0 | 1 | 0 | 0 | 0 |
| STL | 4/1 | 10:32 | 0 | 1 | 1 | 1 | 0 | 1 |
| NSH | 4/3 | 14:31 | 0 | 0 | 1 | 0 | 0 | 0 |
| @CBJ | 4/5 | 14:59 | 0 | 0 | 0 | 0 | 0 | 1 |
| @NSH | 4/7 | 16:29 | 0 | 0 | 1 | 0 | 0 | 1 |
| CBJ | 4/8 | 18:09 | 0 | 0 | 0 | 0 | 0 | 0 |
| @DET | 4/11 | 15:13 | 1 | 0 | 1 | 2 | 0 | 1 |
| DET | 4/12 | 16:40 | 0 | 0 | 1 | 0 | 0 | 1 |
| TOTALS | | 14:59 | 1 | 2 | 3 | 4 | 0 | 15 |

81 MARIAN Hossa

*AS MEMBER OF DETROIT RED WINGS

| OPP | DATE | TOI | G | A | TP | +/- | PIM | SOG | |
|---------------|-------|--------------|-----------------------|-----------|-----------|-----------|-----------|------------|--|
| TOR | 10/9 | 17:36 | 0 | 1 | 1 | 1 | 0 | 1 | |
| @OTT | 10/11 | 16:09 | 0 | 0 | 0 | 1 | 0 | 6 | |
| @CAR | 10/13 | 17:28 | 0 | 1 | 1 | 0 | 0 | 5 | |
| VAN | 10/16 | 20:06 | 0 | 1 | 1 | 1 | 2 | 6 | |
| NYR | 10/18 | 17:59 | 1 | 1 | 2 | 1 | 2 | 5 | |
| @STL | 10/22 | 16:57 | 0 | 1 | 1 | 0 | 2 | 2 | |
| ATL | 10/24 | 17:16 | 2 | 1 | 3 | 3 | 2 | 5 | |
| @CHI | 10/25 | 18:10 | 1 | 1 | 2 | 1 | 2 | 3 | |
| @LAK | 10/27 | 20:36 | 1 | 0 | 1 | -1 | 0 | 7 | |
| @ANA | 10/29 | 17:59 | 0 | 2 | 2 | 0 | 0 | 3 | |
| @SJS | 10/30 | 18:25 | 1 | 0 | 1 | 0 | 2 | 4 | |
| @VAN | 11/2 | 16:38 | 0 | 0 | 0 | 0 | 0 | 2 | |
| NJD | 11/8 | 18:41 | 2 | 0 | 2 | 2 | 2 | 3 | |
| PIT | 11/11 | 19:33 | 0 | 2 | 2 | -2 | 0 | 5 | |
| @TBL | 11/13 | 20:14 | 0 | 2 | 2 | 0 | 0 | 2 | |
| @FLA | 11/14 | 19:22 | 2 | 0 | 2 | 1 | 2 | 3 | |
| EDM | 11/17 | 19:42 | 0 | 0 | 0 | 0 | 0 | 6 | |
| @EDM | 11/20 | 18:42 | 0 | 0 | 0 | 0 | 0 | 8 | |
| @CGY | 11/22 | 15:47 | 1 | 0 | 1 | 1 | 0 | 3 | |
| @VAN | 11/24 | 19:39 | 0 | 0 | 0 | 0 | 0 | 3 | |
| MTL | 11/26 | 16:40 | 0 | 0 | 0 | -1 | 2 | 5 | |
| CBJ | 11/28 | 17:03 | 2 | 0 | 2 | 0 | 0 | 5 | |
| @BOS | 11/29 | 16:19 | 0 | 0 | 0 | 0 | 0 | 5 | |
| ANA | 12/1 | 17:13 | 1 | 0 | 1 | 1 | 2 | 4 | |
| VAN | 12/4 | 20:02 | 0 | 1 | 1 | 0 | 0 | 7 | |
| CHI | 12/6 | 20:10 | 1 | 0 | 1 | 1 | 2 | 5 | |
| CGY | 12/10 | 18:32 | 0 | 0 | 0 | -1 | 0 | 5 | |
| @DAL | 12/12 | 17:25 | 0 | 0 | 0 | -1 | 2 | 4 | |
| @PHX | 12/13 | 19:59 | 0 | 1 | 1 | 1 | 2 | 4 | |
| COL | 12/15 | 20:05 | 1 | 0 | 1 | 0 | 0 | 5 | |
| SJS | 12/18 | 15:05 | 1 | 1 | 2 | 2 | 0 | 2 | |
| LAK | 12/20 | 18:41 | 0 | 0 | 0 | 0 | 0 | 3 | |
| STL | 12/23 | 16:48 | 0 | 1 | 1 | 1 | 0 | 4 | |
| @CBJ | 12/27 | 22:02 | 1 | 0 | 1 | -2 | 2 | 4 | |
| DAL | 12/29 | 19:42 | 1 | 0 | 1 | 0 | 2 | 4 | |
| CHI | 12/30 | 15:17 | 0 | 0 | 0 | 0 | 0 | 3 | |
| @CHI | 1/1 | 17:44 | 0 | 3 | 3 | 1 | 2 | 5 | |
| @MIN | 1/3 | 17:11 | 0 | 0 | 0 | 0 | 0 | 3 | |
| CBJ | 1/6 | 16:42 | 1 | 0 | 1 | 0 | 0 | 6 | |
| DAL | 1/8 | 15:24 | 1 | 1 | 2 | 2 | 0 | 3 | |
| BUF | 1/10 | 18:35 | 1 | 0 | 1 | 1 | 0 | 5 | |
| @DAL | 1/12 | 16:31 | 1 | 0 | 1 | -2 | 2 | 5 | |
| @ANA | 1/14 | 20:34 | 0 | 0 | 0 | 0 | 0 | 4 | |
| @LAK | 1/15 | 17:16 | 0 | 0 | 0 | 0 | 0 | 1 | |
| @SJS | 1/17 | 20:15 | 1 | 2 | 3 | 0 | 0 | 8 | |
| @PHX | 1/20 | 18:18 | 0 | 1 | 1 | -3 | 0 | 8 | |
| @CBJ | 1/27 | 22:02 | 1 | 0 | 1 | -2 | 2 | 4 | |
| DAL | 1/29 | 19:42 | 1 | 0 | 1 | 0 | 2 | 4 | |
| @WSH | 1/31 | 19:23 | 0 | 0 | 0 | 0 | 0 | 1 | |
| STL | 2/2 | 20:40 | 2 | 0 | 2 | 2 | 0 | 5 | |
| PHX | 2/4 | 17:38 | 2 | 0 | 2 | 1 | 0 | 4 | |
| EDM | 2/7 | 17:22 | 1 | 1 | 2 | 2 | 0 | 4 | |
| @PIT | 2/8 | 19:10 | 1 | 0 | 1 | 1 | 0 | 5 | |
| @NSH | 2/10 | 21:27 | 1 | 0 | 1 | 0 | 0 | 5 | |
| MIN | 2/12 | 18:16 | 0 | 2 | 2 | 2 | 2 | 3 | |
| @CBJ | 2/13 | 19:16 | 0 | 0 | 0 | 0 | 2 | 3 | |
| COL | 2/15 | 20:02 | 2 | 0 | 2 | 1 | 0 | 6 | |
| NSH | 2/18 | 16:09 | 0 | 0 | 0 | 0 | 15 | 2 | |
| ANA | 2/20 | 18:20 | 0 | 0 | 0 | 1 | 0 | 2 | |
| @MIN | 2/21 | 18:42 | 0 | 0 | 0 | -2 | 0 | 5 | |
| SJS | 2/25 | 10:10 | 1 | 0 | 1 | 0 | 0 | 2 | |
| LAK | 2/27 | | DID NOT PLAY - INJURY | | | | | | |
| @NSH | 2/28 | | DID NOT PLAY - INJURY | | | | | | |
| @STL | 3/3 | 1:42 | 0 | 0 | 0 | 0 | 0 | 1 | |
| @COL | 3/4 | | DID NOT PLAY - INJURY | | | | | | |
| CBJ | 3/7 | | DID NOT PLAY - INJURY | | | | | | |
| PHX | 3/10 | | DID NOT PLAY - INJURY | | | | | | |
| CGY | 3/12 | | DID NOT PLAY - INJURY | | | | | | |
| @STL | 3/14 | 15:06 | 0 | 0 | 0 | 0 | 0 | 3 | |
| @CBJ | 3/15 | 17:53 | 1 | 0 | 1 | 1 | 0 | 3 | |
| PHI | 3/17 | 19:56 | 0 | 0 | 0 | 1 | 4 | 6 | |
| @ATL | 3/20 | 15:38 | 1 | 1 | 2 | 2 | 2 | 6 | |
| @CGY | 3/23 | 17:06 | 0 | 1 | 1 | 1 | 0 | 4 | |
| @EDM | 3/24 | 19:08 | 1 | 0 | 1 | 1 | 0 | 5 | |
| NYI | 3/27 | 18:30 | 0 | 0 | 0 | -1 | 0 | 2 | |
| NSH | 3/29 | 20:02 | 0 | 0 | 0 | -1 | 0 | 5 | |
| STL | 4/2 | 18:03 | 0 | 0 | 0 | 2 | 0 | 5 | |
| MIN | 4/5 | 18:06 | 1 | 1 | 2 | 2 | 0 | 5 | |
| @BUF | 4/6 | 16:03 | 2 | 1 | 3 | 2 | 2 | 4 | |
| NSH | 4/9 | 7:11 | 0 | 0 | 0 | 0 | 0 | 2 | |
| CHI | 4/11 | | DID NOT PLAY - INJURY | | | | | | |
| @CHI | 4/12 | | DID NOT PLAY - INJURY | | | | | | |
| TOTALS | | 17:47 | 40 | 31 | 71 | 27 | 63 | 307 | |

GAME-BY-GAME STATISTICS

39 CRISTOBAL HUERT

| OPP | DATE | W/L | MINGAA | GA | SV | SH | SV% | |
|---------------|-------|----------------|--------------|-----------|------------|--------------|-------------|-------|
| @NYR | 10/10 | L | 59:34 | 4.04 | 4 | 25 | 29 | .862 |
| @WSH | 10/11 | | DID NOT PLAY | | | | | |
| NSH | 10/13 | SOL | 64:54 | 1.86 | 2 | 25 | 27 | .926 |
| PHX | 10/15 | | DID NOT PLAY | | | | | |
| @STL | 10/18 | | DID NOT PLAY | | | | | |
| VAN | 10/19 | W | 59:54 | 2.02 | 2 | 28 | 30 | .933 |
| EDM | 10/22 | | DID NOT PLAY | | | | | |
| DET | 10/25 | | DID NOT PLAY | | | | | |
| @MIN | 10/27 | L | 58:41 | 3.08 | 3 | 15 | 18 | .833 |
| DAL | 10/31 | | DID NOT PLAY | | | | | |
| @CBJ | 11/1 | W | 64:53 | 2.79 | 3 | 48 | 51 | .941 |
| COL | 11/3 | | DID NOT PLAY | | | | | |
| CGY | 11/9 | W | 60:00 | 1.00 | 1 | 22 | 23 | .957 |
| BOS | 11/12 | | DID NOT PLAY | | | | | |
| STL | 11/14 | | DID NOT PLAY | | | | | |
| SJ | 11/16 | L | 58:48 | 6.16 | 6 | 25 | 31 | .806 |
| @PHX | 11/18 | | DID NOT PLAY | | | | | |
| @DAL | 11/20 | | DID NOT PLAY | | | | | |
| @TOR | 11/22 | | DID NOT PLAY | | | | | |
| SJ | 11/26 | OTL | 21:09 | 5.69 | 2 | 13 | 15 | .867 |
| @ANA | 11/28 | L | 58:53 | 1.03 | 1 | 20 | 21 | .952 |
| @LAK | 11/29 | L | 59:52 | 4.03 | 4 | 23 | 27 | .852 |
| ANA | 12/3 | W | 59:43 | 2.02 | 2 | 30 | 32 | .938 |
| @DET | 12/6 | SOL | 64:58 | 3.72 | 4 | 26 | 30 | .867 |
| PHX | 12/7 | W | 59:43 | 1.01 | 1 | 20 | 21 | .952 |
| OTT | 12/10 | W | 59:46 | 0.00 | 0 | 23 | 23 | 1.000 |
| @COL | 12/12 | | DID NOT PLAY | | | | | |
| CBJ | 12/14 | W | 60:00 | 1.00 | 1 | 31 | 32 | .969 |
| @EDM | 12/16 | | DID NOT PLAY | | | | | |
| @CGY | 12/19 | | DID NOT PLAY | | | | | |
| @VAN | 12/20 | W | 59:57 | 1.01 | 1 | 30 | 31 | .968 |
| PHI | 12/26 | | DID NOT PLAY | | | | | |
| @MIN | 12/28 | W | 59:57 | 1.01 | 1 | 18 | 19 | .947 |
| @DET | 12/30 | | DID NOT PLAY | | | | | |
| DET | 1/1 | L | 43:24 | 8.33 | 6 | 24 | 30 | .800 |
| CGY | 1/4 | | DID NOT PLAY | | | | | |
| @PHX | 1/6 | W | 59:55 | 0.00 | 0 | 22 | 22 | 1.000 |
| @COL | 1/8 | | DID NOT PLAY | | | | | |
| @NSH | 1/10 | L | 58:23 | 3.09 | 3 | 34 | 37 | .919 |
| NSH | 1/11 | | DID NOT PLAY | | | | | |
| BUF | 1/14 | W | 60:00 | 1.00 | 1 | 22 | 23 | .957 |
| NYR | 1/16 | | DID NOT PLAY | | | | | |
| @STL | 1/17 | W | 61:23 | 0.98 | 1 | 27 | 28 | .964 |
| MIN | 1/19 | | DID NOT PLAY | | | | | |
| STL | 1/21 | L | 58:21 | | 2 | 27 | 29 | .931 |
| @ANA | 1/28 | | DID NOT PLAY | | | | | |
| @LAK | 1/29 | L | 59:18 | | 4 | 21 | 25 | .840 |
| @SJ | 1/31 | | DID NOT PLAY | | | | | |
| EDM | 2/3 | W | 60:00 | 1.00 | 1 | 20 | 21 | .952 |
| @CGY | 2/5 | | DID NOT PLAY | | | | | |
| @VAN | 2/7 | ND | 19:56 | 9.20 | 3 | 6 | 9 | .667 |
| @ATL | 2/11 | | DID NOT PLAY | | | | | |
| @STL | 2/13 | L | 57:35 | 1.05 | 1 | 22 | 23 | .957 |
| DAL | 2/14 | W | 60:00 | 2.00 | 2 | 16 | 18 | .889 |
| @TB | 2/17 | W | 59:46 | 3.03 | 3 | 20 | 23 | .870 |
| @FLA | 2/19 | W | 60:00 | 0.00 | 0 | 31 | 31 | 1.000 |
| @DAL | 2/21 | W | 59:54 | 1.01 | 1 | 30 | 31 | .968 |
| MIN | 2/22 | L | 58:20 | 2.06 | 2 | 22 | 24 | .917 |
| @NSH | 2/24 | L | 57:29 | 5.24 | 5 | 24 | 29 | .828 |
| PIT | 2/27 | ND | 40:00 | 6.00 | 4 | 18 | 22 | .818 |
| LAK | 3/1 | | DID NOT PLAY | | | | | |
| ANA | 3/3 | W | 61:40 | 1.95 | 2 | 26 | 28 | .929 |
| @BOS | 3/7 | L | 59:21 | 4.05 | 4 | 34 | 38 | .895 |
| COL | 3/8 | | DID NOT PLAY | | | | | |
| CAR | 3/11 | W | 65:00 | 1.85 | 2 | 29 | 31 | .935 |
| CBJ | 3/13 | L | 58:03 | 4.14 | 4 | 17 | 21 | .810 |
| NYI | 3/15 | | DID NOT PLAY | | | | | |
| @NJ | 3/17 | | DID NOT PLAY | | | | | |
| @CBJ | 3/18 | OTL | 62:29 | 3.85 | 4 | 24 | 28 | .857 |
| EDM | 3/20 | | DID NOT PLAY | | | | | |
| LAK | 3/22 | | DID NOT PLAY | | | | | |
| SJ | 3/25 | | DID NOT PLAY | | | | | |
| NJ | 3/27 | | DID NOT PLAY | | | | | |
| VAN | 3/29 | | DID NOT PLAY | | | | | |
| @MTL | 3/31 | L | 59:59 | 4.03 | 4 | 29 | 33 | .879 |
| STL | 4/1 | | DID NOT PLAY | | | | | |
| NSH | 4/3 | | DID NOT PLAY | | | | | |
| @CBJ | 4/5 | | DID NOT PLAY | | | | | |
| @NSH | 4/7 | | DID NOT PLAY | | | | | |
| CBJ | 4/8 | | DID NOT PLAY | | | | | |
| @DET | 4/11 | W | 60:00 | 2.00 | 2 | 21 | 23 | .913 |
| DET | 4/12 | | DID NOT PLAY | | | | | |
| TOTALS | | 20-15-4 | 2.53 | 99 | 988 | 1,087 | .909 | |

23 AARON JOHNSON

| OPP | DATE | TOI | G | A | TP | +/- | PIM | SOG |
|---------------|-------|--------------|------------------------|----------|----------|-----------|-----------|-----------|
| @NYR | 10/10 | | DID NOT PLAY - HEALTHY | SCRATCH | | | | |
| @WSH | 10/11 | | DID NOT PLAY - HEALTHY | SCRATCH | | | | |
| NSH | 10/13 | 18:57 | 0 | 0 | 0 | 0 | 0 | 0 |
| PHX | 10/15 | 14:48 | 0 | 1 | 1 | 1 | 0 | 1 |
| @STL | 10/18 | 18:21 | 0 | 1 | 1 | 1 | 0 | 1 |
| VAN | 10/19 | 14:22 | 0 | 0 | 0 | 0 | 0 | 1 |
| EDM | 10/22 | 18:03 | 1 | 0 | 1 | 1 | 0 | 1 |
| DET | 10/25 | 14:12 | 1 | 0 | 1 | 1 | 2 | 1 |
| @MIN | 10/27 | 10:20 | 0 | 0 | 0 | 0 | 0 | 0 |
| DAL | 10/31 | 14:53 | 0 | 0 | 0 | 1 | 2 | 0 |
| @CBJ | 11/1 | 14:22 | 0 | 0 | 0 | 1 | 0 | 0 |
| COL | 11/3 | 13:41 | 0 | 1 | 1 | 2 | 0 | 0 |
| CGY | 11/9 | 13:23 | 1 | 0 | 1 | 3 | 0 | 1 |
| BOS | 11/12 | 9:38 | 0 | 0 | 0 | 0 | 2 | 0 |
| STL | 11/14 | 14:36 | 0 | 0 | 0 | 0 | 0 | 0 |
| SJ | 11/16 | 14:06 | 0 | 0 | 0 | 0 | 0 | 1 |
| @PHX | 11/18 | 12:45 | 0 | 0 | 0 | 0 | 4 | 0 |
| @DAL | 11/20 | 11:55 | 0 | 0 | 0 | 1 | 0 | 1 |
| @TOR | 11/22 | 13:27 | 0 | 1 | 1 | 0 | 0 | 2 |
| SJ | 11/26 | 9:45 | 0 | 0 | 0 | 1 | 2 | 0 |
| @ANA | 11/28 | | DID NOT PLAY - INJURY | | | | | |
| @LAK | 11/29 | | DID NOT PLAY - INJURY | | | | | |
| ANA | 12/3 | | DID NOT PLAY - INJURY | | | | | |
| @DET | 12/6 | | DID NOT PLAY - INJURY | | | | | |
| PHX | 12/7 | | DID NOT PLAY - INJURY | | | | | |
| OTT | 12/10 | | DID NOT PLAY - INJURY | | | | | |
| @COL | 12/12 | | DID NOT PLAY - INJURY | | | | | |
| CBJ | 12/14 | | DID NOT PLAY - INJURY | | | | | |
| @EDM | 12/16 | | DID NOT PLAY - INJURY | | | | | |
| @CGY | 12/19 | | DID NOT PLAY - INJURY | | | | | |
| @VAN | 12/20 | | DID NOT PLAY - INJURY | | | | | |
| PHI | 12/26 | 14:26 | 0 | 0 | 0 | 1 | 2 | 0 |
| @MIN | 12/28 | | DID NOT PLAY - HEALTHY | SCRATCH | | | | |
| @DET | 12/30 | 14:12 | 0 | 0 | 0 | 0 | 0 | 1 |
| DET | 1/1 | | DID NOT PLAY - HEALTHY | SCRATCH | | | | |
| CGY | 1/4 | 15:44 | 0 | 0 | 0 | 1 | 2 | 2 |
| @PHX | 1/6 | 17:20 | 0 | 0 | 0 | 1 | 0 | 2 |
| @COL | 1/8 | 15:08 | 0 | 0 | 0 | 0 | 0 | 1 |
| @NSH | 1/10 | | DID NOT PLAY - HEALTHY | SCRATCH | | | | |
| NSH | 1/11 | | DID NOT PLAY - HEALTHY | SCRATCH | | | | |
| BUF | 1/14 | | DID NOT PLAY - HEALTHY | SCRATCH | | | | |
| NYR | 1/16 | 12:30 | 0 | 0 | 0 | 0 | 2 | 1 |
| @STL | 1/17 | 14:10 | 0 | 0 | 0 | 0 | 4 | 0 |
| MIN | 1/19 | 14:47 | 0 | 1 | 1 | 1 | 4 | 2 |
| STL | 1/21 | | DID NOT PLAY - HEALTHY | SCRATCH | | | | |
| @ANA | 1/28 | | DID NOT PLAY - HEALTHY | SCRATCH | | | | |
| @LAK | 1/29 | | DID NOT PLAY - HEALTHY | SCRATCH | | | | |
| @SJ | 1/31 | | DID NOT PLAY - HEALTHY | SCRATCH | | | | |
| @EDM | 2/3 | | DID NOT PLAY - HEALTHY | SCRATCH | | | | |
| @CGY | 2/5 | | DID NOT PLAY - HEALTHY | SCRATCH | | | | |
| @VAN | 2/7 | | DID NOT PLAY - HEALTHY | SCRATCH | | | | |
| @ATL | 2/11 | 13:09 | 0 | 0 | 0 | 0 | 0 | 0 |
| @STL | 2/13 | 12:07 | 0 | 0 | 0 | 0 | 0 | 0 |
| DAL | 2/14 | | DID NOT PLAY - HEALTHY | SCRATCH | | | | |
| @TB | 2/17 | | DID NOT PLAY - HEALTHY | SCRATCH | | | | |
| @FLA | 2/19 | | DID NOT PLAY - HEALTHY | SCRATCH | | | | |
| @DAL | 2/21 | | DID NOT PLAY - HEALTHY | SCRATCH | | | | |
| MIN | 2/22 | | DID NOT PLAY - HEALTHY | SCRATCH | | | | |
| @NSH | 2/24 | | DID NOT PLAY - HEALTHY | SCRATCH | | | | |
| PIT | 2/27 | | DID NOT PLAY - HEALTHY | SCRATCH | | | | |
| LAK | 3/1 | | DID NOT PLAY - HEALTHY | SCRATCH | | | | |
| ANA | 3/3 | | DID NOT PLAY - HEALTHY | SCRATCH | | | | |
| @BOS | 3/7 | 10:46 | 0 | 0 | 0 | 0 | 0 | 0 |
| COL | 3/8 | | DID NOT PLAY - HEALTHY | SCRATCH | | | | |
| CAR | 3/11 | | DID NOT PLAY - HEALTHY | SCRATCH | | | | |
| CBJ | 3/13 | | DID NOT PLAY - HEALTHY | SCRATCH | | | | |
| NYI | 3/15 | | DID NOT PLAY - HEALTHY | SCRATCH | | | | |
| @NJ | 3/17 | | DID NOT PLAY - HEALTHY | SCRATCH | | | | |
| @CBJ | 3/18 | | DID NOT PLAY - HEALTHY | SCRATCH | | | | |
| EDM | 3/20 | | DID NOT PLAY - HEALTHY | SCRATCH | | | | |
| LAK | 3/22 | 13:18 | 0 | 0 | 0 | 1 | 0 | 3 |
| SJ | 3/25 | 15:07 | 0 | 0 | 0 | 2 | 0 | 2 |
| NJ | 3/27 | 18:23 | 0 | 0 | 0 | -1 | 0 | 0 |
| VAN | 3/29 | 19:55 | 0 | 0 | 0 | -1 | 2 | 1 |
| @MTL | 3/31 | 13:50 | 0 | 0 | 0 | -1 | 7 | 1 |
| STL | 4/1 | 5:55 | 0 | 0 | 0 | 0 | 0 | 0 |
| NSH | 4/3 | | DID NOT PLAY - HEALTHY | SCRATCH | | | | |
| @CBJ | 4/5 | 7:29 | 0 | 0 | 0 | 0 | 0 | 0 |
| @NSH | 4/7 | | DID NOT PLAY - HEALTHY | SCRATCH | | | | |
| CBJ | 4/8 | | DID NOT PLAY - HEALTHY | SCRATCH | | | | |
| @DET | 4/11 | 10:55 | 0 | 0 | 0 | 0 | 0 | 0 |
| DET | 4/12 | 26:38 | 0 | 0 | 0 | 1 | 0 | 0 |
| TOTALS | | 14:08 | 3 | 5 | 8 | 19 | 33 | 27 |

PLAYERS

GAME-BY-GAME STATISTICS



PLAYERS

88 PATRICK KANE

| OPP | DATE | TOI | G | A | TP | +/- | PIM | SOG | |
|---------------|-------|-----------------------|-----------|-----------|-----------|-----------|-----------|------------|--|
| @NYR | 10/10 | 20:23 | 1 | 0 | 1 | 1 | 0 | 2 | |
| @WSH | 10/11 | 21:49 | 0 | 0 | 0 | -3 | 0 | 2 | |
| NSH | 10/13 | 21:32 | 0 | 1 | 1 | -1 | 0 | 2 | |
| PHX | 10/15 | 17:17 | 0 | 0 | 0 | 0 | 0 | 3 | |
| @STL | 10/18 | 21:27 | 2 | 1 | 3 | 2 | 0 | 0 | |
| VAN | 10/19 | 20:06 | 1 | 2 | 3 | 1 | 0 | 6 | |
| EDM | 10/22 | 17:47 | 0 | 0 | 0 | 0 | 0 | 0 | |
| DET | 10/25 | 24:14 | 1 | 0 | 1 | -1 | 0 | 5 | |
| @MIN | 10/27 | 23:54 | 0 | 0 | 0 | 0 | 2 | 7 | |
| DAL | 10/31 | 20:12 | 1 | 2 | 3 | 2 | 0 | 4 | |
| @CBJ | 11/1 | 16:57 | 0 | 1 | 1 | 0 | 2 | 1 | |
| COL | 11/3 | 21:11 | 0 | 2 | 2 | 0 | 0 | 3 | |
| CGY | 11/9 | 18:28 | 1 | 2 | 3 | 2 | 0 | 3 | |
| BOS | 11/12 | 20:42 | 0 | 1 | 1 | 0 | 0 | 3 | |
| STL | 11/14 | 17:03 | 0 | 0 | 0 | -2 | 0 | 3 | |
| SJ | 11/16 | 17:53 | 1 | 1 | 2 | 0 | 0 | 3 | |
| @PHX | 11/18 | 15:59 | 0 | 1 | 1 | 1 | 4 | 0 | |
| @DAL | 11/20 | 19:33 | 2 | 0 | 2 | 2 | 0 | 4 | |
| @TOR | 11/22 | 21:25 | 1 | 0 | 1 | 0 | 0 | 3 | |
| SJ | 11/26 | 21:29 | 0 | 1 | 1 | 0 | 0 | 3 | |
| @ANA | 11/28 | 22:04 | 0 | 0 | 0 | 0 | 0 | 1 | |
| @LAK | 11/29 | 18:27 | 1 | 1 | 2 | -1 | 2 | 5 | |
| ANA | 12/3 | 19:39 | 0 | 1 | 1 | -1 | 0 | 1 | |
| @DET | 12/6 | 20:49 | 0 | 2 | 2 | -1 | 0 | 5 | |
| PHX | 12/7 | 15:26 | 0 | 1 | 1 | 0 | 0 | 2 | |
| OTT | 12/10 | 16:30 | 1 | 0 | 1 | 1 | 8 | 3 | |
| @COL | 12/12 | 18:01 | 0 | 0 | 0 | 0 | 0 | 3 | |
| CBJ | 12/14 | 17:52 | 0 | 1 | 1 | -1 | 0 | 4 | |
| @EDM | 12/16 | 15:54 | 1 | 2 | 3 | 2 | 2 | 5 | |
| @CGY | 12/19 | 14:39 | 1 | 0 | 1 | 0 | 0 | 3 | |
| @VAN | 12/20 | 15:28 | 1 | 0 | 1 | 2 | 2 | 1 | |
| PHI | 12/26 | 21:31 | 0 | 2 | 2 | 2 | 0 | 3 | |
| @MIN | 12/28 | 17:28 | 0 | 0 | 0 | -1 | 4 | 2 | |
| @DET | 12/30 | 14:02 | 0 | 0 | 0 | -1 | 0 | 2 | |
| DET | 1/1 | 17:51 | 0 | 0 | 0 | 0 | 0 | 3 | |
| CGY | 1/4 | DID NOT PLAY - INJURY | | | | | | | |
| @PHX | 1/6 | DID NOT PLAY - INJURY | | | | | | | |
| @COL | 1/8 | 17:41 | 0 | 1 | 1 | 0 | 0 | 5 | |
| @NSH | 1/10 | 17:21 | 0 | 0 | 0 | -3 | 0 | 3 | |
| NSH | 1/11 | 16:37 | 0 | 0 | 0 | 0 | 0 | 1 | |
| BUF | 1/14 | 15:05 | 0 | 0 | 0 | 0 | 0 | 0 | |
| NYR | 1/16 | 18:52 | 0 | 0 | 0 | 0 | 0 | 4 | |
| @STL | 1/17 | 18:48 | 0 | 0 | 0 | 0 | 0 | 2 | |
| MIN | 1/19 | 17:36 | 0 | 0 | 0 | -1 | 0 | 5 | |
| STL | 1/21 | 19:28 | 0 | 0 | 0 | 0 | 2 | 1 | |
| @ANA | 1/28 | 14:17 | 1 | 0 | 1 | -1 | 0 | 2 | |
| @LAK | 1/29 | 18:41 | 0 | 0 | 0 | -2 | 0 | 2 | |
| @SJ | 1/31 | 18:54 | 0 | 1 | 1 | 1 | 0 | 2 | |
| @EDM | 2/3 | 17:27 | 0 | 1 | 1 | 0 | 2 | 2 | |
| @CGY | 2/5 | 16:20 | 0 | 0 | 0 | 0 | 4 | 4 | |
| @VAN | 2/7 | 16:59 | 0 | 0 | 0 | -1 | 0 | 5 | |
| @ATL | 2/11 | 18:11 | 0 | 1 | 1 | 0 | 0 | 4 | |
| @STL | 2/13 | 20:06 | 0 | 0 | 0 | 0 | 2 | 0 | |
| DAL | 2/14 | 21:44 | 0 | 2 | 2 | 2 | 0 | 4 | |
| @TB | 2/17 | 19:03 | 1 | 2 | 3 | 1 | 0 | 7 | |
| @FLA | 2/19 | 18:40 | 0 | 0 | 0 | 0 | 0 | 4 | |
| @DAL | 2/21 | 18:45 | 1 | 0 | 1 | 1 | 0 | 6 | |
| MIN | 2/22 | 20:18 | 0 | 1 | 1 | 0 | 0 | 2 | |
| @NSH | 2/24 | 16:55 | 1 | 0 | 1 | 0 | 0 | 4 | |
| PIT | 2/27 | 21:55 | 0 | 1 | 1 | -1 | 0 | 4 | |
| LAK | 3/1 | 17:35 | 0 | 1 | 1 | 1 | 2 | 2 | |
| ANA | 3/3 | 17:08 | 0 | 0 | 0 | 0 | 0 | 4 | |
| @BOS | 3/7 | 18:30 | 1 | 1 | 2 | -1 | 0 | 6 | |
| COL | 3/8 | 17:51 | 0 | 0 | 0 | 0 | 0 | 4 | |
| CAR | 3/11 | 20:31 | 0 | 1 | 1 | 0 | 0 | 6 | |
| CBJ | 3/13 | 17:46 | 1 | 0 | 1 | -2 | 0 | 4 | |
| NYI | 3/15 | 22:29 | 1 | 0 | 1 | -1 | 2 | 7 | |
| @NJ | 3/17 | 18:12 | 0 | 1 | 1 | -2 | 0 | 2 | |
| @CBJ | 3/18 | 20:28 | 1 | 1 | 2 | -1 | 0 | 5 | |
| EDM | 3/20 | 18:47 | 0 | 0 | 0 | 0 | 0 | 5 | |
| LAK | 3/22 | 17:15 | 0 | 0 | 0 | 0 | 0 | 2 | |
| SJ | 3/25 | 17:46 | 0 | 0 | 0 | -1 | 0 | 4 | |
| NJ | 3/27 | 19:48 | 0 | 0 | 0 | -1 | 0 | 2 | |
| VAN | 3/29 | 17:22 | 0 | 0 | 0 | -1 | 0 | 3 | |
| @MTL | 3/31 | 18:23 | 0 | 0 | 0 | 0 | 0 | 5 | |
| STL | 4/1 | 19:52 | 0 | 1 | 1 | 1 | 2 | 2 | |
| NSH | 4/3 | 17:13 | 0 | 1 | 1 | 2 | 0 | 2 | |
| @CBJ | 4/5 | 20:29 | 0 | 0 | 0 | 0 | 0 | 3 | |
| @NSH | 4/7 | 19:41 | 1 | 1 | 2 | 3 | 0 | 3 | |
| CBJ | 4/8 | 17:56 | 0 | 1 | 1 | -2 | 0 | 2 | |
| @DET | 4/11 | 16:38 | 0 | 0 | 0 | 1 | 0 | 0 | |
| DET | 4/12 | 16:09 | 0 | 1 | 1 | 1 | 0 | 2 | |
| TOTALS | | 18:39 | 25 | 45 | 70 | -2 | 42 | 254 | |

2 DUNCAN KEITH

| OPP | DATE | TOI | G | A | TP | +/- | PIM | SOG | |
|---------------|-------|--------------------------------|----------|-----------|-----------|-----------|-----------|------------|--|
| @NYR | 10/10 | 29:46 | 1 | 0 | 1 | -2 | 0 | 5 | |
| @WSH | 10/11 | 28:14 | 0 | 0 | 0 | 1 | 0 | 1 | |
| NSH | 10/13 | 31:25 | 0 | 0 | 0 | 0 | 0 | 1 | |
| PHX | 10/15 | 26:50 | 0 | 2 | 2 | 3 | 0 | 1 | |
| @STL | 10/18 | 32:00 | 0 | 0 | 0 | -1 | 2 | 2 | |
| VAN | 10/19 | 28:11 | 0 | 1 | 1 | 0 | 0 | 2 | |
| EDM | 10/22 | 26:30 | 0 | 0 | 0 | 1 | 0 | 1 | |
| DET | 10/25 | 29:04 | 0 | 0 | 0 | -1 | 0 | 3 | |
| @MIN | 10/27 | 24:53 | 1 | 0 | 1 | 1 | 0 | 2 | |
| DAL | 10/31 | 28:33 | 0 | 0 | 0 | 0 | 0 | 0 | |
| @CBJ | 11/1 | 27:09 | 0 | 2 | 2 | -1 | 4 | 1 | |
| COL | 11/3 | 24:23 | 0 | 0 | 0 | 2 | 0 | 4 | |
| CGY | 11/9 | 25:11 | 0 | 0 | 0 | 0 | 0 | 3 | |
| BOS | 11/12 | 29:06 | 0 | 0 | 0 | 0 | 0 | 3 | |
| STL | 11/14 | 27:54 | 0 | 0 | 0 | 2 | 0 | 2 | |
| SJ | 11/16 | 24:44 | 0 | 0 | 0 | 2 | 0 | 1 | |
| @PHX | 11/18 | 23:26 | 0 | 0 | 0 | 0 | 0 | 2 | |
| @DAL | 11/20 | 22:39 | 0 | 0 | 0 | 2 | 3 | 5 | |
| @TOR | 11/22 | 28:50 | 0 | 2 | 2 | 2 | 0 | 3 | |
| SJ | 11/26 | 25:47 | 0 | 0 | 0 | -2 | 0 | 2 | |
| @ANA | 11/28 | 26:13 | 0 | 0 | 0 | 0 | 0 | 1 | |
| @LAK | 11/29 | 24:13 | 0 | 0 | 0 | -2 | 0 | 0 | |
| ANA | 12/3 | 26:25 | 0 | 1 | 1 | 2 | 0 | 5 | |
| @DET | 12/6 | 28:46 | 0 | 0 | 0 | -1 | 2 | 2 | |
| PHX | 12/7 | 21:36 | 9 | 1 | 1 | 2 | 0 | 1 | |
| OTT | 12/10 | 26:19 | 0 | 0 | 0 | 0 | 2 | 2 | |
| @COL | 12/12 | 24:49 | 0 | 1 | 1 | 3 | 2 | 3 | |
| CBJ | 12/14 | 26:26 | 0 | 2 | 2 | 2 | 0 | 1 | |
| @EDM | 12/16 | 23:08 | 1 | 1 | 2 | 2 | 0 | 4 | |
| @CGY | 12/19 | 26:23 | 1 | 0 | 1 | 1 | 0 | 1 | |
| @VAN | 12/20 | 26:57 | 0 | 0 | 0 | 0 | 2 | 4 | |
| PHI | 12/26 | 24:55 | 0 | 0 | 0 | 1 | 0 | 1 | |
| @MIN | 12/28 | 20:39 | 0 | 1 | 1 | 1 | 0 | 1 | |
| @DET | 12/30 | 23:32 | 0 | 0 | 0 | 0 | 0 | 1 | |
| DET | 1/1 | 23:55 | 1 | 0 | 1 | -2 | 0 | 3 | |
| CGY | 1/4 | 26:03 | 0 | 2 | 2 | 3 | 0 | 2 | |
| @PHX | 1/6 | 23:26 | 0 | 2 | 2 | 4 | 0 | 4 | |
| @COL | 1/8 | 21:59 | 0 | 0 | 0 | -1 | 0 | 1 | |
| @NSH | 1/10 | 24:26 | 0 | 0 | 0 | -2 | 2 | 1 | |
| NSH | 1/11 | 23:05 | 0 | 2 | 2 | 1 | 0 | 2 | |
| BUF | 1/14 | 11:48 | 0 | 1 | 1 | 1 | 0 | 3 | |
| NYR | 1/16 | DID NOT PLAY - INJURY | | | | | | | |
| @STL | 1/17 | DID NOT PLAY - INJURY | | | | | | | |
| MIN | 1/19 | DID NOT PLAY - INJURY | | | | | | | |
| STL | 1/21 | DID NOT PLAY - INJURY | | | | | | | |
| @ANA | 1/28 | 24:13 | 0 | 1 | 1 | 1 | 2 | 2 | |
| @LAK | 1/29 | 25:49 | 0 | 1 | 1 | 1 | 0 | 4 | |
| @SJ | 1/31 | 26:53 | 1 | 0 | 1 | 1 | 2 | 3 | |
| @EDM | 2/3 | 25:05 | 0 | 0 | 0 | 0 | 0 | 2 | |
| @CGY | 2/5 | 22:55 | 0 | 0 | 0 | 1 | 4 | 2 | |
| @VAN | 2/7 | 23:20 | 0 | 0 | 0 | -2 | 2 | 3 | |
| @ATL | 2/11 | 24:04 | 0 | 0 | 0 | 1 | 2 | 0 | |
| @STL | 2/13 | 22:58 | 0 | 0 | 0 | 0 | 2 | 2 | |
| DAL | 2/14 | 20:34 | 0 | 0 | 0 | 2 | 2 | 0 | |
| @TB | 2/17 | 23:34 | 1 | 1 | 2 | 3 | 0 | 3 | |
| @FLA | 2/19 | 22:12 | 0 | 1 | 1 | 1 | 0 | 2 | |
| @DAL | 2/21 | 19:02 | 0 | 0 | 0 | 0 | 0 | 0 | |
| MIN | 2/22 | 29:14 | 0 | 0 | 0 | -1 | 0 | 2 | |
| @NSH | 2/24 | 27:42 | 0 | 0 | 0 | 0 | 0 | 2 | |
| PIT | 2/27 | 25:42 | 0 | 0 | 0 | -1 | 0 | 1 | |
| LAK | 3/1 | 23:00 | 1 | 0 | 1 | 1 | 2 | 3 | |
| ANA | 3/3 | 29:01 | 0 | 0 | 0 | 1 | 0 | 4 | |
| @BOS | 3/7 | 27:44 | 0 | 0 | 0 | -2 | 0 | 3 | |
| COL | 3/8 | 25:45 | 0 | 0 | 0 | -2 | 0 | 0 | |
| CAR | 3/11 | 29:55 | 0 | 1 | 1 | 1 | 0 | 5 | |
| CBJ | 3/13 | 26:15 | 0 | 2 | 2 | -2 | 0 | 2 | |
| NYI | 3/15 | 27:58 | 0 | 0 | 0 | 0 | 0 | 4 | |
| @NJ | 3/17 | 25:26 | 0 | 0 | 0 | -1 | 2 | 5 | |
| @CBJ | 3/18 | 29:23 | 0 | 0 | 0 | 1 | 0 | 3 | |
| EDM | 3/20 | 28:02 | 0 | 2 | 2 | 0 | 0 | 3 | |
| LAK | 3/22 | 25:27 | 0 | 3 | 3 | 3 | 0 | 4 | |
| SJ | 3/25 | 25:00 | 0 | 0 | 0 | 0 | 2 | 0 | |
| NJ | 3/27 | 26:00 | 0 | 1 | 1 | 2 | 2 | 7 | |
| VAN | 3/29 | 17:39 | 0 | 0 | 0 | -2 | 12 | 1 | |
| @MTL | 3/31 | 24:47 | 0 | 0 | 0 | -1 | 2 | 3 | |
| STL | 4/1 | 27:57 | 0 | 0 | 0 | 2 | 0 | 2 | |
| NSH | 4/3 | 26:25 | 0 | 0 | 0 | 0 | 0 | 2 | |
| @CBJ | 4/5 | 27:40 | 0 | 0 | 0 | 1 | 2 | 2 | |
| @NSH | 4/7 | 27:24 | 0 | 0 | 0 | 0 | 0 | 1 | |
| CBJ | 4/8 | 28:41 | 0 | 2 | 2 | 0 | 0 | 2 | |
| @DET | 4/11 | 26:25 | 0 | 0 | 0 | 1 | 0 | 2 | |
| DET | 4/12 | DID NOT PLAY - HEALTHY SCRATCH | | | | | | | |
| TOTALS | | 25:34 | 8 | 36 | 44 | 33 | 60 | 173 | |

GAME-BY-GAME STATISTICS

82 THOMAS KOPECKY

AS MEMBER OF DETROIT RED WINGS

| OPP | DATE | TOI | G | A | TP | +/- | PIM | SOG | |
|---------------|-------|--------------|--------------|-----------|-----------|-----------|-----------|------------|--|
| TOR | 10/9 | 8:19 | 0 | 0 | 0 | 0 | 2 | 3 | |
| @OTT | 10/11 | 8:08 | 0 | 0 | 0 | 0 | 0 | 3 | |
| @CAR | 10/13 | 10:27 | 0 | 0 | 0 | 0 | 0 | 2 | |
| VAN | 10/16 | 7:16 | 0 | 0 | 0 | 0 | 0 | 3 | |
| NYR | 10/18 | 8:46 | 0 | 0 | 0 | 0 | 0 | 0 | |
| @STL | 10/22 | 8:36 | 0 | 0 | 0 | 0 | 0 | 0 | |
| ATL | 10/24 | 7:27 | 0 | 0 | 0 | -1 | 0 | 3 | |
| @CHI | 10/25 | 8:09 | 0 | 0 | 0 | 0 | 0 | 1 | |
| @LAK | 10/27 | 11:17 | 0 | 0 | 0 | 0 | 0 | 0 | |
| @ANA | 10/29 | 7:48 | 0 | 0 | 0 | -1 | 2 | 2 | |
| @SJS | 10/30 | 14:14 | 0 | 1 | 1 | 0 | 0 | 1 | |
| @VAN | 11/2 | 8:41 | 0 | 0 | 0 | 0 | 2 | 0 | |
| NJD | 11/8 | 8:24 | 0 | 1 | 1 | 1 | 0 | 0 | |
| PIT | 11/11 | 9:03 | 0 | 0 | 0 | 0 | 0 | 2 | |
| @TBL | 11/13 | 10:03 | 0 | 0 | 0 | 0 | 0 | 1 | |
| @FLA | 11/14 | 11:13 | 0 | 0 | 0 | 0 | 2 | 3 | |
| EDM | 11/17 | 10:40 | 0 | 0 | 0 | 1 | 0 | 2 | |
| @EDM | 11/20 | 12:26 | 1 | 0 | 1 | 0 | 2 | 2 | |
| @CGY | 11/22 | 12:20 | 0 | 0 | 0 | 1 | 0 | 1 | |
| @VAN | 11/24 | 14:54 | 0 | 0 | 0 | 0 | 0 | 1 | |
| MTL | 11/26 | 13:46 | 0 | 0 | 0 | -1 | 2 | 5 | |
| CBJ | 11/28 | 13:11 | 0 | 0 | 0 | -1 | 2 | 0 | |
| @BOS | 11/29 | 12:05 | 0 | 0 | 0 | -2 | 0 | 2 | |
| ANA | 12/1 | 11:52 | 0 | 0 | 0 | -1 | 0 | 0 | |
| VAN | 12/4 | 10:51 | 0 | 1 | 1 | 1 | 0 | 0 | |
| CHI | 12/6 | 10:42 | 0 | 0 | 0 | 0 | 0 | 1 | |
| CGY | 12/10 | 5:58 | 0 | 0 | 0 | -1 | 0 | 0 | |
| @DAL | 12/12 | 7:02 | 0 | 0 | 0 | -1 | 0 | 0 | |
| @PHX | 12/13 | 6:55 | 0 | 0 | 0 | -2 | 0 | 0 | |
| COL | 12/15 | 4:34 | 0 | 0 | 0 | 0 | 2 | 0 | |
| SJS | 12/18 | 9:54 | 0 | 1 | 1 | 1 | 0 | 1 | |
| LAK | 12/20 | 8:16 | 0 | 0 | 0 | 0 | 0 | 0 | |
| STL | 12/23 | 9:18 | 0 | 0 | 0 | 0 | 0 | 3 | |
| @CBJ | 12/27 | 6:26 | 0 | 0 | 0 | 0 | 2 | 0 | |
| DAL | 12/29 | | DID NOT PLAY | | | | | | |
| CHI | 12/30 | 7:28 | 1 | 0 | 1 | 1 | 0 | 1 | |
| @CHI | 1/1 | | DID NOT PLAY | | | | | | |
| @MIN | 1/3 | 10:33 | 0 | 0 | 0 | 0 | 0 | 2 | |
| CBJ | 1/6 | 7:31 | 0 | 0 | 0 | 0 | 4 | 0 | |
| DAL | 1/8 | 10:58 | 0 | 1 | 1 | 1 | 0 | 1 | |
| BUF | 1/10 | 7:50 | 0 | 0 | 0 | 0 | 0 | 2 | |
| @DAL | 1/12 | 6:11 | 0 | 0 | 0 | -1 | 0 | 1 | |
| @ANA | 1/14 | 7:15 | 0 | 0 | 0 | 1 | 0 | 0 | |
| @LAK | 1/15 | 11:13 | 0 | 1 | 1 | 2 | 2 | 1 | |
| @SJS | 1/17 | 10:19 | 0 | 0 | 0 | 0 | 0 | 0 | |
| @PHX | 1/20 | 11:32 | 0 | 0 | 0 | 0 | 0 | 2 | |
| @CBJ | 1/27 | 14:26 | 0 | 0 | 0 | 1 | 2 | 1 | |
| DAL | 1/29 | 11:05 | 0 | 0 | 0 | 1 | 0 | 1 | |
| @WSH | 1/31 | 12:45 | 0 | 0 | 0 | -2 | 0 | 1 | |
| STL | 2/2 | 12:04 | 0 | 1 | 1 | 1 | 0 | 1 | |
| PHX | 2/4 | 10:53 | 0 | 0 | 0 | 0 | 0 | 0 | |
| EDM | 2/7 | | DID NOT PLAY | | | | | | |
| @PIT | 2/8 | 10:27 | 0 | 0 | 0 | 0 | 0 | 1 | |
| @NSH | 2/10 | 6:03 | 0 | 0 | 0 | -1 | 2 | 0 | |
| MIN | 2/12 | 10:45 | 0 | 1 | 1 | 1 | 0 | 1 | |
| @CBJ | 2/13 | 9:15 | 0 | 0 | 0 | -1 | 0 | 0 | |
| COL | 2/15 | 9:37 | 0 | 0 | 0 | -1 | 0 | 0 | |
| NSH | 2/18 | 12:28 | 0 | 0 | 0 | 0 | 2 | 3 | |
| ANA | 2/20 | 8:42 | 0 | 1 | 1 | 0 | 0 | 1 | |
| @MIN | 2/21 | 10:23 | 1 | 0 | 1 | 2 | 0 | 4 | |
| SJS | 2/25 | | DID NOT PLAY | | | | | | |
| LAK | 2/27 | 12:12 | 1 | 0 | 1 | 1 | 2 | 5 | |
| @NSH | 2/28 | 14:29 | 0 | 0 | 0 | -1 | 2 | 6 | |
| @STL | 3/3 | 14:30 | 1 | 2 | 3 | 3 | 2 | 1 | |
| @COL | 3/4 | 16:01 | 0 | 1 | 1 | 1 | 0 | 4 | |
| CBJ | 3/7 | 15:21 | 0 | 0 | 0 | 0 | 0 | 6 | |
| PHX | 3/10 | 12:07 | 0 | 0 | 0 | 0 | 2 | 2 | |
| CGY | 3/12 | 12:08 | 0 | 1 | 1 | -2 | 0 | 1 | |
| @STL | 3/14 | 12:59 | 1 | 0 | 1 | -1 | 0 | 2 | |
| @CBJ | 3/15 | 12:56 | 0 | 0 | 0 | 0 | 2 | 1 | |
| PHI | 3/17 | 14:28 | 0 | 0 | 0 | -1 | 2 | 4 | |
| @ATL | 3/20 | 14:16 | 0 | 0 | 0 | -1 | 0 | 2 | |
| @CGY | 3/23 | 11:29 | 0 | 0 | 0 | -2 | 0 | 1 | |
| @EDM | 3/24 | 7:28 | 0 | 0 | 0 | 0 | 2 | 0 | |
| NYI | 3/27 | 7:47 | 0 | 0 | 0 | 0 | 0 | 3 | |
| NSH | 3/29 | 9:06 | 0 | 0 | 0 | -1 | 0 | 1 | |
| STL | 4/2 | 8:13 | 0 | 0 | 0 | -2 | 2 | 0 | |
| MIN | 4/5 | 7:54 | 0 | 0 | 0 | 0 | 0 | 0 | |
| @BUF | 4/6 | 11:35 | 0 | 0 | 0 | 0 | 0 | 2 | |
| NSH | 4/9 | 11:16 | 0 | 0 | 0 | 0 | 0 | 1 | |
| CHI | 4/11 | 15:40 | 0 | 0 | 0 | 0 | 0 | 1 | |
| @CHI | 4/12 | 13:40 | 0 | 0 | 0 | 0 | 0 | 1 | |
| TOTALS | | 10:24 | 6 | 13 | 19 | -7 | 46 | 110 | |

16 ANDREW LADD

| OPP | DATE | TOI | G | A | TP | +/- | PIM | SOG |
|---------------|-------|--------------|-----------|-----------|-----------|-----------|-----------|------------|
| @NVR | 10/10 | 17:12 | 0 | 0 | 0 | -2 | 4 | 2 |
| @WSH | 10/11 | 12:34 | 0 | 1 | 1 | 1 | 0 | 1 |
| NSH | 10/13 | 14:44 | 0 | 0 | 0 | 0 | 0 | 2 |
| PHX | 10/15 | 13:58 | 0 | 0 | 0 | 0 | 1 | 0 |
| @STL | 10/18 | 11:06 | 0 | 0 | 0 | 0 | 0 | 1 |
| VAN | 10/19 | 14:00 | 0 | 0 | 0 | 0 | 2 | 0 |
| EDM | 10/22 | 12:49 | 0 | 0 | 0 | 0 | 0 | 2 |
| DET | 10/25 | 12:29 | 0 | 0 | 0 | -1 | 0 | 1 |
| @MIN | 10/27 | 8:28 | 0 | 0 | 0 | 0 | 0 | 3 |
| DAL | 10/31 | 11:37 | 1 | 0 | 1 | 1 | 0 | 0 |
| @CBJ | 11/1 | 12:19 | 0 | 0 | 0 | 0 | 0 | 2 |
| COL | 11/3 | 13:16 | 2 | 1 | 3 | 2 | 2 | 4 |
| CGY | 11/9 | 11:23 | 0 | 0 | 0 | 1 | 2 | 0 |
| BOS | 11/12 | 10:04 | 0 | 0 | 0 | 0 | 0 | 4 |
| STL | 11/14 | 13:02 | 2 | 2 | 2 | 2 | 0 | 3 |
| SJ | 11/16 | 13:45 | 0 | 0 | 0 | 0 | 2 | 1 |
| @PHX | 11/18 | 15:44 | 0 | 0 | 0 | 0 | 0 | 1 |
| @DAL | 11/20 | 14:14 | 0 | 0 | 0 | 0 | 0 | 1 |
| @TOR | 11/22 | 14:51 | 0 | 1 | 1 | 1 | 0 | 0 |
| SJ | 11/26 | 14:24 | 0 | 0 | 0 | -1 | 0 | 2 |
| @ANA | 11/28 | 16:00 | 0 | 0 | 0 | 0 | 0 | 2 |
| @LAK | 11/29 | 13:04 | 0 | 0 | 0 | 1 | 0 | 2 |
| ANA | 12/3 | 17:02 | 0 | 1 | 1 | 1 | 0 | 4 |
| @DET | 12/6 | 14:51 | 1 | 1 | 2 | 0 | 0 | 4 |
| PHX | 12/7 | 16:12 | 1 | 3 | 4 | 4 | 0 | 2 |
| OTT | 12/10 | 15:49 | 0 | 0 | 0 | 0 | 0 | 3 |
| @COL | 12/12 | 11:32 | 1 | 0 | 1 | 1 | 0 | 2 |
| CBJ | 12/14 | 15:53 | 0 | 1 | 1 | 1 | 0 | 3 |
| @EDM | 12/16 | 16:14 | 0 | 3 | 3 | 3 | 0 | 0 |
| @CGY | 12/19 | 15:51 | 0 | 1 | 1 | 1 | 0 | 5 |
| @VAN | 12/20 | 17:20 | 0 | 1 | 1 | 0 | 0 | 4 |
| PHI | 12/26 | 13:24 | 1 | 0 | 1 | 0 | 2 | 1 |
| @MIN | 12/28 | 13:11 | 0 | 0 | 0 | 0 | 0 | 4 |
| @DET | 12/30 | 13:50 | 0 | 0 | 0 | -1 | 0 | 1 |
| DET | 1/1 | 14:18 | 0 | 0 | 0 | -1 | 0 | 2 |
| CGY | 1/4 | 17:40 | 1 | 1 | 2 | 2 | 0 | 2 |
| @PHX | 1/6 | 16:57 | 0 | 0 | 0 | 0 | 2 | 6 |
| @COL | 1/8 | 16:26 | 0 | 0 | 0 | -1 | 0 | 7 |
| @NSH | 1/10 | 14:58 | 0 | 0 | 0 | 0 | 0 | 1 |
| NSH | 1/11 | 15:53 | 0 | 1 | 1 | 2 | 0 | 5 |
| BUF | 1/14 | 17:16 | 0 | 1 | 1 | 1 | 0 | 2 |
| NYR | 1/16 | 13:59 | 0 | 0 | 0 | 0 | 2 | 0 |
| @STL | 1/17 | 15:23 | 0 | 0 | 0 | 0 | 0 | 2 |
| MIN | 1/19 | 15:08 | 0 | 1 | 1 | 0 | 0 | 6 |
| STL | 1/21 | 15:18 | 0 | 0 | 0 | 0 | 0 | 1 |
| @ANA | 1/28 | 19:43 | 0 | 0 | 0 | 0 | 0 | 1 |
| @LAK | 1/29 | 12:12 | 0 | 0 | 0 | -1 | 0 | 3 |
| @SJ | 1/31 | 14:38 | 0 | 1 | 1 | 0 | 0 | 3 |
| @EDM | 2/3 | 14:47 | 0 | 0 | 0 | 1 | 0 | 1 |
| @CGY | 2/5 | 14:58 | 1 | 2 | 3 | 1 | 0 | 3 |
| @VAN | 2/7 | 16:26 | 0 | 0 | 0 | -1 | 0 | 7 |
| @ATL | 2/11 | 17:38 | 0 | 0 | 0 | 0 | 0 | 1 |
| @STL | 2/13 | 15:39 | 0 | 0 | 0 | 0 | 0 | 1 |
| DAL | 2/14 | 14:08 | 0 | 1 | 1 | 2 | 0 | 2 |
| @TB | 2/17 | 14:28 | 0 | 0 | 0 | 0 | 2 | 6 |
| @FLA | 2/19 | 13:20 | 1 | 0 | 1 | 1 | 0 | 2 |
| @DAL | 2/21 | 16:28 | 0 | 0 | 0 | 0 | 0 | 3 |
| MIN | 2/22 | 9:39 | 0 | 0 | 0 | 0 | 0 | 3 |
| @NSH | 2/24 | 13:40 | 0 | 0 | 0 | 0 | 2 | 1 |
| PIT | 2/27 | 17:22 | 0 | 1 | 1 | 0 | 0 | 2 |
| LAK | 3/1 | 14:08 | 0 | 1 | 1 | 1 | 0 | 6 |
| ANA | 3/3 | 16:33 | 1 | 0 | 1 | 1 | 2 | 2 |
| @BOS | 3/7 | 14:45 | 0 | 1 | 1 | -1 | 0 | 2 |
| COL | 3/8 | 13:21 | 0 | 0 | 0 | -2 | 0 | 2 |
| CAR | 3/11 | 16:52 | 0 | 0 | 0 | 1 | 0 | 5 |
| CBJ | 3/13 | 15:54 | 0 | 0 | 0 | -2 | 0 | 2 |
| NYI | 3/15 | 9:58 | 0 | 0 | 0 | 0 | 0 | 3 |
| @NJ | 3/17 | 10:57 | 0 | 0 | 0 | 0 | 0 | 2 |
| @CBJ | 3/18 | 10:50 | 0 | 1 | 1 | 0 | 2 | 0 |
| EDM | 3/20 | 16:11 | 0 | 0 | 0 | 0 | 0 | 2 |
| LAK | 3/22 | 13:39 | 0 | 1 | 1 | 1 | 0 | 2 |
| SJ | 3/25 | 15:50 | 2 | 2 | 2 | 1 | 0 | 3 |
| NJ | 3/27 | 11:42 | 0 | 0 | 0 | 1 | 0 | 2 |
| VAN | 3/29 | 13:21 | 0 | 0 | 0 | -3 | 0 | 1 |
| @MTL | 3/31 | 10:34 | 0 | 0 | 0 | -1 | 0 | 5 |
| STL | 4/1 | 12:42 | 0 | 1 | 1 | 1 | 0 | 2 |
| NSH | 4/3 | 17:48 | 0 | 1 | 1 | 0 | 0 | 1 |
| @CBJ | 4/5 | 13:50 | 0 | 1 | 1 | 1 | 0 | 3 |
| @NSH | 4/7 | 15:52 | 0 | 1 | 1 | 1 | 2 | 3 |
| CBJ | 4/8 | 15:59 | 0 | 0 | 0 | 0 | 0 | 0 |
| @DET | 4/11 | 14:34 | 1 | 1 | 2 | 2 | 0 | 4 |
| DET | 4/12 | 14:34 | 1 | 0 | 1 | 2 | 1 | 2 |
| TOTALS | | 14:23 | 15 | 34 | 49 | 26 | 28 | 195 |

PLAYERS

GAME-BY-GAME STATISTICS



PLAYERS

11 JOHN MADDEN - AS MEMBER OF NEW JERSEY DEVILS

| OPP | DATE | TOI | G | A | TP | +/- | PIM | SOG | |
|---------------|-------|--------------|-----------------------|-----------|-----------|-----------|-----------|------------|--|
| NYI | 10/10 | 16:52 | 0 | 0 | 0 | 0 | 0 | 4 | |
| @PIT | 10/11 | 17:43 | 0 | 0 | 0 | 0 | 0 | 0 | |
| @NYR | 10/13 | 16:21 | 1 | 0 | 1 | 0 | 0 | 4 | |
| @ATL | 10/16 | 18:44 | 0 | 0 | 0 | 0 | 0 | 3 | |
| @WSH | 10/18 | 23:07 | 0 | 0 | 0 | 0 | 4 | 4 | |
| DAL | 10/22 | 18:34 | 2 | 0 | 2 | 2 | 0 | 3 | |
| PHI | 10/24 | 17:40 | 0 | 0 | 0 | -3 | 2 | 0 | |
| @PHI | 10/25 | 20:25 | 0 | 0 | 0 | 0 | 0 | 4 | |
| TOR | 10/29 | 18:58 | 0 | 1 | 1 | 0 | 0 | 2 | |
| ATL | 11/1 | 15:56 | 0 | 1 | 1 | 1 | 2 | 1 | |
| BUF | 11/3 | 16:04 | 0 | 0 | 0 | 0 | 0 | 1 | |
| TBL | 11/5 | 20:08 | 0 | 1 | 1 | 1 | 2 | 3 | |
| @DET | 11/8 | 19:59 | 0 | 0 | 0 | -1 | 0 | 0 | |
| EDM | 11/9 | 18:02 | 0 | 0 | 0 | -1 | 0 | 2 | |
| NYR | 11/12 | 18:08 | 0 | 0 | 0 | 0 | 0 | 2 | |
| @WSH | 11/14 | 14:57 | 0 | 0 | 0 | 0 | 0 | 4 | |
| WSH | 11/15 | 20:29 | 0 | 1 | 1 | -3 | 0 | 1 | |
| FLA | 11/20 | 19:32 | 0 | 1 | 1 | 1 | 0 | 0 | |
| NYI | 11/21 | | DID NOT PLAY - INJURY | | | | | | |
| @TBL | 11/23 | | DID NOT PLAY - INJURY | | | | | | |
| @FLA | 11/26 | | DID NOT PLAY - INJURY | | | | | | |
| @PIT | 11/29 | | DID NOT PLAY - INJURY | | | | | | |
| @PHI | 12/4 | 16:39 | 0 | 0 | 0 | 0 | 0 | 3 | |
| MTL | 12/6 | 17:35 | 0 | 0 | 0 | 0 | 0 | 0 | |
| PIT | 12/10 | 15:35 | 0 | 0 | 0 | -1 | 0 | 2 | |
| NYR | 12/12 | 22:22 | 0 | 1 | 1 | -3 | 2 | 0 | |
| BUF | 12/13 | 17:13 | 0 | 0 | 0 | 0 | 0 | 0 | |
| @TOR | 12/16 | 15:28 | 0 | 0 | 0 | 0 | 0 | 0 | |
| @BUF | 12/17 | 12:26 | 0 | 0 | 0 | -1 | 0 | 0 | |
| OTT | 12/19 | | DID NOT PLAY - INJURY | | | | | | |
| PHI | 12/21 | | DID NOT PLAY - INJURY | | | | | | |
| BOS | 12/23 | 12:47 | 0 | 0 | 0 | 0 | 0 | 1 | |
| PIT | 12/26 | 12:54 | 0 | 0 | 0 | 0 | 0 | 1 | |
| @NYR | 12/27 | 13:19 | 0 | 0 | 0 | 0 | 2 | 1 | |
| @STL | 12/30 | 13:43 | 0 | 1 | 1 | 1 | 0 | 0 | |
| @DAL | 12/31 | 15:35 | 0 | 0 | 0 | -1 | 0 | 3 | |
| MTL | 1/2 | 16:48 | 1 | 0 | 1 | 1 | 0 | 1 | |
| OTT | 1/4 | 16:09 | 0 | 0 | 0 | 0 | 0 | 3 | |
| @CAR | 1/6 | 14:50 | 0 | 0 | 0 | 0 | 0 | 0 | |
| ATL | 1/8 | 12:41 | 0 | 0 | 0 | -1 | 0 | 2 | |
| @LAK | 1/10 | 15:37 | 0 | 0 | 0 | 0 | 0 | 1 | |
| ANA | 1/11 | 11:41 | 0 | 0 | 0 | -1 | 0 | 0 | |
| @VAN | 1/13 | 15:36 | 0 | 1 | 1 | 1 | 0 | 1 | |
| @CBJ | 1/16 | 15:49 | 1 | 0 | 1 | 1 | 0 | 3 | |
| @NYI | 1/17 | 13:58 | 0 | 1 | 1 | 0 | 2 | 2 | |
| @NSH | 1/19 | 17:29 | 0 | 2 | 2 | 2 | 0 | 1 | |
| MTL | 1/21 | 14:30 | 0 | 2 | 2 | 2 | 0 | 5 | |
| @OTT | 1/27 | 15:55 | 0 | 0 | 0 | 0 | 0 | 3 | |
| @BOS | 1/29 | 18:29 | 0 | 0 | 0 | 1 | 0 | 2 | |
| PIT | 1/30 | 15:24 | 0 | 0 | 0 | -1 | 0 | 1 | |
| WSH | 2/3 | 17:15 | 0 | 0 | 0 | -1 | 0 | 3 | |
| @ATL | 2/6 | 19:03 | 1 | 1 | 2 | 1 | 0 | 3 | |
| LAK | 2/7 | 14:59 | 0 | 0 | 0 | 0 | 2 | 2 | |
| NYR | 2/9 | 17:43 | 0 | 0 | 0 | 0 | 0 | 4 | |
| NYI | 2/11 | 16:33 | 0 | 0 | 0 | 0 | 0 | 4 | |
| BOS | 2/13 | 16:28 | 0 | 1 | 1 | 1 | 0 | 0 | |
| SJS | 2/15 | 15:32 | 0 | 1 | 1 | 0 | 0 | 2 | |
| @FLA | 2/17 | 16:17 | 0 | 0 | 0 | -1 | 0 | 1 | |
| @TBL | 2/19 | 16:20 | 0 | 0 | 0 | 0 | 0 | 1 | |
| @NYI | 2/21 | 16:09 | 0 | 0 | 0 | 0 | 0 | 1 | |
| COL | 2/26 | 14:26 | 0 | 0 | 0 | 0 | 0 | 1 | |
| FLA | 2/28 | 18:27 | 0 | 0 | 0 | 0 | 0 | 6 | |
| PHI | 3/1 | 15:30 | 0 | 0 | 0 | 0 | 0 | 1 | |
| @TOR | 3/3 | 14:45 | 0 | 0 | 0 | 0 | 0 | 2 | |
| @NYI | 3/7 | 11:40 | 0 | 0 | 0 | -1 | 2 | 1 | |
| CGY | 3/10 | 16:06 | 0 | 0 | 0 | 0 | 0 | 0 | |
| PHX | 3/12 | 15:43 | 1 | 0 | 1 | 1 | 0 | 3 | |
| @MTL | 3/14 | 13:31 | 0 | 0 | 0 | 0 | 0 | 4 | |
| CHI | 3/17 | 12:21 | 0 | 0 | 0 | 0 | 2 | 0 | |
| @CAR | 3/18 | 14:53 | 0 | 0 | 0 | 0 | 0 | 3 | |
| MIN | 3/20 | 18:45 | 0 | 0 | 0 | 0 | 0 | 0 | |
| @BOS | 3/22 | 15:27 | 0 | 0 | 0 | -1 | 0 | 0 | |
| @PHI | 3/23 | 12:05 | 0 | 0 | 0 | -1 | 0 | 2 | |
| @CHI | 3/27 | 19:08 | 0 | 0 | 0 | 1 | 0 | 2 | |
| CAR | 3/28 | 18:12 | 0 | 0 | 0 | 1 | 0 | 0 | |
| @NYR | 3/30 | 17:03 | 0 | 0 | 0 | 0 | 0 | 3 | |
| @PIT | 4/1 | 16:31 | 0 | 0 | 0 | -1 | 2 | 1 | |
| TBL | 4/3 | 16:14 | 0 | 0 | 0 | 0 | 2 | 1 | |
| @BUF | 4/4 | 18:41 | 0 | 0 | 0 | 0 | 0 | 2 | |
| TOR | 4/7 | 13:32 | 0 | 0 | 0 | -1 | 0 | 1 | |
| @OTT | 4/9 | 17:54 | 0 | 0 | 0 | -2 | 0 | 1 | |
| CAR | 4/11 | 18:17 | 0 | 0 | 0 | 0 | 0 | 1 | |
| TOTALS | | 16:25 | 7 | 16 | 23 | -7 | 26 | 132 | |

7 BRENT SEABROOK

| OPP | DATE | TOI | G | A | TP | +/- | PIM | SOG |
|---------------|-------|--------------|----------|-----------|-----------|-----------|-----------|------------|
| @NYR | 10/10 | 26:23 | 0 | 0 | 0 | -1 | 0 | 2 |
| @WSH | 10/11 | 19:26 | 0 | 0 | 0 | 0 | 0 | 4 |
| NSH | 10/13 | 23:24 | 0 | 1 | 1 | 0 | 0 | 2 |
| PHX | 10/15 | 23:01 | 0 | 0 | 0 | 0 | 2 | 4 |
| @STL | 10/18 | 27:30 | 0 | 0 | 0 | -1 | 0 | 2 |
| VAN | 10/19 | 23:41 | 1 | 0 | 1 | 0 | 0 | 2 |
| EDM | 10/22 | 23:05 | 2 | 0 | 2 | 2 | 0 | 2 |
| DET | 10/25 | 23:45 | 0 | 0 | 0 | -2 | 2 | 1 |
| @MIN | 10/27 | 22:08 | 0 | 0 | 0 | 1 | 0 | 1 |
| DAL | 10/31 | 24:14 | 0 | 0 | 0 | 0 | 0 | 2 |
| @CBJ | 11/1 | 28:44 | 1 | 0 | 1 | -2 | 0 | 2 |
| COL | 11/3 | 22:24 | 0 | 1 | 1 | 2 | 0 | 2 |
| CGY | 11/9 | 26:11 | 0 | 1 | 1 | 0 | 4 | 1 |
| BOS | 11/12 | 27:56 | 0 | 0 | 0 | 0 | 0 | 2 |
| STL | 11/14 | 24:20 | 0 | 0 | 0 | 0 | 2 | 9 |
| SJ | 11/16 | 23:43 | 0 | 0 | 0 | 1 | 0 | 0 |
| @PHX | 11/18 | 23:28 | 0 | 0 | 0 | 0 | 0 | 0 |
| @DAL | 11/20 | 22:49 | 0 | 0 | 0 | 0 | 2 | 0 |
| @TOR | 11/22 | 25:47 | 0 | 0 | 0 | 0 | 2 | 2 |
| SJ | 11/26 | 22:23 | 0 | 0 | 0 | -2 | 2 | 1 |
| @ANA | 11/28 | 22:26 | 0 | 0 | 0 | 0 | 0 | 3 |
| @LAK | 11/29 | 24:47 | 0 | 1 | 1 | -1 | 0 | 1 |
| ANA | 12/3 | 26:20 | 0 | 0 | 0 | 0 | 2 | 0 |
| @DET | 12/6 | 27:05 | 0 | 0 | 0 | -1 | 0 | 2 |
| PHX | 12/7 | 19:58 | 0 | 1 | 1 | 2 | 0 | 0 |
| OTT | 12/10 | 27:13 | 0 | 0 | 0 | 0 | 0 | 2 |
| @COL | 12/12 | 16:00 | 0 | 0 | 0 | -1 | 2 | 2 |
| CBJ | 12/14 | 22:36 | 1 | 0 | 1 | 2 | 2 | 4 |
| @EDM | 12/16 | 21:17 | 0 | 0 | 0 | 0 | 2 | 0 |
| @CGY | 12/19 | 25:48 | 0 | 1 | 1 | 1 | 0 | 1 |
| @VAN | 12/20 | 24:44 | 0 | 0 | 0 | 1 | 0 | 2 |
| PHI | 12/26 | 20:06 | 0 | 0 | 0 | 1 | 0 | 0 |
| @MIN | 12/28 | 21:05 | 0 | 0 | 0 | 0 | 0 | 2 |
| @DET | 12/30 | 22:14 | 0 | 0 | 0 | 0 | 0 | 0 |
| DET | 1/1 | 21:59 | 0 | 1 | 1 | -2 | 0 | 1 |
| CGY | 1/4 | 23:28 | 0 | 0 | 0 | 0 | 3 | 0 |
| @PHX | 1/6 | 21:11 | 0 | 0 | 0 | 1 | 2 | 1 |
| @COL | 1/8 | 21:35 | 0 | 0 | 0 | -1 | 0 | 2 |
| NSH | 1/10 | 22:17 | 0 | 0 | 0 | -2 | 0 | 3 |
| NSH | 1/11 | 19:56 | 0 | 1 | 1 | 1 | 0 | 3 |
| BUF | 1/14 | 22:33 | 0 | 0 | 0 | 2 | 4 | 4 |
| NYR | 1/16 | 24:06 | 1 | 0 | 1 | 0 | 2 | 3 |
| @STL | 1/17 | 22:59 | 0 | 1 | 1 | 1 | 0 | 2 |
| MIN | 1/19 | 19:56 | 0 | 0 | 0 | -1 | 0 | 2 |
| STL | 1/21 | 20:54 | 0 | 0 | 0 | 0 | 0 | 0 |
| @ANA | 1/28 | 23:48 | 0 | 0 | 0 | 1 | 0 | 0 |
| @LAK | 1/29 | 26:23 | 0 | 0 | 0 | -1 | 0 | 0 |
| @SJ | 1/31 | 23:46 | 0 | 1 | 1 | 0 | 0 | 1 |
| @EDM | 2/3 | 22:29 | 0 | 0 | 0 | 0 | 0 | 3 |
| @CGY | 2/5 | 23:52 | 0 | 0 | 0 | 0 | 0 | 2 |
| @VAN | 2/7 | 21:35 | 0 | 0 | 0 | -3 | 0 | 2 |
| @ATL | 2/11 | 23:21 | 0 | 0 | 0 | 1 | 0 | 1 |
| @STL | 2/13 | 22:20 | 0 | 0 | 0 | 0 | 2 | 2 |
| DAL | 2/14 | 21:33 | 0 | 0 | 0 | 0 | 2 | 0 |
| @TB | 2/17 | 22:39 | 0 | 1 | 1 | 3 | 0 | 1 |
| @FLA | 2/19 | 22:48 | 0 | 0 | 0 | 1 | 0 | 1 |
| @DAL | 2/21 | 21:21 | 0 | 0 | 0 | 0 | 0 | 1 |
| MIN | 2/22 | 22:49 | 0 | 0 | 0 | 0 | 0 | 3 |
| @NSH | 2/24 | 26:18 | 0 | 0 | 0 | 0 | 0 | 0 |
| PIT | 2/27 | 22:17 | 0 | 0 | 0 | -1 | 0 | 4 |
| LAK | 3/1 | 22:19 | 0 | 0 | 0 | 0 | 2 | 0 |
| ANA | 3/3 | 21:00 | 0 | 0 | 0 | 1 | 0 | 1 |
| @BOS | 3/7 | 25:00 | 0 | 0 | 0 | -1 | 0 | 0 |
| COL | 3/8 | 20:44 | 0 | 0 | 0 | -2 | 0 | 0 |
| CAR | 3/11 | 25:11 | 0 | 0 | 0 | 1 | 0 | 1 |
| CBJ | 3/13 | 24:55 | 1 | 1 | 2 | -1 | 0 | 3 |
| NYI | 3/15 | 24:31 | 0 | 0 | 0 | 0 | 0 | 2 |
| @NJ | 3/17 | 21:09 | 0 | 0 | 0 | -1 | 0 | 2 |
| @CBJ | 3/18 | 25:53 | 0 | 0 | 0 | 1 | 6 | 0 |
| EDM | 3/20 | 24:31 | 0 | 2 | 2 | 1 | 2 | 1 |
| LAK | 3/22 | 22:55 | 0 | 0 | 0 | 2 | 0 | 1 |
| SJ | 3/25 | 25:54 | 0 | 1 | 1 | 0 | 0 | 1 |
| NJ | 3/27 | 21:40 | 1 | 1 | 2 | 1 | 5 | 3 |
| VAN | 3/29 | 22:56 | 0 | 0 | 0 | -1 | 0 | 1 |
| @MTL | 3/31 | 22:42 | 0 | 0 | 0 | -1 | 0 | 3 |
| STL | 4/1 | 23:20 | 0 | 0 | 0 | 2 | 0 | 1 |
| NSH | 4/3 | 21:45 | 0 | 0 | 0 | 0 | 0 | 3 |
| @CBJ | 4/5 | 23:01 | 0 | 0 | 0 | 0 | 0 | 1 |
| @NSH | 4/7 | 26:43 | 0 | 0 | 0 | 0 | 0 | 3 |
| CBJ | 4/8 | 25:12 | 1 | 0 | 1 | -1 | 2 | 1 |
| @DET | 4/11 | 24:19 | 0 | 1 | 1 | 1 | 0 | 2 |
| DET | 4/12 | 22:28 | 0 | 1 | 1 | 1 | 0 | 1 |
| TOTALS | | 23:19 | 8 | 18 | 26 | 23 | 62 | 132 |

GAME-BY-GAME STATISTICS

10 PATRICK SHARP

| OPP | DATE | TOI | G | A | TP | +/- | PIM | SOG |
|---------------|-------|-----------------------|-----------|-----------|-----------|----------|-----------|------------|
| @NYR | 10/10 | 21:09 | 0 | 1 | 1 | 0 | 0 | 4 |
| @WSH | 10/11 | 22:17 | 0 | 0 | 0 | -3 | 2 | 1 |
| NSH | 10/13 | 20:48 | 1 | 1 | 2 | 1 | 2 | 4 |
| PHX | 10/15 | 21:01 | 1 | 0 | 1 | 1 | 4 | 4 |
| @STL | 10/18 | 20:51 | 0 | 1 | 1 | -3 | 2 | 2 |
| VAN | 10/19 | 19:05 | 2 | 1 | 3 | 1 | 0 | 4 |
| EDM | 10/22 | 17:30 | 1 | 1 | 2 | 1 | 2 | 2 |
| DET | 10/25 | 18:28 | 0 | 1 | 1 | 0 | 0 | 3 |
| @MIN | 10/27 | 20:34 | 1 | 0 | 1 | 1 | 0 | 5 |
| DAL | 10/31 | 19:01 | 0 | 0 | 0 | 0 | 0 | 5 |
| @CBJ | 11/1 | 20:47 | 1 | 0 | 1 | 1 | 2 | 3 |
| COL | 11/3 | 14:52 | 2 | 1 | 3 | 2 | 4 | 7 |
| CGY | 11/9 | 17:09 | 0 | 0 | 0 | -1 | 0 | 2 |
| BOS | 11/12 | 22:39 | 0 | 0 | 0 | 0 | 0 | 3 |
| STL | 11/14 | 18:42 | 0 | 0 | 0 | -2 | 4 | 1 |
| SJ | 11/16 | 20:17 | 0 | 0 | 0 | 1 | 0 | 3 |
| @PHX | 11/18 | 16:48 | 1 | 0 | 1 | 1 | 4 | 3 |
| @DAL | 11/20 | 19:09 | 0 | 1 | 1 | 1 | 0 | 1 |
| @TOR | 11/22 | 21:46 | 2 | 0 | 2 | 2 | 0 | 4 |
| SJ | 11/26 | 18:29 | 0 | 0 | 0 | 0 | 0 | 5 |
| @ANA | 11/28 | 18:27 | 0 | 0 | 0 | 0 | 0 | 3 |
| @LAK | 11/29 | 20:25 | 1 | 1 | 2 | -1 | 0 | 1 |
| ANA | 12/3 | 20:12 | 1 | 0 | 1 | -1 | 0 | 8 |
| @DET | 12/6 | 22:19 | 1 | 0 | 1 | -1 | 0 | 3 |
| PHX | 12/7 | 16:37 | 1 | 0 | 1 | 1 | 2 | 3 |
| OTT | 12/10 | 19:13 | 0 | 1 | 1 | 0 | 0 | 3 |
| @COL | 12/12 | 17:04 | 0 | 0 | 0 | -1 | 0 | 1 |
| CBJ | 12/14 | 18:14 | 1 | 0 | 1 | 1 | 0 | 4 |
| @EDM | 12/16 | 16:41 | 0 | 1 | 1 | 1 | 0 | 1 |
| @CGY | 12/19 | 16:57 | 0 | 0 | 0 | -2 | 0 | 3 |
| @VAN | 12/20 | 16:40 | 1 | 0 | 1 | 1 | 0 | 4 |
| PHI | 12/26 | 21:18 | 1 | 0 | 1 | 1 | 0 | 1 |
| @MIN | 12/28 | 18:16 | 0 | 0 | 0 | -1 | 2 | 1 |
| @DET | 12/30 | 18:10 | 0 | 0 | 0 | -1 | 0 | 3 |
| DET | 1/1 | 17:23 | 0 | 1 | 1 | 0 | 0 | 5 |
| CGY | 1/4 | 14:32 | 1 | 1 | 2 | 2 | 0 | 3 |
| @PHX | 1/6 | 16:46 | 0 | 1 | 1 | 2 | 0 | 2 |
| @COL | 1/8 | 18:50 | 0 | 0 | 0 | 0 | 2 | 4 |
| @NSH | 1/10 | 18:11 | 0 | 0 | 0 | -2 | 0 | 3 |
| NSH | 1/11 | 17:46 | 0 | 0 | 0 | 0 | 0 | 2 |
| BUF | 1/14 | 15:46 | 1 | 0 | 1 | 0 | 0 | 1 |
| NYR | 1/16 | 20:31 | 0 | 0 | 0 | 0 | 0 | 4 |
| @STL | 1/17 | 14:21 | 0 | 0 | 0 | 0 | 5 | 2 |
| MIN | 1/19 | 18:54 | 0 | 0 | 0 | 0 | 0 | 3 |
| STL | 1/21 | 16:17 | 0 | 0 | 0 | 0 | 0 | 2 |
| @ANA | 1/28 | 17:41 | 0 | 1 | 1 | 1 | 0 | 2 |
| @LAK | 1/29 | 20:27 | 1 | 0 | 1 | 1 | 0 | 5 |
| @SJ | 1/31 | 17:52 | 0 | 0 | 0 | 0 | 0 | 4 |
| @EDM | 2/3 | 18:29 | 0 | 0 | 0 | 0 | 0 | 6 |
| @CGY | 2/5 | 16:34 | 0 | 0 | 0 | 0 | 0 | 1 |
| @VAN | 2/7 | 15:29 | 0 | 0 | 0 | -1 | 0 | 4 |
| @ATL | 2/11 | 18:13 | 1 | 0 | 1 | 0 | 2 | 4 |
| @STL | 2/13 | 14:53 | 0 | 0 | 0 | 0 | 0 | 2 |
| DAL | 2/14 | 0:39 | 0 | 0 | 0 | 0 | 0 | 0 |
| @TB | 2/17 | DID NOT PLAY - INJURY | | | | | | |
| @FLA | 2/19 | DID NOT PLAY - INJURY | | | | | | |
| @DAL | 2/21 | DID NOT PLAY - INJURY | | | | | | |
| MIN | 2/22 | DID NOT PLAY - INJURY | | | | | | |
| @NSH | 2/24 | DID NOT PLAY - INJURY | | | | | | |
| PIT | 2/27 | DID NOT PLAY - INJURY | | | | | | |
| LAK | 3/1 | DID NOT PLAY - INJURY | | | | | | |
| ANA | 3/3 | DID NOT PLAY - INJURY | | | | | | |
| @BOS | 3/7 | DID NOT PLAY - INJURY | | | | | | |
| COL | 3/8 | DID NOT PLAY - INJURY | | | | | | |
| CAR | 3/11 | DID NOT PLAY - INJURY | | | | | | |
| CBJ | 3/13 | DID NOT PLAY - INJURY | | | | | | |
| NYI | 3/15 | DID NOT PLAY - INJURY | | | | | | |
| @NJ | 3/17 | DID NOT PLAY - INJURY | | | | | | |
| @CBJ | 3/18 | DID NOT PLAY - INJURY | | | | | | |
| EDM | 3/20 | DID NOT PLAY - INJURY | | | | | | |
| LAK | 3/22 | 17:48 | 2 | 1 | 3 | 2 | 0 | 5 |
| SJ | 3/25 | 16:20 | 0 | 1 | 1 | 0 | 0 | 2 |
| NJ | 3/27 | 18:08 | 0 | 0 | 0 | 0 | 0 | 3 |
| VAN | 3/29 | 21:34 | 0 | 0 | 0 | 0 | 0 | 4 |
| @MTL | 3/31 | 19:02 | 1 | 0 | 1 | 1 | 2 | 4 |
| STL | 4/1 | 19:16 | 0 | 1 | 1 | 1 | 0 | 2 |
| NSH | 4/3 | 2:40 | 0 | 0 | 0 | 0 | 0 | 1 |
| @CBJ | 4/5 | DID NOT PLAY - INJURY | | | | | | |
| @NSH | 4/7 | DID NOT PLAY - INJURY | | | | | | |
| CBJ | 4/8 | DID NOT PLAY - INJURY | | | | | | |
| @DET | 4/11 | DID NOT PLAY - INJURY | | | | | | |
| DET | 4/12 | DID NOT PLAY - INJURY | | | | | | |
| TOTALS | | 17:58 | 26 | 18 | 44 | 6 | 41 | 184 |

5 BRENT SOBEL

| OPP | DATE | TOI | G | A | TP | +/- | PIM | SOG |
|---------------|-------|--------------------------------|----------|----------|----------|-----------|----------|-----------|
| @NYR | 10/10 | 21:10 | 0 | 0 | 0 | -1 | 0 | 1 |
| @WSH | 10/11 | 20:16 | 0 | 0 | 0 | -3 | 0 | 0 |
| NSH | 10/13 | 11:03 | 0 | 0 | 0 | 0 | 0 | 0 |
| PHX | 10/15 | 14:29 | 0 | 0 | 0 | 0 | 0 | 0 |
| @STL | 10/18 | 14:41 | 0 | 0 | 0 | -1 | 0 | 0 |
| VAN | 10/19 | 13:28 | 0 | 0 | 0 | -1 | 0 | 0 |
| EDM | 10/22 | DID NOT PLAY - HEALTHY SCRATCH | | | | | | |
| DET | 10/25 | 11:37 | 0 | 1 | 1 | 0 | 0 | 0 |
| @MIN | 10/27 | 15:25 | 0 | 0 | 0 | -1 | 0 | 1 |
| DAL | 10/31 | 14:05 | 1 | 0 | 1 | 1 | 2 | 2 |
| @CBJ | 11/1 | 15:42 | 0 | 0 | 0 | 0 | 0 | 2 |
| COL | 11/3 | 11:26 | 0 | 0 | 0 | 1 | 0 | 1 |
| CGY | 11/9 | DID NOT PLAY - HEALTHY SCRATCH | | | | | | |
| BOS | 11/12 | DID NOT PLAY - HEALTHY SCRATCH | | | | | | |
| STL | 11/14 | 11:54 | 0 | 0 | 0 | -1 | 2 | 2 |
| SJ | 11/16 | 7:55 | 0 | 0 | 0 | -1 | 0 | 0 |
| @PHX | 11/18 | DID NOT PLAY - HEALTHY SCRATCH | | | | | | |
| @DAL | 11/20 | DID NOT PLAY - HEALTHY SCRATCH | | | | | | |
| @TOR | 11/22 | DID NOT PLAY - HEALTHY SCRATCH | | | | | | |
| SJ | 11/26 | 10:15 | 0 | 0 | 0 | 0 | 0 | 1 |
| @ANA | 11/28 | 13:08 | 0 | 0 | 0 | 0 | 2 | 0 |
| @LAK | 11/29 | 16:55 | 0 | 0 | 0 | 0 | 0 | 1 |
| ANA | 12/3 | 9:47 | 0 | 0 | 0 | 0 | 0 | 1 |
| @DET | 12/6 | 8:32 | 0 | 0 | 0 | 0 | 0 | 0 |
| PHX | 12/7 | 20:34 | 0 | 0 | 0 | 3 | 2 | 1 |
| OTT | 12/10 | 13:51 | 0 | 0 | 0 | 0 | 0 | 1 |
| @COL | 12/12 | 14:18 | 0 | 0 | 0 | 0 | 0 | 1 |
| CBJ | 12/14 | 12:41 | 0 | 0 | 0 | 0 | 0 | 0 |
| @EDM | 12/16 | DID NOT PLAY - HEALTHY SCRATCH | | | | | | |
| @CGY | 12/19 | DID NOT PLAY - HEALTHY SCRATCH | | | | | | |
| @VAN | 12/20 | 14:26 | 0 | 0 | 0 | 0 | 0 | 0 |
| PHI | 12/26 | DID NOT PLAY - HEALTHY SCRATCH | | | | | | |
| @MIN | 12/28 | DID NOT PLAY - HEALTHY SCRATCH | | | | | | |
| @DET | 12/30 | DID NOT PLAY - INJURY | | | | | | |
| DET | 1/1 | DID NOT PLAY - INJURY | | | | | | |
| CGY | 1/4 | DID NOT PLAY - INJURY | | | | | | |
| @PHX | 1/6 | DID NOT PLAY - INJURY | | | | | | |
| @COL | 1/8 | DID NOT PLAY - INJURY | | | | | | |
| @NSH | 1/10 | DID NOT PLAY - INJURY | | | | | | |
| NSH | 1/11 | DID NOT PLAY - INJURY | | | | | | |
| BUF | 1/14 | DID NOT PLAY - INJURY | | | | | | |
| NYR | 1/16 | DID NOT PLAY - INJURY | | | | | | |
| @STL | 1/17 | DID NOT PLAY - INJURY | | | | | | |
| MIN | 1/19 | DID NOT PLAY - INJURY | | | | | | |
| STL | 1/21 | DID NOT PLAY - INJURY | | | | | | |
| @ANA | 1/28 | DID NOT PLAY - INJURY | | | | | | |
| @LAK | 1/29 | DID NOT PLAY - INJURY | | | | | | |
| @SJ | 1/31 | DID NOT PLAY - INJURY | | | | | | |
| @EDM | 2/3 | DID NOT PLAY - INJURY | | | | | | |
| @CGY | 2/5 | DID NOT PLAY - INJURY | | | | | | |
| @VAN | 2/7 | DID NOT PLAY - INJURY | | | | | | |
| @ATL | 2/11 | DID NOT PLAY - INJURY | | | | | | |
| @STL | 2/13 | DID NOT PLAY - INJURY | | | | | | |
| DAL | 2/14 | DID NOT PLAY - INJURY | | | | | | |
| @TB | 2/17 | DID NOT PLAY - INJURY | | | | | | |
| @FLA | 2/19 | DID NOT PLAY - INJURY | | | | | | |
| @DAL | 2/21 | DID NOT PLAY - INJURY | | | | | | |
| MIN | 2/22 | DID NOT PLAY - INJURY | | | | | | |
| @NSH | 2/24 | DID NOT PLAY - INJURY | | | | | | |
| PIT | 2/27 | DID NOT PLAY - INJURY | | | | | | |
| LAK | 3/1 | DID NOT PLAY - INJURY | | | | | | |
| ANA | 3/3 | DID NOT PLAY - INJURY | | | | | | |
| @BOS | 3/7 | DID NOT PLAY - INJURY | | | | | | |
| COL | 3/8 | DID NOT PLAY - INJURY | | | | | | |
| CAR | 3/11 | DID NOT PLAY - INJURY | | | | | | |
| CBJ | 3/13 | DID NOT PLAY - INJURY | | | | | | |
| NYI | 3/15 | DID NOT PLAY - INJURY | | | | | | |
| @NJ | 3/17 | DID NOT PLAY - INJURY | | | | | | |
| @CBJ | 3/18 | DID NOT PLAY - INJURY | | | | | | |
| EDM | 3/20 | DID NOT PLAY - INJURY | | | | | | |
| LAK | 3/22 | DID NOT PLAY - INJURY | | | | | | |
| SJ | 3/25 | DID NOT PLAY - INJURY | | | | | | |
| NJ | 3/27 | DID NOT PLAY - INJURY | | | | | | |
| VAN | 3/29 | DID NOT PLAY - INJURY | | | | | | |
| @MTL | 3/31 | DID NOT PLAY - INJURY | | | | | | |
| STL | 4/1 | DID NOT PLAY - INJURY | | | | | | |
| NSH | 4/3 | DID NOT PLAY - INJURY | | | | | | |
| @CBJ | 4/5 | DID NOT PLAY - INJURY | | | | | | |
| @NSH | 4/7 | DID NOT PLAY - INJURY | | | | | | |
| CBJ | 4/8 | DID NOT PLAY - INJURY | | | | | | |
| @DET | 4/11 | DID NOT PLAY - INJURY | | | | | | |
| DET | 4/12 | DID NOT PLAY - INJURY | | | | | | |
| TOTALS | | 13:48 | 1 | 1 | 2 | -4 | 8 | 15 |

PLAYERS

GAME-BY-GAME STATISTICS

PLAYERS

19 JONATHAN TOEWS

| OPP | DATE | TOI | G | A | TP | +/- | PIM | SOG |
|---------------|-------|--------------|-----------|-----------|-----------|-----------|-----------|------------|
| @NYR | 10/10 | 21:04 | 0 | 0 | 0 | -2 | 0 | 4 |
| @WSH | 10/11 | 24:03 | 0 | 1 | 1 | 0 | 0 | 4 |
| NSH | 10/13 | 22:42 | 0 | 0 | 0 | -1 | 0 | 4 |
| PHX | 10/15 | 21:28 | 0 | 0 | 0 | 1 | 2 | 3 |
| @STL | 10/18 | 20:40 | 0 | 1 | 1 | 2 | 2 | 3 |
| VAN | 10/19 | 22:13 | 0 | 1 | 1 | 0 | 0 | 3 |
| EDM | 10/22 | 19:19 | 0 | 1 | 1 | 0 | 0 | 3 |
| DET | 10/25 | 23:32 | 0 | 1 | 1 | -1 | 0 | 5 |
| @MIN | 10/27 | 22:58 | 0 | 0 | 0 | -2 | 2 | 1 |
| DAL | 10/31 | 19:15 | 0 | 1 | 1 | 2 | 0 | 2 |
| @CBJ | 11/1 | 16:23 | 0 | 0 | 0 | -1 | 0 | 2 |
| COL | 11/3 | 21:32 | 0 | 1 | 1 | 1 | 0 | 2 |
| CGY | 11/9 | 19:25 | 1 | 1 | 2 | 2 | 2 | 5 |
| BOS | 11/12 | 19:28 | 1 | 0 | 1 | 0 | 0 | 4 |
| STL | 11/14 | 19:56 | 0 | 0 | 0 | 0 | 0 | 1 |
| SJ | 11/16 | 18:51 | 0 | 2 | 2 | 1 | 0 | 2 |
| @PHX | 11/18 | 19:36 | 0 | 1 | 1 | 1 | 5 | 5 |
| @DAL | 11/20 | 17:01 | 0 | 1 | 1 | 1 | 2 | 1 |
| @TOR | 11/22 | 18:44 | 0 | 0 | 0 | -1 | 2 | 0 |
| SJ | 11/26 | 18:42 | 2 | 0 | 2 | 1 | 2 | 3 |
| @ANA | 11/28 | 19:47 | 0 | 0 | 0 | 0 | 0 | 1 |
| @LAK | 11/29 | 19:36 | 0 | 0 | 0 | -3 | 0 | 1 |
| ANA | 12/3 | 15:57 | 1 | 1 | 2 | 0 | 2 | 4 |
| @DET | 12/6 | 20:08 | 2 | 0 | 2 | 1 | 0 | 3 |
| PHX | 12/7 | 16:47 | 1 | 1 | 2 | 1 | 0 | 6 |
| OTT | 12/10 | 18:53 | 0 | 0 | 0 | 1 | 0 | 2 |
| @COL | 12/12 | 17:06 | 0 | 1 | 1 | 0 | 0 | 0 |
| CBJ | 12/14 | 18:02 | 0 | 0 | 0 | 0 | 0 | 1 |
| @EDM | 12/16 | 16:55 | 0 | 0 | 0 | 0 | 2 | 0 |
| @CGY | 12/19 | 19:03 | 0 | 1 | 1 | 1 | 0 | 1 |
| @VAN | 12/20 | 16:31 | 1 | 1 | 2 | 2 | 0 | 1 |
| PHI | 12/26 | 18:21 | 0 | 0 | 0 | 0 | 2 | 2 |
| @MIN | 12/28 | 17:55 | 0 | 2 | 2 | 2 | 0 | 1 |
| @DET | 12/30 | 17:04 | 0 | 0 | 0 | -1 | 0 | 2 |
| DET | 1/1 | 16:56 | 0 | 1 | 1 | -2 | 2 | 2 |
| CGY | 1/4 | 15:11 | 0 | 0 | 0 | -1 | 0 | 3 |
| @PHX | 1/6 | 13:39 | 2 | 1 | 3 | 3 | 0 | 4 |
| @COL | 1/8 | 16:09 | 0 | 0 | 0 | 0 | 0 | 0 |
| @NSH | 1/10 | 17:42 | 0 | 0 | 0 | -3 | 0 | 0 |
| NSH | 1/11 | 17:45 | 0 | 0 | 0 | 0 | 0 | 1 |
| BUF | 1/14 | 14:06 | 1 | 1 | 2 | 2 | 2 | 3 |
| NYR | 1/16 | 19:29 | 1 | 1 | 2 | 0 | 0 | 4 |
| @STL | 1/17 | 16:23 | 0 | 0 | 0 | 0 | 0 | 2 |
| MIN | 1/19 | 18:05 | 0 | 0 | 0 | -1 | 0 | 1 |
| STL | 1/21 | 18:40 | 0 | 0 | 0 | -1 | 0 | 2 |
| @ANA | 1/28 | 16:47 | 1 | 0 | 1 | 1 | 0 | 4 |
| @LAK | 1/29 | 17:53 | 0 | 0 | 0 | 1 | 0 | 1 |
| @SJ | 1/31 | 17:01 | 2 | 0 | 2 | 1 | 0 | 3 |
| @EDM | 2/3 | 15:51 | 0 | 0 | 0 | 0 | 0 | 1 |
| @CGY | 2/5 | 17:12 | 0 | 0 | 0 | 0 | 0 | 2 |
| @VAN | 2/7 | 15:04 | 0 | 0 | 0 | -1 | 4 | 4 |
| @ATL | 2/11 | 16:26 | 1 | 0 | 1 | 0 | 0 | 2 |
| @STL | 2/13 | 19:15 | 0 | 0 | 0 | 0 | 0 | 4 |
| DAL | 2/14 | 17:42 | 1 | 2 | 3 | 3 | 0 | 2 |
| @TB | 2/17 | 19:51 | 2 | 1 | 3 | 2 | 2 | 3 |
| @FLA | 2/19 | 19:50 | 1 | 0 | 1 | 1 | 2 | 6 |
| @DAL | 2/21 | 18:31 | 0 | 1 | 1 | 1 | 2 | 3 |
| MIN | 2/22 | 19:09 | 1 | 0 | 1 | 0 | 2 | 5 |
| @NSH | 2/24 | 17:02 | 0 | 0 | 0 | 0 | 0 | 3 |
| PIT | 2/27 | 19:41 | 3 | 0 | 3 | -2 | 0 | 6 |
| LAK | 3/1 | 17:32 | 1 | 0 | 1 | 1 | 0 | 2 |
| ANA | 3/3 | 18:27 | 0 | 1 | 1 | -1 | 0 | 2 |
| @BOS | 3/7 | 18:18 | 1 | 1 | 2 | -1 | 0 | 2 |
| COL | 3/8 | 15:48 | 1 | 0 | 1 | 0 | 2 | 1 |
| CAR | 3/11 | 20:48 | 0 | 0 | 0 | 0 | 4 | 2 |
| CBJ | 3/13 | 18:29 | 0 | 1 | 1 | -2 | 0 | 0 |
| NYI | 3/15 | 21:45 | 0 | 0 | 0 | -1 | 0 | 2 |
| @NJ | 3/17 | 20:28 | 0 | 0 | 0 | -2 | 0 | 2 |
| @CBJ | 3/18 | 19:47 | 1 | 1 | 2 | -1 | 0 | 2 |
| EDM | 3/20 | 20:58 | 0 | 0 | 0 | -1 | 2 | 3 |
| LAK | 3/22 | 15:56 | 0 | 1 | 1 | 2 | 0 | 1 |
| SJ | 3/25 | 18:43 | 1 | 0 | 1 | 0 | 0 | 4 |
| NJ | 3/27 | 18:57 | 0 | 1 | 1 | 1 | 0 | 1 |
| VAN | 3/29 | 21:02 | 0 | 0 | 0 | -1 | 0 | 2 |
| @MTL | 3/31 | 19:40 | 0 | 0 | 0 | 0 | 0 | 2 |
| STL | 4/1 | 19:56 | 1 | 0 | 1 | 1 | 2 | 3 |
| NSH | 4/3 | 17:04 | 1 | 1 | 2 | 2 | 0 | 3 |
| @CBJ | 4/5 | 20:10 | 0 | 0 | 0 | 0 | 0 | 0 |
| @NSH | 4/7 | 19:50 | 1 | 0 | 1 | 3 | 0 | 2 |
| CBJ | 4/8 | 17:51 | 0 | 1 | 1 | -2 | 0 | 0 |
| @DET | 4/11 | 18:54 | 0 | 0 | 0 | 1 | 0 | 0 |
| DET | 4/12 | 16:33 | 1 | 0 | 1 | 1 | 0 | 5 |
| TOTALS | | 18:37 | 34 | 35 | 69 | 12 | 51 | 195 |

32 KRIS VERSHTEK

| OPP | DATE | TOI | G | A | TP | +/- | PIM | SOG |
|---------------|-------|---------------------------|-----------|-----------|-----------|-----------|-----------|------------|
| @NYR | 10/10 | 17:26 | 0 | 0 | 0 | 0 | 0 | 1 |
| @WSH | 10/11 | 19:25 | 1 | 0 | 1 | 0 | 0 | 1 |
| NSH | 10/13 | 17:21 | 0 | 0 | 0 | 0 | 0 | 1 |
| PHX | 10/15 | 13:46 | 0 | 2 | 2 | 2 | 0 | 1 |
| @STL | 10/18 | 18:32 | 0 | 1 | 1 | 2 | 0 | 3 |
| VAN | 10/19 | 19:18 | 0 | 2 | 2 | -1 | 0 | 0 |
| EDM | 10/22 | 18:44 | 0 | 1 | 1 | 1 | 2 | 2 |
| DET | 10/25 | 22:32 | 1 | 9 | 1 | -1 | 0 | 3 |
| @MIN | 10/27 | 16:44 | 0 | 0 | 0 | 0 | 0 | 4 |
| DAL | 10/31 | 18:11 | 0 | 0 | 0 | 1 | 0 | 0 |
| @CBJ | 11/1 | 14:27 | 0 | 2 | 2 | 1 | 4 | 1 |
| COL | 11/3 | 17:30 | 0 | 0 | 0 | 0 | 1 | 0 |
| CGY | 11/9 | 17:50 | 1 | 1 | 2 | 2 | 0 | 1 |
| BOS | 11/12 | 20:47 | 0 | 0 | 0 | 0 | 0 | 1 |
| STL | 11/14 | 15:33 | 0 | 1 | 1 | 0 | 0 | 3 |
| SJ | 11/16 | 15:48 | 2 | 0 | 2 | 1 | 2 | 4 |
| @PHX | 11/18 | 18:13 | 1 | 0 | 1 | 1 | 0 | 4 |
| @DAL | 11/20 | 16:04 | 1 | 2 | 3 | 1 | 0 | 1 |
| @TOR | 11/22 | 20:58 | 0 | 1 | 1 | 0 | 0 | 4 |
| SJ | 11/26 | 17:36 | 0 | 0 | 0 | 1 | 0 | 2 |
| @ANA | 11/28 | 17:55 | 0 | 0 | 0 | 0 | 0 | 1 |
| @LAK | 11/29 | 18:27 | 0 | 0 | 0 | -1 | 0 | 3 |
| ANA | 12/3 | 16:09 | 0 | 2 | 2 | 2 | 0 | 1 |
| @DET | 12/6 | 22:14 | 0 | 0 | 0 | -1 | 0 | 1 |
| PHX | 12/7 | 17:55 | 0 | 0 | 0 | 0 | 27 | 0 |
| OTT | 12/10 | DID NOT PLAY - SUSPENSION | | | | | | |
| @COL | 12/12 | 17:51 | 0 | 1 | 1 | 0 | 2 | 1 |
| CBJ | 12/14 | 17:04 | 0 | 0 | 0 | 0 | 0 | 3 |
| @EDM | 12/16 | 16:39 | 1 | 0 | 1 | 0 | 0 | 4 |
| @CGY | 12/19 | 18:10 | 0 | 0 | 0 | 0 | 0 | 0 |
| @VAN | 12/20 | 20:06 | 0 | 1 | 1 | 1 | 0 | 2 |
| PHI | 12/26 | 13:36 | 1 | 0 | 1 | 0 | 0 | 2 |
| @MIN | 12/28 | 16:58 | 1 | 2 | 3 | 2 | 0 | 2 |
| @DET | 12/30 | 17:18 | 0 | 0 | 0 | -1 | 2 | 2 |
| DET | 1/1 | 17:01 | 1 | 1 | 2 | -1 | 0 | 2 |
| CGY | 1/4 | 18:12 | 1 | 0 | 1 | 0 | 0 | 3 |
| @PHX | 1/6 | 14:32 | 1 | 0 | 1 | 1 | 0 | 2 |
| @COL | 1/8 | 17:42 | 0 | 0 | 0 | 0 | 0 | 0 |
| @NSH | 1/10 | 14:11 | 0 | 0 | 0 | 0 | 4 | 2 |
| NSH | 1/11 | 18:44 | 0 | 0 | 0 | 0 | 0 | 2 |
| BUF | 1/14 | 15:46 | 0 | 2 | 2 | 2 | 0 | 0 |
| NYR | 1/16 | 19:21 | 0 | 1 | 1 | 0 | 0 | 0 |
| @STL | 1/17 | 20:19 | 0 | 0 | 0 | 0 | 0 | 1 |
| MIN | 1/19 | 19:43 | 0 | 0 | 0 | 0 | 0 | 4 |
| STL | 1/21 | 8:06 | 0 | 0 | 0 | 0 | 0 | 0 |
| @ANA | 1/28 | DID NOT PLAY - INJURY | | | | | | |
| @LAK | 1/29 | DID NOT PLAY - INJURY | | | | | | |
| @SJ | 1/31 | 16:05 | 1 | 1 | 2 | 0 | 4 | 1 |
| @EDM | 2/3 | 19:04 | 0 | 0 | 0 | 0 | 0 | 2 |
| @CGY | 2/5 | 16:30 | 0 | 0 | 0 | 0 | 0 | 1 |
| @VAN | 2/7 | 18:50 | 1 | 1 | 2 | 0 | 0 | 1 |
| @ATL | 2/11 | 16:06 | 0 | 1 | 1 | 1 | 0 | 1 |
| @STL | 2/13 | 21:18 | 0 | 0 | 0 | 0 | 0 | 0 |
| DAL | 2/14 | 15:28 | 1 | 0 | 1 | 0 | 0 | 1 |
| @TB | 2/17 | 17:54 | 0 | 0 | 0 | -1 | 0 | 3 |
| @FLA | 2/19 | 15:42 | 0 | 0 | 0 | 0 | 0 | 1 |
| @DAL | 2/21 | 14:58 | 0 | 1 | 1 | 0 | 0 | 0 |
| MIN | 2/22 | 15:56 | 0 | 0 | 0 | 0 | 0 | 2 |
| @NSH | 2/24 | 13:11 | 0 | 1 | 1 | 0 | 0 | 1 |
| PIT | 2/27 | 12:38 | 0 | 0 | 0 | -2 | 2 | 2 |
| LAK | 3/1 | 14:54 | 0 | 0 | 0 | 0 | 0 | 1 |
| ANA | 3/3 | 15:32 | 0 | 0 | 0 | 1 | 0 | 2 |
| @BOS | 3/7 | 14:00 | 1 | 0 | 1 | 0 | 0 | 3 |
| COL | 3/8 | 15:56 | 0 | 0 | 0 | 0 | 2 | 0 |
| CAR | 3/11 | 20:31 | 1 | 0 | 1 | 1 | 0 | 7 |
| CBJ | 3/13 | 16:06 | 1 | 1 | 2 | 0 | 0 | 4 |
| NYI | 3/15 | 17:21 | 1 | 0 | 1 | 1 | 2 | 2 |
| @NJ | 3/17 | 18:09 | 0 | 0 | 0 | -1 | 2 | 0 |
| @CBJ | 3/18 | 15:33 | 0 | 0 | 0 | 0 | 0 | 1 |
| EDM | 3/20 | 17:21 | 0 | 0 | 0 | -1 | 0 | 3 |
| LAK | 3/22 | 16:42 | 0 | 0 | 0 | 0 | 0 | 2 |
| SJ | 3/25 | 15:08 | 0 | 0 | 0 | -1 | 0 | 2 |
| NJ | 3/27 | 18:53 | 1 | 0 | 1 | -1 | 0 | 5 |
| VAN | 3/29 | 18:57 | 0 | 0 | 0 | 0 | 0 | 1 |
| @MTL | 3/31 | 15:13 | 0 | 0 | 0 | 0 | 0 | 0 |
| STL | 4/1 | 14:58 | 0 | 0 | 0 | 0 | 0 | 0 |
| NSH | 4/3 | 15:27 | 0 | 0 | 0 | 0 | 0 | 2 |
| @CBJ | 4/5 | 13:45 | 1 | 0 | 1 | 1 | 0 | 2 |
| @NSH | 4/7 | 13:30 | 0 | 0 | 0 | 0 | 0 | 2 |
| CBJ | 4/8 | 19:25 | 0 | 1 | 1 | 1 | 0 | 5 |
| @DET | 4/11 | DID NOT PLAY - INJURY | | | | | | |
| DET | 4/12 | 16:58 | 0 | 1 | 1 | 0 | 0 | 1 |
| TOTALS | | 17:02 | 22 | 31 | 53 | 15 | 55 | 139 |

GAME-BY-GAME STATISTICS

| 6 | OPP | DATE | TOI | G | A | TP | +/- | PIM | SOG |
|---------------|---------------|-------|-------|--------------|----------|----------|----------|-----------|----------|
| JORDAN HENDRY | @NYR | 10/10 | 4:43 | 0 | 0 | 0 | -1 | 0 | 0 |
| | @WSH | 10/11 | 12:17 | 0 | 0 | 0 | 0 | 0 | 0 |
| | NSH | 10/13 | 10:49 | 0 | 0 | 0 | 0 | 0 | 0 |
| | PHX | 10/15 | 10:18 | 0 | 0 | 0 | 0 | 0 | 1 |
| | @STL | 10/18 | 7:18 | 0 | 0 | 0 | -1 | 4 | 0 |
| | VAN | 10/19 | 12:21 | 0 | 0 | 0 | 0 | 0 | 0 |
| | EDM | 10/22 | 12:08 | 0 | 0 | 0 | 0 | 0 | 0 |
| | DET | 10/25 | 11:02 | 0 | 0 | 0 | 0 | 0 | 0 |
| | LAK | 03/22 | 9:58 | 0 | 0 | 0 | 0 | 0 | 0 |
| | TOTALS | | | 10:06 | 0 | 0 | 0 | -2 | 4 |

| 31 | OPP | DATE | W/L | MIN | GAA | GA | SV | SH | SV% |
|-------------|---------------|-------|-----|--------------|-----|-------------|----------|-----------|-----------|
| ANTTI NIEMI | PIT | 02/27 | O | 21:36 | - | 1 | 5 | 6 | .833 |
| | LAK | 03/01 | W | 60:00 | - | 2 | 22 | 24 | .917 |
| | COL | 03/08 | L | 59:43 | - | 5 | 24 | 29 | .828 |
| | TOTALS | | | 1-1-1 | | 3.40 | 8 | 51 | 59 |

| 20 | OPP | DATE | TOI | G | A | TP | +/- | PIM | SOG | |
|-------------|---------------|-------|-------|-------------|----------|----------|----------|-----------|----------|-----------|
| JACK SKALLE | @NYR | 10/10 | 9:58 | 0 | 0 | 0 | -2 | 5 | 5 | |
| | @WSH | 10/11 | 9:16 | 1 | 0 | 1 | 0 | 0 | 2 | |
| | NSH | 10/13 | 13:25 | 0 | 0 | 0 | 0 | 0 | 2 | |
| | PHX | 10/15 | 6:50 | 0 | 0 | 0 | 0 | 0 | 0 | |
| | @STL | 10/18 | 7:58 | 0 | 0 | 0 | 0 | 0 | 2 | |
| | VAN | 10/19 | 12:17 | 0 | 0 | 0 | 0 | 0 | 1 | |
| | PIT | 02/27 | 4:51 | 0 | 0 | 0 | -1 | 0 | 0 | |
| | LAK | 03/01 | 10:55 | 0 | 0 | 0 | 0 | 0 | 2 | |
| | TOTALS | | | 9:26 | 1 | 0 | 1 | -3 | 5 | 16 |

| 25 | OPP | DATE | TOI | G | A | TP | +/- | PIM | SOG |
|-------------|---------------|-------|--------------|----------|----------|----------|----------|----------|----------|
| JAKE DOWELL | @DET | 04/11 | 13:37 | 0 | 0 | 0 | 1 | 2 | 0 |
| | TOTALS | | 13:37 | 0 | 0 | 0 | 1 | 2 | 0 |




PLAYERS



IN THE SYSTEM

PLAYERS



AKIM ALIU

RIGHT WING

Shoots: Right

Height: 6-3

Weight: 220


Birthdate: 4.24.89

Birthplace: Okene, Nigeria

Acquired: 2007 NHL Draft (Round 2, 56th overall)

Regular Season Record

| Season | Team | League | Regular Season | | | | | | Playoffs | | | | | | |
|---------|---------------|--------|----------------|----|----|-----|-----|-----|----------|---|---|-----|-----|-----|---|
| | | | GP | G | A | PTS | +/- | PIM | GP | G | A | PTS | +/- | PIM | |
| 2004-05 | Toronto Marl. | GTHL | 68 | 35 | 50 | 85 | - | 197 | - | - | - | - | - | - | - |
| 2005-06 | Windsor | OHL | 18 | 3 | 4 | 7 | -2 | 25 | - | - | - | - | - | - | |
| | Sudbury | OHL | 29 | 7 | 6 | 13 | -2 | 54 | 6 | 0 | 1 | 1 | -2 | 7 | |
| 2006-07 | Sudbury | OHL | 53 | 20 | 22 | 42 | 0 | 104 | 21 | 1 | 5 | 6 | -4 | 50 | |
| 2007-08 | London | OHL | 60 | 28 | 33 | 61 | 10 | 133 | 5 | 2 | 1 | 3 | -4 | 15 | |
| | Rockford | AHL | 2 | 0 | 0 | 0 | -2 | 2 | - | - | - | - | - | - | |
| 2008-09 | London | OHL | 16 | 8 | 10 | 18 | - | 30 | - | - | - | - | - | - | |
| | Sudbury | OHL | 29 | 10 | 16 | 26 | - | 61 | 6 | 2 | 1 | 3 | - | 14 | |
| | Rockford | AHL | 5 | 2 | 0 | 2 | - | 14 | 1 | 1 | 0 | 1 | - | 0 | |



KYLE BEACH

LEFT WING

Shoots: Right

Height: 6-3

Weight: 206


Birthdate: 1.13.90

Birthplace: North Vancouver, BC, Canada

Acquired: 2008 NHL Draft (Round 1, 11th overall)

Regular Season Record

| Season | Team | League | Regular Season | | | | | | Playoffs | | | | | |
|---------|------------|----------|----------------|----|----|-----|-----|-----|----------|---|---|-----|-----|-----|
| | | | GP | G | A | PTS | +/- | PIM | GP | G | A | PTS | +/- | PIM |
| 2005-06 | Okanagan | MINOR-BC | 25 | 23 | 18 | 41 | - | 220 | - | - | - | - | - | - |
| | Everett | WHL | 4 | 2 | 1 | 3 | 2 | 4 | 9 | 1 | 3 | 4 | 2 | 31 |
| 2006-07 | Everett | WHL | 65 | 29 | 32 | 61 | 27 | 196 | 11 | 5 | 6 | 11 | - | 19 |
| 2007-08 | Everett | WHL | 60 | 27 | 33 | 60 | -4 | 222 | 4 | 0 | 0 | 0 | -6 | 4 |
| 2008-09 | Everett | WHL | 30 | 9 | 21 | 30 | - | 106 | - | - | - | - | - | - |
| | Lethbridge | WHL | 24 | 15 | 18 | 33 | - | 59 | 10 | 1 | 1 | 2 | - | 31 |
| | Rockford | AHL | 2 | 0 | 0 | 0 | - | 15 | 1 | 0 | 0 | 0 | - | 0 |




DAN BERTRAM

RIGHT WING

Shoots: Right
Height: 5-10
Weight: 180
Birthdate: 1.14.87
Birthplace: Calgary, Alberta, Canada
Acquired: 2005 NHL Draft (Round 2, 54th overall)

Regular Season Record

| Season | Team | League | Regular Season | | | | | | | Playoffs | | | | | |
|---------|----------------|--------|----------------|----|----|-----|-----|-----|----|----------|---|-----|-----|-----|---|
| | | | GP | G | A | PTS | +/- | PIM | GP | G | A | PTS | +/- | PIM | |
| 2003-04 | Camrose | AJHL | 44 | 22 | 33 | 55 | - | - | - | - | - | - | - | - | - |
| 2004-05 | Boston College | H-EAST | 39 | 9 | 8 | 17 | - | 58 | - | - | - | - | - | - | - |
| 2005-06 | Boston College | H-EAST | 39 | 10 | 16 | 26 | - | 38 | 4 | 1 | 1 | 2 | - | 14 | |
| | Canada | WJC-A | 6 | 0 | 0 | 0 | - | 22 | - | - | - | - | - | - | |
| 2006-07 | Boston College | H-EAST | 40 | 8 | 17 | 25 | - | 48 | 8 | 3 | 3 | 6 | - | 20 | |
| | Canada | WJC-A | 6 | 0 | 0 | 0 | - | 4 | - | - | - | - | - | - | |
| 2007-08 | Boston College | H-EAST | 43 | 10 | 27 | 37 | - | 26 | 8 | 3 | 7 | 10 | - | 2 | |
| 2008-09 | Rockford | AHL | 56 | 4 | 6 | 10 | - | 63 | 3 | 0 | 0 | 0 | - | 0 | |
| | Fresno | ECHL | 5 | 1 | 3 | 4 | - | 4 | - | - | - | - | - | - | |



BRYAN BICKELL

LEFT WING

Shoots: Left
Height: 6-4
Weight: 218
Birthdate: 3.9.86
Birthplace: Bowmanville, Ontario, Canada
Acquired: 2004 NHL Draft (Round 2, 41st overall)

Regular Season Record


| Season | Team | League | Regular Season | | | | | | | Playoffs | | | | |
|------------|----------|--------|----------------|----|----|-----|-----|-----|----|----------|----|-----|-----|-----|
| | | | GP | G | A | PTS | +/- | PIM | GP | G | A | PTS | +/- | PIM |
| 2000-01 | Toronto | GTHL | 68 | 24 | 26 | 50 | - | 20 | 5 | 3 | 1 | 4 | 0 | 4 |
| 2001-02 | Toronto | GTHL | 65 | 31 | 41 | 72 | - | 76 | 2 | 2 | 2 | 4 | 0 | 0 |
| 2002-03 | Ottawa | OHL | 50 | 7 | 10 | 17 | 11 | 4 | 20 | 5 | 3 | 8 | 8 | 12 |
| 2003-04 | Ottawa | OHL | 59 | 20 | 16 | 36 | -9 | 76 | 7 | 3 | 0 | 3 | -1 | 11 |
| 2004-05 | Ottawa | OHL | 66 | 22 | 32 | 54 | 12 | 95 | 21 | 5 | 12 | 17 | 3 | 32 |
| 2005-06 | Ottawa | OHL | 41 | 28 | 22 | 50 | 6 | 41 | - | - | - | - | - | - |
| | Windsor | OHL | 26 | 17 | 16 | 33 | 13 | 19 | 7 | 5 | 5 | 10 | -2 | 10 |
| 2006-07 | CHICAGO | NHL | 3 | 2 | 0 | 2 | 1 | 0 | - | - | - | - | - | - |
| | Norfolk | AHL | 48 | 10 | 15 | 25 | 14 | 66 | 2 | 0 | 0 | 0 | -2 | 0 |
| 2007-08 | CHICAGO | NHL | 4 | 0 | 0 | 0 | -1 | 2 | - | - | - | - | - | - |
| | Rockford | AHL | 73 | 19 | 20 | 39 | 1 | 52 | 12 | 2 | 3 | 5 | 2 | 11 |
| 2008-09 | Rockford | AHL | 42 | 6 | 8 | 14 | - | 60 | 4 | 0 | 2 | 2 | - | 4 |
| NHL TOTALS | | | 7 | 2 | 0 | 2 | 0 | 2 | - | - | - | - | - | - |

PLAYERS



IN THE SYSTEM

PLAYERS



DANNY BOIS

RIGHT WING

Shoots: Right

Height: 6-1

Weight: 202


Birthdate: 6.1.83

Birthplace: Thunder Bay, Ontario, Canada

Acquired: Signed as a free agent July 20, 2009

Regular Season Record

| Season | Team | League | Regular Season | | | | | | Playoffs | | | | | |
|------------|-------------|--------|----------------|----|----|-----|-----|-----|----------|---|---|-----|-----|-----|
| | | | GP | G | A | PTS | +/- | PIM | GP | G | A | PTS | +/- | PIM |
| 1998-99 | Thunder Bay | TBMHL | 15 | 7 | 12 | 19 | - | 28 | - | - | - | - | - | - |
| 1999-00 | Wellington | OPJHL | 37 | 15 | 20 | 35 | - | 115 | - | - | - | - | - | |
| 2000-01 | London | OHL | 66 | 21 | 16 | 37 | - | 218 | 5 | 2 | 1 | 3 | - | 19 |
| 2001-02 | London | OHL | 62 | 16 | 14 | 30 | -11 | 256 | 12 | 2 | 2 | 4 | - | 47 |
| 2002-03 | London | OHL | 56 | 19 | 13 | 32 | - | 207 | 13 | 4 | 6 | 10 | 0 | 38 |
| 2003-04 | London | OHL | 52 | 14 | 25 | 39 | - | 242 | 7 | 4 | 4 | 8 | 0 | 29 |
| 2004-05 | Binghamton | AHL | 72 | 2 | 4 | 6 | -2 | 287 | 6 | 0 | 1 | 1 | 0 | 2 |
| 2005-06 | Binghamton | AHL | 79 | 18 | 17 | 35 | -1 | 224 | - | - | - | - | - | - |
| 2006-07 | OTTAWA | NHL | 1 | 0 | 0 | 0 | 0 | 7 | - | - | - | - | - | - |
| | Binghamton | AHL | 65 | 14 | 13 | 27 | -25 | 153 | - | - | - | - | - | - |
| 2007-08 | Binghamton | AHL | 54 | 8 | 13 | 21 | -15 | 153 | - | - | - | - | - | - |
| 2008-09 | Binghamton | AHL | 66 | 12 | 12 | 24 | - | 149 | - | - | - | - | - | - |
| NHL TOTALS | | | 1 | 0 | 0 | 0 | 0 | 7 | | | | | | |



MIKE BRENNAN

DEFENSEMAN

Shoots: Right

Height: 6-0

Weight: 200

Birthdate: 1.24.86

Birthplace: Smithtown, New York

Acquired: Signed as a free agent April 17, 2008

Regular Season Record

| Season | Team | League | Regular Season | | | | | | Playoffs | | | | | |
|---------|----------------|--------|----------------|---|----|-----|-----|-----|----------|---|---|-----|-----|-----|
| | | | GP | G | A | PTS | +/- | PIM | GP | G | A | PTS | +/- | PIM |
| 2002-03 | USNTDP | U-17 | 18 | 2 | 4 | 6 | - | 8 | - | - | - | - | - | - |
| | USNTDP | NAHL | 44 | 1 | 2 | 3 | - | 89 | - | - | - | - | - | - |
| 2003-04 | USNTDP | U-17 | 43 | 2 | 5 | 7 | - | 58 | - | - | - | - | - | - |
| | USNTDP | NAHL | 11 | 2 | 3 | 5 | - | 19 | - | - | - | - | - | - |
| 2004-05 | Boston College | H-EAST | 40 | 2 | 6 | 8 | - | 46 | - | - | - | - | - | - |
| 2005-06 | Boston College | H-EAST | 40 | 2 | 9 | 11 | - | 89 | - | - | - | - | - | - |
| 2006-07 | Boston College | H-EAST | 42 | 0 | 11 | 11 | - | 89 | - | - | - | - | - | - |
| 2007-08 | Boston College | H-EAST | 44 | 3 | 5 | 8 | - | 52 | - | - | - | - | - | - |
| 2008-09 | Rockford | AHL | 64 | 0 | 6 | 6 | - | 77 | 2 | 0 | 0 | 0 | - | 2 |




EVAN BROPHEY

CENTER

Shoots: Left
Height: 6-2
Weight: 206
Birthdate: 12.3.86
Birthplace: Kitchener, Ontario, Canada
Acquired: 2005 NHL Draft (Round 3, 67th overall)

Regular Season Record

| Season | Team | League | Regular Season | | | | | | | Playoffs | | | | |
|---------|------------|--------|----------------|----|----|-----|-----|-----|----|----------|----|-----|-----|-----|
| | | | GP | G | A | PTS | +/- | PIM | GP | G | A | PTS | +/- | PIM |
| 2002-03 | Barrie | OHI | 61 | 12 | 14 | 26 | - | 36 | 6 | 0 | 0 | 0 | - | 2 |
| 2003-04 | Barrie | OHL | 67 | 14 | 11 | 25 | -2 | 63 | 12 | 4 | 3 | 7 | 4 | 4 |
| 2004-05 | Barrie | OHL | 10 | 3 | 7 | 10 | 3 | 13 | - | - | - | - | - | - |
| 2005-06 | Belleville | OHL | 53 | 25 | 36 | 61 | 1 | 42 | 5 | 2 | 1 | 3 | -2 | 2 |
| | Belleville | OHL | 22 | 9 | 17 | 26 | -15 | 39 | - | - | - | - | - | - |
| 2006-07 | Plymouth | OHL | 40 | 10 | 25 | 35 | 10 | 42 | 13 | 4 | 7 | 11 | -1 | 18 |
| | Plymouth | OHL | 68 | 36 | 17 | 107 | 39 | 91 | 20 | 9 | 14 | 23 | 8 | 26 |
| 2007-08 | Rockford | AHL | 74 | 4 | 15 | 19 | -9 | 64 | 1 | 0 | 0 | 0 | 0 | 0 |
| 2008-09 | Rockford | AHL | 79 | 16 | 23 | 39 | - | 65 | 4 | 1 | 0 | 1 | - | 0 |



JONATHAN CARLSSON

DEFENSEMAN

Shoots: Right
Height: 6-1
Weight: 192
Birthdate: 8.5.88
Birthplace: Uppsala, Sweden
Acquired: 2008 NHL Draft (Round 6, 162nd overall)

Regular Season Record


| Season | Team | League | Regular Season | | | | | | | Playoffs | | | | |
|---------|---------------------|----------|----------------|----|---|-----|-----|-----|----|----------|---|-----|-----|-----|
| | | | GP | G | A | PTS | +/- | PIM | GP | G | A | PTS | +/- | PIM |
| 2004-05 | Brynas IF Gavle Jr. | SWE-JR. | 19 | 1 | 0 | 1 | - | 6 | - | - | - | - | - | - |
| 2005-06 | Brynas U-18 | SWE-U18 | 1 | 0 | 0 | 0 | - | 0 | - | - | - | - | - | - |
| 2006-07 | Brynas IF Gavle Jr. | SWE-JR. | 37 | 2 | 9 | 11 | - | 24 | 2 | 0 | 1 | 1 | - | 0 |
| | Brynas IF Gavle Jr. | SWE-JR. | 39 | 12 | 5 | 17 | - | 16 | 4 | 2 | 1 | 3 | - | 6 |
| 2007-08 | Brynas IF Gavle | SWEDEN | 6 | 1 | 0 | 1 | - | 2 | - | - | - | - | - | - |
| | Brynas IF Gavle Jr. | SWE-JR. | 8 | 3 | 2 | 5 | - | 6 | 4 | 2 | 0 | 2 | - | 0 |
| | IF Bjorkloven Umea | SWE-2 | 16 | 2 | 3 | 5 | - | 6 | - | - | - | - | - | - |
| | Brynas IF Gavle | SWEDEN | 26 | 0 | 0 | 0 | - | 27 | - | - | - | - | - | - |
| 2008-09 | Brynas IF Gavle | SWEDEN-Q | 9 | 0 | 0 | 0 | - | 2 | - | - | - | - | - | - |
| 2008-09 | Brynas IF Gavle | SWEDEN | 55 | 0 | 1 | 1 | - | 78 | 4 | 0 | 0 | 0 | - | 4 |

PLAYERS



IN THE SYSTEM

PLAYERS




JOE CHARLEBOIS

DEFENSEMAN

Shoots: Right
Height: 6-1
Weight: 210
Birthdate: 2.18.86
Birthplace: Potsdam, New York
Acquired: 2005 NHL Draft (Round 6, 188th overall)

Regular Season Record

| Season | Team | League | Regular Season | | | | | | Playoffs | | | | | | |
|---------|---------------|--------|----------------|---|----|-----|-----|-----|----------|---|---|-----|-----|-----|---|
| | | | GP | G | A | PTS | +/- | PIM | GP | G | A | PTS | +/- | PIM | |
| 2002-03 | Comwall | CJHL | 59 | 2 | 18 | 20 | - | - | - | - | - | - | - | - | - |
| 2003-04 | USNTDP | U-18 | 35 | 0 | 2 | 2 | - | 10 | - | - | - | - | - | - | - |
| | USNTDP | NAHL | 12 | 1 | 0 | 1 | - | 6 | 7 | 0 | 1 | 1 | 0 | 4 | |
| 2004-05 | Sioux City | USHL | 59 | 1 | 24 | 25 | - | 146 | 7 | 1 | 1 | 2 | - | 6 | |
| 2005-06 | New Hampshire | H-East | 32 | 2 | 3 | 5 | - | 35 | - | - | - | - | - | - | |
| 2006-07 | New Hampshire | H-EAST | 39 | 0 | 4 | 4 | - | 50 | - | - | - | - | - | - | |
| 2007-08 | New Hampshire | H-EAST | 38 | 1 | 8 | 9 | - | 40 | - | - | - | - | - | - | |
| 2008-09 | Rockford | AHL | 13 | 0 | 2 | 2 | - | 15 | - | - | - | - | - | - | |



BRIAN CONNELLY

DEFENSEMAN

Shoots: Left
Height: 5-11
Weight: 170
Birthdate: 10.6.86
Birthplace: Bloomington, Minnesota
Acquired: Signed as a free agent March 30, 2009


Regular Season Record

| Season | Team | League | Regular Season | | | | | | Playoffs | | | | | |
|---------|------------------|--------|----------------|---|----|-----|-----|-----|----------|---|---|-----|-----|-----|
| | | | GP | G | A | PTS | +/- | PIM | GP | G | A | PTS | +/- | PIM |
| 2004-05 | Tri-City | USHL | 20 | 0 | 3 | 3 | - | 12 | 9 | 0 | 1 | 1 | - | 2 |
| 2005-06 | Tri-City | USHL | 54 | 3 | 9 | 12 | - | 16 | 5 | 1 | 0 | 1 | - | 0 |
| 2006-07 | Colorado College | NCAA | 35 | 2 | 15 | 17 | - | 22 | - | - | - | - | - | - |
| 2007-08 | Colorado College | NCAA | 41 | 3 | 16 | 19 | - | 32 | - | - | - | - | - | - |
| 2008-09 | Colorado College | NCAA | 38 | 3 | 24 | 27 | - | 46 | - | - | - | - | - | - |
| | Rockford | AHL | 9 | 1 | 2 | 3 | - | 6 | 3 | 0 | 0 | 0 | - | 2 |

GATE

3 1/2

IN THE SYSTEM



COREY CRAWFORD

GOALTENDER

Catches: Left

Height: 6-2

Weight: 201


Birthdate: 12.31.84

Birthplace: Montreal, Quebec, Canada

Acquired: 2003 NHL Draft (Round 2, 52nd overall)

Regular Season Record

| Season | Team | League | Regular Season | | | | | Playoffs | | | | | |
|-------------------|----------|--------|----------------|------------|-----------|-------------|--------------|----------|-----------|----------|-------------|--------------|----------|
| | | | GP | MINS | GA | GAA | W-L-T/OL | GP | MINS | GA | GAA | W-L-T/OTL | |
| 2000-01 | Gatineau | QAAA | 21 | 1260 | 40 | 1.92 | 17-3-1 | - | - | - | - | - | - |
| 2001-02 | Moncton | QMJHL | 38 | 1863 | 116 | 3.74 | 9-20-3 | - | - | - | - | - | - |
| 2002-03 | Moncton | QMJHL | 50 | 2855 | 130 | 2.73 | 24-17-6 | 6 | 302 | 20 | 3.97 | 2-3 | - |
| 2003-04 | Moncton | QMJHL | 54 | 3019 | 132 | 2.62 | 35-15-3 | 20 | 1170 | 42 | 2.15 | 13-6 | - |
| 2004-05 | Moncton | QMJHL | 51 | 2942 | 121 | 2.47 | 28-16-6 | 12 | 725 | 33 | 2.73 | 6-6 | - |
| 2005-06 | CHICAGO | NHL | 2 | 86 | 5 | 3.49 | 0-0-1 | - | - | - | - | - | - |
| | Norfolk | AHL | 48 | 2735 | 134 | 2.94 | 22-23-1 | 1 | 17 | 0 | 3.49 | 0-0 | - |
| 2006-07 | Norfolk | AHL | 60 | 3467 | 164 | 2.84 | 38-20-2 | 6 | 363 | 20 | 3.31 | 2-4 | - |
| 2007-08 | CHICAGO | NHL | 5 | 224 | 8 | 2.14 | 1-2-0 | - | - | - | - | - | - |
| | Rockford | AHL | 55 | 3028 | 143 | 2.83 | 29-19-5 | 12 | 741 | 27 | 2.19 | 7-5-0 | - |
| 2008-09 | Rockford | AHL | 47 | 2686 | 116 | 2.59 | 22-20-3 | 2 | 117 | 5 | 2.57 | 0-2-0 | - |
| | CHICAGO | NHL | - | - | - | - | - | 1 | 15 | 1 | 3.75 | 0-0-0 | - |
| NHL TOTALS | | | 7 | 310 | 13 | 2.51 | 1-2-1 | 1 | 15 | 1 | 3.75 | 0-0-0 | - |



MARK CULLEN

CENTER

Shoots: Left

Height: 5-11

Weight: 190

Birthdate: 10.28.78

Birthplace: Moorhead, Minnesota

Acquired: Signed as a free agent July 13, 2009


Regular Season Record

| Season | Team | League | Regular Season | | | | | | | | Playoffs | | | |
|-------------------|------------------|---------|----------------|----------|----------|-----------|----------|----------|----------|----------|----------|----------|----------|----------|
| | | | GP | G | A | PTS | +/- | PIM | GP | G | A | PTS | +/- | PIM |
| 1996-97 | Fargo | HS (ND) | 30 | 20 | 45 | 65 | - | - | - | - | - | - | - | - |
| 1997-98 | Fargo | USHL | 30 | 17 | 37 | 54 | - | 16 | 4 | 3 | 0 | 3 | 0 | 25 |
| 1998-99 | Colorado College | WCHA | 42 | 8 | 25 | 33 | - | 22 | - | - | - | - | - | - |
| 1999-00 | Colorado College | WCHA | 37 | 11 | 20 | 31 | - | 22 | - | - | - | - | - | - |
| 2000-01 | Colorado College | WCHA | 31 | 20 | 33 | 53 | - | 26 | - | - | - | - | - | - |
| 2001-02 | Colorado College | WCHA | 43 | 14 | 36 | 50 | - | 14 | - | - | - | - | - | - |
| 2002-03 | Houston | AHL | 72 | 22 | 25 | 47 | 14 | 20 | 15 | 3 | 7 | 10 | 0 | 4 |
| 2003-04 | Houston | AHL | 53 | 10 | 28 | 38 | 14 | 28 | 2 | 0 | 0 | 0 | -2 | 0 |
| 2004-05 | Houston | AHL | 64 | 10 | 24 | 34 | -5 | 26 | 5 | 1 | 1 | 2 | -2 | 0 |
| 2005-06 | CHICAGO | NHL | 29 | 7 | 9 | 16 | 7 | 2 | - | - | - | - | - | - |
| | Norfolk | AHL | 54 | 29 | 39 | 68 | 6 | 48 | 4 | 2 | 2 | 4 | -5 | 0 |
| | United States | WC-A | 7 | 1 | 2 | 3 | - | 0 | - | - | - | - | - | - |
| 2006-07 | PHILADELPHIA | NHL | 3 | 0 | 0 | 0 | -3 | 0 | - | - | - | - | - | - |
| | Philadelphia | AHL | 56 | 16 | 36 | 52 | -8 | 34 | - | - | - | - | - | - |
| 2007-08 | Grand Rapids | AHL | 59 | 16 | 31 | 47 | -10 | 61 | - | - | - | - | - | - |
| 2008-09 | Manitoba | AHL | 56 | 14 | 25 | 39 | - | 22 | 20 | 4 | 9 | 13 | - | 0 |
| NHL TOTALS | | | 32 | 7 | 9 | 16 | 4 | 2 | - | - | - | - | - | - |



IN THE SYSTEM

PLAYERS




SIMON DANIS-PEPIN

DEFENSEMAN

Shoots: Right
Height: 6-7
Weight: 208
Birthdate: 4.11.88
Birthplace: Montreal, Quebec, Canada
Acquired: 2006 NHL Draft (Round 2, 61st overall)

Regular Season Record

| Season | Team | League | Regular Season | | | | | | Playoffs | | | | | |
|---------|-------------------|--------|----------------|---|----|-----|-----|-----|----------|---|---|-----|-----|-----|
| | | | GP | G | A | PTS | +/- | PIM | GP | G | A | PTS | +/- | PIM |
| 2003-04 | Gatineau | QAAA | 33 | 2 | 14 | 16 | - | 20 | 2 | 0 | 0 | 0 | - | 0 |
| 2004-05 | Gatineau | QAAA | 39 | 6 | 31 | 37 | - | 64 | 14 | 6 | 7 | 13 | - | 25 |
| 2005-06 | Maine | H-EAST | 23 | 0 | 5 | 5 | - | 14 | - | - | - | - | - | - |
| | N.H. Jr. Monarchs | EJHL | 2 | 0 | 0 | 0 | - | 0 | - | - | - | - | - | - |
| 2006-07 | Maine | H-EAST | 40 | 2 | 9 | 11 | - | 18 | - | - | - | - | - | - |
| 2007-08 | Maine | H-EAST | 34 | 4 | 8 | 12 | -18 | 20 | - | - | - | - | - | - |
| 2008-09 | Maine | H-EAST | 36 | 0 | 13 | 13 | - | 29 | - | - | - | - | - | - |



NATHAN DAVIS

CENTER

Shoots: Left
Height: 6-1
Weight: 197
Birthdate: 5.23.86
Birthplace: Cleveland, Ohio
Acquired: 2005 NHL Draft (Round 4, 113th overall)


Regular Season Record

| Season | Team | League | Regular Season | | | | | | Playoffs | | | | | |
|---------|---------------|--------|----------------|----|----|-----|-----|-----|----------|---|---|-----|-----|-----|
| | | | GP | G | A | PTS | +/- | PIM | GP | G | A | PTS | +/- | PIM |
| 2002-03 | USNTDP | NAHL | 20 | 2 | 3 | 5 | - | 23 | - | - | - | - | - | - |
| 2003-04 | USNTDP | U-18 | 46 | 7 | 8 | 15 | - | 16 | - | - | - | - | - | - |
| | USNTDP | WJ18-A | 6 | 1 | 1 | 2 | - | 2 | - | - | - | - | - | - |
| | USNTDP | NAHL | 11 | 3 | 6 | 9 | - | 17 | - | - | - | - | - | - |
| 2004-05 | Miami-Ohio | CCHA | 36 | 13 | 10 | 23 | - | 30 | 2 | 1 | 1 | 2 | - | 0 |
| 2005-06 | Miami-Ohio | CCHA | 37 | 20 | 20 | 40 | - | 34 | - | - | - | - | - | - |
| | United States | WJC-A | 7 | 0 | 1 | 1 | - | 4 | - | - | - | - | - | - |
| 2006-07 | Miami-Ohio | CCHA | 42 | 21 | 29 | 50 | - | 24 | - | - | - | - | - | - |
| | United States | WC-A | 7 | 0 | 0 | 0 | - | 2 | - | - | - | - | - | - |
| 2007-08 | Miami-Ohio | CCHA | 21 | 8 | 9 | 17 | 3 | 14 | - | - | - | - | - | - |
| 2008-09 | Rockford | AHL | 49 | 5 | 7 | 12 | - | 16 | - | - | - | - | - | - |

GATE

3 1/2

IN THE SYSTEM



JAKE DOWELL

CENTER

Shoots: Left
Height: 6-0
Weight: 197
Birthdate: 3.4.85
Birthplace: Eau Claire, Wisconsin
Acquired: 2004 NHL Draft (Round 5, 140th overall)

Regular Season Record

| Season | Team | League | GP | G | A | PTS | +/- | PIM | Playoffs | | | | | |
|------------|-----------------|---------|----|----|----|-----|-----|-----|----------|---|---|-----|-----|-----|
| | | | | | | | | | GP | G | A | PTS | +/- | PIM |
| 2000-01 | Eau Claire Mem. | High-WI | 24 | 25 | 30 | 55 | - | - | - | - | - | - | - | - |
| 2001-02 | USNTDP | U-17 | 11 | 5 | 1 | 6 | - | 14 | - | - | - | - | - | - |
| | USNTDP | NAHL | 44 | 5 | 12 | 17 | - | 51 | - | - | - | - | - | - |
| 2002-03 | USNTDP | U-18 | 54 | 8 | 17 | 25 | - | 54 | - | - | - | - | - | - |
| | USNTDP | NAHL | 9 | 2 | 2 | 4 | - | 13 | - | - | - | - | - | - |
| | United States | WJ18-A | 6 | 0 | 1 | 1 | - | 10 | - | - | - | - | - | - |
| 2003-04 | Wisconsin | WCHA | 37 | 6 | 13 | 19 | - | 48 | - | - | - | - | - | - |
| 2004-05 | Wisconsin | WCHA | 38 | 12 | 14 | 26 | - | 70 | 4 | 0 | 0 | 0 | - | 4 |
| | USA | WJC U20 | 7 | 0 | 3 | 3 | - | 12 | - | - | - | - | - | - |
| 2005-06 | Wisconsin | WCHA | 43 | 5 | 15 | 20 | - | 42 | - | - | - | - | - | - |
| 2006-07 | Wisconsin | WCHA | 41 | 19 | 6 | 25 | - | 54 | - | - | - | - | - | - |
| | Norfolk | AHL | 9 | 2 | 3 | 5 | 4 | 8 | 6 | 0 | 3 | 3 | 1 | 4 |
| 2007-08 | CHICAGO | NHL | 19 | 2 | 1 | 3 | 1 | 10 | - | - | - | - | - | - |
| | Rockford | AHL | 49 | 7 | 10 | 17 | -11 | 64 | 12 | 1 | 1 | 2 | -3 | 6 |
| 2008-09 | CHICAGO | NHL | 1 | 0 | 0 | 0 | 1 | 2 | - | - | - | - | - | - |
| | Rockford | AHL | 75 | 6 | 14 | 20 | - | 128 | 4 | 0 | 0 | 0 | - | 0 |
| NHL TOTALS | | | 20 | 2 | 1 | 3 | 1 | 12 | - | - | - | - | - | - |



JOE FALLON

GOALTENDER

Catches: Left
Height: 6-3
Weight: 202
Birthdate: 2.1.85
Birthplace: Bemidji, Minnesota
Acquired: 2005 NHL Draft (Round 6, 167th overall)


Regular Season Record

| Season | Team | League | GP | MINS | GA | GAA | W-L-T/OL | Playoffs | | | | |
|---------|--------------|--------|----|------|-----|------|----------|----------|------|----|------|----------|
| | | | | | | | | GP | MINS | GA | GAA | W-L-T/OL |
| 2001-02 | Rochester | USHL | 27 | 1484 | 93 | 3.76 | 7-16-1 | - | - | - | - | - |
| 2002-03 | Cedar Rapids | USHL | 42 | 2495 | 108 | 2.60 | 20-15-6 | 7 | 426 | 21 | 2.96 | 3-4 |
| 2003-04 | Cedar Rapids | USHL | 42 | 2370 | 108 | 2.73 | 25-13-2 | 4 | 237 | 9 | 2.28 | 1-3 |
| 2004-05 | Vermont | ECACHL | 32 | 1932 | 63 | 1.96 | 17-10-4 | - | - | - | - | - |
| 2005-06 | Vermont | H-EAST | 33 | 1931 | 65 | 2.02 | 14-14-5 | - | - | - | - | - |
| 2006-07 | Vermont | H-EAST | 34 | 1996 | 62 | 2.96 | 17-14-3 | - | - | - | - | - |
| 2007-08 | Vermont | H-EAST | 33 | 1941 | 77 | 2.38 | 15-13-5 | - | - | - | - | - |
| 2008-09 | Fresno | ECHL | 13 | 747 | 32 | 2.57 | 8-4-1 | - | - | - | - | - |
| | Rockford | AHL | 2 | 63 | 1 | 0.95 | - | - | - | - | - | - |
| | Gwinnett | ECHL | 22 | 1246 | 67 | 3.23 | 10-10-1 | - | - | - | - | - |

PLAYERS



IN THE SYSTEM



JORDAN HENDRY


DEFENSEMAN

Shoots: Left
Height: 6-1
Weight: 196
Birthdate: 2.23.84
Birthplace: Nokomis, Saskatchewan, Canada
Acquired: Signed as a free agent July 13, 2009

Regular Season Record

Playoffs

| Season | Team | League | GP | G | A | PTS | +/- | PIM | GP | G | A | PTS | +/- | PIM |
|------------|------------------|--------|----|----|----|-----|-----|-----|----|---|---|-----|-----|-----|
| 2002-03 | Alaska-Fairbanks | CCHA | 35 | 3 | 5 | 8 | - | 10 | - | - | - | - | - | - |
| 2003-04 | Alaska-Fairbanks | CCHA | 36 | 4 | 9 | 13 | - | 38 | - | - | - | - | - | - |
| 2004-05 | Alaska-Fairbanks | CCHA | 3 | 0 | 1 | 1 | - | 21 | - | - | - | - | - | - |
| 2005-06 | Alaska-Fairbanks | CCHA | 38 | 4 | 10 | 14 | - | 74 | - | - | - | - | - | - |
| | Norfolk | AHL | 13 | 1 | 4 | 5 | - | 13 | 3 | 0 | 0 | 0 | 0 | 2 |
| 2006-07 | Norfolk | AHL | 80 | 4 | 12 | 16 | 20 | 84 | 6 | 0 | 2 | 2 | 2 | 6 |
| 2007-08 | CHICAGO | NHL | 40 | 1 | 3 | 4 | 0 | 22 | - | - | - | - | - | - |
| | Rockford | AHL | 45 | 3 | 4 | 7 | -3 | 58 | 1 | 0 | 0 | 0 | -1 | 2 |
| 2008-09 | CHICAGO | NHL | 9 | 0 | 0 | 0 | -1 | 4 | - | - | - | - | - | - |
| | Rockford | AHL | 53 | 3 | 6 | 9 | - | 45 | 4 | 0 | 0 | 0 | - | 2 |
| NHL TOTALS | | | 49 | -1 | 3 | 4 | 0 | 26 | - | - | - | - | - | - |



ADAM HOBSON


LEFT WING

Shoots: Left
Height: 6-0
Weight: 212
Birthdate: 1.9.87
Birthplace: Lund, Sweden
Acquired: 2005 NHL Draft (Round 7, 203rd overall)

Regular Season Record

Playoffs

| Season | Team | League | GP | G | A | PTS | +/- | PIM | GP | G | A | PTS | +/- | PIM |
|---------|------------|--------|----|----|----|-----|-----|-----|----|---|---|-----|-----|-----|
| 2002-03 | Spokane | WHL | 2 | 0 | 0 | 0 | - | 2 | - | - | - | - | - | - |
| | Abbotsford | PIJHL | 38 | 20 | 28 | 48 | - | - | - | - | - | - | - | - |
| 2003-04 | Spokane | WHL | 63 | 4 | 5 | 9 | -16 | 35 | 4 | 0 | 0 | 0 | - | 0 |
| 2004-05 | Spokane | WHL | 72 | 10 | 27 | 37 | -7 | 47 | - | - | - | - | - | - |
| | Canada | WJ18.A | 6 | 1 | 2 | 3 | - | 4 | - | - | - | - | - | - |
| 2005-06 | Spokane | WHL | 72 | 23 | 27 | 50 | -9 | 124 | - | - | - | - | - | - |
| 2006-07 | Spokane | WHL | 43 | 14 | 18 | 32 | -3 | 59 | 6 | 3 | 0 | 3 | -5 | 6 |
| 2007-08 | Rockford | AHL | 25 | 1 | 4 | 5 | 0 | 36 | - | - | - | - | - | - |
| | Pensacola | ECHL | 24 | 10 | 5 | 15 | -15 | 30 | - | - | - | - | - | - |
| 2008-09 | Rockford | AHL | 41 | 5 | 9 | 14 | - | 50 | 4 | 0 | 0 | 0 | - | 2 |
| | Fresno | ECHL | 26 | 4 | 10 | 14 | - | 30 | - | - | - | - | - | - |
| | Gwinnett | ECHL | 6 | 2 | 3 | 5 | - | 7 | - | - | - | - | - | - |




ROB KLINKHAMMER

LEFT WING

Shoots: Left
Height: 6-2
Weight: 215
Birthdate: 8.12.86
Birthplace: Lethbridge, Alberta, Canada
Acquired: Signed as a free agent June 8, 2009

Regular Season Record

| Season | Team | League | Regular Season | | | | | | Playoffs | | | | | |
|---------|------------|--------|----------------|----|----|-----|-----|-----|----------|---|---|-----|-----|-----|
| | | | GP | G | A | PTS | +/- | PIM | GP | G | A | PTS | +/- | PIM |
| 2003-04 | Lethbridge | WHL | 25 | 2 | 3 | 5 | - | 12 | - | - | - | - | - | - |
| 2004-05 | Lethbridge | WHL | 72 | 14 | 12 | 26 | - | 81 | 5 | 0 | 1 | 1 | - | 4 |
| 2005-06 | Lethbridge | WHL | 35 | 5 | 7 | 12 | - | 15 | - | - | - | - | - | - |
| | Seattle | WHL | 32 | 3 | 5 | 8 | - | 37 | 7 | 0 | 1 | 1 | - | 6 |
| 2006-07 | Seattle | WHL | 1 | 0 | 0 | 0 | - | 9 | - | - | - | - | - | - |
| | Portland | WHL | 37 | 23 | 19 | 40 | - | 70 | - | - | - | - | - | - |
| 2007-08 | Norfolk | AHL | 66 | 12 | 12 | 24 | - | 41 | - | - | - | - | - | - |
| 2008-09 | Rockford | AHL | 76 | 15 | 18 | 33 | - | 32 | 4 | 0 | 1 | 1 | - | 0 |



PETER MACARTHUR

CENTER

Shoots: Left
Height: 5-10
Weight: 179
Birthdate: 6.20.85
Birthplace: Clifton Park, New York
Acquired: Signed as a free agent July 9, 2009


Regular Season Record

| Season | Team | League | Regular Season | | | | | | Playoffs | | | | | |
|---------|--------------|--------|----------------|----|----|-----|-----|-----|----------|---|---|-----|-----|-----|
| | | | GP | G | A | PTS | +/- | PIM | GP | G | A | PTS | +/- | PIM |
| 2003-04 | Waterloo | USHL | 52 | 18 | 24 | 42 | - | 33 | 10 | 2 | 8 | 10 | - | 11 |
| 2004-05 | Boston Univ. | NCAA | 40 | 13 | 14 | 27 | - | 32 | - | - | - | - | - | - |
| 2005-06 | Boston Univ. | NCAA | 40 | 14 | 25 | 39 | - | 38 | - | - | - | - | - | - |
| 2006-07 | Boston Univ. | NCAA | 39 | 16 | 20 | 36 | - | 26 | - | - | - | - | - | - |
| 2007-08 | Boston Univ. | NCAA | 40 | 21 | 24 | 45 | - | 24 | - | - | - | - | - | - |
| | Bridgeport | AHL | 9 | 0 | 1 | 1 | - | 6 | - | - | - | - | - | - |
| 2008-09 | Fresno | ECHL | 3 | 2 | 2 | 4 | - | 2 | - | - | - | - | - | - |
| | Rockford | AHL | 64 | 14 | 11 | 25 | - | 27 | 4 | 0 | 0 | 0 | - | 0 |



IN THE SYSTEM

PLAYERS



IGOR MAKAROV

RIGHT WING

Shoots: Right
Height: 6-1
Weight: 195
Birthdate: 9.19.87
Birthplace: Moscow, Russia
Acquired: 2006 NHL Draft (Round 2, 33rd overall)

Regular Season Record

| Season | Team | League | Regular Season | | | | | Playoffs | | | | | | |
|---------|--------------------|--------|----------------|----|----|-----|-----|----------|----|---|---|-----|-----|-----|
| | | | GP | G | A | PTS | +/- | PIM | GP | G | A | PTS | +/- | PIM |
| 2003-04 | Krylja | RUS-3 | 1 | 0 | 0 | 0 | - | 0 | - | - | - | - | - | - |
| 2004-05 | Krylja | RUS-2 | 6 | 2 | 2 | 4 | - | 4 | 1 | 0 | 0 | 0 | 0 | - |
| | Krylja | RUS-3 | 38 | 13 | 15 | 28 | - | 44 | - | - | - | - | - | - |
| 2005-06 | Krylja | RUS-2 | 35 | 9 | 7 | 16 | - | 20 | 17 | 3 | 4 | 7 | - | 20 |
| 2006-07 | St. Petersburg | RUSSIA | 49 | 7 | 2 | 9 | - | 47 | 3 | 1 | 0 | 1 | - | 2 |
| | Russia | 4-NAT | 9 | 4 | 0 | 4 | - | 27 | - | - | - | - | - | - |
| | Russia | WJC | 6 | 2 | 4 | 6 | - | 2 | - | - | - | - | - | - |
| 2007-08 | St. Petersburg | RUSSIA | 3 | 1 | 3 | 4 | - | 2 | 2 | 1 | 2 | 3 | - | 2 |
| | SKA St. Petersburg | RUSSIA | 50 | 4 | 11 | 15 | - | 26 | 9 | 2 | 1 | 3 | - | 35 |
| 2008-09 | SKA St. Petersburg | RUSSIA | 42 | 9 | 8 | 17 | - | 61 | 3 | 1 | 0 | 1 | - | 2 |



ANTTI NIEMI

GOALTENDER

Catches: Left
Height: 6-2
Weight: 204
Birthdate: 8.29.83
Birthplace: Vantaa, Finland
Acquired: Signed as a free agent May 5, 2008


Regular Season Record

| Season | Team | League | Regular Season | | | | | Playoffs | | | | | |
|------------|-------------------|---------|----------------|------|-----|------|----------|----------|------|----|------|-----------|---|
| | | | GP | MINS | GA | GAA | W-L-T/OL | GP | MINS | GA | GAA | W-L-T/OTL | |
| 2000-01 | Kiekko-Vantaa Jr. | FIN-JR. | 4 | - | - | 6.86 | - | - | - | - | - | - | - |
| 2001-02 | Kiekko-Vantaa | FIN-2 | 24 | - | - | - | - | 3 | - | - | - | - | - |
| 2002-03 | Kiekko-Vantaa | FIN-2 | - | 364 | 16 | 2.63 | - | - | - | - | - | - | - |
| 2003-04 | Kiekko-Vantaa Jr. | FIN-JR | 19 | 1095 | 58 | 3.18 | - | - | - | - | - | - | - |
| | Kiekko-Vantaa | FIN-2 | 19 | 1048 | 47 | 2.52 | - | 3 | 187 | 13 | 4.17 | - | - |
| 2004-05 | Kiekko-Vantaa | FIN-2 | 38 | 2261 | 95 | 2.52 | - | 3 | 187 | 13 | 4.17 | - | - |
| 2005-06 | Pelicans Lahiti | FINLAND | 40 | 2263 | 103 | 2.73 | 12-17-8 | - | - | - | - | - | - |
| 2006-07 | Pelicans Lahiti | FINLAND | 48 | 2780 | 119 | 2.57 | 18-21-7 | 6 | 371 | 9 | 1.46 | 2-4 | - |
| 2007-08 | Pelicans Lahiti | FINLAND | 49 | 2778 | 109 | 2.35 | 26-14-6 | 6 | 327 | 21 | 3.85 | 2-3 | - |
| 2008-09 | CHICAGO | NHL | 3 | 141 | 8 | 3.40 | 1-1-1 | - | - | - | - | - | - |
| | Rockford | AHL | 38 | 2095 | 85 | 2.43 | 18-14-3 | 2 | 115 | 7 | 3.65 | 0-2 | - |
| NHL TOTALS | | | 3 | 141 | 8 | 3.40 | 1-1-1 | | | | | | |

GATE

3 1/2

IN THE SYSTEM




JOE PALMER

GOALTENDER

Catches: Left
Height: 6-1
Weight: 198
Birthdate: 2.19.88
Birthplace: Utica, New York
Acquired: 2006 NHL Draft (Round 4, 96th overall)

Regular Season Record

| Season | Team | League | GP | MINS | GA | GAA | W-L-T/OL | Playoffs | | | | |
|---------|---------------|--------|----|------|-----|------|----------|----------|------|----|-----|-----------|
| | | | | | | | | GP | MINS | GA | GAA | W-L-T/OTL |
| 2004-05 | U.S. NAT. U18 | USDP | 27 | - | - | 3.09 | 16-8-2-1 | - | - | - | - | - |
| 2005-06 | U.S. NAT. U18 | USDP | 47 | 2675 | 121 | 2.57 | 29-14-3 | - | - | - | - | - |
| 2006-07 | Ohio State | CCHA | 34 | 1968 | 97 | 2.96 | 15-15-2 | - | - | - | - | - |
| 2007-08 | Ohio State | CCHA | 34 | 1979 | 103 | 3.12 | 10-19-4 | - | - | - | - | - |
| | United States | WJC-A | 2 | - | 4 | 4.00 | - | - | - | - | - | - |
| 2008-09 | Ohio State | CCHA | 3 | 122 | 11 | 5.40 | 0-2-1 | - | - | - | - | - |



RICHARD PETIOT

DEFENSEMAN

Shoots: Left
Height: 6-2
Weight: 190
Birthdate: 8.20.82
Birthplace: Daysland, Alberta, Canada
Acquired: Signed as a free agent July 9, 2009

Regular Season Record


| Season | Team | League | GP | G | A | PTS | +/- | PIM | Playoffs | | | | | |
|------------|------------------|--------|----|---|----|-----|-----|-----|----------|---|---|-----|-----|-----|
| | | | | | | | | | GP | G | A | PTS | +/- | PIM |
| 2000-01 | Camrose | AJHL | 55 | 8 | 16 | 24 | - | 81 | 8 | 2 | 1 | 3 | - | 8 |
| | Camrose | RB-Cup | 3 | 0 | 1 | 1 | - | 4 | - | - | - | - | - | - |
| 2001-02 | Colorado College | WCHA | 39 | 4 | 6 | 10 | - | 35 | - | - | - | - | - | - |
| 2002-03 | Colorado College | WCHA | 38 | 1 | 6 | 7 | - | 86 | - | - | - | - | - | - |
| 2003-04 | Colorado College | WCHA | 39 | 3 | 5 | 8 | - | 61 | - | - | - | - | - | - |
| 2004-05 | Colorado College | WCHA | 26 | 3 | 5 | 8 | - | 42 | - | - | - | - | - | - |
| 2005-06 | LOS ANGELES | NHL | 2 | 0 | 0 | 0 | -2 | 2 | - | - | - | - | - | - |
| | Manchester | AHL | 63 | 4 | 10 | 14 | 15 | 52 | 7 | 1 | 0 | 1 | 0 | 6 |
| 2006-07 | Manchester | AHL | 13 | 1 | 1 | 2 | -3 | 25 | 2 | 0 | 0 | 0 | 0 | 2 |
| 2007-08 | Manchester | AHL | 40 | 2 | 5 | 7 | 7 | 56 | - | - | - | - | - | - |
| 2008-09 | Toronto | AHL | 45 | 3 | 11 | 14 | - | 59 | - | - | - | - | - | - |
| | Norfolk | AHL | 1 | 0 | 0 | 0 | - | 0 | - | - | - | - | - | - |
| | TAMPA BAY | NHL | 11 | 0 | 3 | 3 | 5 | 21 | - | - | - | - | - | - |
| NHL TOTALS | | | 13 | 0 | 3 | 3 | 3 | 23 | - | - | - | - | - | - |

PLAYERS



IN THE SYSTEM

PLAYERS




ALEC RICHARDS

GOALTENDER

Catches: Left
Height: 6-4
Weight: 190
Birthdate: 6.29.87
Birthplace: Robbinsdale, Minnesota
Acquired: Signed as a free agent June 8, 2009

Regular Season Record

| Regular Season Record | | | | | | | | Playoffs | | | | |
|-----------------------|---------|--------|----|------|----|------|----------|----------|------|----|-----|-----------|
| Season | Team | League | GP | MINS | GA | GAA | W-L-T/OL | GP | MINS | GA | GAA | W-L-T/OTL |
| 2004-05 | Indiana | USHL | 4 | 241 | 14 | 3.47 | 1-2-1 | - | - | - | - | - |
| 2005-06 | Yale | NCAA | 29 | 1686 | 85 | 3.02 | 8-15-3 | - | - | - | - | - |
| 2006-07 | Yale | NCAA | 26 | 1518 | 79 | 3.12 | 9-15-2 | - | - | - | - | - |
| 2007-08 | Yale | NCAA | 11 | 563 | 19 | 2.02 | 3-4-0 | - | - | - | - | - |
| 2008-09 | Yale | NCAA | 25 | 1458 | 50 | 2.06 | 19-5-1 | - | - | - | - | - |



JEAN-CLAUDE SAWYER

DEFENSEMAN

Shoots: Left
Height: 6-3
Weight: 198
Birthdate: 8.12.86
Birthplace: Saint John, New Brunswick, Canada
Acquired: Signed as a free agent July 2, 2007

Regular Season Record

| Regular Season Record | | | | | | | | Playoffs | | | | | | |
|-----------------------|-------------|--------|----|----|----|-----|-----|----------|----|---|----|-----|-----|-----|
| Season | Team | League | GP | G | A | PTS | +/- | PIM | GP | G | A | PTS | +/- | PIM |
| 2002-03 | Cape Breton | QMJHL | 31 | 3 | 2 | 5 | -7 | 44 | 3 | 0 | 0 | 0 | - | 2 |
| 2003-04 | Cape Breton | QMJHL | 56 | 5 | 13 | 18 | 14 | 48 | 2 | 0 | 0 | 0 | - | 2 |
| 2004-05 | Cape Breton | QMJHL | 58 | 10 | 22 | 32 | -10 | 53 | 5 | 2 | 2 | 4 | - | 4 |
| 2005-06 | Cape Breton | QMJHL | 69 | 12 | 41 | 53 | 11 | 108 | 9 | 4 | 0 | 4 | 4 | 15 |
| 2006-07 | Cape Breton | QMJHL | 68 | 15 | 62 | 77 | 40 | 87 | 16 | 3 | 16 | 19 | 6 | 6 |
| 2007-08 | Rockford | AHL | 4 | 0 | 0 | 0 | -2 | 4 | - | - | - | - | - | - |
| | Pensacola | ECHL | 65 | 7 | 25 | 32 | -24 | 50 | - | - | - | - | - | - |
| 2008-09 | Rockford | AHL | 19 | 3 | 1 | 4 | - | 19 | - | - | - | - | - | - |
| | Fresno | ECHL | 6 | 1 | 2 | 3 | - | 6 | - | - | - | - | - | - |
| | Gwinnett | ECHL | 31 | 5 | 17 | 22 | - | 35 | 5 | 1 | 0 | 1 | - | 2 |




JACK SKILLE

RIGHT WING

Shoots: Right
Height: 6-1
Weight: 208
Birthdate: 5.19.87
Birthplace: Madison, Wisconsin
Acquired: 2005 NHL Draft (Round 1, 7th overall)

Regular Season Record

| Regular Season Record | | | | | | | | | | Playoffs | | | | | |
|-----------------------|-----------------|--------|----|----|----|-----|-----|-----|----|----------|---|-----|-----|-----|--|
| Season | Team | League | GP | G | A | PTS | +/- | PIM | GP | G | A | PTS | +/- | PIM | |
| 2003-04 | USNTDP | U-17 | 33 | 14 | 10 | 24 | - | 30 | - | - | - | - | - | - | |
| | USNTDP | NAHL | 28 | 11 | 9 | 20 | - | 31 | - | - | - | - | - | - | |
| 2004-05 | United States | WJ18-A | 6 | 1 | 1 | 2 | - | 4 | - | - | - | - | - | - | |
| | USNTDP | U-18 | 26 | 9 | 11 | 20 | - | 36 | - | - | - | - | - | - | |
| | USNTDP | NAHL | 16 | 6 | 11 | 17 | 0 | 20 | - | - | - | - | - | - | |
| 2005-06 | United States | WJ18-A | 6 | 1 | 3 | 4 | - | 8 | - | - | - | - | - | - | |
| | U. of Wisconsin | WCHA | 41 | 13 | 8 | 21 | - | 37 | - | - | - | - | - | - | |
| | United States | WJC-A | 7 | 2 | 0 | 2 | - | 4 | - | - | - | - | - | - | |
| 2006-07 | U. of Wisconsin | WCHA | 26 | 8 | 10 | 18 | - | 12 | - | - | - | - | - | - | |
| | Norfolk | AHL | 9 | 4 | 4 | 8 | 1 | 0 | 3 | 0 | 0 | 0 | 0 | 2 | |
| | United States | WJC-A | 7 | 1 | 5 | 6 | - | 14 | - | - | - | - | - | - | |
| 2007-08 | CHICAGO | NHL | 16 | 3 | 2 | 5 | 1 | 0 | - | - | - | - | - | - | |
| | Rockford | AHL | 59 | 16 | 18 | 34 | -3 | 44 | 12 | 2 | 1 | 3 | -4 | 6 | |
| 2008-09 | CHICAGO | NHL | 8 | 1 | 0 | 1 | -3 | 5 | - | - | - | - | - | - | |
| | Rockford | AHL | 58 | 20 | 25 | 45 | - | 56 | - | - | - | - | - | - | |
| NHL TOTALS | | | 24 | 4 | 2 | 6 | -2 | 5 | - | - | - | - | - | - | |



BRENNAN TURNER

DEFENSEMAN

Shoots: Left
Height: 6-3
Weight: 222
Birthdate: 12.5.86
Birthplace: Winnipeg, Manitoba, Canada
Acquired: 2005 NHL Draft (Round 5, 134th overall)

Regular Season Record


| Regular Season Record | | | | | | | | | | Playoffs | | | | | |
|-----------------------|------------|--------|----|---|----|-----|-----|-----|----|----------|---|-----|-----|-----|--|
| Season | Team | League | GP | G | A | PTS | +/- | PIM | GP | G | A | PTS | +/- | PIM | |
| 2003-04 | Notre Dame | SJHL | 35 | 2 | 8 | 10 | - | 110 | - | - | - | - | - | - | |
| 2004-05 | Notre Dame | SJHL | 41 | 5 | 12 | 17 | - | 207 | 8 | 0 | 1 | 1 | - | 25 | |
| | Yale | ECAC | 16 | 0 | 2 | 2 | - | 53 | - | - | - | - | - | - | |
| 2006-07 | Yale | ECAC | 27 | 0 | 0 | 0 | - | 71 | - | - | - | - | - | - | |
| 2007-08 | Yale | ECAC | 15 | 0 | 1 | 1 | - | 22 | - | - | - | - | - | - | |
| | Rockford | AHL | 4 | 0 | 0 | 0 | -3 | 14 | - | - | - | - | - | - | |
| 2008-09 | Fresno | ECHL | 29 | 2 | 2 | 4 | - | 87 | - | - | - | - | - | - | |
| | Gwinnett | ECHL | 40 | 1 | 13 | 14 | - | 70 | 5 | 0 | 1 | 1 | - | 8 | |
| | Rockford | AHL | 3 | 0 | 1 | 1 | - | 5 | - | - | - | - | - | - | |

PLAYERS



FUTURE BLACKHAWKS

PLAYERS



CHRIS AUGER

CENTER

Shoots: Left


Height: 5-10 **Weight:** 177

Birthdate: 12.16.87 **Birthplace:** Belleville, Ontario, Canada

Acquired: 2006 NHL Draft (Round 6, 169th overall)

Regular Season Record

| Season | Team | League | Regular Season Record | | | | | | | Playoffs | | | | | |
|---------|--------------|--------|-----------------------|----|----|-----|-----|-----|----|----------|----|-----|-----|-----|--|
| | | | GP | G | A | PTS | +/- | PIM | GP | G | A | PTS | +/- | PIM | |
| 2004-05 | Wellington | OPJHL | 44 | 25 | 30 | 55 | - | 16 | 14 | 9 | 11 | 20 | - | 37 | |
| 2005-06 | Wellington | OPJHL | 47 | 41 | 51 | 92 | - | 46 | 12 | 8 | 14 | 22 | - | 2 | |
| 2006-07 | UMass-Lowell | H-EAST | 34 | 2 | 10 | 12 | - | 6 | - | - | - | - | - | - | |
| 2007-08 | UMass-Lowell | H-EAST | 33 | 4 | 10 | 14 | - | 16 | - | - | - | - | - | - | |
| 2008-09 | UMass-Lowell | H-EAST | 14 | 2 | 1 | 3 | - | 0 | - | - | - | - | - | - | |



BRADEN BIRCH

DEFENSEMAN

Shoots: Left

Height: 6-3 **Weight:** 192

Birthdate: 9.25.89 **Birthplace:** Hamilton, Ontario, Canada

Acquired: 2008 NHL Draft (Round 6, 179th overall)

Regular Season Record

| Season | Team | League | Regular Season Record | | | | | | | Playoffs | | | | | |
|---------|--------------|--------|-----------------------|----|----|-----|-----|-----|----|----------|----|-----|-----|-----|--|
| | | | GP | G | A | PTS | +/- | PIM | GP | G | A | PTS | +/- | PIM | |
| 2004-05 | Wellington | OPJHL | 44 | 25 | 30 | 55 | - | 16 | 14 | 9 | 11 | 20 | - | 37 | |
| 2005-06 | Wellington | OPJHL | 47 | 41 | 51 | 92 | - | 46 | 12 | 8 | 14 | 22 | - | 2 | |
| 2006-07 | UMass-Lowell | H-EAST | 34 | 2 | 10 | 12 | - | 6 | - | - | - | - | - | - | |
| 2007-08 | UMass-Lowell | H-EAST | 33 | 4 | 10 | 14 | - | 16 | - | - | - | - | - | - | |
| 2008-09 | UMass-Lowell | H-EAST | 14 | 2 | 1 | 3 | - | 0 | - | - | - | - | - | - | |



DAN DELISLE

CENTER

Shoots: Left


Height: 6-4 **Weight:** 222

Birthdate: 9.24.90 **Birthplace:** Minneapolis, Minnesota

Acquired: 2009 NHL Draft (Round 3, 89th overall)

Regular Season Record

| Season | Team | League | Regular Season Record | | | | | | | Playoffs | | | | | |
|---------|--------------|--------|-----------------------|----|----|-----|-----|-----|----|----------|---|-----|-----|-----|--|
| | | | GP | G | A | PTS | +/- | PIM | GP | G | A | PTS | +/- | PIM | |
| 2008-09 | Totino Grace | HS-MN | 24 | 30 | 22 | 52 | - | 14 | - | - | - | - | - | - | |



BYRON FROESE

CENTER

Shoots: Right


Height: 5-11 **Weight:** 191

Birthdate: 3.12.91 **Birthplace:** Winkler, Manitoba, Canada

Acquired: 2009 NHL Draft (Round 4, 119th overall)

Regular Season Record

| Season | Team | League | Regular Season | | | | | | | Playoffs | | | | |
|---------|----------------|--------|----------------|----|----|-----|-----|-----|----|----------|---|-----|-----|-----|
| | | | GP | G | A | PTS | +/- | PIM | GP | G | A | PTS | +/- | PIM |
| 2007-08 | Pembina Valley | MMHL | 34 | 21 | 27 | 48 | - | 16 | - | - | - | - | - | - |
| 2008-09 | Everett | WHL | 72 | 19 | 38 | 57 | -13 | 30 | 5 | 0 | 3 | 3 | 0 | 4 |



DAVID GILBERT

CENTER

Shoots: Left

Height: 6-2 **Weight:** 176

Birthdate: 2.9.91 **Birthplace:** Chateauguy, Quebec, Canada

Acquired: 2009 NHL Draft (Round 7, 209th overall)

Regular Season Record

| Season | Team | League | Regular Season | | | | | | | Playoffs | | | | |
|---------|--------|--------|----------------|----|----|-----|-----|-----|----|----------|---|-----|-----|-----|
| | | | GP | G | A | PTS | +/- | PIM | GP | G | A | PTS | +/- | PIM |
| 2007-08 | Quebec | QMJHL | 28 | 7 | 7 | 14 | - | 12 | 11 | 1 | 0 | 1 | - | 2 |
| 2008-09 | Quebec | QMJHL | 67 | 11 | 32 | 43 | - | 24 | - | - | - | - | - | - |



JOE GLEASON

DEFENSEMAN

Shoots: Right

Height: 5-9 **Weight:** 171

Birthdate: 3.30.90 **Birthplace:** Edina, Minnesota

Acquired: 2008 NHL Draft (Round 7, 192nd overall)

Regular Season Record

| Season | Team | League | Regular Season | | | | | | | Playoffs | | | | |
|---------|----------------|---------|----------------|----|----|-----|-----|-----|----|----------|---|-----|-----|-----|
| | | | GP | G | A | PTS | +/- | PIM | GP | G | A | PTS | +/- | PIM |
| 2006-07 | Edina | High-MN | 21 | 10 | 23 | 33 | - | - | - | - | - | - | - | - |
| | Team Southwest | UMWEHL | 11 | 4 | 6 | 10 | - | - | - | - | - | - | - | - |
| 2007-08 | Edina | High-MN | 23 | 9 | 33 | 42 | - | - | - | - | - | - | - | - |
| | Team Southwest | UMWEHL | 12 | 6 | 14 | 20 | - | - | - | - | - | - | - | - |
| 2008-09 | Des Moines | USHL | 59 | 5 | 16 | 21 | - | 40 | - | - | - | - | - | - |



FUTURE BLACKHAWKS

PLAYERS



KAREL HROMAS

LEFT WING

Shoots: Left

Height: 6-2 **Weight:** 189

Birthdate: 1.27.86 **Birthplace:** Beroun, Czech Republic

Acquired: 2004 NHL Draft (Round 4, 123rd overall)

Regular Season Record

| Season | Team | League | Regular Season | | | | | | | Playoffs | | | | | |
|---------|----------------|--------|----------------|-----|----|-----|-----|-----|----|----------|---|-----|-----|-----|---|
| | | | GP | G | A | PTS | +/- | PIM | GP | G | A | PTS | +/- | PIM | |
| 2003-04 | Czech Republic | WJC-A | 7 | 1 | 0 | 1 | - | 2 | - | - | - | - | - | - | - |
| | Czech Republic | WJ18-A | 7 | 1 | 1 | 2 | - | 2 | - | - | - | - | - | - | - |
| | Sparta Praha | CZECH | 13 | 0 | 0 | 0 | - | 0 | 2 | 0 | 0 | 0 | - | 0 | |
| 2004-05 | Everett | WHL | 65 | 18 | 11 | 29 | - | 22 | 11 | 2 | 2 | 4 | - | 4 | |
| | Everett | WHL | 52 | 111 | 11 | 22 | - | 14 | 14 | 2 | 0 | 2 | - | 10 | |
| 2006-07 | Sparta Praha | CZECH | 48 | 1 | 0 | 1 | - | 20 | 11 | 1 | 0 | 1 | - | 0 | |
| 2007-08 | Sparta Praha | CZECH | 52 | 0 | 1 | 1 | - | 42 | 4 | 0 | 0 | 0 | - | 0 | |
| 2008-09 | Sparta Praha | CZECH | 52 | 2 | 4 | 6 | - | 64 | 11 | 0 | 3 | 3 | - | 20 | |

DENIS ISTOMIN

RIGHT WING

Shoots: Left


Height: 6-0 **Weight:** 196

Birthdate: 1.12.87 **Birthplace:** Chelyabinsk, Russia

Acquired: 2005 NHL Draft (Round 4, 117th overall)

Regular Season Record

| Season | Team | League | Regular Season | | | | | | | Playoffs | | | | | |
|---------|-----------------|--------|----------------|---|----|-----|-----|-----|----|----------|---|-----|-----|-----|--|
| | | | GP | G | A | PTS | +/- | PIM | GP | G | A | PTS | +/- | PIM | |
| 2005-06 | Nizhny Novgorod | RUS-1 | 4 | 0 | 3 | 3 | - | 2 | - | - | - | - | - | - | |
| | Chekhov Vityaz | RUSSIA | 47 | 4 | 4 | 8 | - | 4 | - | - | - | - | - | - | |
| 2006-07 | Magnitogorsk | RUSSIA | 6 | 0 | 1 | 1 | - | 6 | - | - | - | - | - | - | |
| | Chekhov Vityaz | RUSSIA | 15 | 0 | 3 | 3 | - | 6 | - | - | - | - | - | - | |
| 2007-08 | Kapitan Stupino | RUS-2 | 20 | 2 | 11 | 13 | - | 4 | - | - | - | - | - | - | |



MARCUS KRUGER

CENTER

Shoots: Left


Height: 5-11 **Weight:** 172

Birthdate: 5.27.90 **Birthplace:** Stockholm, Sweden

Acquired: 2009 NHL Draft (Round 5, 149th overall)

Regular Season Record

| Season | Team | League | Regular Season | | | | | | | Playoffs | | | | | |
|---------|----------------|--------|----------------|---|---|-----|-----|-----|----|----------|---|-----|-----|-----|--|
| | | | GP | G | A | PTS | +/- | PIM | GP | G | A | PTS | +/- | PIM | |
| 2008-09 | Djurgardens IF | SEL | 15 | 2 | 2 | 4 | - | 2 | - | - | - | - | - | - | |



TONY LAGERSTRÖM

CENTER

Shoots: Left


Height: 6-1 **Weight:** 189

Birthdate: 6.19.88 **Birthplace:** Stockholm, Sweden

Acquired: 2006 NHL Draft (Round 3, 76th overall)

Regular Season Record

| Season | Team | League | Regular Season | | | | | | | Playoffs | | | | | |
|---------|---------------|--------|----------------|----|----|-----|-----|-----|----|----------|---|-----|-----|-----|---|
| | | | GP | G | A | PTS | +/- | PIM | GP | G | A | PTS | +/- | PIM | |
| 2005-06 | Sodertalje SK | SEL | 1 | 0 | 0 | 0 | - | 0 | - | - | - | - | - | - | - |
| 2006-07 | Sodertalje SK | SWE-1 | 33 | 0 | 1 | 1 | - | 2 | - | - | - | - | - | - | - |
| 2007-08 | Huddinge IK | SWE-1 | 30 | 8 | 4 | 12 | - | 28 | - | - | - | - | - | - | - |
| 2008-09 | Mora IK | SWE-1 | 45 | 12 | 18 | 30 | - | 14 | - | - | - | - | - | - | - |



SHAWN LALONDE

DEFENSEMAN

Shoots: Right


Height: 6-1 **Weight:** 186

Birthdate: 3.10.90 **Birthplace:** Ottawa, Ontario, Canada

Acquired: 2008 NHL Draft (Round 3, 68th overall)

Regular Season Record

| Season | Team | League | Regular Season | | | | | | | Playoffs | | | | | |
|---------|------------|----------|----------------|----|----|-----|-----|-----|----|----------|---|-----|-----|-----|---|
| | | | GP | G | A | PTS | +/- | PIM | GP | G | A | PTS | +/- | PIM | |
| 2005-06 | Cumberland | MINOR-ON | 60 | 18 | 36 | 54 | - | 98 | - | - | - | - | - | - | - |
| 2006-07 | Belleville | OHL | 58 | 6 | 20 | 26 | 6 | 71 | 13 | 1 | 1 | 2 | -1 | 6 | |
| 2007-08 | Belleville | OHL | 66 | 9 | 22 | 31 | 28 | 67 | 21 | 2 | 7 | 9 | -7 | 25 | |
| 2008-09 | Belleville | OHL | 66 | 19 | 35 | 54 | - | 73 | 17 | 3 | 9 | 12 | - | 36 | |



JOE LAVIN

DEFENSEMAN

Shoots: Left

Height: 6-1 **Weight:** 199

Birthdate: 7.17.89 **Birthplace:** Worcester, Massachusetts

Acquired: 2007 NHL Draft (Round 5, 126th overall)


Regular Season Record

| Season | Team | League | Regular Season | | | | | | | Playoffs | | | | | |
|---------|--------------------|--------|----------------|----|----|-----|-----|-----|----|----------|---|-----|-----|-----|---|
| | | | GP | G | A | PTS | +/- | PIM | GP | G | A | PTS | +/- | PIM | |
| 2004-05 | Boston Jr. | EmJHL | 64 | 11 | 44 | 55 | - | - | - | - | - | - | - | - | - |
| 2005-06 | USNTDP | U-17 | 19 | 2 | 1 | 3 | - | 30 | - | - | - | - | - | - | - |
| | USNTDP | NAHL | 37 | 8 | 10 | 18 | - | 16 | 12 | 3 | 2 | 5 | - | 4 | |
| 2006-07 | USNTDP | U-18 | 23 | 1 | 0 | 1 | - | 18 | - | - | - | - | - | - | |
| | USNTDP | NAHL | 18 | 1 | 8 | 9 | - | 22 | 6 | 0 | 2 | 2 | - | 4 | |
| 2007-08 | Providence College | H-EAST | 36 | 0 | 8 | 8 | - | 26 | - | - | - | - | - | - | |
| 2008-09 | Omaha | USHL | 33 | 7 | 16 | 23 | - | 28 | 3 | 0 | 4 | 4 | - | 8 | |
| | Providence College | H-EAST | 12 | 0 | 1 | 1 | - | 10 | - | - | - | - | - | - | |



FUTURE BLACKHAWKS

PLAYERS




PETER LEBLANC

CENTER

Shoots: Left
Height: 5-9 **Weight:** 186
Birthdate: 2.3.88 **Birthplace:** Hamilton, Ontario, Canada
Acquired: 2006 NHL Draft (Round 7, 186th overall)

Regular Season Record

| Season | Team | League | Regular Season | | | | | | Playoffs | | | | | | |
|---------|---------------|--------|----------------|----|----|-----|-----|-----|----------|---|---|-----|-----|-----|---|
| | | | GP | G | A | PTS | +/- | PIM | GP | G | A | PTS | +/- | PIM | |
| 2004-05 | Hamilton | OPJHL | 49 | 14 | 22 | 36 | - | 0 | - | - | - | - | - | - | - |
| 2005-06 | Hamilton | OPJHL | 21 | 10 | 12 | 22 | - | 25 | 14 | 8 | 8 | 16 | - | - | 8 |
| 2006-07 | New Hampshire | H-EAST | 39 | 1 | 4 | 5 | - | 4 | - | - | - | - | - | - | - |
| 2007-08 | New Hampshire | H-EAST | 37 | 5 | 10 | 15 | - | 37 | - | - | - | - | - | - | - |
| 2008-09 | New Hampshire | H-EAST | 38 | 14 | 16 | 30 | - | 8 | - | - | - | - | - | - | - |



DYLAN OLSEN

DEFENSEMAN

Shoots: Left
Height: 6-2 **Weight:** 206
Birthdate: 1.3.91 **Birthplace:** Salt Lake City, Utah
Acquired: 2009 NHL Draft (Round 1, 28th overall)

Regular Season Record

| Season | Team | League | Regular Season | | | | | | Playoffs | | | | | | |
|---------|---------|--------|----------------|----|----|-----|-----|-----|----------|---|---|-----|-----|-----|---|
| | | | GP | G | A | PTS | +/- | PIM | GP | G | A | PTS | +/- | PIM | |
| 2006-07 | Camrose | AJHL | 2 | 1 | 0 | 1 | - | 0 | - | - | - | - | - | - | - |
| 2007-08 | Camrose | AJHL | 49 | 8 | 16 | 24 | - | 45 | 16 | 1 | 5 | 6 | - | 6 | |
| 2008-09 | Camrose | AJHL | 53 | 10 | 19 | 29 | - | 123 | 10 | 1 | 6 | 7 | - | 8 | |



DAVID PACAN

CENTER

Shoots: Right
Height: 6-3 **Weight:** 187
Birthdate: 3.31.91 **Birthplace:** Ottawa, Ontario, Canada
Acquired: 2009 NHL Draft (Round 6, 177th overall)

Regular Season Record

| Season | Team | League | Regular Season | | | | | | Playoffs | | | | | |
|---------|------------|--------|----------------|----|----|-----|-----|-----|----------|---|---|-----|-----|-----|
| | | | GP | G | A | PTS | +/- | PIM | GP | G | A | PTS | +/- | PIM |
| 2007-08 | Cumberland | CJHL | 60 | 12 | 22 | 34 | - | 30 | 6 | 3 | 7 | 10 | - | 6 |
| 2008-09 | Cumberland | CJHL | 58 | 22 | 38 | 60 | - | 78 | 6 | 2 | 6 | 8 | - | 6 |

GATE FUTURE BLACKHAWKS




PAUL PHILLIPS

DEFENSEMAN

Shoots: Left
Height: 6-1 **Weight:** 195
Birthdate: 6.16.91 **Birthplace:** Darien, Illinois
Acquired: 2009 NHL Draft (Round 7, 195th overall)

Regular Season Record

| Season | Team | League | GP | G | A | PTS | +/- | PIM | Playoffs | | | | | |
|---------|--------------|--------|----|---|----|-----|-----|-----|----------|---|---|-----|-----|-----|
| | | | | | | | | | GP | G | A | PTS | +/- | PIM |
| 2007-08 | Cedar Rapids | USHL | 43 | 1 | 2 | 3 | - | 25 | 3 | 0 | 0 | 0 | - | 4 |
| 2008-09 | Cedar Rapids | USHL | 60 | 8 | 25 | 33 | - | 56 | 5 | 0 | 0 | 0 | - | 6 |




BRANDON PIRRI

CENTER

Shoots: Left
Height: 6-0 **Weight:** 160
Birthdate: 4.10.91 **Birthplace:** Toronto, Ontario, Canada
Acquired: 2009 NHL Draft (Round 2, 59th overall)

Regular Season Record

| Season | Team | League | GP | G | A | PTS | +/- | PIM | Playoffs | | | | | |
|---------|--------------|--------|----|----|----|-----|-----|-----|----------|---|---|-----|-----|-----|
| | | | | | | | | | GP | G | A | PTS | +/- | PIM |
| 2007-08 | Streetsville | OPJHL | 40 | 18 | 32 | 50 | - | 42 | - | - | - | - | - | - |
| 2008-09 | Streetsville | OJHL | 18 | 21 | 28 | 49 | - | 24 | - | - | - | - | - | - |
| | Georgetown | OJHL | 26 | 25 | 20 | 45 | - | 22 | - | - | - | - | - | - |



JAKUB SINDEL

CENTER

Shoots: Right
Height: 6-0 **Weight:** 172
Birthdate: 1.24.86 **Birthplace:** Jihlava, Czech Republic
Acquired: 2004 NHL Draft (Round 2, 54th overall)


Regular Season Record

| Season | Team | League | GP | G | A | PTS | +/- | PIM | Playoffs | | | | | |
|---------|--------------|--------|----|----|----|-----|-----|-----|----------|---|---|-----|-----|-----|
| | | | | | | | | | GP | G | A | PTS | +/- | PIM |
| 2003-04 | Sparta Praha | CZECH | 34 | 5 | 1 | 6 | - | 14 | 13 | 1 | 1 | 2 | - | 2 |
| 2004-05 | Sparta Praha | CZECH | 10 | 0 | 2 | 2 | - | 0 | - | - | - | - | - | - |
| | Brandon | WHL | 35 | 16 | 13 | 29 | - | 12 | 24 | 7 | 4 | 11 | - | 22 |
| 2005-06 | Sparta Praha | CZECH | 12 | 1 | 1 | 2 | - | 6 | - | - | - | - | - | - |
| | Plzen HC | CZECH | 31 | 11 | 8 | 19 | - | 18 | - | - | - | - | - | - |
| 2006-07 | Plzen HC | CZECH | 50 | 16 | 10 | 26 | - | 30 | - | - | - | - | - | - |
| 2007-08 | Plzen HC | CZECH | 45 | 19 | 4 | 23 | - | 16 | 4 | 0 | 2 | 2 | - | 4 |
| 2008-09 | Plzen HC | CZECH | 22 | 4 | 4 | 8 | - | 12 | - | - | - | - | - | - |
| | Pelicans | FNL | 23 | 7 | 8 | 15 | - | 12 | 8 | 2 | 2 | 4 | - | 8 |



FUTURE BLACKHAWKS

PLAYERS



BEN SMITH


RIGHT WING

Shoots: Right
Height: 5-11 **Weight:** 195
Birthdate: 6.11.88 **Birthplace:** Winston-Salem, North Carolina
Acquired: 2008 NHL Draft (Round 6, 169th overall)

Regular Season Record

Playoffs

| Season | Team | League | GP | G | A | PTS | +/- | PIM | GP | G | A | PTS | +/- | PIM |
|---------|----------------|--------|----|----|----|-----|-----|-----|----|---|---|-----|-----|-----|
| 2006-07 | Boston College | H-EAST | 42 | 10 | 8 | 18 | - | 10 | - | - | - | - | - | - |
| 2007-08 | Boston College | H-EAST | 44 | 25 | 25 | 50 | - | 12 | - | - | - | - | - | - |
| 2008-09 | Boston College | H-EAST | 37 | 6 | 11 | 17 | - | 6 | - | - | - | - | - | - |



BILL SWEATT


LEFT WING

Shoots: Left
Height: 6-0 **Weight:** 190
Birthdate: 9.21.88 **Birthplace:** Elburn, Illinois
Acquired: 2007 NHL Draft (Round 2, 38th overall)

Regular Season Record

Playoffs

| Season | Team | League | GP | G | A | PTS | +/- | PIM | GP | G | A | PTS | +/- | PIM |
|---------|------------------|--------|----|----|----|-----|-----|-----|----|---|---|-----|-----|-----|
| 2003-04 | Team Illinois | MWEHL | 74 | 33 | 37 | 70 | - | - | - | - | - | - | - | - |
| 2004-05 | USNTDP | U-17 | 11 | 5 | 10 | 15 | - | 54 | - | - | - | - | - | - |
| | USNTDP | NAHL | 41 | 7 | 9 | 16 | - | 12 | 10 | 4 | 3 | 7 | 0 | 6 |
| 2005-06 | USNTDP | U-18 | 42 | 19 | 11 | 30 | - | 24 | - | - | - | - | - | - |
| | USNTDP | NAHL | 17 | 10 | 15 | 25 | - | 4 | - | - | - | - | - | - |
| 2006-07 | Colorado College | WCHA | 30 | 9 | 17 | 26 | - | 18 | - | - | - | - | - | - |
| 2007-08 | Colorado College | WCHA | 37 | 10 | 17 | 27 | 13 | 38 | - | - | - | - | - | - |
| | United States | WJC-A | 6 | 0 | 1 | 1 | - | 0 | - | - | - | - | - | - |
| 2008-09 | Colorado College | WCHA | 37 | 12 | 11 | 23 | - | 28 | - | - | - | - | - | - |



TEIGAN ZAHN

DEFENSEMAN

Shoots: Left
Height: 6-2 **Weight:** 214
Birthdate: 1.4.90 **Birthplace:** Regina, Saskatchewan, Canada
Acquired: 2008 NHL Draft (Round 5, 132nd overall)

Regular Season Record

Playoffs

| Season | Team | League | GP | G | A | PTS | +/- | PIM | GP | G | A | PTS | +/- | PIM |
|---------|-----------|--------|----|---|----|-----|-----|-----|----|---|---|-----|-----|-----|
| 2005-06 | Moose Jaw | SMHL | - | - | - | - | - | - | - | - | - | - | - | - |
| | Saskatoon | WHL | 1 | 0 | 0 | 0 | - | 2 | - | - | - | - | - | - |
| 2006-07 | Saskatoon | WHL | 39 | 0 | 3 | 3 | -19 | 68 | - | - | - | - | - | - |
| 2007-08 | Saskatoon | WHL | 69 | 4 | 15 | 19 | -28 | 104 | - | - | - | - | - | - |
| 2008-09 | Saskatoon | WHL | 62 | 5 | 11 | 16 | - | 160 | 7 | 1 | 2 | 3 | - | 12 |



FUTURE DRAFT PICKS

2010 DRAFT PICKS

| RD | BELONGS TO | NOTES |
|----|---------------------|---|
| 1 | CHICAGO | |
| 2 | CHICAGO CALGARY* | For LW Rene Bourque, 7/1/08 To Toronto for 2011 2nd and 3rd round picks# |
| 3 | CHICAGO | |
| 4 | CHICAGO | |
| 5 | | To Atlanta for 2009 6th round pick (D. Pacan) |
| 6 | CHICAGO | |
| 7 | CHICAGO DALLAS | For D Doug Janik, 10/8/08 |

TOTAL PICKS = 8

* Calgary got choice of 2009 or 2010 2nd round pick; Traded '09 pick in Olli Jokinen deal.
Originally from Montreal for C Robert Lang.

2011 DRAFT PICKS

| RD | BELONGS TO | NOTES |
|----|--------------------|-------------------------------------|
| 1 | CHICAGO | |
| 2 | CHICAGO CALGARY | Via Toronto for 2010 2nd round pick |
| 3 | CHICAGO TORONTO | For 2010 2nd round pick |
| 4 | CHICAGO | |
| 5 | CHICAGO | |
| 6 | CHICAGO | |
| 7 | CHICAGO | |


TOTAL PICKS = 9



PLAYERS

2009 DRAFT SELECTIONS

PLAYERS



DYLAN OLSEN

Drafted by the Blackhawks in the first round (28th overall) of the 2009 NHL Entry Draft... Born on January 3, 1991 in Salt Lake City, Utah... 6-2, 210-pound defenseman, shoots left... Led all AJHL defensemen in goals (10) while collecting 29 points in 53 games during the 2008-09 season... Tallied 7 points (1 goal, 6 assists) in 10 playoff games as Camrose won the AJHL Championship... Registered 4 points (2 goals, 2 assists) and a +4 plus/minus rating with Team Canada in the 2009 IIHF Under-18 World Championships... Will attend the University of Minnesota-Duluth in 2009-10.

BRANDON PIRRI

Drafted by the Blackhawks in the second round (59th overall) of the 2009 NHL Entry Draft... Born on April 10, 1991 in Toronto, Ontario... 6-0, 170-pound center, shoots left... Won the B.J. Munro Memorial Award as the OJHL's best professional prospect after the 2008-09 season in which he scored 94 points (46 goals, 48 assists) in 44 games between Streetsville and Georgetown... Led Canada East with 7 points in 2009 World Junior A Championship... Will attend Rensselaer Polytechnic Institute in 2009-10.

DANIEL DELISLE

Drafted by the Blackhawks in the third round (89th overall) of the 2009 NHL Entry Draft... Born on September 24, 1990 in Minneapolis, Minnesota... 6-4, 222-pound center, shoots left... Scored 52 points (30 goals, 22 assists) in 24 games for Totino Grace (Minn.) H.S.... Named a finalist for Minnesota's 2009 "Mr. Hockey" Award... Will play for the University of Minnesota-Duluth next season.

BYRON FROESE

Drafted by the Blackhawks in the fourth round (119th overall) of the 2009 NHL Entry Draft... Born on March 12, 1991 in Winkler, Manitoba... 5-11, 191-pound center, shoots right... Ranked second on WHL's Everett with 38 assists and third with 57 points in 72 games after joining the teams as an undrafted free agent... Finished third and fourth in assists and points, respectively, among all WHL rookies... Tallied 7 points (4 goals, 3 assists) in six games with Team Canada in the 2009 IIHF World Championships... Will most likely return to Everett next season.

2009 DRAFT SELECTIONS



MARCUS KRUGER

Drafted by the Blackhawks in the fifth round (149th overall) of the 2009 NHL Entry Draft... Born on May 27, 1991 in Stockholm, Sweden... 5-11, 172-pound center, shoots left... Scored 39 points (9 goals, 30 assists) in 34 games with J20 SuperElit's Djurgardens-Jr. club in 2008-09... Tallied 4 points (2 goals, 2 assists) in 15 games with the Swedish Elite League's Djurgardens club.

DAVID PACAN

Drafted by the Blackhawks in the sixth round (177th overall) of the 2009 NHL Entry Draft... Born on March 31, 1991 in Ottawa, Ontario... 6-3, 187-pound center, shoots right... Ranked fourth on CJHL's Cumberland team with 60 points (22 goals, 38 assists) in 58 games during 2008-09 season... Netted 10 goals on the power play in 2008-09, good for second on the team... Paced Cumberland with 6 assists and ranked second on the team with 8 points in six 2009 playoff appearances... Will attend the University of Vermont in 2009-10.

PAUL PHILLIPS

Drafted by the Blackhawks in the seventh round (195th overall) of the 2009 NHL Entry Draft... Born on July 16, 1991 in Darien, Illinois... 6-3, 187-pound defenseman, shoots right... Ranked eighth among league defensemen and second among Cedar Rapids' blueliners with 33 points (8 goals, 25 assists) ... One of two Cedar Rapids players to skate in all 60 regular-season games in 2008-09... Collected 15 points (3 goals, 12 assists) on the power play last season... Will attend the University of Denver in 2009-10.

DAVID GILBERT

Drafted by the Blackhawks in the seventh round (209th overall) of the 2009 NHL Entry Draft... Born on February 9, 1991 in Chateaugay, Quebec... 6-2, 176-pound center, shoots left... Scored 43 points (11 goals, 32 assists) in 67 games with the QMJHL's Quebec team in 2008-09... Finished second among team centers with a 54.0 faceoff-winning percentage... Registered 8 points (6 goals, 2 assists) in 2009 QMJHL Playoffs as the Ramparts reached the quarterfinals... Expected to return to Quebec in 2009-10.

ALL-TIME DRAFT SELECTIONS

2009 IN: MONTREAL

| NAME | RD. | PK. | POS | AMATEUR TEAM |
|----------------|-----|-----|-----|-----------------|
| Dylan Olsen | 1 | 28 | D | Camrose |
| Brandon Pirri | 2 | 59 | C | Georgetown |
| Daniel DeLisle | 3 | 89 | C | Totino Grace HS |
| Byron Froese | 4 | 119 | C | Everett |
| Marcus Kruger | 5 | 149 | C | Djurgarden-Jr. |
| David Pacan | 6 | 177 | C | Cumberland |
| Paul Phillips | 7 | 195 | D | Cedar Rapids |
| David Gilbert | 7 | 209 | C | Quebec |

2008 IN: OTTAWA

| NAME | RD. | PK. | POS | AMATEUR TEAM |
|-------------------|-----|-----|-----|----------------|
| Kyle Beach | 1 | 11 | LW | Everett |
| Shawn Lalonde | 3 | 68 | D | Belleville |
| Teigan Zahn | 5 | 132 | D | Saskatoon |
| Jonathan Carlsson | 6 | 162 | D | Brynäs IF |
| Ben Smith | 6 | 169 | RW | Boston College |
| Braden Birch | 6 | 179 | D | Oakville |
| Joe Gleason | 7 | 192 | D | Edina |

2007 IN: COLUMBUS

| NAME | RD. | PK. | POS | AMATEUR TEAM |
|-----------------|-----|-----|-----|------------------|
| Patrick Kane | 1 | 1 | RW | London |
| Bill Sweatt | 2 | 38 | LW | Colorado College |
| Akim Aliu | 2 | 56 | C | Sudbury |
| Maxime Tanguay | 3 | 69 | C | Rimouski |
| Josh Unice | 3 | 86 | G | USNTDP U-18 |
| Joseph Lavin | 5 | 126 | D | USNTDP U-18 |
| Richard Greenop | 6 | 156 | C | Windsor |

2006 IN: VANCOUVER

| NAME | RD. | PK. | POS | AMATEUR TEAM |
|------------------------|-----|-----|-----|-----------------|
| Jonathan Toews | 1 | 3 | C | U. North Dakota |
| Igor Makarov | 2 | 33 | RW | Krylja |
| Simon Danis-Pepin | 2 | 61 | D | U. Maine |
| Tony Lagerstrom | 3 | 76 | C | Sodertalje |
| Ben Shitron | 4 | 95 | D | Kingston |
| Joseph Palmer | 4 | 96 | G | USNTDP U-18 |
| Jan-Mikael Juutilainen | 6 | 156 | C | Jokerit Jr. |
| Chris Auger | 6 | 169 | C | Wellington |
| Peter LeBlanc | 7 | 186 | C | Hamilton |

2005 IN: OTTAWA


| NAME | RD. | PK. | POS | AMATEUR TEAM |
|--------------------|-----|-----|------|----------------|
| Jack Skille | 1 | 7 | RW | USNDP U-18 |
| Michael Blunden | 2 | 43 | RW | Erie |
| Dan Bertram | 2 | 54 | RW | Boston College |
| Evan Brophey | 3 | 67 | C/LW | Belleville |
| Niklas Hjalmarsson | 4 | 108 | D | HV 71 Jr. |
| Nathan Davis | 4 | 113 | C/LW | Miami U. |
| Denis Istomin | 4 | 117 | RW | Chelyabinsk |
| Brennan Turner | 5 | 134 | D | Norte Dame Jr. |
| Joseph Fallon | 6 | 167 | G | U. Vermont |
| Joe Charlebois | 6 | 188 | D | Sioux City |
| David Kuchejda | 7 | 202 | RW | Budejovice Jr. |
| Adam Hobson | 7 | 203 | C | Spokane |



DYLAN OLSEN




JONATHAN TOEWS




PATRICK KANE


ALL-TIME DRAFT SELECTIONS



DAVE BOLLAND



TROY BROUWER



DUNCAN KEITH

2004 IN: RALEIGH

| NAME | RD. | PK. | POS | AMATEUR TEAM |
|-----------------|-----|-----|-----|-----------------|
| Cam Barker | 1 | 3 | D | Medicine Hat |
| Dave Bolland | 2 | 32 | C | London |
| Bryan Bickell | 2 | 41 | LW | Ottawa |
| Ryan Garlock | 2 | 45 | C | Windsor |
| Jakub Sindel | 2 | 54 | C | Sparta |
| Adam Bertl | 3 | 68 | LW | Oshawa |
| Mitch Maunu | 4 | 120 | D | Windsor |
| Karel Hromas | 4 | 123 | LW | Sparta Jr. |
| Trevor Kell | 5 | 131 | RW | London |
| Jacob Dowell | 5 | 140 | C | U. of Wisconsin |
| Scott McCulloch | 6 | 165 | LW | Grande Prairie |
| Petri Kontiola | 7 | 196 | C | Tappara |
| Troy Brouwer | 7 | 214 | RW | Moose Jaw |
| Jared Walker | 7 | 223 | C | Red Deer |
| Eric Hunter | 8 | 229 | C | Prince George |
| Matthew Ford | 8 | 256 | RW | Sioux Falls |
| Marko Anttila | 9 | 260 | RW | Lempala |

2003 IN: NASHVILLE

| NAME | RD. | PK. | POS | AMATEUR TEAM |
|------------------|-----|-----|-----|---------------|
| Brent Seabrook | 1 | 14 | D | Lethbridge |
| Corey Crawford | 2 | 52 | G | Moncton |
| Michal Barinka | 2 | 59 | D | Budejovice |
| Lasse Kukkonen | 5 | 151 | D | Karpat |
| Alexei Ivanov | 5 | 156 | C | Yaroslavl Jr. |
| Johan Andersson | 6 | 181 | C | Troja |
| Mike Brodeur | 7 | 211 | G | Camrose |
| Dustin Byfuglien | 8 | 245 | D | Prince George |
| Michael Genzly | 9 | 275 | D | Chicago |
| Chris Porter | 9 | 282 | C | Lincoln |

2002 IN: TORONTO

| NAME | RD. | PK. | POS | AMATEUR TEAM |
|----------------------|-----|-----|-----|----------------|
| Anton Babchuk | 1 | 21 | D | Elektrostal |
| Duncan Keith | 2 | 54 | D | Michigan State |
| Alexander Kojevnikov | 3 | 93 | LW | Krylja Jr. |
| Matt Ellison | 4 | 128 | RW | Cowichan |
| James Wisniewski | 5 | 156 | D | Plymouth |
| Kevin Kante | 6 | 188 | D | Jokerit Jr. |
| Tyson Kellerman | 7 | 219 | G | North Bay |
| Jason Kostadine | 8 | 251 | RW | Hull |
| Adam Burish | 9 | 282 | RW | Green Bay |

2001 IN: MIAMI

| NAME | RD. | PK. | POS | AMATEUR TEAM |
|--------------------|-----|-----|------|---------------|
| Tuomo Ruutu | 1 | 9 | C/LW | Jokerit |
| Adam Munro | 1 | 29 | G | Erie |
| Matt Keith | 2 | 59 | RW | Spokane |
| Craig Anderson | 3 | 73 | G | Guelph |
| Brent MacLellan | 4 | 104 | D | Rimouski |
| Vladimir Gusev | 4 | 115 | D | Khabarovsk |
| Aleksey Zotkin | 4 | 119 | LW | Magnitogorsk |
| Tommi Jaminki | 5 | 142 | LW | Blues Jr. |
| Alexander Golovin | 6 | 174 | LW | Omsk Jr. |
| Petr Puncoschar | 6 | 186 | D | Karlovy Vary |
| Teemu Jaaskelainen | 7 | 205 | D | Ilves Jr. |
| Oleg Minakov | 7 | 216 | RW | Elektrostal |
| Jeff Miles | 9 | 268 | C | U. of Vermont |

ALL-TIME DRAFT SELECTIONS

2000 IN: CALGARY

| NAME | RD. | PK. | POS | AMATEUR TEAM |
|--------------------|-----|-----|-----|------------------|
| Mikhail Yakubov | 1 | 10 | C | Lada Togliatti 2 |
| Pavel Vorobiev | 1 | 11 | RW | Yaroslavl |
| Jonas Nordqvist | 2 | 49 | C | Leksand |
| Igor Radulov | 3 | 74 | LW | Yaroslavl 2 |
| Scott Balan | 4 | 106 | D | Regina |
| Olli Malmivaara | 4 | 117 | D | Jokerit |
| Alexandre Barkunov | 5 | 151 | D | Yaroslavl 2 |
| Michael Ayers | 6 | 177 | G | Dubuque |
| Joey Martin | 6 | 193 | D | Omaha |
| Cliff Loya | 7 | 207 | D | U. of Maine |
| Vladislav Luchkin | 7 | 225 | C | Cherepovets 2 |
| Adam Berkhoff | 8 | 240 | G | Twin Cities |
| Peter Flache | 9 | 262 | C | Guelph |
| Reto Von Arx | 9 | 271 | F | Davos |
| Arne Ramholt | 9 | 291 | D | Kloten |

1999 IN: BOSTON


| NAME | RD. | PK. | POS | AMATEUR TEAM |
|--------------------|-----|-----|-----|----------------|
| Steve McCarthy | 1 | 23 | D | Kootenay |
| Dimitri Levinski | 2 | 46 | RW | Cherepovets |
| Stephan Mokhov | 2 | 63 | D | Cherepovets |
| Michael Jacobsen | 5 | 134 | D | Belleville |
| Michael Leighton | 6 | 165 | G | Windsor |
| Mattias Wennerberg | 7 | 194 | C | MoDo (Jr.) |
| Yorick Treille | 7 | 195 | RW | U. Mass-Lowell |
| Andrew Carver | 8 | 223 | D | Hull |

1998 IN: BUFFALO


| NAME | RD. | PK. | POS | AMATEUR TEAM |
|--------------------|-----|-----|------|-----------------|
| Mark Bell | 1 | 8 | C/LW | Ottawa |
| Mattias Trattning | 4 | 94 | C | Univ. of Maine |
| Kent Huskins | 6 | 156 | D | Clarkson Univ. |
| Jari Vuohkola | 6 | 158 | C | Karpat |
| Jonathan Pelletier | 6 | 166 | G | Drummondville |
| Tyler Arnason | 7 | 183 | C | Fargo-Moorehead |
| Sean Griffin | 8 | 210 | D | Kingston |
| Alexandre Couture | 9 | 238 | LW | Sherbrooke |
| Andrei Yershov | 9 | 240 | D | Khimik |

1997 IN: PITTSBURGH


| NAME | RD. | PK. | POS | AMATEUR TEAM |
|------------------|-----|-----|-----|------------------|
| Daniel Cleary | 1 | 13 | LW | Belleville |
| Ty Jones | 1 | 16 | RW | Spokane |
| Jeremy Reich | 2 | 39 | C | Seattle |
| Mike Souza | 3 | 67 | LW | New Hampshire |
| Ben Simon | 5 | 110 | C | Notre Dame |
| Peter Gardiner | 5 | 120 | RW | R.P.I. |
| Kyle Calder | 5 | 130 | C | Regina |
| Heath Gordon | 6 | 147 | LW | Green Bay |
| Jerad Smith | 7 | 174 | D | Portland |
| Sergei Shikhanov | 8 | 204 | RW | Lada Togliatti |
| Chris Feil | 9 | 230 | D | Ohio State Univ. |



**TYLER
ARNASON**




**MARK
BELL**



**KYLE
CALDER**

ALL-TIME DRAFT SELECTIONS

JEAN-YVES LEROUX



1996 IN: ST. LOUIS

| NAME | RD. | PK. | POS | AMATEUR TEAM |
|----------------|-----|-----|-----|---------------|
| Remi Royer | 2 | 31 | D | St. Hyacinthe |
| Jeff Paul | 2 | 42 | D | Niagara Falls |
| Geoff Peters | 2 | 46 | C | Niagara Falls |
| Andy Johnson | 5 | 130 | D | Peterborough |
| Mike Vellinga | 7 | 184 | D | Guelph |
| Chris Twerdun | 8 | 210 | D | Moose Jaw |
| Andrei Kozyrev | 9 | 236 | D | Cherepovets |


1995 IN: EDMONTON

| NAME | RD. | PK. | POS | AMATEUR TEAM |
|--------------------|-----|-----|-----|------------------|
| Dmitri Nabokov | 1 | 19 | C | Krylja Sovetov |
| Christian Laflamme | 2 | 45 | D | Beauport |
| Kevin McKay | 3 | 71 | D | Moose Jaw |
| Chris Van Dyk | 4 | 82 | D | Windsor |
| Pavel Kriz | 4 | 97 | D | Tri-City |
| Marc Magliarditi | 6 | 146 | G | Des Moines Jr. A |
| Marty Wilford | 6 | 149 | D | Oshawa |
| Steve Tardif | 7 | 175 | C | Drummondville |
| Casey Hankinson | 8 | 201 | LW | U. of Minnesota |
| Mike Pittman | 9 | 227 | C | Guelph |

1994 IN: HARTFORD

| NAME | RD. | PK. | POS | AMATEUR TEAM |
|------------------|-----|-----|-----|-------------------|
| Ethan Moreau | 1 | 14 | LW | Niagara Falls |
| Jean-Yves Leroux | 2 | 40 | LW | Beauport |
| Steve McLaren | 4 | 85 | D | North Bay |
| Marc Dupuis | 5 | 118 | D | Belleville |
| Jim Ensom | 6 | 144 | C | North Bay |
| Tyler Prososky | 7 | 170 | C | Tacoma |
| Mike Josephson | 8 | 196 | LW | Kamloops |
| Lubomir Jandera | 9 | 222 | D | Chemopetrol Liv. |
| Lars Weibel | 10 | 248 | G | Lugano |
| Rob Mara | 11 | 263 | RW | Belmont Hill H.S. |


ETHAN MOREAU



1993 IN: QUEBEC CITY

| NAME | RD. | PK. | POS | AMATEUR TEAM |
|-----------------|-----|-----|-----|----------------|
| Eric Lecompte | 1 | 24 | LW | Hull |
| Eric Manlow | 2 | 50 | C | Kitchener |
| Bogdan Savenko | 3 | 54 | RW | Niagra Falls |
| Ryan Huska | 3 | 76 | LW | Kamloops |
| Eric Daze | 4 | 90 | LW | Beauport |
| Patrick Pysz | 4 | 102 | C | Augsburg |
| Jonni Vauhkonen | 5 | 128 | LW | Reipas Lahti |
| Tom White | 7 | 180 | C | Westminster |
| Sergei Petrov | 8 | 206 | LW | Cloquet H.S. |
| Mike Rusk | 9 | 232 | D | Guelph |
| Mike McGhan | 10 | 258 | LW | Prince Albert |
| Tom Noble | 11 | 284 | G | Cath. Memorial |

ERIC DAZE



ALL-TIME DRAFT SELECTIONS

1992 IN: MONTREAL

| NAME | RD. | PK. | POS | AMATEUR TEAM |
|--------------------|-----|-----|-----|----------------|
| Sergei Krivokrasov | 1 | 12 | RW | CSKA Moscow |
| Jeff Shantz | 2 | 36 | C | Regina |
| Sergei Klimovich | 2 | 41 | C | Dynamo Moscow |
| Andy MacIntyre | 4 | 89 | LW | Saskatoon |
| Tim Hogan | 5 | 113 | D | U. of Michigan |
| Gerry Skrypec | 6 | 137 | D | Ottawa |
| Mike Prokopec | 7 | 161 | RW | Cornwall |
| Layne Roland | 8 | 185 | RW | Portland |
| David Hymovitz | 9 | 209 | LW | Thayer Academy |
| Richard Raymond | 10 | 233 | D | Cornwall |

1991 IN: BUFFALO


| NAME | RD. | PK. | POS | AMATEUR TEAM |
|-------------------|-----|-----|-----|--------------------|
| Dean McAmmond | 1 | 22 | C | Prince Albert |
| Michael Pomichter | 2 | 39 | C | Springfield Jr. B |
| Jamie Matthews | 2 | 44 | C | Sudbury |
| Bobby House | 3 | 66 | RW | Brandon |
| Igor Kravchuk | 4 | 71 | D | CSKA Moscow |
| Zac Boyer | 4 | 88 | RW | Kamloops |
| Maco Balkovec | 5 | 110 | D | Merritt T-II Jr. A |
| Kevin St. Jacques | 6 | 112 | LW | Lethbridge |
| Jacques Auger | 6 | 132 | D | U. of Wisconsin |
| Scott Kirtin | 7 | 154 | RW | Powell River T-II |
| Roch Belley | 8 | 176 | G | Niagara Falls |
| Scott Mac Donald | 9 | 198 | D | Choate H.S. |
| Alex Andrievski | 10 | 220 | RW | Dynamo Moscow |
| Mike Larkin | 11 | 242 | D | Rice Memorial |
| Scott Dean | 12 | 264 | D | Lake Forest H.S. |

1990 IN: VANCOUVER


| NAME | RD. | PK. | POS | AMATEUR TEAM |
|----------------|-----|-----|-----|----------------|
| Karl Dykhuis | 1 | 16 | D | Hull |
| Ivan Droppa | 2 | 37 | D | L. Mikulas |
| Chris Tucker | 4 | 79 | C | Jefferson |
| Brett Stickney | 6 | 121 | C | St. Paul's |
| Derek Edgerly | 6 | 124 | C | Stoneham |
| Hugo Belanger | 8 | 163 | LW | Clarkson Univ. |
| Owen Lessard | 9 | 184 | LW | Owen Sound |
| Erik Peterson | 10 | 205 | C | Brockton |
| Steve Dubinsky | 11 | 226 | C | Clarkson Univ. |
| Dino Grossi | 12 | 247 | RW | Northeastern |

1989 IN: BLOOMINGTON

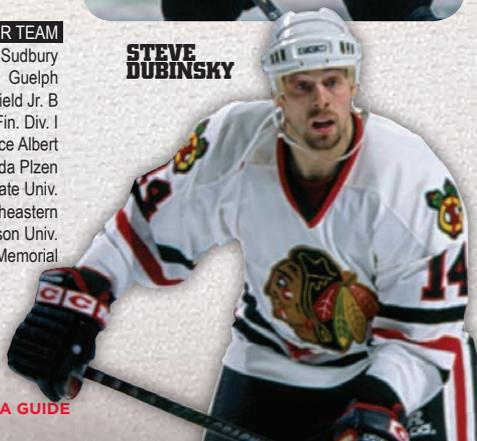
| NAME | RD. | PK. | POS | AMATEUR TEAM |
|-------------------|-----|-----|-----|-------------------|
| Adam Bennett | 1 | 6 | D | Sudbury |
| Michael Speer | 2 | 27 | D | Guelph |
| Bob Kellogg | 3 | 48 | D | Springfield Jr. B |
| Tommi Pullola | 6 | 111 | C | Sport Fin. Div. I |
| Tracy Egeland | 7 | 132 | LW | Prince Albert |
| Milan Tichy | 8 | 153 | D | Skoda Plzen |
| Jason Greyerbiehl | 9 | 174 | LW | Colgate Univ. |
| Matt Saunders | 10 | 195 | LW | Northeastern |
| Mike Kozak | 11 | 216 | RW | Clarkson Univ. |
| Michael Doneghey | 12 | 237 | G | Cath. Memorial |



JEFF SHANTZ




SERGEI KRIVOKRASOV




STEVE DUBINSKY


ALL-TIME DRAFT SELECTIONS



JEREMY ROENICK



DAVE MANSON



CAM RUSSELL

1988 IN: MONTREAL

| NAME | RD. | PK. | POS | AMATEUR TEAM |
|------------------|-----|-----|-----|-----------------|
| Jeremy Roenick | 1 | 8 | C | Thayer Academy |
| Trevor Dam | 3 | 50 | RW | London |
| Stefan Elvenas | 4 | 71 | RW | Rogle (Sweden) |
| Joe Cleary | 5 | 92 | D | Stratford Jr. B |
| Justin Lafayette | 6 | 113 | LW | Ferris State |
| Craig Woodcroft | 7 | 134 | LW | Colgate Univ. |
| Jon Pojar | 8 | 155 | LW | Roseville |
| Mathew Hentges | 9 | 176 | D | Edina H.S. |
| Daniel Maurice | 10 | 197 | C | Chicoutimi |
| Dirk Tenzer | 11 | 218 | D | St. Paul's |
| Andreas Lupzig | 12 | 239 | C | Landshut (Ger.) |

1987 IN: DETROIT

| NAME | RD. | PK. | POS | AMATEUR TEAM |
|-----------------|-----|-----|-----|------------------|
| Jimmy Waite | 1 | 8 | G | Chicoutimi |
| Ryan McGill | 2 | 29 | D | Swift Current |
| Cam Russell | 3 | 50 | D | Hull |
| Mike Dagenais | 3 | 60 | D | Peterborough |
| Ulf Sandstrom | 5 | 92 | RW | MoDo (Sweden) |
| Mike Mc Cormick | 6 | 113 | D | Richmond T-II |
| Stephen Tepper | 7 | 134 | RW | Westboro H.S. |
| John Reilly | 8 | 155 | LW | Phillips Andover |
| Lance Werness | 9 | 176 | RW | Burnsville H.S. |
| Dale Marquette | 10 | 197 | LW | Brandon |
| Bill Lacouture | 11 | 218 | RW | Natick H.S. |
| Mike Lappin | 12 | 239 | C | Norwood H.S. |

1986 IN: MONTREAL

| NAME | RD. | PK. | POS | AMATEUR TEAM |
|------------------|-----|-----|-----|-----------------|
| Everett Sanipass | 1 | 14 | LW | Verdun |
| Mark Kurzawski | 2 | 35 | D | Windsor |
| Frantisek Kucera | 4 | 77 | D | Sparta Praha |
| Lonnie Loach | 5 | 98 | LW | Guelph |
| Mario Doyon | 6 | 119 | D | Drummondville |
| Mike Hudson | 7 | 140 | LW | Sudbury |
| Marty Nanne | 8 | 161 | RW | U. of Minnesota |
| Geoff Benic | 9 | 182 | LW | Windsor |
| Glen Lowes | 10 | 203 | LW | Toronto Marlies |
| Chris Thayer | 11 | 224 | C | Kent School |
| Sean Williams | 12 | 245 | C | Oshawa |

1985 IN: TORONTO

| NAME | RD. | PK. | POS | AMATEUR TEAM |
|------------------|-----|-----|-----|-----------------|
| Dave Manson | 1 | 11 | D | Prince Albert |
| Andy Helmuth | 3 | 53 | G | Ottawa |
| Dan Vincelette | 4 | 74 | LW | Drummondville |
| Rick Herbert | 5 | 87 | D | Portland |
| Brad Belland | 5 | 95 | C | Sudbury |
| Jonas Heed | 6 | 116 | D | Sodertalje |
| Victor Posa | 7 | 137 | LW | U. of Wisconsin |
| John Reid | 8 | 158 | G | Belleville |
| Richard LaPlante | 9 | 179 | C | U. of Vermont |
| Brad Hamilton | 10 | 200 | D | Aurora |
| Ian Pound | 11 | 221 | D | Kitchener |
| Rick Braccia | 12 | 242 | LW | Avon Old Farms |

ALL-TIME DRAFT SELECTIONS

1984 IN: MONTREAL

| NAME | RD. | PK. | POS | AMATEUR TEAM |
|-----------------|-----|-----|-----|-------------------|
| Ed Olczyk | 1 | 3 | RW | Team USA |
| Trent Yawney | 3 | 45 | D | Saskatoon |
| Tom Eriksson | 4 | 66 | LW | MoDo AIK (Swe.) |
| Timo Lehtonen | 5 | 90 | G | Jokerit (Finland) |
| Darin Sceviour | 5 | 101 | RW | Lethbridge |
| Chris Clifford | 6 | 111 | G | Kingston |
| Mike Stapleton | 7 | 132 | C | Cornwall |
| Glenn Greenough | 8 | 153 | RW | Sudbury |
| Ralph Di Fiore | 9 | 174 | D | Shawinigan |
| Joakim Persson | 10 | 194 | LW | Gavle (Sweden) |
| Bill Brown | 11 | 215 | C | Simley H.S. |
| David Mackey | 11 | 224 | LW | Victoria |
| Dan Williams | 12 | 235 | D | Chicago Jets |

1983 IN: MONTREAL

| NAME | RD. | PK. | POS | AMATEUR TEAM |
|----------------|-----|-----|-----|---------------------|
| Bruce Cassidy | 1 | 18 | D | Ottawa |
| Wayne Presley | 2 | 39 | RW | Kitchener |
| Marc Bergevin | 3 | 59 | D | Chicoutimi |
| Tarek Howard | 4 | 79 | D | Olds Grizzlies T-II |
| Kevin Robinson | 5 | 99 | LW | Toronto |
| Jari Torkki | 6 | 115 | LW | Lukko (Finland) |
| Mark LaVarre | 6 | 119 | RW | Stratford Jr. B |
| Scot Birnie | 7 | 139 | RW | Cornwall |
| Kent Paynter | 8 | 159 | D | Kitchener |
| Brian Noonan | 9 | 179 | C | Arch. William |
| Dominik Hasek | 10 | 199 | G | Pardubice (Cze.) |
| Steve Pepin | 11 | 219 | C | St. Jean |

1982 IN: MONTREAL

| NAME | RD. | PK. | POS | AMATEUR TEAM |
|----------------|-----|-----|-----|----------------|
| Ken Yaremchuk | 1 | 7 | C | Portland |
| Rene Badeau | 2 | 28 | D | Quebec |
| Tom McMurphy | 3 | 49 | RW | Brandon |
| Bill Watson | 4 | 70 | RW | Prince Albert |
| Brad Beck | 5 | 91 | D | Penticton |
| Mark Hatcher | 6 | 112 | D | Niagara Falls |
| Jay Ness | 7 | 133 | C | Roseau H.S. |
| Jeff Smith | 8 | 154 | LW | London |
| Phil Patterson | 9 | 175 | RW | Ottawa |
| Jim Camazzola | 10 | 196 | LW | Penticton |
| Mike James | 11 | 217 | D | Ottawa |
| Bob Andrea | 12 | 238 | D | Dartmouth T-II |


1981 IN: MONTREAL

| NAME | RD. | PK. | POS | AMATEUR TEAM |
|------------------|-----|-----|-----|-------------------|
| Tony Tanti | 1 | 12 | RW | Oshawa |
| Kevin Griffin | 2 | 25 | LW | Portland |
| Darrel Anholt | 3 | 54 | D | Calgary Canucks |
| Perry Pelensky | 4 | 75 | RW | Portland |
| Doug Chessel | 5 | 96 | G | London |
| Bill Schafhauser | 6 | 117 | D | U. of N. Michigan |
| Marc Centrone | 7 | 138 | RW | Lethbridge |
| Johan Mellstrom | 8 | 159 | RW | Falu Div. II |
| John Bennis | 9 | 180 | RW | Billings Jrs. |
| Sylvain Roy | 10 | 201 | D | Hull |


MARC BERGEVIN



EDDIE OLCZYK



BRIAN NOONAN



ALL-TIME DRAFT SELECTIONS




STEVE LARMER

1980 IN: MONTREAL

| NAME | RD. | PK. | POS | AMATEUR TEAM |
|---------------|-----|-----|-----|-----------------|
| Denis Savard | 1 | 3 | C | Montreal Jrs. |
| Jerome Dupont | 1 | 15 | D | Toronto |
| Steve Ludzik | 2 | 28 | C | Niagara Falls |
| Ken Solheim | 2 | 30 | LW | Medicine Hat |
| Len Dawes | 2 | 36 | D | Victoria |
| Troy Murray | 3 | 57 | C | St. Albert |
| Marcel Frere | 3 | 58 | LW | Billings Jrs. |
| Carey Wilson | 4 | 67 | C | Dartmouth Coll. |
| Brian Shaw | 4 | 78 | RW | Portland |
| Kevin Ginnell | 5 | 99 | LW | Medicine Hat |
| Steve Larmer | 6 | 120 | RW | Niagara Falls |
| Sean Simpson | 7 | 141 | C | Ottawa 67's |
| Jim Ralph | 8 | 162 | G | Ottawa 67's |
| Don Dietrich | 9 | 183 | D | Brandon |
| Dan Frawley | 10 | 204 | RW | Sudbury |

1979 IN: MONTREAL

| NAME | RD. | PK. | POS | AMATEUR TEAM |
|----------------|-----|-----|-----|--------------|
| Keith Brown | 1 | 7 | D | Portland |
| Tim Trimper | 2 | 28 | LW | Peterborough |
| Bill Gardner | 3 | 49 | C | Peterborough |
| Louis Begin | 4 | 70 | LW | Sherbrooke |
| Lowell Loveday | 5 | 91 | D | Kingston |
| Doug Crossman | 6 | 112 | D | Ottawa 67's |




DENIS SAVARD

1978 IN: MONTREAL

| NAME | RD. | PK. | POS | AMATEUR TEAM |
|---------------|-----|-----|-----|-----------------|
| Tim Higgins | 1 | 10 | RW | Ottawa 67's |
| Doug Lecuyer | 2 | 29 | LW | Portland |
| Rick Paterson | 3 | 46 | C | Cornwall |
| Brian Young | 4 | 63 | D | New Westminster |
| Mark Murphy | 5 | 79 | LW | Toronto |
| Dave Feamster | 6 | 96 | D | Colorado Coll. |
| Dave Mancuso | 7 | 113 | D | Windsor |
| Sandy Ross | 8 | 130 | D | Colgate Univ. |
| Mark Locken | 9 | 147 | G | Niagara Falls |
| Glen Van | 10 | 164 | D | Colorado Coll. |
| Darryl Sutter | 10 | 179 | LW | Lethbridge |

1977 IN: MONTREAL

| NAME | RD. | PK. | POS | AMATEUR TEAM |
|-----------------|-----|-----|-----|--------------|
| Doug Wilson | 1 | 6 | D | Ottawa 67's |
| Jean Savard | 2 | 19 | C | Quebec |
| Randy Ireland | 4 | 60 | G | Portland |
| Gary Platt | 5 | 78 | D | Sorel |
| Jack O'Callahan | 6 | 94 | D | Boston Univ. |
| Floyd Lahache | 7 | 114 | D | Sherbrooke |
| Jeff Geiger | 8 | 129 | D | Ottawa 67's |
| Stephen Ough | 9 | 144 | D | Laval |



TROY MURRAY

1976 IN: MONTREAL

| NAME | RD. | PK. | POS | AMATEUR TEAM |
|----------------|-----|-----|-----|------------------|
| Real Cloutier | 1 | 9 | RW | Quebec |
| Jeff McDill | 2 | 27 | RW | Victoria |
| Tomas Gradin | 3 | 45 | C | Sweden (Modo) |
| Dave DeBol | 4 | 63 | C | U. of Michigan |
| Terry McDonald | 5 | 81 | C | Edmonton |
| John Peterson | 6 | 99 | G | U. of Notre Dame |
| John Rothstein | 7 | 115 | RW | U. of Minnesota |

ALL-TIME DRAFT SELECTIONS

1975 IN: MONTREAL

| NAME | RD. | PK. | POS | AMATEUR TEAM |
|--------------------|-----|-----|-----|-----------------|
| Greg Vaydik | 1 | 7 | C | Medicine Hat |
| Daniel Arndt | 2 | 25 | LW | Saskatoon |
| Mike O'Connell | 3 | 43 | D | Kingston |
| Pierre-Yves Giroux | 4 | 61 | C | Hull |
| Bob Hoffmeyer | 5 | 79 | D | Saskatoon |
| Tom Ulseth | 6 | 97 | RW | U. of Wisconsin |
| Ted Bulley | 7 | 115 | LW | Hull |
| Paul Jensen | 8 | 133 | D | Michigan Tech |

1974 IN: MONTREAL




| NAME | RD. | PK. | POS | AMATEUR TEAM |
|-----------------|-----|-----|-----|------------------|
| Grant Mulvey | 1 | 16 | RW | Calgary |
| Alain Daigle | 2 | 34 | RW | Trois-Rivieres |
| Bob Murray | 3 | 52 | D | Cornwall |
| Terry Ruskowski | 4 | 70 | C | Swift Current |
| Dave Logan | 5 | 88 | D | Laval |
| Bob Volpe | 6 | 106 | G | Sudbury |
| Ed Mio | 7 | 124 | G | Colorado Coll. |
| Mike St. Cyr | 8 | 141 | D | Kitchener |
| Stephen Colp | 9 | 158 | C | Michigan State |
| Rick Fraser | 10 | 173 | D | Oshawa |
| Jean Bernier | 11 | 188 | D | Shawinigan Falls |
| Dwane Byers | 12 | 200 | RW | Sherbrooke |
| Glen Ing | 12 | 210 | RW | Victoria |

1973 IN: MONTREAL


| NAME | RD. | PK. | POS | AMATEUR TEAM |
|---------------|-----|-----|-----|------------------|
| Darcy Rota | 1 | 13 | LW | Edmonton |
| Reg Thomas | 2 | 29 | C | London |
| Randy Holt | 3 | 45 | D | Sudbury |
| Dave Elliott | 4 | 61 | LW | Winnipeg |
| Dan Hinton | 5 | 77 | LW | Sault Ste. Marie |
| Gary Doerksen | 6 | 93 | RW | Winnipeg |
| Wayne Dye | 7 | 109 | D | New Westminster |
| Jim Koleff | 8 | 125 | C | Hamilton |
| Jack Johnson | 9 | 140 | LW | U. of Wisconsin |
| Steve Alley | 9 | 141 | D | U. of Wisconsin |
| Rick Clubbe | 10 | 156 | RW | U. of N. Dakota |
| Gene Strate | 11 | 165 | C | Edmonton |

1972 IN: MONTREAL

| NAME | RD. | PK. | POS | AMATEUR TEAM |
|-----------------|-----|-----|-----|-----------------|
| Phil Russell | 1 | 13 | D | Edmonton |
| Brian Ogilvie | 2 | 29 | C | Edmonton |
| Mike Veisor | 3 | 45 | G | Peterborough |
| Tom Peluso | 4 | 61 | C | Univ. of Denver |
| Rejean Giroux | 5 | 77 | RW | Quebec |
| Rob Palmer | 6 | 93 | C | Univ. of Denver |
| Terry Smith | 7 | 107 | C | Edmonton |
| Billy Reay, Jr. | 8 | 125 | RW | U. of Wisconsin |
| Gary Donaldson | 9 | 141 | C | Victoria |



ALL-TIME DRAFT SELECTIONS



**J.P.
BORDELEAU**

1971 IN: MONTREAL


| NAME | RD. | PK. | POS | AMATEUR TEAM |
|--------------|-----|-----|-----|-----------------|
| Dan Spring | 1 | 12 | C | Edmonton |
| Dave Kryskow | 2 | 26 | LW | Edmonton |
| Bob Peppler | 3 | 40 | LW | St. Catharines |
| Clyde Simon | 4 | 54 | RW | St. Catharines |
| Dean Blais | 5 | 68 | D | U. of Minnesota |
| Jim Johnson | 6 | 82 | LW | U. of Wisconsin |

1970 IN: MONTREAL

| NAME | RD. | PK. | POS | AMATEUR TEAM |
|-------------------|-----|-----|-----|-----------------|
| Dan Maloney | 1 | 14 | LW | London |
| Mike Archambeault | 2 | 28 | LW | Drummondville |
| Len Frig | 3 | 42 | D | Calgary |
| Walt Ledingham | 4 | 56 | LW | U. of Minnesota |
| Gilles Meloche | 5 | 70 | G | Verdun |

1969 IN: MONTREAL

| NAME | RD. | PK. | POS | AMATEUR TEAM |
|------------------|-----|-----|-----|-----------------|
| J.P. Bordeleau | 1 | 13 | RW | Montreal Jrs. |
| Larry Romanchych | 2 | 24 | C | Flin Flon |
| Milt Black | 3 | 36 | RW | Winnipeg |
| Darryl Maggs | 4 | 48 | D | Calgary |
| Mike Baumgartner | 5 | 60 | D | U. of N. Dakota |
| Dave Hudson | 6 | 72 | C | U. of N. Dakota |



**DAN
MALONEY**

1968 IN: MONTREAL

| NAME | RD. | PK. | POS | AMATEUR TEAM |
|------------|-----|-----|-----|-----------------|
| John Marks | 1 | 9 | D | U. of N. Dakota |

1967 IN: MONTREAL

| NAME | RD. | PK. | POS | AMATEUR TEAM |
|-------------|-----|-----|-----|------------------|
| Bob Tombari | 1 | 7 | — | Sault Ste. Marie |

1966 IN: MONTREAL

| NAME | RD. | PK. | POS | AMATEUR TEAM |
|---------------|-----|-----|-----|----------------|
| Terry Caffery | 1 | 3 | C | Toronto |
| Ron Dussiaume | 2 | 9 | — | Oshawa |
| Larry Gibbons | 3 | 15 | — | Markham, Jr. B |
| Brian Morenz | 4 | 21 | — | Oshawa |

1965 IN: MONTREAL


| NAME | RD. | PK. | POS | AMATEUR TEAM |
|-----------------|-----|-----|-----|-------------------|
| Andrew Culligan | 1 | 2 | — | Tor. St. Michaels |
| Brian McKenney | 2 | 7 | — | Smiths Falls Jrs. |

1964 IN: MONTREAL

| NAME | RD. | PK. | POS | AMATEUR TEAM |
|----------------|-----|-----|-----|-------------------|
| Richard Bayes | 1 | 4 | — | Dixie Midgets |
| Jan Popeil | 2 | 10 | — | Georgetown Mid. |
| Carl Hadfield | 3 | 16 | — | Dixie Jr. "B" |
| Maurice L'Abbe | 4 | 22 | RW | Comite des Jeunes |

1963 IN: MONTREAL

| NAME | RD. | PK. | POS | AMATEUR TEAM |
|----------------|-----|-----|-----|-----------------|
| Art Hampson | 1 | 5 | — | Trenton Midgets |
| Wayne Davidson | 2 | 11 | — | Georgetown Mid. |
| Bill Carson | 3 | 16 | — | Brampton Midg. |



**JOHN
MARKS**



2009-10 ROSTER

PLAYERS

FORWARDS

| NO. | NAME | SH | HT | WT | BIRTHPLACE | DOB | (AGE) | 08-09 CLUB | REG-SEASON | | | | | PLAYOFFS | | | | |
|-----|-------------------|----|-------|-----|-------------------|----------|-------|-------------------|------------|----|----|-----|-----|----------|---|---|-----|-----|
| | | | | | | | | | GP | G | A | PTS | PIM | GP | G | A | PTS | PIM |
| 10 | SHARP, Patrick | R | 6'01" | 200 | Thunder, Bay, ONT | 12/27/81 | (27) | CHICAGO | 61 | 26 | 18 | 44 | 41 | 17 | 7 | 4 | 11 | 6 |
| 11 | MADDEN, John | R | 5'11" | 190 | Barrie, ONT | 5/4/73 | (36) | NEW JERSEY | 76 | 7 | 16 | 23 | 26 | 7 | 0 | 1 | 1 | 4 |
| 12 | BEACH, Kyle | R | 6'03" | 203 | Kelowna, BC | 1/13/90 | (19) | Rockford (AHL) | 2 | 0 | 0 | 0 | 15 | 1 | 0 | 0 | 0 | 0 |
| | | | | | | | | Everett (WHL) | 30 | 9 | 21 | 30 | 106 | - | - | - | - | - |
| 16 | LADD, Andrew | L | 6'02" | 216 | Maple Ridge, BC | 12/12/85 | (23) | Lehighridge (WHL) | 24 | 15 | 18 | 33 | 59 | 10 | 1 | 2 | 31 | - |
| 19 | TOEWS, Jonathan | L | 6'01" | 195 | Winnipeg, MAN | 4/29/88 | (21) | CHICAGO | 82 | 15 | 34 | 49 | 28 | 17 | 3 | 1 | 4 | 12 |
| 20 | SKILLE, Jack | R | 6'01" | 205 | Madison, WI | 5/19/87 | (22) | CHICAGO | 82 | 34 | 35 | 69 | 51 | 17 | 7 | 6 | 13 | 26 |
| 22 | BROUWER, Troy | R | 6'03 | 215 | Vancouver, BC | 8/17/85 | (24) | Rockford (AHL) | 8 | 1 | 0 | 1 | 5 | - | - | - | - | - |
| 27 | CULLEN, Mark | L | 5'11" | 190 | Virginia, MN | 10/28/78 | (30) | CHICAGO | 69 | 10 | 16 | 26 | 50 | 17 | 0 | 2 | 2 | 12 |
| 28 | DOWELL, Jacob | L | 6'00" | 202 | Eau Claire, WI | 3/4/85 | (24) | Rockford (AHL) | 5 | 2 | 6 | 8 | 20 | - | - | - | - | - |
| 29 | BICKELL, Brian | R | 6'04" | 223 | Orono, ONT | 3/9/86 | (23) | CHICAGO | 1 | 0 | 0 | 0 | 2 | - | - | - | - | - |
| 32 | VERSTEEG, Kris | R | 5'10" | 179 | Lethbridge, ALB | 5/13/86 | (23) | Rockford (AHL) | 75 | 6 | 14 | 20 | 128 | 4 | 0 | 0 | 0 | 0 |
| 33 | BYFUGLIEN, Dustin | R | 6'03" | 246 | Minneapolis, MN | 3/27/85 | (24) | CHICAGO | 42 | 6 | 8 | 14 | 60 | 4 | 0 | 2 | 2 | 4 |
| 34 | BOIS, Darryl | R | 6'00" | 200 | Thunder Bay, ONT | 6/1/83 | (26) | CHICAGO | 78 | 22 | 31 | 53 | 55 | 17 | 4 | 8 | 12 | 22 |
| 36 | BOLLAND, Dave | R | 6'00" | 176 | Mimico, ONT | 6/5/86 | (23) | Binghamton (AHL) | 77 | 15 | 16 | 31 | 81 | 17 | 3 | 6 | 9 | 26 |
| 37 | BURISH, Adam | R | 6'00" | 190 | Madison, WI | 1/6/86 | (26) | CHICAGO | 66 | 12 | 12 | 24 | 149 | - | - | - | - | - |
| 40 | BERTRAM, Dan | R | 5'11" | 175 | Calgary, ALB | 1/14/87 | (22) | CHICAGO | 66 | 19 | 28 | 47 | 52 | 17 | 4 | 8 | 12 | 24 |
| 41 | DAVIS, Nathan | L | 6'01" | 190 | Rock River, OH | 5/23/86 | (23) | Rockford (AHL) | 81 | 19 | 28 | 47 | 52 | 17 | 4 | 8 | 12 | 24 |
| 46 | FRASER, Colin | L | 6'01" | 190 | Sitcomou, BC | 1/28/85 | (24) | CHICAGO | 66 | 6 | 3 | 9 | 93 | 17 | 3 | 2 | 5 | 30 |
| 47 | BROPHY, Evan | L | 6'01" | 205 | Toronto, ONT | 12/3/86 | (23) | CHICAGO | 56 | 4 | 6 | 10 | 63 | 3 | 0 | 0 | 0 | 0 |
| 53 | HOBSON, Adam | L | 6'00" | 206 | Mission, BC | 1/9/87 | (22) | Rockford (AHL) | 5 | 1 | 3 | 4 | 4 | - | - | - | - | - |
| | | | | | | | | Fresno (ECHL) | 49 | 5 | 7 | 12 | 16 | - | - | - | - | - |
| 55 | EAGER, Ben | L | 6'02" | 227 | Ottawa, ONT | 1/22/84 | (25) | CHICAGO | 5 | 1 | 3 | 4 | 4 | - | - | - | - | - |
| 58 | FROSE, Byron | R | 5'11" | 191 | Winkler, MAN | 3/12/91 | (18) | CHICAGO | 6 | 2 | 3 | 5 | 7 | - | - | - | - | - |
| 59 | KLINKHAMMER, Rob | L | 6'03" | 209 | Lethbridge, ALB | 8/1/286 | (23) | CHICAGO | 75 | 11 | 4 | 15 | 161 | 17 | 1 | 1 | 2 | 61 |
| 61 | TANGUAY, Maxime | L | 5'11" | 180 | Lac Etchemin, QUE | 11/16/88 | (20) | Rockford (AHL) | 72 | 19 | 38 | 57 | 30 | 5 | 0 | 3 | 3 | 4 |
| 62 | MacARTHUR, Peter | L | 5'10" | 180 | Clifton Park, NY | 6/20/85 | (24) | Rockford (AHL) | 76 | 15 | 18 | 33 | 32 | 4 | 0 | 1 | 1 | 0 |
| | | | | | | | | Victoria (QMJHL) | 62 | 26 | 40 | 66 | 46 | - | - | - | - | - |
| | | | | | | | | Rockford (AHL) | 64 | 14 | 11 | 25 | 27 | 4 | 0 | 0 | 0 | 0 |
| | | | | | | | | Fresno (ECHL) | 3 | 2 | 2 | 4 | 2 | - | - | - | - | - |



2009-10 ROSTER

| NO. | NAME | SH | HT | WT | BIRTHPLACE | DOB | (AGE) | 08-09 CLUB | REG-SEASON | | | | | PLAYOFFS | | | | | |
|-----|------------------|----|-------|-----|----------------------|----------|-------|-----------------------------|------------|----|----|-----|-----|----------|---|---|-----|-----|---|
| | | | | | | | | | GP | G | A | PTS | PIM | GP | G | A | PTS | PIM | |
| 63 | EWING, Bryan | R | 5'10" | 180 | Wheeling, WV | 1/23/85 | (24) | Wilkes-Barre/Scranton (AHL) | 3 | 0 | 0 | 0 | 4 | - | - | - | - | - | - |
| 68 | GILBERT, David | L | 6'02" | 196 | Chateauguay, PQ | 2/9/91 | (18) | Wheeling (ECHL) | 67 | 43 | 91 | 56 | 7 | 3 | 5 | 8 | 12 | - | - |
| 78 | ALIU, Akim | R | 6'02" | 200 | Okene, Nigeria | 4/24/89 | (20) | Quebec (QMJHL) | 67 | 11 | 32 | 43 | 24 | - | - | - | - | - | - |
| | | | | | | | | Rockford (AHL) | 5 | 2 | 0 | 2 | 14 | 1 | 1 | 0 | 1 | 0 | 0 |
| | | | | | | | | Sudbury (OHL) | 29 | 10 | 16 | 26 | 61 | 6 | 2 | 1 | 3 | 14 | - |
| | | | | | | | | London (OHL) | 16 | 8 | 10 | 18 | 30 | - | - | - | - | - | - |
| 81 | HOSSA, Marian | L | 6'01" | 208 | Stara Lubovna, Slov. | 1/12/79 | (30) | DETROIT | 74 | 40 | 31 | 71 | 63 | 23 | 6 | 9 | 15 | 10 | - |
| 82 | KOPECKY, Tomas | L | 6'03" | 200 | Dubnica, Czech Rep. | 2/5/82 | (27) | DETROIT | 79 | 6 | 13 | 19 | 46 | 8 | 0 | 1 | 1 | 7 | - |
| 88 | KANE, Patrick | L | 5'09" | 160 | Buffalo, NY | 11/19/88 | (20) | CHICAGO | 80 | 25 | 45 | 70 | 42 | 16 | 9 | 5 | 14 | 12 | - |
| | AUGER, Chris | L | 5'10" | 177 | Belleville, ONT | 12/16/87 | (21) | UMass-Lowell (H-EAST) | 14 | 2 | 1 | 3 | 0 | - | - | - | - | - | - |
| | DELISLE, Dan | L | 6'4" | 222 | Minneapolis, MN | 9/24/90 | (18) | Toino Grace (HS-MIN) | 24 | 30 | 22 | 52 | 14 | - | - | - | - | - | - |
| | HROMAS, Karel | L | 6'2" | 189 | Brerun, CZE | 1/27/86 | (23) | Sparta Praha (CZECH) | 52 | 2 | 4 | 6 | 64 | 11 | 0 | 3 | 3 | 20 | - |
| | ISTOMIN, Denis | L | 6'0" | 196 | Chelyabinsk, RUS | 1/12/87 | (22) | Kapitan Stupino (RUS-2) | 20 | 2 | 11 | 13 | 4 | - | - | - | - | - | - |
| | KRUGER, Marcus | L | 5'11" | 172 | Stockholm, SWE | 5/27/90 | (19) | Djurgardens IF (SEL) | 15 | 2 | 2 | 4 | 2 | - | - | - | - | - | - |
| | LAGERSTROM, Tony | L | 6'1" | 189 | Stockholm, SWE | 6/19/88 | (21) | Mora IK (SWE-1) | 45 | 12 | 18 | 30 | 14 | - | - | - | - | - | - |
| | LEBLANC, Peter | L | 5'9" | 186 | Hamilton, ONT | 2/3/88 | (21) | New Hampshire (H-EAST) | 38 | 14 | 16 | 30 | 8 | - | - | - | - | - | - |
| | MAKAROV, Igor | R | 6'1" | 195 | Moscow, RUS | 9/19/87 | (21) | Cumberland (CJHL) | 58 | 22 | 38 | 60 | 78 | 6 | 2 | 6 | 8 | 6 | - |
| | PACAN, David | R | 6'3" | 187 | Ottawa, ONT | 3/31/91 | (18) | Streetsville (OJHL) | 18 | 21 | 28 | 49 | 24 | - | - | - | - | - | - |
| | PIRRI, Brandon | L | 6'0" | 160 | Toronto, ONT | 4/10/91 | (18) | Georgetown (OJHL) | 26 | 25 | 20 | 45 | 22 | - | - | - | - | - | - |
| | SINDEL, Jakub | R | 6'0" | 172 | Jihlava, CZE | 1/24/86 | (23) | Pizen HC (CZECH) | 22 | 4 | 4 | 8 | 12 | - | - | - | - | - | - |
| | SMITH, Ben | R | 5'11" | 205 | Winston-Salem, NC | 6/11/88 | (21) | Pelicans (FNL) | 23 | 7 | 8 | 15 | 12 | 8 | 2 | 2 | 4 | 8 | - |
| | SWEATT, Bill | L | 6'0" | 190 | Elburn, IL | 9/21/88 | (20) | Boston College (H-EAST) | 37 | 6 | 11 | 17 | 6 | - | - | - | - | - | - |
| | | | | | | | | Colorado College (WCHA) | 37 | 12 | 11 | 23 | 28 | - | - | - | - | - | - |

PLAYERS



DEFENSEMEN

| NO. | NAME | SH | HT | WT | BIRTHPLACE | DOB | (AGE) | CLUB | REG-SEASON | | | | | PLAYOFFS | | | | |
|-----|------------------------|----|-------|-----|---------------------|---------|-------|-----------------------------------|------------|----|----|-----|-----|----------|---|----|-----|-----|
| | | | | | | | | | GP | G | A | PTS | PIM | GP | G | A | PTS | PIM |
| 2 | KEITH, Duncan | L | 6'00" | 190 | Winnipeg, MAN | 7/16/83 | (26) | CHICAGO | 77 | 8 | 36 | 44 | 60 | 17 | 0 | 6 | 6 | 10 |
| 4 | HJALMARSSON, Niklas L. | R | 6'03" | 194 | Eksjo, Sweden | 6/6/87 | (22) | CHICAGO | 21 | 1 | 2 | 3 | 0 | 17 | 0 | 1 | 1 | 6 |
| 5 | SOPEL, Brent | R | 6'01" | 213 | Calgary, ALB | 1/7/77 | (32) | Rockford (AHL) | 52 | 2 | 16 | 18 | 53 | - | - | - | - | - |
| 6 | HENDRY, Jordan | L | 6'00" | 195 | Nokomis, SASK | 2/23/84 | (25) | CHICAGO | 23 | 1 | 2 | 8 | 4 | - | - | - | - | - |
| 7 | SEABROOK, Brent | R | 6'03" | 220 | Richmond, BC | 4/20/85 | (24) | Rockford (AHL) | 53 | 3 | 6 | 9 | 45 | 4 | 0 | 0 | 0 | 2 |
| 23 | JOHNSON, Aaron | L | 6'02" | 211 | Port Hawkesbury, NS | 4/30/83 | (26) | CHICAGO | 82 | 8 | 18 | 26 | 62 | 17 | 1 | 11 | 12 | 14 |
| 25 | BARKER, Cam | L | 6'03" | 222 | Winnipeg, MAN | 4/4/86 | (23) | Rockford (AHL) | 38 | 3 | 5 | 8 | 33 | - | - | - | - | - |
| 42 | LALONDE, Shawn | R | 6'01" | 175 | Ottawa, ONT | 3/10/90 | (19) | Belleville (OHL) | 68 | 6 | 34 | 40 | 65 | 17 | 3 | 6 | 9 | 2 |
| 43 | CARLSSON, Jonathan | R | 6'01" | 198 | Uppsala, SWE | 8/5/88 | (21) | Bynas IF Gavle (SEL) | 66 | 19 | 35 | 54 | 73 | 17 | 3 | 9 | 12 | 36 |
| 44 | PETIOT, Richard | L | 6'04" | 210 | Daystand, ALB | 8/20/82 | (27) | TAMPA BAY | 55 | 0 | 1 | 78 | 4 | 0 | 0 | 0 | 4 | - |
| 48 | DANIS-PEPIN, Simon | R | 6'07" | 208 | Montreal, PQ | 4/11/88 | (21) | Norfolk (AHL) | 11 | 0 | 3 | 3 | 21 | - | - | - | - | - |
| 51 | CAMPBELL, Brian | L | 5'11" | 185 | Strathroy, ONT | 5/23/79 | (30) | Toronto (AHL) | 1 | 0 | 0 | 0 | 0 | - | - | - | - | - |
| 54 | SAWYER, J.C. | L | 6'03" | 194 | Saint John, NB | 8/12/86 | (23) | University of Maine (HEA) | 45 | 3 | 11 | 14 | 59 | - | - | - | - | - |
| 56 | CONNELLY, Brian | L | 5'11" | 170 | Bloomington, MN | 6/10/86 | (23) | CHICAGO | 36 | 0 | 13 | 13 | 29 | - | - | - | - | - |
| 57 | BRENNAN, Michael | R | 6'00" | 190 | Smithtown, NY | 1/24/86 | (23) | Gwinnett (ECHL) | 82 | 7 | 45 | 52 | 22 | 17 | 2 | 8 | 10 | 0 |
| 60 | ZAHN, Teigan | L | 6'01" | 217 | Regina, SASK | 4/1/90 | (19) | Fresno (ECHL) | 31 | 5 | 17 | 22 | 35 | 5 | 1 | 0 | 1 | 2 |
| 64 | CHARLEBOIS, Joe | R | 6'01" | 210 | Poisdam, NY | 2/18/86 | (23) | Rockford (AHL) | 6 | 1 | 2 | 3 | 6 | - | - | - | - | - |
| | BIRCH, Braden | L | 6'3" | 192 | Hamilton, ONT | 9/25/89 | (19) | Rockford (AHL) | 9 | 1 | 2 | 3 | 6 | 3 | 0 | 0 | 0 | 2 |
| | GLEASON, Joe | R | 5'9" | 171 | Edina, MN | 3/30/90 | (19) | Colorado College (WCHA) | 38 | 3 | 24 | 27 | 46 | - | - | - | - | - |
| | LAVIN, Joe | L | 6'1" | 199 | Worcester, MA | 6/17/89 | (20) | Rockford (AHL) | 64 | 0 | 6 | 6 | 77 | 2 | 0 | 0 | 0 | 2 |
| | OLSEN, Dylan | L | 6'2" | 206 | Salt Lake City, UT | 1/3/91 | (18) | Saskatoon (WHL) | 62 | 5 | 11 | 16 | 160 | 7 | 1 | 2 | 3 | 12 |
| | PHILLIPS, Paul | L | 6'1" | 195 | Darien, IL | 6/16/91 | (18) | Rockford (AHL) | 13 | 0 | 2 | 15 | - | - | - | - | - | - |
| | TURNER, Brennan | L | 6'3" | 222 | Winnipeg, MB | 12/5/86 | (22) | University of New Hampshire (HEA) | 18 | 0 | 9 | 9 | 36 | - | - | - | - | - |
| | | | | | | | | UMass-Lowell (H-EAST) | 14 | 2 | 1 | 3 | 0 | - | - | - | - | - |
| | | | | | | | | Des Moines (USHL) | 59 | 5 | 16 | 21 | 40 | - | - | - | - | - |
| | | | | | | | | Omaha (USHL) | 33 | 7 | 16 | 23 | 28 | 3 | 0 | 4 | 4 | 8 |
| | | | | | | | | Providence College (HEA) | 12 | 0 | 1 | 1 | 10 | - | - | - | - | - |
| | | | | | | | | Camrose (AHL) | 53 | 10 | 19 | 29 | 123 | 10 | 1 | 6 | 7 | 8 |
| | | | | | | | | Cedar Rapids (USHL) | 60 | 8 | 25 | 33 | 56 | 5 | 0 | 0 | 0 | 6 |
| | | | | | | | | Fresno (ECHL) | 29 | 2 | 4 | 87 | - | - | - | - | - | - |
| | | | | | | | | Gwinnett (ECHL) | 40 | 1 | 13 | 14 | 70 | 5 | 0 | 1 | 1 | 8 |
| | | | | | | | | Rockford (AHL) | 3 | 0 | 1 | 1 | 5 | - | - | - | - | - |

GOALTENDERS

| NO. | NAME | HT | WT | BIRTHPLACE | DOB | (AGE) | CLUB | GP | W-L-T | SO | GAA | GP | W-L | SO | GAA |
|-----|------------------|-------|-----|------------------------|----------|-------|--|---------------|---------------------------|-------------|----------------------|-------------|-----|----|------|
| 30 | FALLON, Joe | 6'03" | 190 | Bemidji, MN | 2/1/85 | (24) | Rockford (AHL) Fresno (ECHL) Gwinnett (ECHL) | 2 13 22 | 0-0-0 8-4-1 10-10-1 | 0 1 1 | 0.95 2.57 3.23 | 2 3 3 | 1-2 | 0 | 3.85 |
| 31 | NIEMI, Antti | 6'01" | 200 | Vantaa, Finland | 8/29/83 | (26) | CHICAGO Rockford (AHL) | 3 38 | 1-1-1 18-14-3 | 0 2 | 3.40 2.43 | - - | - | - | - |
| 38 | RICHARDS, Alec | 6'04" | 190 | Robbinsdale, MN | 6/29/87 | (22) | Yale U. (ECAC) | 25 | 19-5-1 | 4 | 2.05 | - | - | - | - |
| 39 | HUETI, Cristobal | 6'00" | 194 | St. Martin D'Heres, FR | 9/3/75 | (34) | CHICAGO | 41 | 20-15-4 | 3 | 2.53 | 3 | 1-2 | 0 | 3.23 |
| 50 | CRAWFORD, Corey | 6'02" | 188 | Montreal, QUE | 12/31/84 | (24) | CHICAGO | - | - | - | - | 1 | 0-0 | 0 | 3.80 |
| 70 | PALMER, Joe | 6'01" | 205 | Yorkville, NY | 2/19/88 | (21) | Rockford (AHL) Ohio State U. (CCHA) | 47 3 | 22-20-3 0-2-1 | 2 0 | 2.59 5.40 | - - | - | - | - |

PRONUNCIATION GUIDE

Akim Aliu A-kih-m, ah-lee-OO
 Dan Bertram BUHR-truhm
 Bryan Bickell bih-KEHL
 Darny Bois DA-nee, BWAH
 Dave Bolland BOHL-unhd
 Eyan Brophy BROH-fee
 Troy Brouwer BROW-uhr
 Adam Burish BUHR-ish
 Dustin Byfuglien BUHF-lin
 Jonathan Carsson KAHRL-suhn
 Joe Charlebois SHAHR-luh-bwah
 Simon Danis-Pepin see-MOHN, de-NEE-peh-PEH
 Jacob Dowell DOW-uhl

Ben Eager EE-guhr
 Bryan Ewing YOO-ing
 Joseph Fallon FA-lohn
 Colin Fraser FRAY-zer
 Byron Froese Fhrase
 David Gilbert JHIL-bear
 Niklas Hjalmarrson JAHL-muhr-sunn
 Adam Hobson HAWB-sonn
 Marian Hossa MAIR-ee-uhn, HOH-sa
 Cristobal Huet KRHS-toh-bahl, hew-AY
 Tomas Kopecky TAW-mahish, koh-PETS-lee
 Andrew Ladd LAD
 Shawn Lalonde la-LAWND

Antti Niemi AN-tee, nee-YEH-nee
 Richard Perot PEH-tee-awt
 Jean-Claude Sawyer ZHAWN-KLOHD, SOI-uhr
 Brent Seabrook SEE-bruk
 Jack Skille SKIH-lee
 Brent Sopel SOH-puhl
 Maxime Tanguey mahx-EEM, TAN-Guay
 Jonathan Toews TAVVZ
 Kris Versteeg vuhr-STEEG
 Teigan Zahn TEE-guhn, ZAWN

HOW THE HAWKS WERE BUILT

| | |
|--------------------|---|
| Akim Aliu | Blackhawks' second-round pick, 56th overall, in the 2007 Entry Draft. |
| Cam Barker | Blackhawks' first-round pick, third overall, in the 2004 NHL Entry Draft. |
| Kyle Beach | Blackhawks' first-round pick, 11th overall, in the 2008 NHL Entry Draft. |
| Adam Berti | Blackhawks' third-round pick, 68th overall, in the 2004 NHL Entry Draft. |
| Dan Bertram | Blackhawks' second-round pick, 54th overall, in the 2005 NHL Entry Draft. |
| Bryan Bickell | Blackhawks' second-round pick, 41st overall, in the 2004 NHL Entry Draft. |
| Dave Bolland | Blackhawks' second-round pick, 32nd overall, in the 2004 NHL Entry Draft. |
| Mike Brennan | Signed as a free agent April 17, 2008. |
| Evan Brophey | Blackhawks' third-round pick, 67th overall, in the 2005 NHL Entry Draft. |
| Troy Brouwer | Blackhawks' seventh-round pick, 214th overall, in the 2004 NHL Entry Draft. |
| Adam Burish | Blackhawks' ninth-round pick, 282nd overall, in the 2002 NHL Entry Draft. |
| Dustin Byfuglien | Blackhawks' eighth-round pick, 245th overall, in the 2003 NHL Entry Draft. |
| Brian Campbell | Signed as a free agent July 1, 2008. |
| Corey Crawford | Blackhawks' second-round pick, 52nd overall, in the 2003 NHL Entry Draft. |
| Nathan Davis | Blackhawks' fourth-round pick, 113th overall, in the 2005 NHL Entry Draft. |
| Jacob Dowell | Blackhawks' fifth-round pick, 140th overall, in the 2004 Entry Draft. |
| Ben Eager | From Philadelphia in exchange for Jim Vandermeer Dec. 18, 2007. |
| Joe Fallon | Blackhawks' sixth-round pick, 167th overall, in the 2005 NHL Entry Draft. |
| Colin Fraser | From Philadelphia with Jim Vandermeer and a second-round pick in the 2004 Draft (Bryan Bickell) for Alex Zhamnov and a fourth-round pick in the 2004 Draft February 19, 2004. |
| Jordan Hendry | Signed as a free agent March 18, 2006. |
| Niklas Hjalmarsson | Blackhawks' fourth-round pick, 108th overall, in the 2005 Entry Draft. |
| Adam Hobson | Blackhawks' seventh-round pick, 203rd overall, in the 2005 NHL Entry Draft. |
| Marian Hossa | Signed as a free agent July 1, 2009. |
| Cristobal Huet | Signed as a free agent July 1, 2008. |
| Aaron Johnson | Signed as a free agent July 15, 2008. |
| Patrick Kane | Blackhawks' first-round pick, first overall, in the 2007 NHL Entry Draft. |
| Duncan Keith | Blackhawks' second-round pick, 54th overall, in the 2002 NHL Entry Draft. |
| Tomas Kopecky | Signed as a free agent July 1, 2009. |
| Andrew Ladd | From Carolina in exchange for Tuomo Ruutu on February 26, 2008. |
| John Madden | Signed as a free agent July 2, 2009. |
| Peter MacArthur | Signed as a free agent July 9, 2009. |
| Antti Niemi | Signed as a free agent May 5, 2008. |
| J.C. Sawyer | Signed as a free agent July 2, 2007. |
| Brent Seabrook | Blackhawks' first-round pick, 14th overall, in the 2003 NHL Entry Draft. |
| Patrick Sharp | From Philadelphia with Eric Meloche in exchange for Matt Ellison and a third-round pick in the 2006 NHL Entry Draft December 5, 2005. |
| Jack Skille | Blackhawks' first-round pick, seventh overall, in the 2005 NHL Entry Draft. |
| Brent Sopel | Signed as a free agent September 28, 2007. |
| Jonathan Toews | Blackhawks' first-round pick, third overall, in the 2006 NHL Entry Draft. |
| Brennan Turner | Blackhawks' fifth-round pick, 134th overall, in the 2005 NHL Entry Draft. |
| Kris Versteeg | From Boston for Brandon Bochenski February 3, 2007. |
| Teigan Zahn | Blackhawks' fifth-round pick, 132nd overall, in the 2008 NHL Entry Draft. |

2008-09 REVIEW

Patrick Kane



2008-09 SEASON NOTES



2008-09
REVIEW

SEASON IN REVIEW

- The Blackhawks finished the 2008-09 regular season as the fourth seed in the Western Conference, marking the first time since 2002 the club will see postseason action and the first time since 1996 the franchise will have home-ice advantage.
- Chicago's 46 wins and 104 points were the most since the 1992-93 club racked up 47 victories and 106 points.
- The Blackhawks' 104 points are tied for the sixth-most in the 82-year history of the franchise and represent a 16-point improvement over 2007-08 (40-34-8, 88 pts) and a 33-point improvement over the 2006-07 squad (31-42-9, 71 pts).
- The Blackhawks earned a point in 12 of their last 14 games (9-2-3) dating back to March 18.
- The last time Chicago appeared in the postseason in 2002 the club was defeated, 4-games-to-1, by the St. Louis Blues, led by head coach JOEL QUENNEVILLE.

DOWN THE STRETCH...

- The Blackhawks played their final seven regular-season games against the Central Division, posting a 6-0-1 mark during that stretch.

- Chicago finished with a 10-7-7 mark against the Central Division, the Hawks' second consecutive winning season against their rivals.

HOMETOWN HEROES

- The Blackhawks racked up 24 wins on home ice (24-9-8), the club's most since the 2001-02 team posted 28.
- Chicago has now posted consecutive 20-win seasons at home for the first time since moving into the United Center (last year's club posted 23) and for the first time since the franchise recorded at least 20 home victories in five straight seasons from 1989-94.
- The Blackhawks established a single-season attendance record in 2008-09, hosting 871,337 fans in 40 home dates at the United Center, which surpassed the mark of 835,971 set in 1995-96 (41 home dates).
- Chicago established an NHL club record by attracting an average of 21,783 to their 40 home dates at United Center (not including the 40,818 who filled Wrigley Field for the Winter Classic on New Year's Day).
- Overall, the Blackhawks drew 41 capacity crowds in 41 home dates (including one at Wrigley Field) and 44 consecutive dating back to the end of last season.

2008-09 SEASON NOTES

ROAD KINGS

- The Blackhawks tied a franchise record with their 22 road wins (22-15-4) this season. in
- The 1992-93 club also racked up 22 road victories (22-14-6).
- In 2007-08, the Blackhawks posted a 17-18-6 mark on the road.

TALK BACK

- The Blackhawks played 16 back-to-back games in 2008-09, notching a 6-7-3 mark in the first game of a back-to-back set this season, while posting a 9-5-2 mark in the second tilt.

IT WAS MUST SEE TV (AND RADIO)!

- This season, in conjunction with official television broadcasting partners Comcast SportsNet (57 games) and WGN Channel 9 (20 games), and league rightsholders NBC (two) and Versus (three), the Blackhawks televised all home and road games for the first time in franchise history.
- Blackhawks games on Comcast SportsNet this season posted the team's highest regular-season average in the history of Chicago regional sports television (1.26 household season average) and represented a 100% increase over last season.
- This season also marked the historic first that Blackhawks hockey was broadcast on News/Talk 720 WGN Radio, reaching 38 states and Canada on the new flagship station.
- Veteran broadcasters Pat Foley, Eddie Olczyk and Steve Konroyd handled the TV call for the Blackhawks while veteran broadcasters John Wiedeman and Troy Murray handled the Radio side.

GOAL FIGURE

- The Blackhawks finished tied for fourth in the NHL with 260 goals (3.17 per game) after placing 10th in the league last season with 234 (2.85).
- Chicago earned a point in 51 of the 57 games the club notched at least three goals in this season (43-6-8).
- The Blackhawks potted four or more goals 33 times this season (27-2-4), which includes bagging a season-high nine at Edmonton on Dec. 16; Chicago's nine goals that night marked the club's most since netting nine at the Boston Bruins on Dec. 4, 1999.

THE WIN-D CHILL

- The Blackhawks established a franchise record from Dec. 7 to 28 by notching nine consecutive wins, eclipsing the previous mark of eight consecutive victories set both in 1971 (Dec. 9 to 26) and 1981

(Jan. 4 to Jan. 21)

- Chicago outscored opponents, 40-12, during the historic stretch:
Dec. 7: (at) Blackhawks 7, Phoenix Coyotes 1
Dec. 10: (at) Blackhawks 2, Ottawa Senators 0
Dec. 12: Blackhawks 4, (at) Colorado Avalanche 3
Dec. 14: (at) Blackhawks 3, Columbus Blue Jackets 1
Dec. 16: Blackhawks 9, (at) Edmonton Oilers 2
Dec. 19: Blackhawks 3, (at) Calgary Flames 2 (OT)
Dec. 20: Blackhawks 3, (at) Vancouver Canucks 1
Dec. 26: (at) Blackhawks 5, Philadelphia Flyers 1
Dec. 28: Blackhawks 4, (at) Minnesota Wild 1

GETTING DEFENSIVE

- The Blackhawks allowed the fifth-fewest goals in the NHL in 2008-09 (209, 2.55 per game) after ranking 20th in the league with 231 goals against (2.82 per contest).
- Chicago held opponents to two of fewer goals in 46 of its 82 matchups, posting a 40-5-1 mark.
- The Blackhawks posted six shutouts in 2008-09.

AIN'T THAT SPECIAL?

- The Blackhawks netted 70 power-play goals this season, their most since the 1992-93 club bagged 94.
- Chicago's 70 man-advantage markers tied for 10th in the NHL while its 19.3 efficiency rating (70 of 363) shared 11th.
- The Blackhawks tallied at least one power-play goal in 50 of their 82 tilts this season (31-10-9), which includes netting a season-high four man-advantage markers on Dec. 16 at Edmonton.
- The 2007-08 Blackhawks ranked 24th in the league on the power play (58 of 365).
- Chicago held opponents without a power-play goal in 35 of 82 contests during the regular season (27-6-2).
- The Blackhawks' penalty-kill efficiency (80.6) tied for 17th in the NHL this season.
- Chicago netted 10 short-handed goals, tied for sixth-best in the NHL.

BONUS HOCKEY

- The Blackhawks reached overtime 22 times in 82 games this season (10-12), which includes nine times over their final 23 matchups.
- Chicago notched a 6-5 mark in games decided in overtime this season and a 4-7 record in the shootout.
- Last season, the Blackhawks played past regulation 17 times, racking up a 9-8 record, which includes a 5-4 mark in the shootout.

2008-09 SEASON NOTES



Q AND A

- Head Coach JOEL QUENNEVILLE racked up a 45-22-11 mark after being named the 37th bench boss in Blackhawks history on Oct. 16, 2008.
- QUENNEVILLE ranks 15th on the NHL's all-time victory list with 483; his 483 wins are fifth-best among active coaches.
- The Windsor, Ontario native has recorded a .597 regular-season winning percentage in parts of 11 years as an NHL head coach (483-305-129).
- QUENNEVILLE coached his 900th career NHL game in Chicago's 3-2 shootout win over the Carolina Hurricanes on March 11.

RANDOM THOUGHTS...

- The Blackhawks posted a 3-5-4 mark against fellow Original Six opponents this season
- Chicago swept the season series from two opponents in 2008-09, posting four wins each against Calgary and Phoenix.
- The Blackhawks won their first 11 games against teams from Canada this season before dropping each of the last four (0-3-1).
- Chicago outshot opponents in 53 of its 82 games (33-14-6) and ranked fifth in the NHL with an average of 32.7 shots per game after holding 22nd in the league

in 2007-08 with an average of 28.0 per matchup.

- The Blackhawks outshot opponents in 24 of their final 29 regular-season games.
- Chicago posted a winning record in six of its seven months during the 2008-09 regular season, which included a 10-1-1 mark in December and a 6-0-1 mark in April.
- The Blackhawks' best day of the week during the 2008-09 regular season was Wednesday (10-1-4), while the team's 11 wins on Sunday were its most on any day (11-5-0).
- The Blackhawks welcomed new additions to their families over the course of the 2008-09 season; CORINE, the wife of CRISTOBAL HUET, gave birth to SAMYEN on March 9 while JOHANNA, the wife of SAMMY PAHLSSON, gave birth to HENRY on April 11.

THE FINAL NUMBER...

2,548 Number of days the Blackhawks had gone between postseason games when the team opened up the 2009 Stanley Cup Playoffs on Thursday, April 16 against the Calgary Flames; Chicago's last playoff game was on April 25, 2002 against the St. Louis Blues.



2008-09 GAME SUMMARIES

10/10/08 • (at) NY Rangers 4, Chicago 2

The New York Rangers snapped a 1-1 tie early in the second period en route to spoiling the Blackhawks regular-season opener with a 4-2 victory at Madison Square Garden ... Right wing PATRICK KANE and defenseman DUNCAN KEITH potted Chicago's goals, while newcomer BRIAN CAMPBELL dished out an assist in his Blackhawks debut ... Goaltender CRISTOBAL HUET also made his team debut, notching 25 saves on 29 shots in the losing effort.

10/11/08 • (at) Washington 4, Chicago 2

Rookies KRIS VERSTEEG and JACK SKILLE gave the Blackhawks a 2-0 lead 11:41 into the contest before the Washington Capitals netted four unanswered goals, including the eventual game-winner with 4:27 remaining in regulation, to earn a 4-2 win at the Verizon Center ... Goaltender NIKOLAI KHABIBULIN recorded 30 saves on 34 shots.

10/13/08 • Nashville 3, (at) Chicago 2 (SO)

The Blackhawks fought back from a 2-1 first period deficit before falling to the Nashville Predators, 3-2, in a shootout in their home opener at the United Center ... Right wings PATRICK SHARP and MARTIN HAVLAT each collected a goal and an assist; HAVLAT gave the team a 1-0 lead with a power-play marker 6:14 into the contest before SHARP tied the game at two pieces 29 seconds into the second period ... Goaltender CRISTOBAL HUET recorded 25 saves on 27 shots in regulation and overtime before surrendering both attempts in the shootout; right wing PATRICK KANE and HAVLAT both had their shootout chances thwarted.

10/15/08 • (at) Chicago 4, Nashville 1

The Blackhawks erased a 1-0 second period deficit with four unanswered goals to earn their first win of the season, 4-1, against the Phoenix Coyotes at the United Center ... Four different Blackhawks lit the lamp, including right wing PATRICK SHARP, who netted the game winner and defenseman BRIAN CAMPBELL, who tallied his first marker as a member of the team ... Defenseman DUNCAN KEITH and rookie KRIS VERSTEEG each collected two assists while center COLIN FRASER recorded his first career point with a third-period goal ... Netminder NIKOLAI KHABIBULIN accrued 29 saves on 30 shots.

10/18/08 • (at) St. Louis 4, Chicago 3 (SO)

The Blackhawks led St. Louis 3-1 three minutes into the third period before dropping a 4-3 decision in the shootout at Scottrade Center ... PATRICK KANE led Chicago's offense with two goals and an assist while

BRIAN CAMPBELL collected a goal and an assist ... Goaltender NIKOLAI KHABIBULIN recorded 26 saves on 29 shots in regulation and overtime before surrendering two goals on four attempts in the shootout.

10/19/08 • (at) Chicago 4, Vancouver 2

Head Coach JOEL QUENNEVILLE earned his first Blackhawks win in his home debut in Chicago's 4-2 come-from-behind victory over the Vancouver Canucks in front of 21,193 fans ... Down 1-0 9:32 into the contest, the Blackhawks posted four unanswered goals which included three-point nights from both PATRICK SHARP (2G, A) and PATRICK KANE (G, 2A) ... Netminder CRISTOBAL HUET earned his first victory in a Chicago uniform, notching 28 saves on 30 shots.

10/22/08 • (at) Chicago 3, Edmonton 0

Goaltender NIKOLAI KHABIBULIN turned aside all 23 shots he faced as the Blackhawks used three different goal scorers and a two-point night from right wing PATRICK SHARP (PPG, A) to down the Edmonton Oilers, 3-0, at the United Center ... Defensemen BRENT SEABROOK (SHG) and AARON JOHNSON also dented the net for Chicago, which opened the scoring 2:36 into the contest and never looked back.

10/25/08 • Detroit 6, (at) Chicago 5 (SO)

In front of a regular-season franchise record crowd of 22,690 fans, the Blackhawks dropped a 6-5 decision to the Detroit Red Wings in the shootout at the United Center ... Chicago paced Detroit, 4-2, entering the third period before surrendering three straight goals; the Blackhawks knotted the game at five apiece with under eight minutes to play in regulation ... Five different skaters dented the net for Chicago, which received two-point performances from MARTIN HAVLAT (G, A) and TROY BROUWER (2A) ... Goaltender NIKOLAI KHABIBULIN recorded 39 saves on 44 shots in regulation and overtime before thwarting two of four attempts in the shootout.

10/27/08 • (at) Minnesota 3, Chicago 2

Despite scoring first and holding a 36-18 shot advantage, the Blackhawks fell to the Minnesota Wild, 3-2, at Xcel Energy Center, snapping a streak that saw the club earn a point in six straight games ... Right wing PATRICK SHARP opened the scoring 13:35 into the contest while defenseman DUNCAN KEITH brought Chicago within one goal with a tally at the 15:26 mark of the third period ... Goaltender CRISTOBAL HUET recorded 15 saves on 18 shots.



2008-09 GAME SUMMARIES

10/31/08 • (AT) CHICAGO 5, DALLAS 2

Defenseman BRENT SOPEL's first goal of the season snapped a 2-2 tie midway through the second period before the Blackhawks exploded for 5-2 victory over the Dallas Stars at the United Center ... Right wing PATRICK KANE led Chicago's offense with a goal and two assists, while defenseman CAM BARKER posted a goal and a marker; ANDREW LADD and DUSTIN BYFUGLIEN iced the game with third-period tallies ... Dallas opened the scoring 6:17 into the contest before KANE and BARKER lit the lamp in the first period to give Chicago a 2-1 lead ... Goaltender NIKOLAI KHABIBULIN recorded 21 saves on 23 shots to earn the victory.

11/1/08 • CHICAGO 4, (AT) COLUMBUS 3 (SO)

The Blackhawks led three times in regulation before putting away the Columbus Blue Jackets, 4-3, in the shootout to earn their first road victory of the season at Nationwide Arena ... Forwards PATRICK SHARP and MARTIN HAVLAT and defenseman BRENT SEABROOK all netted goals in regulation, while blueliner DUNCAN KEITH and rookie forward KRIS VERSTEEG each dished out two assists ... Captain JONATHAN TOEWS was the only player to convert a shootout attempt ... Goaltender CRISTOBAL HUET recorded a career-high 48 saves in regulation and overtime before thwarting all three shootout attempts.

11/3/08 • (AT) CHICAGO 6, COLORADO 2

A four-goal third period and three-point nights (2G, A) from both ANDREW LADD and PATRICK SHARP led Chicago to its third straight win, a 6-2 victory over the Colorado Avalanche at the United Center ... Forwards DUSTIN BYFUGLIEN, DAVE BOLLAND and PATRICK KANE each collected two assists, while CAM BARKER (GWG) and TROY BROUWER also lit the lamp ... Netminder NIKOLAI KHABIBULIN accrued 24 saves on 26 shots.

11/9/08 • (AT) CHICAGO 6, CALGARY 1

Forwards PATRICK KANE and MARTIN HAVLAT each collected a goal and two assists to lead the Blackhawks to their fourth straight win, a 6-1 victory over the Calgary Flames at the United Center ... Six Chicago players collected multiple points, which includes captain JONATHAN TOEWS, who netted his first goal of the season and added an assist; Forwards TROY BROUWER (G, A) and KRIS VERSTEEG (G, A) and defenseman CAM BARKER (2A) also tallied two points ... Goaltender CRISTOBAL HUET accrued 22 saves on 23 shots.

11/12/08 • BOSTON 2, (AT) CHICAGO 1 (SO)

Netminder NIKOLAI KHABIBULIN recorded 38 saves on 39 shots in regulation and overtime but the Blackhawks watched their four-game winning streak ground to a halt with a 2-1 shootout loss against the Boston Bruins at the United Center ... Center JONATHAN TOEWS netted Chicago's only goal at the 9:10 mark of the third period, which forced overtime.

11/14/08 • ST. LOUIS 4, (AT) CHICAGO 3 (OT)

The Blackhawks erased deficits of 2-0 and 3-1 before losing, 4-3, in overtime against the St. Louis Blues at the United Center ... Center DAVE BOLLAND recorded two goals and an assist, while linemate ANDREW LADD chipped in two helpers ... Goaltender NIKOLAI KHABIBULIN notched 26 saves on 30 shots.

11/16/08 • SAN JOSE 6, (AT) CHICAGO 5

The Blackhawks came from behind three times to take a 5-4 lead into the third period before allowing two straight goals en route to their first regulation home loss of the season, a 6-5 defeat, against the San Jose Sharks at the United Center ... Defensemen CAM BARKER and BRIAN CAMPBELL each posted a goal and two assists for Chicago, which erased deficits of 1-0, 2-1, and 4-2; rookie KRIS VERSTEEG collected two goals while forwards PATRICK KANE (G, A) and JONATHAN TOEWS (2A) also posted two points ... Goaltender CRISTOBAL HUET accrued 25 saves on 31 shots.

11/18/08 • CHICAGO 3, (AT) PHOENIX 2 (SO)

Chicago opened up a 2-0 first-period lead before putting away the host Phoenix Coyotes, 3-2, in the shootout at Jobing.com Arena ... Forwards KRIS VERSTEEG and PATRICK SHARP netted opening frame tallies to give the Blackhawks an early 2-0 advantage; SHARP and captain JONATHAN TOEWS (SO-GW) posted goals in the shootout ... Goaltender NIKOLAI KHABIBULIN recorded 36 saves on 38 shots in regulation and overtime before thwarting both shootout attempts he faced.

11/20/08 • CHICAGO 6, (AT) DALLAS 3

Rookie KRIS VERSTEEG recorded a three-point night (G, 2A), which included snapping a 3-3 tie late in the second period to help the visiting Blackhawks earn a 6-3 win over the Dallas Stars at American Airlines Arena ... Right wing PATRICK KANE tallied two goals, while left wing BEN EAGER (G, A), right wing TROY BROUWER (2A) and defenseman BRIAN CAMPBELL (2A) also collected two points ... Goaltender NIKOLAI KHABIBULIN registered 31 saves on 34 shots in the win.



2008-09 GAME SUMMARIES

11/22/08 • CHICAGO 5, (AT) TORONTO 4 (OT)

Trailing 3-0 halfway through the game and 4-2 entering the third period, the Blackhawks rallied to stun the Toronto Maple Leafs, 5-4, in overtime at Air Canada Centre ... Center DAVE BOLLAND netted the winning goal 49 seconds into overtime after third-period strikes by PATRICK KANE and BEN EAGER tied the game at four apiece; right wing PATRICK SHARP notched two second-period goals while defensemen BRIAN CAMPBELL and DUNCAN KEITH each dished out two assists in the contest ... Goaltender NIKOLAI KHABIBULIN collected 34 saves on 38 shots in regulation and overtime.

11/26/08 • (AT) SAN JOSE 3, CHICAGO 2 (OT)

Trailing 1-0 after the first period, Chicago posted consecutive goals to open up a 2-1 third-period lead before falling, 3-2, in overtime against the San Jose Sharks at HP Pavillion at San Jose ... Captain JONATHAN TOEWS notched both of Chicago's goals while NIKOLAI KHABIBULIN (24 saves on 25 shots) and CRISTOBAL HUET (13 saves on 15 shots) split the goaltending duties in HUET's loss.

11/28/08 • (AT) ANAHEIM 1, CHICAGO 0

Anaheim goaltender Jonas Hiller recorded saves on all 26 shots he faced to help shutout the Blackhawks, 1-0, at the Honda Center ... Blackhawks netminder CRISTOBAL HUET posted saves on 20 of the 21 shots he faced, surrendering an even-strength goal with 4:41 remaining in the second period.

11/29/08 • (AT) LOS ANGELES 5, CHICAGO 2

Goals by forwards PATRICK SHARP and PATRICK KANE (PP) gave Chicago a 2-1 lead after 20 minutes of play before the Los Angeles Kings reeled off four unanswered goals to claim a 5-2 victory at Staples Center ... SHARP and KANE also added assists in the losing effort while goaltender CRISTOBAL HUET notched 23 saves on 27 shots.

12/3/08 • (AT) CHICAGO 4, ANAHEIM 2

Three goals in the final 5:45 of the contest, including JONATHAN TOEWS' game-winner with 1:35 remaining, capped a 4-2 come-from-behind victory for the Blackhawks over the Anaheim Ducks at the United Center ... Trailing, 2-1, 48 seconds into the third period, MARTIN HAVLAT tied the tilt with 5:45 remaining before TOEWS and DAVE BOLLAND (ENG) iced the victory; rookie KRIS VERSTEEG posted assists on both the game-tying and winning goals ... Goaltender CRISTOBAL HUET recorded 30 saves on 32 shots.

12/6/08 • (AT) DETROIT 5, CHICAGO 4 (SO)

Chicago erased a 2-0 first-period deficit by opening up a 4-2 lead heading into the third period before dropping a 5-4 decision in the shootout against the Detroit Red Wings at Joe Louis Arena ... Captain JONATHAN TOEWS bagged two goals while BRIAN CAMPBELL (2A), PATRICK KANE (2A), CAM BARKER (2A) and ANDREW LADD (G, A) also collected two points ... Goaltender CRISTOBAL HUET recorded 26 saves on 30 shots in regulation and overtime before thwarting two of three attempts in the shootout.

12/7/08 • (AT) CHICAGO 7, PHOENIX 1

Chicago recorded four goals in a seven-minute span in the second half of the first period and never looked back, finishing with a season-high seven goals in a 7-1 win over the Phoenix Coyotes in front of 21,217 fans at the United Center ... Left wing ANDREW LADD led a group of 13 Blackhawks that posted at least one point with a career high three assists and four points while JONATHAN TOEWS (G, A), MARTIN HAVLAT (2A), DAVE BOLLAND (G, A) and COLIN FRASER (2A) also collected multiple points ... Goaltender CRISTOBAL HUET collected 20 saves on 21 shots for Chicago, which netted six of its seven goals at even strength.

12/10/08 • (AT) CHICAGO 2, OTTAWA 0

PATRICK KANE scored 5:17 into the contest and the Blackhawks rode a 23-save performance from goaltender CRISTOBAL HUET to blank the Ottawa Senators, 2-0, at the United Center ... PATRICK SHARP notched an assist on KANE's tally while TROY BROUWER added an empty-net marker with 41 seconds remaining in the tilt to ice the victory.

12/12/08 • CHICAGO 4 (AT) COLORADO 3

The Blackhawks erased two one-goal deficits, which includes trailing 3-2 early in the third period, before coming from behind to post a 4-3 win over the Colorado Avalanche at the Pepsi Center ... Right wing DUSTIN BYFUGLIEN bagged two goals, which includes the game-winner with 6:09 left in the contest, while forwards ANDREW LADD (GTG) and CRAIG ADAMS also lit the lamp ... Netminder NIKOLAI KHABIBULIN recorded 18 saves on 21 shots in his first start since Nov. 26.

12/14/08 • (AT) CHICAGO 3, COLUMBUS 1

Trailing 1-0 the majority of the game, the Blackhawks tied the game late in the second period before pulling ahead with two third-period goals to earn their fourth straight win, a 3-1 victory over the Columbus Blue



2008-09 GAME SUMMARIES

Jackets at the United Center ... PATRICK SHARP tied the game with less than one second remaining in the second period while MARTIN HAVLAT (GWG) and BRENT SEABROOK (ENG) tallied in the third period; DUNCAN KEITH posted a team-high two assists ... Goaltender CRISTOBAL HUET notched his third straight win, posting saves on 31 of the 32 shots he faced.

12/16/08 • CHICAGO 9, (AT) EDMONTON 2

The Blackhawks exploded for nine goals -- their most in over nine years -- which includes five markers in the second period on the way to defeating the Edmonton Oilers, 9-2, at Rexall Place ... 15 Chicago skaters found their way onto the scoresheet led by three-point nights from TROY BROUWER (2G, A), PATRICK KANE (G, 2A), COLIN FRASER (G, 2A), JAMES WISNIEWSKI (3A) and ANDREW LADD (3A) ... Netminder NIKOLAI KHABIBULIN recorded 31 saves on 33 shots.

12/19/08 • CHICAGO 3, (AT) CALGARY 2 (OT)

Defenseman DUNCAN KEITH scored 23 seconds into overtime to lift the Blackhawks to their sixth straight win, a 3-2 victory over the Calgary Flames at Pengrowth Saddledome ... Forwards DAVE BOLLAND and PATRICK KANE scored in regulation while blueliner BRIAN CAMPBELL dished out two assists for Chicago, which trailed 1-0 after 20 minutes of play ... Goaltender NIKOLAI KHABIBULIN accrued 32 saves on 34 shots.

12/20/08 • CHICAGO 3, (AT) VANCOUVER 1

The Blackhawks overcame a 1-0 deficit 3:45 into the contest with a pair of second-period goals on the way to earning their seventh straight victory, a 3-1 win over the Vancouver Canucks at General Motors Place ... PATRICK KANE tied the contest 2:51 into the middle frame before PATRICK SHARP put Chicago ahead for good just over three minutes later; JONATHAN TOEWS recorded an empty-net goal and an assist ... Netminder CRISTOBAL HUET turned aside 32 of the 33 shots he faced.

12/26/08 • (AT) CHICAGO 5, PHILADELPHIA 1

Chicago scored twice in the opening 2:35 of the tilt and never looked back tying a franchise record with its eighth straight win, a 5-1 victory over the Philadelphia Flyers at the United Center ... Five different Blackhawks lit the lamp while DAVE BOLLAND (G, A), BRIAN CAMPBELL (G, A), MARTIN HAVLAT (2A) and PATRICK KANE (2A) all collected two points; PATRICK SHARP's goal at the 2:35 mark of the first period held up to be the game-winner ... Goaltender

NIKOLAI KHABIBULIN earned his fourth straight win, notching 17 saves on 18 shots.

12/28/08 • CHICAGO 4, (AT) MINNESOTA 1

The Blackhawks established a franchise record with their ninth straight win, a 4-1 victory over the Minnesota Wild at the Excel Energy Center ... Right wing DUSTIN BYFUGLEIN collected the second four-point night of his career (2G, 2A), KRIS VERSTEEG matched a career-best with three points (G, 2A) and JONATHAN TOEWS dished out two assists ... Goaltender CRISTOBAL HUET earned his fifth consecutive win, accruing 18 saves on 19 shots

12/30/08 • (AT) DETROIT 4, CHICAGO 0

The Blackhawks watched their franchise record nine-game winning streak ground to a halt as they were blanked, 4-0, against the Detroit Red Wings at Joe Louis Arena ... Red Wings goaltender TY CONKLIN handed Chicago its second shutout loss of the season, stopping all 36 shots he faced; Blackhawks netminder NIKOLAI KHABIBULIN recorded 35 saves on 39 shots.

1/1/09 • DETROIT 6, (AT) CHICAGO 4

In front of a franchise-record 40,818 fans at Wrigley Field, NHL Winter Classic 2009 saw the Blackhawks open up a 3-1 first-period lead before falling to the Detroit Red Wings, 6-4 ... Right wing MARTIN HAVLAT collected a goal and three points for Chicago, while KRIS VERSTEEG (G, A), BEN EAGER and DUNCAN KEITH also found the back of the net ... Goaltender CRISTOBAL HUET posted 24 saves on 30 shots in 43:24 of action before being relieved by NIKOLAI KHABIBULIN (13 saves on 13 shots).

1/4/09 • (AT) CHICAGO 5, CALGARY 2

The Blackhawks used a three-goal second period to help snap a two-game winless streak and lift the club to a 5-2 victory over the Calgary Flames at the United Center ... Five different players dented the net for Chicago, while DUNCAN KEITH (2A), MARTIN HAVLAT (G, A), ANDREW LADD (G, A) and PATRICK SHARP (G, A) all collected multiple points ... Netminder NIKOLAI KHABIBULIN recorded 34 saves on 36 shots.

1/6/09 • CHICAGO 6, (AT) PHOENIX 0

Chicago scored four times in a span of 4:36 midway through the first period and rode a 22-save shutout performance by CRISTOBAL HUET on the way to posting a 6-0 win over the Phoenix Coyotes at Jobing.com Arena ... Forwards ADAM BURISH (G,

2008-09 GAME SUMMARIES

2A) and JONATHAN TOEWS (2G, A) each collected three-point nights while center DAVE BOLLAND and blueliner DUNCAN KEITH both dished out two assists ... BURISH, KEITH and defenseman BRIAN CAMPBELL all registered +4 plus/minus ratings.

1/8/09 • (AT) COLORADO 2, CHICAGO 1

Down 1-0 5:10 into the contest, the Blackhawks rallied with a second-period tally before surrendering a power-play marker late in the third frame en route to dropping a 2-1 decision against the Colorado Avalanche at the Pepsi Center ... Defenseman BRIAN CAMPBELL netted Chicago's lone goal, a power-play strike with an assist from right wing PATRICK KANE ... Goaltender NIKOLAI KHABIBULIN notched 30 saves on 32 shots.

1/10/09 • (AT) NASHVILLE 4, CHICAGO 1

Chicago trailed midway through the first period and inched to within one goal early in the third period before falling, 4-1, to the Nashville Predators at the Sommet Center ... Right wing ADAM BURISH potted Chicago's only marker with assists from BEN EAGER and JAMES WISNIEWSKI ... Goaltender CRISTOBAL HUET collected 34 saves on 37 shots.

1/11/09 • (AT) CHICAGO 3, NASHVILLE 1

The Blackhawks snapped a 1-1 tie early in the second period and never looked back, earning a 3-1 win over the Nashville Predators at the United Center ... Center DAVE BOLLAND notched the game-winning goal, while MARTIN HAVLAT (ENG, A) and DUNCAN KEITH tallied two points apiece ... Netminder NIKOLAI KHABIBULIN posted 26 saves on 27 shots.

1/14/09 • (AT) CHICAGO 4, BUFFALO 1

Chicago trailed early before reeling off four unanswered goals to finish the first half of its regular-season schedule with a 4-1 win over the Buffalo Sabres at the United Center ... Captain JONATHAN TOEWS netted the game-winning marker and an assist while KRIS VERSTEEG dished out two assists in the contest; PATRICK SHARP, MARTIN HAVLAT and JAMES WISNIEWSKI also lit the lamp ... Goaltender CRISTOBAL HUET recorded 22 saves on 23 shots.

1/16/09 • NY RANGERS 3 (AT) CHICAGO 2 (OT)

Chicago forced overtime with 4:29 left in regulation before falling to the New York Rangers, 3-2, in the extra frame at the United Center ... Captain JONATHAN TOEWS recorded a goal and an assist while defenseman BRENT SEABROOK netted the power-play marker that forced overtime ... Goaltender

NIKOLAI KHABIBULIN tallied 19 saves on 22 shots.

1/17/09 • CHICAGO 2, (AT) ST. LOUIS 1 (OT)

The Blackhawks watched a 1-0 third period lead slip away before right wing MARTIN HAVLAT scored 1:23 into overtime to give the club a 2-1 win over the St. Louis Blues at Scottrade Center ... Right wing TROY BROUWER opened the scoring 12:56 into the first period with a power-play marker while netminder CRISTOBAL HUET collected 27 saves on 28 shots.

1/19/09 • MINNESOTA 4, (AT) CHICAGO 1

Chicago fell in 2-0 hole in the first period and never recovered, falling to the Minnesota Wild, 4-1, at the United Center ... With the squad trailing 3-0, right wing MARTIN HAVLAT netted Chicago's only goal at the 10:00 mark of the second period ... Netminder NIKOLAI KHABIBULIN recorded 22 saves on 25 shots.

1/21/09 • ST. LOUIS 2, (AT) CHICAGO 0

In their final contest before the All-Star Break, the Blackhawks watched all 21 of their shots get turned aside by goaltender Chris Mason as they were blanked, 2-0, by the St. Louis Blues at the United Center ... Goaltender CRISTOBAL HUET notched 27 saves on 29 shots.

1/28/09 • CHICAGO 3, (AT) ANAHEIM 2

The Blackhawks opened up a 3-1 lead early in the second period before holding off the Anaheim Ducks for a 3-2 win at the Honda Center ... ADAM BURISH and PATRICK KANE posted first-period goals while JONATHAN TOEWS' second-period tally held up to be the game winner ... Netminder NIKOLAI KHABIBULIN backstopped the win with 36 saves on 38 shots.

1/30/09 • (AT) LOS ANGELES 5, CHICAGO 2

The Blackhawks allowed a pair of goals 1:45 apart late in the first period and never recovered on the way to being defeated by the Los Angeles Kings, 5-2, at Staples Center ... Forwards DAVE BOLLAND and PATRICK SHARP posted third-period markers while BRIAN CAMPBELL dished out two assists for Chicago, which never drew closer than within two goals during the final 20 minutes ... Goaltender CRISTOBAL HUET tallied 21 saves on 25 shots in the loss.

1/31/09 • CHICAGO 4, (AT) SAN JOSE 2

Captain JONATHAN TOEWS lit the lamp twice and rookie KRIS VERSTEEG's short-handed goal 7:56 into the second period cracked a 1-1 tie, paving the way for a 4-2 Blackhawks win over the San Jose Sharks at HP Pavilion ... VERSTEEG also collected



2008-09 GAME SUMMARIES

defenseman DUNCAN KEITH added Chicago's fourth marker ... Netminder NIKOLAI KHABIBULIN posted 32 saves on 34 shots to earn the win.

2/3/09 • CHICAGO 3, (AT) EDMONTON 1

Down 1-0 after the first period, Chicago netted three unanswered goals, including DAVE BOLLAND's go-ahead marker with 3:48 remaining in the second frame, to post a 3-1 victory over the Edmonton Oilers at Rexall Place ... BOLLAND added an assist in the tilt, while MARTIN HAVLAT also collected a goal and a helper ... Goaltender CRISTOBAL HUET recorded 20 saves on 21 shots.

2/5/09 • CHICAGO 5, (AT) CALGARY 2

Right wing ADAM BURISH snapped a 2-2 tie midway through the second period and the Blackhawks never looked back, earning their third straight victory with a 5-2 win over the Calgary Flames at the Pengrowth Saddledome ... Left wing ANDREW LADD (G, 2A) and defenseman MATT WALKER (3A) led Chicago's offense with three points apiece, while DAVE BOLLAND chipped in a goal and an assist ... Netminder NIKOLAI KHABIBULIN registered 29 saves on 31 shots, which includes turning aside all 22 he faced in the second and third periods.

2/7/09 • (AT) VANCOUVER 7, CHICAGO 3

Chicago trailed 3-0 after the first period and 6-0 midway through the second frame on the way to being dealt a 7-3 loss by the Vancouver Canucks at General Motors Place, snapping a streak of 11 straight wins over Canadian clubs to start the season ... Rookie KRIS VERSTEEG (SHG, A) and defenseman CAM BARKER (2A) paced the Blackhawks offense with two points apiece ... Goaltender CRISTOBAL HUET (six saves on nine shots) played the first period before being relieved by NIKOLAI KHABIBULIN (13 saves on 17 shots).

2/11/09 • CHICAGO 3, (AT) ATLANTA 1

Twenty-one seconds after surrendering a 1-0 lead, captain JONATHAN TOEWS netted the go-ahead power-play tally with 1:34 remaining in the second period and the Blackhawks stayed ahead for good, defeating the Atlanta Thrashers, 3-1, at Philips Arena ... PATRICK SHARP netted a power-play marker to open the scoring and center DAVE BOLLAND iced the game with a short-handed empty-netter; blueliner CAM BARKER dashed out two power-play assists ... Goaltender NIKOLAI KHABIBULIN turned aside 36 of the 37 shots he faced.

2/13/09 • (AT) ST. LOUIS 1, CHICAGO 0

After two scoreless periods, the Blackhawks allowed a power-play tally 57 seconds into the third period and never recovered, getting blanked, 1-0, by the St. Louis Blues at Scottrade Center ... Netminder CRISTOBAL HUET posted saves on 22 of the 23 shots he faced while Blues goaltender CHRIS MASON earned his second shutout over Chicago this season, notching 22 saves.

2/14/09 • (AT) CHICAGO 6, DALLAS 2

Forwards JONATHAN TOEWS (G, 2A) and MARTIN HAVLAT (2G, A) each collected three points to lead the Blackhawks to a 6-2 win over the Dallas Stars in the team's first game at the United Center in 24 days ... TROY BROUWER (G, A) and PATRICK KANE (2A) also collected multiple points for Chicago, which led 1-0 after 20 minutes of play, 3-0 after the second period and 5-0 2:19 into the final frame ... Goaltender CRISTOBAL HUET recorded 16 saves on 18 shots.

2/17/09 • CHICAGO 5, (AT) TAMPA BAY 3

Trailing 3-1 late in the second period, the Blackhawks pounded out four straight goals to skate away with a 5-3 come-from-behind victory over the Tampa Bay Lightning at St. Pete Time's Forum ... Forwards JONATHAN TOEWS (2G, A) and PATRICK KANE (G, 2A) each collected two points while DUNCAN KEITH (G, A) and MARTIN HAVLAT (2A) also chipped in multiple points for Chicago which overcame a natural hat trick by Lightning forward Steven Stamkos ... Goaltender CRISTOBAL HUET recorded 20 saves on 23 shots for the Blackhawks, who posted a season-high 49 shots.

2/19/09 • CHICAGO 4, (AT) FLORIDA 0

Goaltender CRISTOBAL HUET stopped all 31 shots he faced as the Blackhawks held a 1-0 lead for the majority of the game before blanking the Florida Panthers, 4-0, at BankAtlantic Center ... Left wing BEN EAGER netted two third-period goals while ANDREW LADD (GWG) and JONATHAN TOEWS (ENG) also found the back of the net; MARTIN HAVLAT and JAMES WISNIEWSKI each posted two assists.

2/21/09 • CHICAGO 3, (AT) DALLAS 1

The Blackhawks drew first blood with a late first-period power-play tally before posting two more markers in the second period to lift the club to a 3-1 win over the Dallas Stars at American Airlines Arena ... Nine different Chicago players found the scoresheet, which includes goals from JAMES WISNIEWSKI, PATRICK



2008-09 GAME SUMMARIES

KANE (GWG) and MATT WALKER, while netminder CRISTOBAL HUET posted 30 saves on 31 shots.

2/22/09 • MINNESOTA 2, (AT) CHICAGO 1

Chicago opened the scoring halfway through the game before allowing two consecutive goals, including the go-ahead marker 3:30 into the third period, en route to dropping a 2-1 decision against the Minnesota Wild at the United Center ... The Blackhawks, who received their only goal from captain JONATHAN TOEWS, outshot the Wild, 45-24 ... Netminder CRISTOBAL HUET accrued 22 saves on 24 shots.

2/24/09 • (AT) NASHVILLE 5, CHICAGO 3

Chicago opened up a 2-0 second-period lead and paced Nashville 3-1 entering the final 20 minutes of play before surrendering four third-period goals in a 5-3 loss at the Sommet Center ... Forwards DUSTIN BYFUGLIEN, MARTIN HAVLAT and PATRICK KANE all ticked the twine for the Blackhawks, while defenseman BRIAN CAMPBELL notched two assists ... Goaltender CRISTOBAL HUET recorded 24 saves on 29 shots.

2/27/09 • PITTSBURGH 5, (AT) CHICAGO 4

Captain JONATHAN TOEWS recorded the first hat trick of his professional career to help the Blackhawks rally from deficits of 2-0 and 4-2 before falling to the Pittsburgh Penguins, 5-4, in overtime at the United Center ... TOEWS matched a franchise record with three power-play markers in the contest while defenseman CAM BARKER posted a career best three assists; DAVE BOLLAND netted Chicago's other goal ... Netminder CRISTOBAL HUET notched 18 saves on 22 shots in 40:00 of action before being replaced by rookie ANTTI NIEMI; NIEMI suffered the loss in his NHL debut, despite posting saves on five of the six shots he faced.

3/1/09 • (AT) CHICAGO 4, LOS ANGELES 2

Chicago opened up leads of 2-0 and 3-1 in the first period before holding off the Los Angeles Kings for a 4-2 win at the United Center ... Forwards JONATHAN TOEWS and DUSTIN BYFUGLIEN and defenseman DUNCAN KEITH recorded first-period goals for Chicago, which paced the Kings, 3-2, after the opening 20 minutes ... Right wing MARTIN HAVLAT dished out two assists in the contest, which includes setting up center DAVE BOLLAND's power-play goal with 43 seconds remaining in regulation, which capped the scoring at 4-2 ... Netminder ANTTI NIEMI recorded his first NHL win in his first NHL start, notching 22 saves

on 24 shots, which includes all 15 he faced in the final two periods.

3/3/09 • (AT) CHICAGO 3, ANAHEIM 2 (OT)

The Blackhawks led 2-0 11:26 into the game before putting the Anaheim Ducks away, 3-2, in overtime at the United Center ... Right wing MARTIN HAVLAT netted the overtime-winner and added an assist, while TROY BROUWER and ANDREW LADD also lit the lamp ... Goaltender CRISTOBAL HUET recorded 26 saves on 28 shots.

3/7/09 • (AT) BOSTON 5, CHICAGO 3

Chicago surrendered a pair of goals 35 seconds apart in the second period to fall behind, 3-1, before dropping an eventual 5-3 decision to the Boston Bruins at TD Banknorth Garden ... Forwards JONATHAN TOEWS, KRIS VERSTEEG and PATRICK KANE all posted goals for Chicago, which closed the gap to 4-3 with 5:26 to play before surrendering an empty-net goal ... KANE and TOEWS also dished out assists while netminder CRISTOBAL HUET recorded 34 saves on 38 shots.

3/8/09 • COLORADO 5, (AT) CHICAGO 1

The Blackhawks found themselves trailing 2-0 after 20 minutes and never recovered en route to being defeated, 5-1, by the Colorado Avalanche at the United Center ... Captain JONATHAN TOEWS bagged Chicago's only goal, a marker at the 6:53 mark of the second period that slashed the deficit to 2-1 while goaltender ANTTI NIEMI accrued 24 saves on 29 shots in his second career NHL start.

3/11/09 • CHICAGO 3, (AT) CAROLINA 2 (SO)

The Blackhawks grabbed their first lead of the game early in the third period before putting away the Carolina Hurricanes, 3-2, in the shootout at the United Center ... Chicago trailed, 1-0, for the majority of the contest before tying things up late in the second period and pulling ahead early in the third frame; after allowing a last-minute goal in regulation to force overtime, the club earned its first shootout victory of the season on home ice ... Rookie KRIS VERSTEEG scored in regulation and posted the shootout-deciding goal, the first of his career; rookie TROY BROUWER also tallied in regulation while forwards JONATHAN TOEWS and PATRICK KANE also dented the net in the shootout ... Goaltender CRISTOBAL HUET posted 29 saves on 31 shots in regulation and overtime and thwarted two of the four attempts he faced in the shootout.

2008-09 GAME SUMMARIES

3/13/09 • COLUMBUS 5, (AT) CHICAGO 3

The Blackhawks erased a 2-0 first period deficit before falling in another two-goal deficit en route to a 5-3 loss to the Columbus Blue Jackets at the United Center ... Defenseman BRENT SEABROOK and rookie KRIS VERSTEEG each collected a goal and an assist while blueliner DUNCAN KEITH posted two helpers; netminder CRISTOBAL HUET notched 17 saves on 21 shots.

3/15/09: NY ISLANDERS 4, (AT) CHICAGO 2

Rookie KRIS VERSTEEG tied the game at one apiece late in the second period before Chicago surrendered three unanswered goals on the way to a 4-2 loss against the New York Islanders at the United Center ... Right wing PATRICK KANE netted a power-play goal with 1:43 remaining in regulation to cap the final score at 4-2, while NIKOLAI KHABIBULIN made his first start since Feb. 11, notching 15 saves on 19 shots.

3/17/09 • (AT) NEW JERSEY 3, CHICAGO 2

The Blackhawks' late rally couldn't stop NHL history from being made as goaltender Martin Brodeur established a league record with his 552nd career win in New Jersey's 3-2 victory at the Prudential Center ... Chicago trailed 38 seconds into the game and fell behind 2-0 6:01 into the contest before the Devils opened up a 3-0 lead with 3:04 remaining in the second period ... Defenseman CAM BARKER (PP) and right wing DUSTIN BYFUGLIEN posted third-period goals for Chicago while goaltender NIKOLAI KHABIBULIN notched 27 saves on 30 shots in the loss.

3/18/09 • (AT) COLUMBUS 4, CHICAGO 3 (OT)

Sophomores PATRICK KANE and JONATHAN TOEWS each collected a goal and an assist but it wasn't enough as the Blackhawks fell, 4-3, in overtime against the Columbus Blue Jackets at Nationwide Arena. Center DAVE BOLLAND opened the scoring 60 seconds into the overtime loss, which featured four lead changes between the clubs. Netminder CRISTOBAL HUET tallied 24 saves on 28 shots.

3/20/09 • EDMONTON 5, (AT) CHICAGO 4 (SO)

Chicago erased four one-goal deficits before dropping a 5-4 shootout decision to the Edmonton Oilers at the United Center. Forwards MARTIN HAVLAT and DAVE BOLLAND each collected a goal and an assist while defensemen DUNCAN KEITH and BRENT SEABROOK each tallied two helpers. Goaltender NIKOLAI KHABIBULIN recorded 27 saves on 31 shots in regulation and overtime before allowing goals on both shootout attempts he faced.

3/22/09 • (AT) CHICAGO 4, LOS ANGELES 1

The Blackhawks led 2-0 early in the second period before holding off the Los Angeles Kings' late charge with two empty-net goals en route to snapping a season-high five-game losing streak with a 4-1 win at the United Center. Right wing PATRICK SHARP collected two goals and three assists, while defenseman DUNCAN KEITH dished out three assists; right wing MARTIN HAVLAT bagged two goals. Netminder NIKOLAI KHABIBULIN posted 14 saves on 15 shots, a season-low by a Blackhawks opponent.

3/25/09 • (AT) CHICAGO 6, SAN JOSE 5 (SO)

The Blackhawks led 4-1 8:27 into the second period before using the shootout to earn a 6-5 win over the San Jose Sharks at the United Center. The Sharks outscored the Blackhawks, 4-1, over the final 31:33 of regulation before shootout goals by PATRICK KANE and JONATHAN TOEWS and two shootout saves by NIKOLAI KHABIBULIN iced the victory. DAVE BOLLAND (3A), ANDREW LADD (2G), CAM BARKER (2A) and MARTIN HAVLAT (G, A) all collected multiple points while KHABIBULIN posted 23 saves on 28 shots in regulation and overtime.

3/27/09 • (AT) CHICAGO 3, NEW JERSEY 2 (OT)

The Blackhawks earned their first victory against the New Jersey Devils in over 10 years, snapping a skid of 11 consecutive winless contests (0-8-3) with a 3-2 overtime win at the United Center. Defenseman BRENT SEABROOK ended the drought with 1:24 remaining in overtime, while MARTIN HAVLAT and KRIS VERSTEEG also dented the net. HAVLAT's goal evened the contest with 5:37 remaining in the second period. NIKOLAI KHABIBULIN accrued 28 saves on 30 shots to earn his 20th win of the season.

3/29/09 • VANCOUVER 4, (AT) CHICAGO 0

The Blackhawks outshot Vancouver, 26-23, but couldn't crack netminder Roberto Luongo as they were shut out, 4-0, at the United Center. Chicago fell behind 3:22 into the contest and never recovered while goaltender NIKOLAI KHABIBULIN registered 19 saves on 23 shots. The Blackhawks (63) and Canucks (35) combined for 98 penalty minutes, 90 of which were accrued in the third period.

3/31/09 • (AT) MONTREAL 4, CHICAGO 1

Chicago fell behind 3-0 before finally denting the net with 7:42 remaining in regulation on the way to a 4-1 loss against the Montreal Canadiens at the Bell Centre. Right wing PATRICK SHARP netted the

2008-09 GAME SUMMARIES

Blackhawks' only goal with assists from defenseman BRIAN CAMPBELL and center SAMMY PAHLSSON while netminder CRISTOBAL HUET posted 29 saves on 33 shots in the loss.

4/1/09 • (AT) CHICAGO 3, ST. LOUIS 1

The Blackhawks opened up a 2-0 first-period lead and never looked back, earning a 3-1 win over the St. Louis Blues at the United Center ... Goaltender NIKOLAI KHABIBULIN held a shutout for 59:58 of the contest before surrendering a goal in the final seconds of the contest ... Forwards JONATHAN TOEWS, SAMMY PAHLSSON and COLIN FRASER (SHG) netted goals.

4/3/09 • (AT) CHICAGO 3, NASHVILLE 1

The Blackhawks punched their ticket to the 2009 Stanley Cup Playoffs, using a 3-1 victory over the Nashville Predators at the United Center to earn their first postseason berth in seven years ... Captain JONATHAN TOEWS snapped a 1-1 tie midway through the second period while SAMMY PAHLSSON and MARTIN HAVLAT (ENG) also lit the lamp ... Goaltender NIKOLAI KHABIBULIN notched 25 saves on 26 shots.

4/5/09 • CHICAGO 1, (AT) COLUMBUS 0 (OT)

After 60 minutes of scoreless hockey, rookie KRIS VERSTEEG tallied 3:10 into overtime to lift Chicago to a 1-0 win over the Columbus Blue Jackets at Nationwide Arena ... NIKOLAI KHABIBULIN earned the 40th shutout of his NHL career and second of the season, turning aside all 20 shots he faced, while ANDREW LADD tallied an assist on VERSTEEG's marker.

4/7/09 • CHICAGO 4, (AT) NASHVILLE 2

The Blackhawks grabbed a 2-1 lead with a pair of goals 50 seconds into the second period and never looked back, defeating the Nashville Predators, 4-2, at the Sommet Center ... Linemates PATRICK KANE (G, A), MARTIN HAVLAT (G, A) and JONATHAN TOEWS (G) all found the scoresheet and recorded a +3 rating while DUSTIN BYFUGLIEN also tallied in the win ... Goaltender NIKOLAI KHABIBULIN accrued 22 saves on 24 shots.

4/8/09 • COLUMBUS 4, (AT) CHICAGO 3 (SO)

The Blackhawks led 2-0 at the end of the first period and 3-2 heading into the third stanza, but couldn't hang on as they suffered a 4-3 shootout loss against the Columbus Blue Jackets at the United Center ... With the point, Chicago hit 100 for the season,

marking the seventh time in franchise history the team has reached the century mark and the first in 16 years (1992-93) ... Defenseman DUNCAN KEITH dished out two assists in the loss while blueliner BRENT SEABROOK and forwards MARTIN HAVLAT and DAVE BOLLAND all notched goals ... Goaltender NIKOLAI KHABIBULIN accrued 19 saves on 22 shots in regulation and overtime before thwarting one of two shootout attempts.

4/11/09 • CHICAGO 4, (AT) DETROIT 2

Right wing DUSTIN BYFUGLIEN's penalty shot goal with 28 seconds remaining in regulation snapped a 2-2 tie and lifted the Blackhawks to a 4-2 win over the Detroit Red Wings at Joe Louis Arena ... Defenseman NIKLAS HJALMARSSON's first career NHL tally opened the scoring 16 seconds into the contest before left wing BEN EAGER's 11th marker of the campaign tied the contest at a two apiece 8:53 into the third period; ANDREW LADD, who picked up an assist on EAGER's goal, iced the game with an empty-netter at the 19:49 mark of the final frame ... Goaltender CRISTOBAL HUET notched 21 saves on 23 shots in the win, his first since March 11.

4/12/09 • (AT) CHICAGO 3, DETROIT 0

The Blackhawks closed out their regular-season slate, riding a 37-save shutout performance by NIKOLAI KHABIBULIN to best the Detroit Red Wings, 3-0, in front of 22,376 fans at the United Center ... Captain JONATHAN TOEWS potted his team-leading 34th goal of the season while left wing ANDREW LADD (GWG) and center DAVE BOLLAND (PPG) also tickled the twine.




KRIS
VERSTEEG

2008-09 GAME-BY-GAME

| GM | DATE | OPPONENT | RESULT | RECORD | GOALIE | ATTENDANCE | GWG | |
|----|-------|---------------|---------|--------|----------|---------------------|--------|-----------|
| 1 | 10/10 | @ New York R. | L | 2-4 | 00-01-00 | HUET | 18,200 | Dubinsky |
| 2 | 10/11 | @ Washington | L | 2-4 | 00-02-00 | KHABIBULIN | 18,277 | Laich |
| 3 | 10/13 | NASHVILLE | L* (SO) | 2-3 | 00-02-01 | HUET | 21,712 | Peverley |
| 4 | 10/26 | PHOENIX | W | 4-1 | 01-02-01 | KHABIBULIN | 20,522 | SHARP |
| 5 | 10/18 | @ St. Louis | OTL* | 3-4 | 01-02-02 | KHABIBULIN | 19,150 | Oshie |
| 6 | 10/19 | VANCOUVER | W | 4-2 | 02-02-02 | HUET | 21,193 | KANE |
| 7 | 10/22 | EDMONTON | W | 3-0 | 03-02-02 | KHABIBULIN | 21,168 | SHARP |
| 8 | 10/25 | DETROIT | L* (SO) | 5-6 | 03-02-03 | KHABIBULIN | 22,690 | Hossa |
| 9 | 10/27 | @ Minnesota | L | 2-3 | 03-03-03 | HUET | 18,568 | Burns |
| 10 | 10/31 | DALLAS | W | 5-2 | 04-03-03 | KHABIBULIN | 21,212 | SOPEL |
| 11 | 11/1 | @ Columbus | W* (SO) | 4-3 | 05-03-03 | HUET | 14,680 | TOEWS |
| 12 | 11/3 | COLORADO | W | 6-2 | 06-03-03 | KHABIBULIN | 21,142 | BARKER |
| 13 | 11/9 | CALGARY | W | 6-1 | 07-03-03 | HUET | 21,169 | JOHNSON |
| 14 | 11/12 | BOSTON | L* (SO) | 1-2 | 07-03-04 | KHABIBULIN | 22,092 | Axelsson |
| 15 | 11/14 | ST. LOUIS | OTL* | 3-4 | 07-03-05 | KHABIBULIN | 22,260 | McDonald |
| 16 | 11/16 | SAN JOSE | L | 5-6 | 07-04-05 | HUET | 21,181 | Setoguchi |
| 17 | 11/18 | @ Phoenix | W* (SO) | 3-2 | 08-04-05 | KHABIBULIN | 14,682 | TOEWS |
| 18 | 11/20 | @ Dallas | W | 6-3 | 09-04-05 | KHABIBULIN | 18,027 | VERSTEEG |
| 19 | 11/22 | @ Toronto | W* (OT) | 5-4 | 10-04-05 | KHABIBULIN | 19,474 | BOLLAND |
| 20 | 11/26 | @ San Jose | OTL* | 2-3 | 10-05-06 | HUET | 17,496 | Thornton |
| 21 | 11/28 | @ Anaheim | L | 0-1 | 10-06-06 | HUET | 16,994 | Getzlaf |
| 22 | 11/29 | @ Los Angeles | L | 2-5 | 10-07-06 | HUET | 16,147 | Armstrong |
| 23 | 12/3 | ANAHEIM | W | 4-2 | 11-07-06 | HUET | 21,574 | TOEWS |
| 24 | 12/6 | @ Detroit | L* (SO) | 4-5 | 11-07-07 | HUET | 20,066 | Datsyuk |
| 25 | 12/7 | PHOENIX | W | 7-1 | 12-07-07 | HUET | 21,217 | TOEWS |
| 26 | 12/10 | OTTAWA | W | 2-0 | 13-07-07 | HUET | 21,614 | KANE |
| 27 | 12/12 | @ Colorado | W | 4-3 | 14-07-07 | KHABIBULIN | 17,569 | BYFUGLIEN |
| 28 | 12/14 | COLUMBUS | W | 3-1 | 15-07-07 | HUET | 21,379 | HAVLAT |
| 29 | 12/16 | @ Edmonton | W | 9-2 | 16-07-07 | KHABIBULIN | 16,839 | CAMPBELL |
| 30 | 12/19 | @ Calgary | W* (OT) | 3-2 | 17-07-07 | KHABIBULIN | 19,289 | KEITH |
| 31 | 12/20 | @ Vancouver | W | 3-1 | 18-07-07 | HUET | 18,630 | SHARP |
| 32 | 12/26 | PHILADELPHIA | W | 5-1 | 19-07-07 | KHABIBULIN | 22,712 | SHARP |
| 33 | 12/28 | @ Minnesota | W | 4-1 | 20-07-07 | HUET | 18,568 | BYFUGLIEN |
| 34 | 12/30 | @ Detroit | L | 0-4 | 20-08-07 | KHABIBULIN | 20,066 | Datsyuk |
| 35 | 1/1 | DETROIT | L | 4-6 | 20-09-07 | HUET/ KHABIBULIN | 40,818 | Rafalski |
| 36 | 1/4 | CALGARY | W | 5-2 | 21-09-07 | KHABIBULIN | 22,146 | VERSTEEG |
| 37 | 1/6 | @ Phoenix | W | 6-0 | 22-09-07 | HUET | 14,651 | BURISH |
| 38 | 1/8 | @ Colorado | L | 1-2 | 22-10-07 | KHABIBULIN | 15,174 | Wolski |
| 39 | 1/10 | @ Nashville | L | 1-4 | 22-11-07 | HUET | 16,802 | Weber |
| 40 | 1/11 | NASHVILLE | W | 3-1 | 23-11-07 | KHABIBULIN | 21,666 | BOLLAND |
| 41 | 1/14 | BUFFALO | W | 4-1 | 24-11-07 | HUET | 21,684 | TOEWS |

A NIGHT TO REMEMBER

Captain Jonathan Toews notched his first-career hat trick Feb. 27, 2009 against PIT, becoming the first Blackhawk to record a hat trick since Dustin Byfuglien scored three goals against PHX on Nov. 30, 2007.



2008-09 GAME-BY-GAME

| GM | DATE | OPPONENT | RESULT | RECORD | GOALIE | ATTENDANCE | GWG | |
|----|------|---------------|---------|--------|----------|---------------------|--------|-------------|
| 42 | 1/16 | NEW YORK R | OTL* | 2-3 | 24-11-08 | KHABIBULIN | 22,624 | Drury |
| 43 | 1/17 | @ St. Louis | W* (OT) | 2-1 | 25-11-08 | HUET | 19,250 | HAVLAT |
| 44 | 1/19 | MINNESOTA | L | 1-4 | 25-11-08 | KHABIBULIN | 21,320 | Zidlicky |
| 45 | 1/21 | ST. LOUIS | L | 0-2 | 25-12-08 | HUET | 22,299 | Woywitka |
| 46 | 1/28 | @ Anaheim | W | 3-2 | 26-13-08 | KHABIBULIN | 17,193 | TOEWS |
| 47 | 1/29 | @ Los Angeles | L | 2-5 | 26-13-08 | HUET | 18,118 | O'Sullivan |
| 48 | 1/31 | @ San Jose | W | 4-2 | 27-14-08 | KHABIBULIN | 17,496 | TOEWS |
| 49 | 2/3 | @ Edmonton | W | 3-1 | 28-14-08 | HUET | 16,839 | BOLLAND |
| 50 | 2/5 | @ Calgary | W | 5-2 | 29-14-08 | KHABIBULIN | 19,289 | BURISH |
| 51 | 2/7 | @ Vancouver | L | 3-7 | 29-14-08 | HUET/ KHABIBULIN | 18,630 | Sundin |
| 52 | 2/11 | @ Atlanta | W | 3-1 | 30-15-08 | KHABIBULIN | 14,029 | TOEWS |
| 53 | 2/13 | @ St. Louis | L | 0-1 | 30-15-08 | HUET | 19,150 | Boyes |
| 54 | 2/14 | DALLAS | W | 6-2 | 31-16-08 | HUET | 22,704 | HAVLAT |
| 55 | 2/17 | @ Tampa Bay | W | 5-3 | 32-16-08 | HUET | 15,431 | BOLLAND |
| 56 | 2/19 | @ Florida | W | 4-0 | 33-16-08 | HUET | 16,133 | LADD |
| 57 | 2/21 | @ Dallas | W | 3-1 | 34-16-08 | HUET | 18,584 | KANE |
| 58 | 2/22 | MINNESOTA | L | 1-2 | 34-16-08 | HUET | 22,443 | Olivecky |
| 59 | 2/24 | @ Nashville | L | 3-5 | 34-17-08 | HUET | 15,075 | Ward |
| 60 | 2/27 | PITTSBURGH | OTL* | 4-5 | 34-18-09 | HUET/ NIEMI | 22,689 | Malkin |
| 61 | 3/1 | LOS ANGELES | W | 4-2 | 35-18-09 | NIEMI | 21,386 | BYFUGLIEN |
| 62 | 3/3 | ANAHEIM | W* (OT) | 3-2 | 36-18-09 | HUET | 21,619 | HAVLAT |
| 63 | 3/7 | @ Boston | L | 3-5 | 36-18-09 | HUET | 17,565 | Kessel |
| 64 | 3/8 | COLORADO | L | 1-5 | 36-19-09 | NIEMI | 22,121 | Stewart |
| 65 | 3/11 | CAROLINA | W* (SO) | 3-2 | 37-20-09 | HUET | 21,513 | VERSTEEG |
| 66 | 3/13 | COLUMBUS | L | 3-5 | 37-20-09 | HUET | 22,176 | Torres |
| 67 | 3/15 | NEW YORK ISL. | L | 2-4 | 37-21-09 | KHABIBULIN | 22,140 | Nielsen |
| 68 | 3/17 | @ New Jersey | L | 2-3 | 37-22-09 | KHABIBULIN | 17,625 | Gionta |
| 69 | 3/18 | @ Columbus | OTL* | 3-4 | 37-22-10 | HUET | 15,190 | Vermette |
| 70 | 3/20 | EDMONTON | L* (SO) | 4-5 | 37-22-11 | KHABIBULIN | 22,151 | O'Sullivan |
| 71 | 3/22 | LOS ANGELES | W | 4-1 | 38-22-11 | KHABIBULIN | 21,629 | HAVLAT |
| 72 | 3/25 | SAN JOSE | W* (SO) | 6-5 | 39-22-11 | KHABIBULIN | 21,812 | KANE |
| 73 | 3/27 | NEW JERSEY | W* (OT) | 3-2 | 40-22-11 | KHABIBULIN | 21,617 | SEABROOK |
| 74 | 3/29 | VANCOUVER | L | 0-4 | 40-23-11 | KHABIBULIN | 21,673 | Sedin |
| 75 | 3/31 | @ Montreal | L | 1-4 | 40-24-11 | HUET | 21,273 | Latendresse |
| 76 | 4/1 | ST. LOUIS | W | 3-1 | 41-24-11 | KHABIBULIN | 21,548 | PAHLSSON |
| 77 | 4/3 | NASHVILLE | W | 3-1 | 42-24-11 | KHABIBULIN | 21,628 | TOEWS |
| 78 | 4/5 | @ Columbus | W* (OT) | 1-0 | 43-24-11 | KHABIBULIN | 15,957 | VERSTEEG |
| 79 | 4/7 | @ Nashville | W | 4-2 | 44-24-11 | KHABIBULIN | 17,113 | KANE |
| 80 | 4/8 | COLUMBUS | L* (SO) | 3-4 | 44-24-12 | KHABIBULIN | 21,536 | Tyutin |
| 81 | 4/11 | @ Detroit | W | 4-2 | 45-24-12 | HUET | 20,066 | BYFUGLIEN |
| 82 | 4/12 | DETROIT | W | 3-0 | 46-24-12 | KHABIBULIN | 22,376 | LADD |

* INDICATES OVERTIME GAME

HITTING THE CENTURY MARK

Goaltender Cristobal Huet recorded his 100th career victory at DAL on Feb. 21, 2009. Huet made 30 saves on 31 shots, helping the Blackhawks complete a season sweep of the Stars.



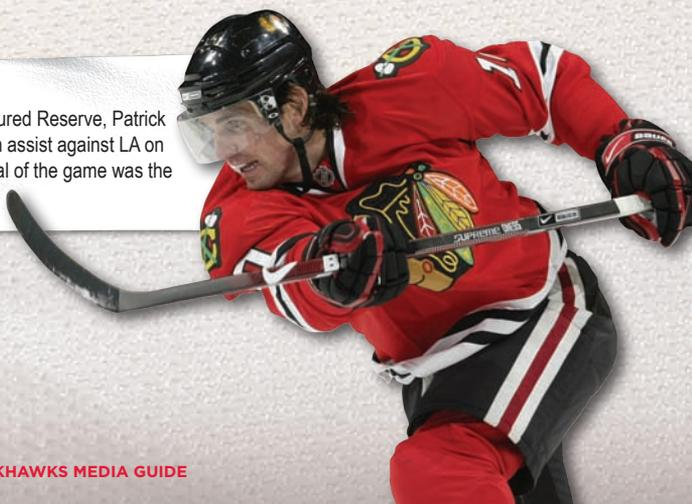
2008-09 TEAM SCORING

| PLAYER | POS | GP | G | A | P | +/- | PIM | PP | SH | GW | S | S% | TOI/G |
|--------------------|-----|----|----|----|----|-----|-----|----|----|----|-----|------|-------|
| MARTIN HAVLAT | R | 81 | 29 | 48 | 77 | 29 | 30 | 5 | 0 | 5 | 249 | 11.6 | 17:23 |
| PATRICK KANE | R | 80 | 25 | 45 | 70 | -2 | 42 | 13 | 0 | 4 | 254 | 9.8 | 18:39 |
| JONATHAN TOEWS | C | 82 | 34 | 35 | 69 | 12 | 51 | 12 | 0 | 7 | 195 | 17.4 | 18:37 |
| KRIS VERSTEEG | R | 78 | 22 | 31 | 53 | 15 | 55 | 6 | 4 | 3 | 139 | 15.8 | 17:02 |
| BRIAN CAMPBELL | D | 82 | 7 | 45 | 52 | 5 | 22 | 4 | 0 | 1 | 108 | 6.5 | 22:34 |
| ANDREW LADD | L | 82 | 15 | 34 | 49 | 26 | 28 | 0 | 0 | 2 | 195 | 7.7 | 14:23 |
| DAVE BOLLAND | C | 81 | 19 | 28 | 47 | 19 | 52 | 2 | 2 | 4 | 111 | 17.1 | 16:26 |
| PATRICK SHARP | R | 61 | 26 | 18 | 44 | 6 | 41 | 9 | 0 | 4 | 184 | 14.1 | 17:58 |
| DUNCAN KEITH | D | 77 | 8 | 36 | 44 | 33 | 60 | 2 | 1 | 1 | 173 | 4.6 | 25:34 |
| CAMERON BARKER | D | 68 | 6 | 34 | 40 | -6 | 65 | 5 | 0 | 1 | 101 | 5.9 | 18:20 |
| DUSTIN BYFUGLIEN | R | 77 | 15 | 16 | 31 | 7 | 81 | 3 | 0 | 4 | 202 | 7.4 | 14:52 |
| TROY BROUWER | R | 69 | 10 | 16 | 26 | 7 | 50 | 4 | 1 | 0 | 126 | 7.9 | 15:05 |
| BRENT SEABROOK | D | 82 | 8 | 18 | 26 | 23 | 62 | 3 | 1 | 1 | 132 | 6.1 | 23:19 |
| SAMUEL PAHLSSON | C | 65 | 7 | 11 | 18 | -17 | 34 | 1 | 0 | 2 | 88 | 8.0 | 18:17 |
| COLIN FRASER | C | 81 | 6 | 11 | 17 | 3 | 55 | 0 | 1 | 0 | 67 | 9.0 | 10:53 |
| BEN EAGER | L | 75 | 11 | 4 | 15 | 1 | 161 | 0 | 0 | 0 | 80 | 13.8 | 8:31 |
| MATT WALKER | D | 65 | 1 | 13 | 14 | 7 | 79 | 0 | 0 | 0 | 83 | 1.2 | 16:37 |
| ADAM BURISH | R | 66 | 6 | 3 | 9 | 3 | 93 | 0 | 0 | 2 | 83 | 7.2 | 9:12 |
| AARON JOHNSON | D | 38 | 3 | 5 | 8 | 19 | 33 | 0 | 0 | 1 | 27 | 11.1 | 14:08 |
| NIKLAS HJALMARSSON | D | 21 | 1 | 2 | 3 | 4 | 0 | 0 | 0 | 0 | 15 | 6.7 | 14:59 |
| BRENT SOPEL | D | 23 | 1 | 1 | 2 | -4 | 8 | 0 | 0 | 1 | 15 | 6.7 | 13:48 |
| JACK SKILLE | R | 8 | 1 | 0 | 1 | -3 | 5 | 0 | 0 | 0 | 14 | 7.1 | 9:26 |
| JACOB DOWELL | C | 1 | 0 | 0 | 0 | 1 | 2 | 0 | 0 | 0 | 0 | 0.0 | 13:37 |
| PASCAL PELLETIER | L | 7 | 0 | 0 | 0 | -4 | 0 | 0 | 0 | 0 | 7 | 0.0 | 9:08 |
| JORDAN HENDRY | D | 9 | 0 | 0 | 0 | -1 | 4 | 0 | 0 | 0 | 1 | 0.0 | 10:06 |
| TIM BRENT | C | 2 | 0 | 0 | 0 | 0 | 2 | 0 | 0 | 0 | 0 | 0.0 | 8:20 |

| GOALTENDER | GP | MINS | AVG | W | L | OT | EN | SO | GA | SA | SV% | G | A | PIM |
|--------------------|----|------|------|----|----|----|----|----|----|------|------|---|---|-----|
| NIKOLAI KHABIBULIN | 42 | 2467 | 2.33 | 25 | 8 | 7 | - | 3 | 96 | 1192 | .919 | 0 | 2 | 8 |
| CRISTOBAL HUET | 41 | 2351 | 2.53 | 20 | 15 | 4 | - | 3 | 99 | 1087 | .909 | 0 | 0 | 2 |
| ANTTI NIEMI | 3 | 141 | 3.40 | 1 | 1 | 1 | - | 0 | 8 | 59 | .864 | 0 | 0 | 0 |

A SHARP RETURN

In his first game back from Injured Reserve, Patrick Sharp tallied two goals and an assist against LA on March 22. Sharp's second goal of the game was the 100th of his career.



2008-09
REVIEW

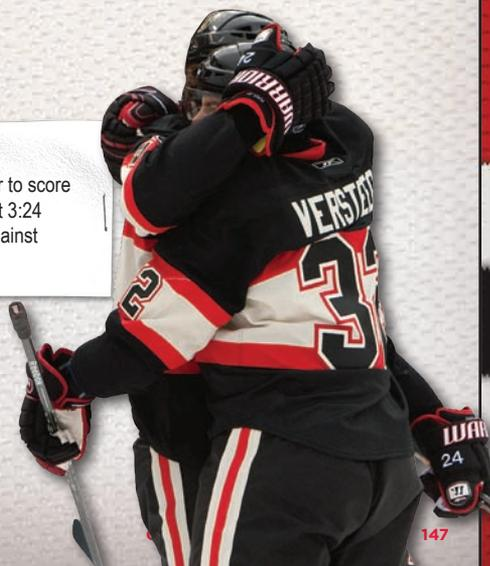
2008-09 HOME/AWAY SCORING

| Player | HOME | | | | | ROAD | | | | |
|--------------------|------|----|----|----|-----|------|----|----|----|-----|
| | GP | G | A | P | +/- | GP | G | A | P | +/- |
| MARTIN HAVLAT | 40 | 21 | 30 | 51 | 25 | 41 | 8 | 18 | 26 | 4 |
| JONATHAN TOEWS | 41 | 17 | 21 | 38 | 5 | 41 | 17 | 14 | 31 | 7 |
| PATRICK SHARP | 30 | 15 | 11 | 26 | 9 | 31 | 11 | 7 | 18 | -3 |
| KRIS VERSTEEG | 40 | 12 | 16 | 28 | 8 | 38 | 10 | 15 | 25 | 7 |
| DAVE BOLLAND | 40 | 11 | 14 | 25 | 19 | 41 | 8 | 14 | 22 | 0 |
| ANDREW LADD | 41 | 10 | 18 | 28 | 19 | 41 | 5 | 16 | 21 | 7 |
| PATRICK KANE | 40 | 8 | 26 | 34 | -1 | 40 | 17 | 19 | 36 | -1 |
| BRENT SEABROOK | 41 | 7 | 12 | 19 | 23 | 41 | 1 | 6 | 7 | 0 |
| DUSTIN BYFUGLIEN | 41 | 7 | 10 | 17 | 10 | 36 | 8 | 6 | 14 | -3 |
| TROY BROUWER | 33 | 6 | 8 | 14 | 5 | 36 | 4 | 8 | 12 | 2 |
| SAMUEL PAHLSSON | 36 | 5 | 4 | 9 | -2 | 29 | 2 | 7 | 9 | -15 |
| CAM BARKER | 33 | 4 | 17 | 21 | -6 | 35 | 2 | 17 | 19 | 0 |
| BEN EAGER | 37 | 4 | 1 | 5 | -4 | 38 | 7 | 3 | 10 | 5 |
| BRIAN CAMPBELL | 41 | 3 | 14 | 17 | 2 | 41 | 4 | 31 | 35 | 3 |
| COLIN FRASER | 40 | 3 | 6 | 9 | 0 | 41 | 3 | 5 | 8 | 3 |
| AARON JOHNSON | 21 | 3 | 3 | 6 | 15 | 17 | 0 | 2 | 2 | 4 |
| DUNCAN KEITH | 37 | 2 | 23 | 25 | 23 | 40 | 6 | 13 | 19 | 10 |
| BRENT SOPEL | 12 | 1 | 1 | 2 | 2 | 11 | 0 | 0 | 0 | -6 |
| ADAM BURISH | 35 | 1 | 0 | 1 | -1 | 31 | 5 | 3 | 8 | 4 |
| MATT WALKER | 29 | 0 | 4 | 4 | 2 | 36 | 1 | 9 | 10 | 5 |
| NIKLAS HJALMARSSON | 14 | 0 | 2 | 2 | 1 | 7 | 1 | 0 | 1 | 3 |
| PASCAL PELLETIER | 5 | 0 | 0 | 0 | -4 | 2 | 0 | 0 | 0 | 0 |
| JACOB DOWELL | 0 | 0 | 0 | 0 | 0 | 1 | 0 | 0 | 0 | 1 |
| TIM BRENT | 2 | 0 | 0 | 0 | 0 | 0 | 0 | 0 | 0 | 0 |
| JORDAN HENDRY | 6 | 0 | 0 | 0 | 0 | 3 | 0 | 0 | 0 | -1 |
| JACK SKILLE | 5 | 0 | 0 | 0 | -1 | 3 | 1 | 0 | 1 | -2 |

| Player | HOME | | | | | ROAD | | | | |
|--------------------|------|------|--------|------|----|------|------|---------|------|----|
| | GP | MINS | W-L-T | GAA | SO | GP | MINS | W-L-T | GAA | SO |
| NIKOLAI KHABIBULIN | 29 | 1299 | 13-2-6 | 2.12 | 2 | 20 | 1170 | 12-6-1 | 2.65 | 1 |
| CRISTOBAL HUET | 17 | 988 | 10-5-1 | 2.43 | 1 | 24 | 1363 | 10-10-3 | 2.60 | 2 |
| ANTTI NIEMI | 3 | 141 | 1-1-1 | 8 | 0 | - | - | - | - | - |

VERSTEEG MAKES HISTORY

Left wing Kris Versteeg became the first player to score a goal at Wrigley Field when he dented the net 3:24 into the NHL Winter Classic 2009 on Jan. 1 against DET. Versteeg finished with two points (G, A).



2008-09 STATISTICAL REVIEW

CATEGORY

| | W | L | OTL |
|----------------------------|----|-----|-----|
| Overall Record | 46 | 24 | 12 |
| Home Record | 24 | 9 | 8 |
| Road Record | 22 | 15 | 4 |
| One-Goal Games | 12 | 19 | - |
| Two-Goal Games | 16 | 8 | - |
| Three-Goal Games | 18 | 9 | - |
| Scoring First | 33 | 5 | 5 |
| Opponent Scores First | 13 | 19 | 7 |
| Leading After 1 Period | 25 | 3 | 4 |
| Trailing After 1 Period | 10 | 13 | 4 |
| Tied After 1 Period | 11 | 8 | 4 |
| Leading After 2 Periods | 35 | 2 | 4 |
| Trailing After 2 Periods | 3 | 17 | 4 |
| Tied After 2 Periods | 8 | 5 | 4 |
| Overtime Record: 2008-09 | 10 | 12 | - |
| Overtime Record: Franchise | 83 | 102 | - |
| Outshooting Opponent | 34 | 14 | 6 |
| Outshot by Opponent | 10 | 10 | 6 |
| Even Shots | 2 | 0 | 0 |
| vs. Northeast | 3 | 2 | 1 |
| vs. Atlantic | 2 | 3 | 2 |
| vs. Southeast | 4 | 1 | 0 |
| vs. EASTERN CONFERENCE | 9 | 6 | 3 |
| vs. Central | 10 | 7 | 7 |
| vs. Pacific | 15 | 4 | 1 |
| vs. Northwest | 12 | 7 | 1 |
| vs. WESTERN CONFERENCE | 37 | 18 | 9 |

MONTHLY

| | W | L | OTL |
|----------|----|---|-----|
| October | 4 | 3 | 3 |
| November | 6 | 3 | 3 |
| December | 10 | 1 | 1 |
| January | 7 | 6 | 1 |
| February | 7 | 4 | 1 |
| March | 6 | 7 | 2 |
| April | 6 | 0 | 1 |

SITUATIONAL

| | GF | GA |
|-----------|-----|-----|
| 5 on 5 | 153 | 130 |
| 5 on 4 | 64 | 5 |
| 5 on 3 | 6 | 0 |
| 4 on 4 | 12 | 5 |
| 4 on 3 | 0 | 0 |
| 3 on 3 | 0 | 0 |
| 3 on 4 | 0 | 4 |
| 3 on 5 | 0 | 4 |
| 4 on 5 | 8 | 55 |
| Empty Net | 16 | 6 |
| Pen. Shot | 1 | 0 |
| Totals | 260 | 209 |

GOALS BY PERIOD

| | 1 | 2 | 3 | P/OT | T |
|------------|----|----|----|------|-----|
| Blackhawks | 85 | 83 | 86 | 6 | 260 |
| Opponents | 71 | 67 | 66 | 5 | 209 |

SHOTS BY PERIOD

| | 1 | 2 | 3 | P/OT | T |
|------------|-----|-----|-----|------|------|
| Blackhawks | 891 | 900 | 860 | 42 | 2693 |
| Opponents | 781 | 786 | 712 | 51 | 2330 |

POWER PLAY

| | GP | ATT | PCT |
|---------|----|-----|------|
| Overall | 82 | 365 | 18.9 |
| Home | 41 | 215 | 17.2 |
| Road | 41 | 150 | 21.3 |

PENALTY KILLING

| | GP | ATT | PCT |
|---------|----|-----|------|
| Overall | 82 | 330 | 80.6 |
| Home | 41 | 165 | 80.6 |
| Road | 41 | 165 | 80.6 |

PENALTIES

| | GP | MIN | AVG |
|---------|----|------|------|
| Overall | 82 | 1129 | 14.1 |

GATE NATIONAL RECOGNITION



2008-09 BLACKHAWKS NATIONAL RECOGNITION NOTES

- Forbes.com calls the Blackhawks organization, "The Greatest Sports-Business Turnaround Ever."
- The Blackhawks finish first among Chicago professional sports organizations, and 21st overall, in ESPN The Magazine's 2009 Ultimate Standings. Chicago made the largest jump of any team from 2008 to 2009, rising from #88 last year after placing 118th in 2007.
- The Blackhawks organization (Professional Sports Team of the Year) and Chairman Rocky Wirtz (Sports Executive of the Year) finish as finalists at the 2009 Sports Business Awards Gala, presented by Street & Smith's SportsBusiness Journal and SportsBusiness Daily.
- The Blackhawks' jersey is ranked No. 1 in the NHL by *The Hockey News*.



2008-09 MONTHLY BREAKDOWN

OCTOBER: 4-3-3 (4-0-2 at home, 0-3-1 on road) • **OVERALL:** 4-3-3 (4-0-2 at home, 0-3-1 on road)

| Date | OPP | Scoring By Period | | | | | Shots By Period | | | | | PP | PIM | GWG | GOALIE (Saves-Shots) | Attn. |
|---------------|-----|--------------------------|---|----|----|----|------------------------|-----|----|----|-----|-------------|------------|---------------------------------|-------------------------------------|--------|
| | | 1 | 2 | 3 | OT | F | 1 | 2 | 3 | OT | F | | | | | |
| 10/10 | CHI | 1 | 0 | 1 | 0 | 2 | 8 | 11 | 13 | 0 | 32 | 0-3 | 5-16 | | Huet (25-29) | 18,200 |
| | NYR | 1 | 2 | 1 | 0 | 4 | 10 | 12 | 7 | 0 | 29 | 0-3 | 5-16 | Dubinsky | Lundqvist (30-32) | |
| 10/11 | CHI | 2 | 0 | 0 | 0 | 2 | 10 | 6 | 5 | 0 | 21 | 0-5 | 5-10 | | Khabibulin (30-34) | 18,277 |
| | WSH | 1 | 1 | 2 | 0 | 4 | 6 | 12 | 16 | 0 | 34 | 0-4 | 6-12 | Laich | Theodore (19-21) | |
| 10/13 | NSH | 2 | 0 | 0 | 0 | 3 | 11 | 7 | 7 | 2 | 27 | 1-3 | 5-10 | | Ellis (23-25) | 21,712 |
| | CHI | 1 | 1 | 0 | 0 | 2 | 10 | 11 | 4 | 0 | 25 | 1-5 | 3-6 | Peverly (SO) | Huet (25-27) | |
| 10/15 | PHX | 0 | 1 | 0 | 0 | 1 | 11 | 11 | 8 | 0 | 30 | 1-7 | 11-33 | | Khabibulin (29-30) | 20,522 |
| | CHI | 0 | 2 | 2 | 0 | 4 | 6 | 16 | 8 | 0 | 30 | 0-6 | 12-35 | Sharp | Bryzgalov (26-30) | |
| 10/18 | CHI | 1 | 1 | 1 | 0 | 3 | 6 | 5 | 12 | 3 | 26 | 1-3 | 4-10 | | Khabibulin (26-29) | 19,150 |
| | STL | 0 | 1 | 2 | 0 | 4 | 7 | 7 | 9 | 6 | 29 | 0-4 | 4-8 | Oshie (SO) | Legace (23-26) | |
| 10/19 | VAN | 1 | 0 | 1 | 0 | 2 | 11 | 8 | 11 | 0 | 30 | 0-4 | 10-26 | | Luongo (22-26) | 21,193 |
| | CHI | 2 | 0 | 2 | 0 | 4 | 10 | 6 | 10 | 0 | 26 | 2-5 | 10-26 | Kane | Huet (28-30) | |
| 10/22 | EDM | 0 | 0 | 0 | 0 | 0 | 7 | 11 | 5 | 0 | 23 | 0-5 | 6-18 | | Rolason (27-30) | 21,168 |
| | CHI | 2 | 1 | 0 | 0 | 3 | 10 | 12 | 8 | 0 | 30 | 1-3 | 7-22 | Sharp | Khabibulin (23-23) | |
| 10/25 | DET | 1 | 1 | 3 | 0 | 6 | 17 | 12 | 11 | 4 | 44 | 2-3 | 8-16 | | Khabibulin (39-44) | 22,690 |
| | CHI | 1 | 3 | 1 | 0 | 5 | 13 | 13 | 14 | 4 | 41 | 2-8 | 3-6 | Hossa (SO) | Conklin (36-41) | |
| 10/27 | CHI | 1 | 0 | 1 | 0 | 2 | 7 | 18 | 11 | 0 | 36 | 0-3 | 5-10 | | Huet (15-18) | 18,568 |
| | MIN | 1 | 2 | 0 | 0 | 3 | 8 | 4 | 6 | 0 | 18 | 1-4 | 4-8 | Burns | Backstrom (34-36) | |
| 10/31 | DAL | 1 | 1 | 0 | 0 | 2 | 10 | 3 | 10 | 0 | 23 | 0-5 | 5-10 | | Stephan (27-32) | 21,212 |
| | CHI | 2 | 1 | 2 | 0 | 5 | 12 | 8 | 12 | 0 | 32 | 1-4 | 7-14 | Sopel | Khabibulin (21-23) | |
| TOTALS | | Scoring By Period | | | | | Shots By Period | | | | | PP | PIM | GOALIE (Saves-Shots) | | |
| | OPP | 8 | 9 | 9 | 0 | 26 | 98 | 87 | 90 | 12 | 287 | 5-42 (11.9) | 64-157 | | All Opponents (267-299) | |
| | CHI | 13 | 9 | 10 | 0 | 32 | 92 | 106 | 94 | 7 | 299 | 8-45 (17.7) | 61-155 | | Khabibulin (168-183), Huet (93-104) | |

NOVEMBER: 6-3-3 (2-1-2 at home, 4-2-1 on road) • **OVERALL:** 10-6-6 (6-1-4 at home, 4-5-2 on road)

| Date | OPP | Scoring By Period | | | | | Shots By Period | | | | | PP | PIM | GWG | GOALIE (Saves-Shots) | Attn. |
|---------------|-----|--------------------------|----|----|----|----|------------------------|-----|-----|----|-----|--------------|------------|---------------------------------|--------------------------------------|--------|
| | | 1 | 2 | 3 | OT | F | 1 | 2 | 3 | OT | F | | | | | |
| 11/1 | CHI | 1 | 1 | 1 | 0 | 4 | 10 | 5 | 8 | 1 | 24 | 2-4 | 11-25 | | Huet (48-51) | 14,680 |
| | CBJ | 1 | 0 | 2 | 0 | 3 | 14 | 18 | 12 | 7 | 51 | 1-10 | 5-13 | Toews (SO) | Norrena (21-24) | |
| 11/3 | COL | 1 | 0 | 1 | 0 | 2 | 11 | 10 | 5 | 0 | 26 | 0-4 | 7-20 | | Budaj (24-26) | 21,142 |
| | CHI | 0 | 2 | 4 | 0 | 6 | 11 | 15 | 11 | 0 | 37 | 1-3 | 9-32 | Barker | Khabibulin (31-37) | |
| 11/9 | CGY | 0 | 1 | 0 | 0 | 1 | 9 | 9 | 5 | 0 | 23 | 0-8 | 11-36 | | Kiprusoff (21-27) | 21,169 |
| | CHI | 2 | 1 | 3 | 0 | 6 | 8 | 8 | 11 | 0 | 27 | 2-7 | 11-38 | Johnson | Huet (22-23) | |
| 11/12 | BOS | 0 | 1 | 0 | 1 | 2 | 6 | 14 | 11 | 8 | 39 | 1-7 | 10-31 | | Khabibulin (38-39) | 22,092 |
| | CHI | 0 | 0 | 1 | 0 | 1 | 7 | 14 | 16 | 0 | 37 | 1-7 | 9-21 | Axelsson | Thomas (31-32) | |
| 11/14 | STL | 3 | 0 | 0 | 1 | 4 | 12 | 9 | 8 | 1 | 30 | 1-6 | 11-42 | | Legace (32-35) | 22,260 |
| | CHI | 1 | 1 | 1 | 0 | 3 | 9 | 10 | 15 | 1 | 35 | 0-6 | 10-32 | McDonald | Khabibulin (26-30) | |
| 11/16 | SJ | 2 | 2 | 2 | 0 | 6 | 12 | 6 | 13 | 0 | 31 | 4-6 | 6-15 | | Boucher (28-33) | 21,181 |
| | CHI | 2 | 3 | 0 | 0 | 5 | 10 | 15 | 8 | 0 | 33 | 2-5 | 7-17 | Setoguchi | Huet (25-31) | |
| 11/18 | CHI | 2 | 0 | 0 | 0 | 3 | 14 | 13 | 9 | 4 | 40 | 0-5 | 9-24 | | Khabibulin (36-38) | 14,682 |
| | PHX | 0 | 1 | 1 | 0 | 2 | 7 | 15 | 13 | 3 | 38 | 1-7 | 8-30 | Toews (SO) | Bryzgalov (38-40) | |
| 11/20 | CHI | 1 | 3 | 2 | 0 | 6 | 7 | 13 | 10 | 0 | 30 | 2-4 | 3-6 | | Khabibulin (31-34) | 18,027 |
| | DAL | 1 | 2 | 0 | 0 | 3 | 14 | 13 | 7 | 0 | 34 | 1-2 | 5-10 | Versteeg | Turco (24-29) | |
| 11/22 | CHI | 0 | 2 | 2 | 1 | 5 | 6 | 14 | 15 | 1 | 36 | 1-3 | 3-6 | | Khabibulin (34-38) | 19,474 |
| | TOR | 1 | 3 | 0 | 0 | 4 | 11 | 16 | 9 | 2 | 38 | 1-3 | 3-6 | Bolland | Toskala (31-36) | |
| 11/26 | CHI | 0 | 1 | 1 | 0 | 2 | 2 | 15 | 9 | 0 | 26 | 1-2 | 3-6 | | Khabibulin (24-25), Huet (13-15) | 17,496 |
| | SJ | 1 | 0 | 1 | 1 | 3 | 17 | 9 | 13 | 1 | 40 | 1-2 | 3-17 | Thornton | Nabokov (24-26) | |
| 11/28 | CHI | 0 | 0 | 0 | 0 | 0 | 5 | 15 | 6 | 0 | 26 | 0-2 | 2-7 | | Huet (20-21) | 16,994 |
| | ANA | 0 | 1 | 0 | 0 | 1 | 8 | 7 | 6 | 0 | 21 | 0-1 | 3-9 | Getzlaf | Hiller (26-26) | |
| 11/29 | CHI | 2 | 0 | 0 | 0 | 2 | 8 | 8 | 8 | 0 | 24 | 1-4 | 6-18 | | Huet (23-27) | 16,147 |
| | LA | 1 | 1 | 3 | 0 | 5 | 9 | 13 | 6 | 0 | 28 | 1-4 | 5-18 | Armstrong | Ersberg (22-24) | |
| TOTALS | | Scoring By Period | | | | | Shots By Period | | | | | PP | PIM | GOALIE (Saves-Shots) | | |
| | OPP | 11 | 12 | 10 | 3 | 36 | 129 | 144 | 108 | 22 | 404 | 12-58 (20.7) | 67-237 | | All Opponents (322-358) | |
| | CHI | 11 | 14 | 15 | 1 | 43 | 97 | 145 | 126 | 7 | 375 | 13-52 (25.0) | 83-282 | | Khabibulin (220-241), Huet (151-168) | |

2008-09 MONTHLY BREAKDOWN

DECEMBER: 10-1-1 (6-0-0 at home, 4-1-1 on road) • **OVERALL:** 20-7-7 (12-1-4 at home, 8-6-3 on road)

| Date | OPP | Scoring By Period | | | | | Shots By Period | | | | | PP | PIM | GWG | GOALIE (Saves-Shots) | Attn. | |
|---------------|-----|--------------------------|----|----|----|----|------------------------|-----|-----|----|-----|--------------|------------|--------------|--------------------------------------|-------------------------|--|
| | | 1 | 2 | 3 | OT | F | 1 | 2 | 3 | OT | F | | | | | | |
| 12/3 | ANA | 0 | 1 | 1 | 0 | 2 | 9 | 15 | 8 | 0 | 32 | 1-3 | 5-10 | | Hiller (37-40) | 21,574 | |
| | CHI | 1 | 0 | 3 | 0 | 4 | 17 | 11 | 13 | 0 | 41 | 1-5 | 3-6 | Toews | Huet (30-32) | | |
| 12/6 | CHI | 3 | 1 | 0 | 0 | 4 | 9 | 9 | 13 | 1 | 32 | 2-3 | 3-6 | | Huet (26-30) | 20,066 | |
| | DET | 2 | 0 | 2 | 0 | 5 | 9 | 7 | 12 | 2 | 30 | 1-3 | 3-6 | Datsyuk (SO) | Conklin (28-32) | | |
| 12/7 | PHX | 0 | 1 | 0 | 0 | 1 | 3 | 9 | 9 | 0 | 21 | 0-1 | 9-30 | | Huet (20-21) | 21,217 | |
| | CHI | 4 | 3 | 0 | 0 | 7 | 11 | 11 | 6 | 0 | 28 | 1-5 | 9-46 | Toews | Bryzgalov (21-28) | | |
| 12/10 | OTT | 0 | 0 | 0 | 0 | 0 | 9 | 7 | 7 | 0 | 23 | 0-6 | 7-17 | | Gerber (28-29) | 14,029 | |
| | CHI | 1 | 0 | 1 | 0 | 2 | 12 | 7 | 11 | 0 | 30 | 1-6 | 6-17 | Kane | Huet (23-23) | | |
| 12/12 | CHI | 1 | 1 | 2 | 0 | 4 | 13 | 7 | 10 | 0 | 30 | 0-5 | 5-10 | Byfuglien | Khabibulin (18-21) | 17,569 | |
| | COL | 2 | 0 | 1 | 0 | 3 | 12 | 3 | 6 | 0 | 21 | 0-4 | 6-12 | | Budaj (26-30) | | |
| 12/14 | CBJ | 1 | 0 | 0 | 0 | 1 | 10 | 14 | 8 | 0 | 32 | 0-1 | 3-6 | | Mason (28-30) | 21,379 | |
| | CHI | 0 | 1 | 2 | 0 | 3 | 5 | 12 | 14 | 0 | 31 | 1-3 | 1-2 | Havlat | Huet (31-32) | | |
| 12/16 | CHI | 2 | 5 | 2 | 0 | 9 | 12 | 15 | 17 | 0 | 44 | 4-5 | 4-11 | Campbell | Khabibulin (31-33) | 16,839 | |
| | EDM | 0 | 1 | 1 | 0 | 2 | 14 | 9 | 10 | 0 | 33 | 1-3 | 6-15 | | Rolason (19-23) | | |
| 12/19 | CHI | 0 | 2 | 0 | 1 | 3 | 10 | 11 | 9 | 1 | 31 | 1-3 | 4-8 | Keith | Khabibulin (32-34) | 19,289 | |
| | CGY | 1 | 1 | 0 | 0 | 2 | 11 | 11 | 12 | 0 | 34 | 0-4 | 3-6 | | Kiprusoff (28-31) | | |
| 12/20 | CHI | 0 | 2 | 1 | 0 | 3 | 11 | 12 | 11 | 0 | 34 | 0-4 | 7-14 | Sharp | Huet (30-31) | 18,630 | |
| | VAN | 1 | 0 | 0 | 0 | 1 | 10 | 13 | 8 | 0 | 31 | 0-6 | 5-10 | | Sanford (31-33) | | |
| 12/26 | PHI | 1 | 0 | 0 | 0 | 1 | 9 | 1 | 8 | 0 | 18 | 0-2 | 10-26 | | Biron (30-38) | 22,712 | |
| | CHI | 2 | 0 | 3 | 0 | 5 | 15 | 14 | 9 | 0 | 38 | 2-8 | 4-14 | Sharp | Khabibulin (17-18) | | |
| 12/28 | CHI | 2 | 1 | 1 | 0 | 4 | 15 | 12 | 5 | 0 | 32 | 1-4 | 2-4 | Byfuglien | Huet (18-19) | 18,568 | |
| | MIN | 0 | 0 | 1 | 0 | 1 | 4 | 6 | 9 | 0 | 19 | 0-2 | 4-8 | | Backstrom (28-32) | | |
| 12/30 | CHI | 0 | 0 | 0 | 0 | 0 | 16 | 8 | 12 | 0 | 36 | 0-6 | 6-12 | | Khabibulin (35-39) | 20,066 | |
| | DET | 1 | 1 | 2 | 0 | 4 | 11 | 20 | 8 | 0 | 39 | 2-6 | 6-12 | Datsyuk | Conklin (36-36) | | |
| TOTALS | | Scoring By Period | | | | | Shots By Period | | | | | PP | PIM | | GOALIE (Saves-Shots) | | |
| | OPP | 9 | 5 | 8 | 0 | 22 | 111 | 115 | 105 | 2 | 333 | 5-41 (12.2) | 67-158 | | | All Opponents (359-403) | |
| | CHI | 16 | 16 | 15 | 1 | 48 | 146 | 129 | 130 | 2 | 407 | 14-57 (24.6) | 54-150 | | Huet (178-188), Khabibulin (133-145) | | |

JANUARY: 7-6-1 (3-3-1 at home, 4-3-0 on road) • **OVERALL:** 27-13-8 (15-4-5 at home, 12-9-3 on road)

| Date | OPP | Scoring By Period | | | | | Shots By Period | | | | | PP | PIM | GWG | GOALIE (Saves-Shots) | Attn. | |
|---------------|-----|--------------------------|---|----|----|----|------------------------|-----|-----|----|-----|--------------|------------|------------|--------------------------------------|-------------------------|--|
| | | 1 | 2 | 3 | OT | F | 1 | 2 | 3 | OT | F | | | | | | |
| 1/1 | DET | 1 | 3 | 2 | 0 | 6 | 13 | 13 | 17 | 0 | 43 | 2-5 | 6-12 | Rafalski | Conklin (33-37) | 40,818 | |
| | CHI | 3 | 0 | 1 | 0 | 4 | 14 | 13 | 10 | 0 | 37 | 3-6 | 5-10 | | Huet (24-30), Khabibulin (13-13) | | |
| 1/4 | CGY | 0 | 1 | 1 | 0 | 2 | 11 | 5 | 20 | 0 | 36 | 1-3 | 9-27 | | Kiprusoff (24-28), McElhinny (7-7) | 22,146 | |
| | CHI | 1 | 3 | 1 | 0 | 5 | 11 | 17 | 8 | 0 | 36 | 1-5 | 8-33 | Versteeg | Khabibulin (34-36) | | |
| 1/6 | CHI | 4 | 1 | 1 | 0 | 6 | 13 | 10 | 18 | 0 | 41 | 0-4 | 8-16 | Burish | Huet (22-22) | 14,651 | |
| | PHX | 0 | 0 | 0 | 0 | 0 | 7 | 7 | 8 | 0 | 22 | 0-7 | 5-13 | | Tellqvist (9-13), Bryzgalov (26-28) | | |
| 1/8 | CHI | 0 | 1 | 0 | 0 | 1 | 10 | 15 | 19 | 0 | 44 | 1-1 | 3-6 | | Khabibulin (30-32) | 15,174 | |
| | COL | 1 | 0 | 1 | 0 | 2 | 8 | 12 | 12 | 0 | 32 | 1-3 | 1-2 | Wolski | Raycroft (43-44) | | |
| 1/10 | CHI | 0 | 0 | 1 | 0 | 1 | 5 | 14 | 16 | 0 | 35 | 0-5 | 5-10 | | Huet (34-37) | 16,802 | |
| | NSH | 1 | 1 | 2 | 0 | 4 | 15 | 12 | 11 | 0 | 38 | 1-4 | 6-12 | Weber | Rinne (34-35) | | |
| 1/11 | NSH | 1 | 0 | 0 | 0 | 1 | 9 | 6 | 12 | 0 | 27 | 0-2 | 5-10 | | Ellis (30-32) | 21,666 | |
| | COL | 1 | 1 | 1 | 0 | 3 | 13 | 8 | 12 | 0 | 33 | 1-5 | 2-4 | Bolland | Khabibulin (26-27) | | |
| 1/14 | BUF | 1 | 0 | 0 | 0 | 1 | 9 | 7 | 7 | 0 | 23 | 0-7 | 6-12 | | Lalime (21-25) | 21,684 | |
| | CHI | 2 | 1 | 1 | 0 | 4 | 11 | 6 | 8 | 0 | 25 | 0-4 | 9-18 | Toews | Huet (22-23) | | |
| 1/16 | NYR | 0 | 1 | 1 | 1 | 3 | 9 | 5 | 6 | 2 | 22 | 2-5 | 12-37 | Drury | Lundqvist (32-34) | 22,624 | |
| | CHI | 1 | 0 | 1 | 0 | 2 | 11 | 10 | 12 | 0 | 34 | 1-11 | 7-25 | | Khabibulin (19-22) | | |
| 1/17 | CHI | 1 | 0 | 0 | 1 | 2 | 6 | 6 | 7 | 2 | 21 | 1-3 | 7-20 | Havlat | Huet (27-28) | 19,250 | |
| | STL | 0 | 0 | 1 | 0 | 1 | 9 | 13 | 6 | 0 | 28 | 1-5 | 5-16 | | Legace (19-21) | | |
| 1/19 | MIN | 2 | 1 | 1 | 0 | 4 | 13 | 9 | 4 | 0 | 26 | 2-3 | 3-6 | Zidlicky | Backstrom (40-41) | 21,320 | |
| | CHI | 0 | 1 | 0 | 0 | 1 | 11 | 18 | 12 | 0 | 41 | 0-3 | 3-6 | | Khabibulin (22-25) | | |
| 1/21 | STL | 1 | 0 | 1 | 0 | 2 | 16 | 9 | 4 | 0 | 29 | 1-4 | 6-23 | Tkachuk | Mason (21-21) | 22,299 | |
| | CHI | 0 | 0 | 0 | 0 | 0 | 3 | 6 | 12 | 0 | 21 | 0-3 | 6-18 | | Huet (27-29) | | |
| 1/28 | CHI | 2 | 1 | 0 | 0 | 3 | 11 | 8 | 8 | 0 | 27 | 1-3 | 4-11 | Toews | Khabibulin (36-38) | 17,193 | |
| | ANA | 1 | 1 | 0 | 0 | 2 | 11 | 16 | 11 | 0 | 38 | 1-2 | 5-13 | | Hiller (24-27) | | |
| 1/29 | CHI | 0 | 0 | 2 | 0 | 2 | 10 | 15 | 8 | 0 | 33 | 0-2 | 3-6 | | Huet (21-25) | 18,118 | |
| | LA | 2 | 1 | 2 | 0 | 5 | 14 | 6 | 6 | 0 | 26 | 2-3 | 2-4 | O'Sullivan | Quick (31-33) | | |
| 1/31 | CHI | 1 | 2 | 1 | 0 | 4 | 9 | 9 | 11 | 0 | 29 | 2-3 | 4-10 | Toews | Khabibulin (32-34) | 17,496 | |
| | SJ | 1 | 0 | 1 | 0 | 2 | 12 | 9 | 13 | 0 | 34 | 1-5 | 3-6 | | Nabokov (25-29) | | |
| TOTALS | | Scoring By Period | | | | | Shots By Period | | | | | PP | PIM | | GOALIE (Saves-Shots) | | |
| | OPP | 11 | 9 | 13 | 1 | 34 | 156 | 129 | 137 | 2 | 424 | 15-58 (25.9) | 74-191 | | | All Opponents (419-455) | |
| | CHI | 16 | 9 | 10 | 1 | 36 | 138 | 155 | 160 | 4 | 457 | 11-58 (19.0) | 72-193 | | Huet (177-194), Khabibulin (212-227) | | |

2008-09
REVIEW

2008-09 MONTHLY BREAKDOWN

FEBRUARY: 7-4-1 (1-1-1 at home, 6-3-0 on road) • **OVERALL:** 34-17-9 (16-5-6 at home, 18-12-3 on road)

| Date | OPP | Scoring By Period | | | | | Shots By Period | | | | | PP | PIM | GWG | GOALIE (Saves-Shots) | Attn. |
|---------------|-----|--------------------------|----|----|----|----|------------------------|-----|-----|----|-----|--------------|------------|---|--|--------|
| | | 1 | 2 | 3 | OT | F | 1 | 2 | 3 | OT | F | | | | | |
| 2/3 | CHI | 0 | 2 | 1 | 0 | 3 | 14 | 18 | 9 | 0 | 41 | 1-1 | 4-11 | Bolland | Huet (20-21) Roloson (38-41) | 16,839 |
| | EDM | 1 | 0 | 0 | 0 | 1 | 7 | 6 | 8 | 0 | 21 | 0-3 | 2-7 | | | |
| 2/5 | CHI | 2 | 1 | 2 | 0 | 5 | 10 | 11 | 12 | 0 | 33 | 0-5 | 6-14 | Burish | Khabibulin (29-31) Kiprusoff (28-32) | 19,289 |
| | CGY | 2 | 0 | 0 | 0 | 2 | 9 | 8 | 14 | 0 | 31 | 0-5 | 7-14 | | | |
| 2/7 | CHI | 0 | 1 | 2 | 0 | 3 | 14 | 11 | 14 | 0 | 39 | 1-5 | 7-16 | Bernier | Huet (6-9), Khabibulin (13-17) Luongo (36-39) | 18,630 |
| | VAN | 3 | 3 | 1 | 0 | 7 | 9 | 12 | 5 | 0 | 26 | 4-8 | 5-10 | | | |
| 2/11 | CHI | 0 | 2 | 1 | 0 | 3 | 7 | 13 | 8 | 0 | 28 | 2-3 | 4-8 | Toews | Khabibulin (36-37) Lehtonen (25-28) | 14,029 |
| | ATL | 0 | 1 | 0 | 0 | 1 | 7 | 14 | 16 | 0 | 37 | 1-4 | 3-6 | | | |
| 2/13 | CHI | 0 | 0 | 0 | 0 | 0 | 5 | 6 | 11 | 0 | 22 | 0-5 | 8-22 | Boyes | Huet (22-23) Mason (22-22) | 19,150 |
| | STL | 0 | 0 | 1 | 0 | 1 | 5 | 8 | 10 | 0 | 23 | 1-5 | 8-22 | | | |
| 2/14 | DAL | 0 | 0 | 2 | 0 | 2 | 6 | 6 | 6 | 0 | 18 | 0-1 | 5-18 | Turco (24-27), Krahn (6-9) | Huet (16-18) Huet (20-23) Ramo (44-49) | 22,704 |
| | CHI | 1 | 2 | 3 | 0 | 6 | 15 | 12 | 9 | 0 | 36 | 0-4 | 2-12 | | | |
| 2/17 | CHI | 1 | 1 | 3 | 0 | 5 | 19 | 15 | 15 | 0 | 49 | 2-5 | 8-24 | Bolland | Huet (20-23) Ramo (44-49) | 15,431 |
| | TB | 1 | 2 | 0 | 0 | 3 | 3 | 13 | 7 | 0 | 23 | 2-6 | 9-32 | | | |
| 2/19 | CHI | 1 | 0 | 3 | 0 | 4 | 16 | 7 | 19 | 0 | 42 | 0-5 | 3-6 | Ladd | Huet (31-31) Vokoun (38-41) | 16,133 |
| | FLA | 0 | 0 | 0 | 0 | 0 | 12 | 11 | 8 | 0 | 31 | 0-2 | 6-12 | | | |
| 2/21 | CHI | 1 | 2 | 0 | 0 | 3 | 13 | 10 | 13 | 0 | 36 | 1-2 | 7-22 | Kane | Huet (30-31) Turco (33-36) | 18,584 |
| | DAL | 0 | 0 | 1 | 0 | 1 | 9 | 13 | 9 | 0 | 31 | 0-3 | 6-20 | | | |
| 2/22 | MIN | 0 | 1 | 1 | 0 | 2 | 5 | 3 | 16 | 0 | 24 | 1-6 | 7-16 | Olvecky | Harding (44-45) Huet (22-24) | 22,443 |
| | CHI | 0 | 1 | 0 | 0 | 1 | 18 | 12 | 15 | 0 | 45 | 1-12 | 6-12 | | | |
| 2/24 | CHI | 0 | 3 | 0 | 0 | 3 | 7 | 14 | 11 | 0 | 32 | 0-2 | 6-12 | Ward | Huet (24-29) Rinne (29-32) | 15,075 |
| | NSH | 0 | 1 | 4 | 0 | 5 | 9 | 7 | 13 | 0 | 29 | 2-6 | 2-4 | | | |
| 2/27 | PIT | 2 | 2 | 0 | 1 | 5 | 10 | 12 | 4 | 2 | 28 | 1-4 | 9-18 | Malkin | Fleury (41-45) Huet (18-22); Niemi (5-6) | 22,689 |
| | CHI | 1 | 1 | 2 | 0 | 4 | 13 | 11 | 20 | 1 | 45 | 3-7 | 6-12 | | | |
| TOTALS | | Scoring By Period | | | | | Shots By Period | | | | | PP | PIM | GOALIE (Saves-Shots) | | |
| | OPP | 9 | 10 | 10 | 1 | 30 | 91 | 123 | 106 | 2 | 322 | 12-53 (22.6) | 69-179 | | All Opponents (408-446) | |
| | CHI | 7 | 16 | 17 | 0 | 40 | 151 | 140 | 156 | 1 | 448 | 11-56 (19.6) | 67-171 | Huet (209-231), Khabibulin (78-85), Niemi (5-6) | | |

MARCH: 6-7-2 (6-4-1 at home, 0-3-1 on road) • **OVERALL:** 40-24-11 (22-9-7 at home, 18-15-4 on road)

| Date | OPP | Scoring By Period | | | | | Shots By Period | | | | | PP | PIM | GWG | GOALIE (Saves-Shots) | Attn. |
|---------------|-----|--------------------------|----|----|----|----|------------------------|-----|-----|----|-----|--------------|------------|---|---------------------------------------|--------|
| | | 1 | 2 | 3 | OT | F | 1 | 2 | 3 | OT | F | | | | | |
| 3/1 | LA | 2 | 0 | 0 | 0 | 2 | 9 | 7 | 8 | 0 | 24 | 1-4 | 6-15 | Byfuglien | Quick (34-38) Niemi (22-24) | 21,386 |
| | CHI | 3 | 0 | 1 | 0 | 4 | 14 | 14 | 10 | 0 | 38 | 1-5 | 5-13 | | | |
| 3/3 | ANA | 0 | 2 | 0 | 0 | 2 | 12 | 11 | 5 | 0 | 28 | 0-3 | 2-4 | Havlat | Giguere (34-37) Huet (26-28) | 21,619 |
| | CHI | 2 | 0 | 0 | 1 | 3 | 16 | 10 | 10 | 1 | 37 | 0-2 | 3-6 | | | |
| 3/7 | CHI | 0 | 1 | 2 | 0 | 3 | 7 | 13 | 15 | 0 | 35 | 2-3 | 3-6 | Kessel | Huet (34-39) Thomas (32-35) | 17,565 |
| | BOS | 1 | 2 | 2 | 0 | 5 | 15 | 11 | 13 | 0 | 39 | 0-3 | 3-6 | | | |
| 3/8 | COL | 2 | 2 | 1 | 0 | 5 | 10 | 10 | 9 | 0 | 29 | 0-5 | 10-37 | Stewart | Budaj (24-25) Niemi (24-29) | 22,121 |
| | CHI | 0 | 1 | 0 | 0 | 1 | 5 | 10 | 10 | 0 | 25 | 1-6 | 8-25 | | | |
| 3/11 | CAR | 1 | 0 | 1 | 0 | 2 | 8 | 10 | 11 | 2 | 31 | 1-4 | 6-14 | Versteeg (SO) | Ward (39-41) Huet (29-31) | 21,513 |
| | CHI | 0 | 1 | 1 | 0 | 3 | 14 | 10 | 13 | 4 | 41 | 1-7 | 4-8 | | | |
| 3/13 | CBJ | 2 | 1 | 2 | 0 | 5 | 6 | 8 | 8 | 0 | 22 | 1-2 | 8-19 | Torres | Dubielewicz (27-30) Huet (17-21) | 22,176 |
| | CHI | 0 | 2 | 1 | 0 | 3 | 9 | 12 | 9 | 0 | 30 | 2-6 | 4-11 | | | |
| 3/15 | NYI | 0 | 3 | 1 | 0 | 4 | 6 | 10 | 3 | 0 | 19 | 3-7 | 6-12 | Nielsen | Mannino (40-42) Khabibulin (15-19) | 22,140 |
| | CHI | 0 | 1 | 1 | 0 | 2 | 12 | 18 | 12 | 0 | 42 | 1-6 | 7-14 | | | |
| 3/17 | CHI | 0 | 1 | 1 | 0 | 2 | 14 | 13 | 5 | 0 | 32 | 1-4 | 5-13 | Gionta | Khabibulin (27-30) Brodeur (30-32) | 17,625 |
| | NJ | 2 | 1 | 0 | 0 | 3 | 9 | 16 | 5 | 0 | 30 | 0-3 | 6-15 | | | |
| 3/18 | CHI | 2 | 1 | 0 | 0 | 3 | 7 | 6 | 12 | 2 | 27 | 1-7 | 7-14 | Vermette | Huet (24-28) Mason (24-27) | 15,190 |
| | CBJ | 2 | 1 | 0 | 1 | 4 | 13 | 11 | 3 | 1 | 28 | 0-5 | 8-18 | | | |
| 3/20 | EDM | 2 | 2 | 0 | 0 | 5 | 9 | 8 | 9 | 5 | 31 | 1-3 | 4-8 | O'Sullivan (SO) | Roloson (39-43) Khabibulin (27-31) | 22,151 |
| | CHI | 2 | 1 | 1 | 0 | 4 | 13 | 18 | 12 | 0 | 43 | 0-4 | 3-6 | | | |
| 3/22 | LA | 0 | 0 | 1 | 0 | 1 | 5 | 5 | 5 | 0 | 15 | 1-3 | 8-26 | Havlat | Quick (28-30) Khabibulin (14-15) | 21,629 |
| | CHI | 1 | 1 | 2 | 0 | 4 | 11 | 12 | 9 | 0 | 32 | 1-8 | 3-6 | | | |
| 3/25 | SJ | 1 | 2 | 2 | 0 | 5 | 9 | 6 | 11 | 2 | 28 | 1-2 | 2-4 | Kane (SO) | Nabokov (27-32) Khabibulin (23-28) | 21,812 |
| | CHI | 3 | 1 | 1 | 0 | 6 | 14 | 9 | 7 | 2 | 32 | 0-2 | 2-4 | | | |
| 3/27 | NJ | 2 | 0 | 0 | 0 | 2 | 14 | 5 | 11 | 0 | 30 | 0-2 | 7-17 | Seabrook | Brodeur (39-42) Khabibulin (28-30) | 21,617 |
| | CHI | 1 | 1 | 0 | 1 | 3 | 20 | 10 | 9 | 3 | 42 | 1-6 | 3-9 | | | |
| 3/29 | VAN | 1 | 1 | 2 | 0 | 4 | 8 | 6 | 9 | 0 | 23 | 0-8 | 9-40 | Sedin | Luongo (26-26) Khabibulin (19-23) | 21,673 |
| | CHI | 0 | 0 | 0 | 0 | 0 | 9 | 7 | 10 | 0 | 26 | 0-2 | 15-65 | | | |
| 3/31 | CHI | 0 | 0 | 1 | 0 | 1 | 11 | 9 | 9 | 0 | 29 | 0-6 | 6-15 | Latendresse | Huet (29-33) Price (28-29) | 21,273 |
| | MTL | 1 | 2 | 1 | 0 | 4 | 14 | 12 | 7 | 0 | 33 | 2-11 | 8-27 | | | |
| TOTALS | | Scoring By Period | | | | | Shots By Period | | | | | PP | PIM | GOALIE (Saves-Shots) | | |
| | OPP | 19 | 19 | 13 | 1 | 52 | 147 | 136 | 117 | 10 | 410 | 11-65 (16.9) | 93-262 | | All Opponents (471-509) | |
| | CHI | 14 | 12 | 12 | 2 | 40 | 176 | 171 | 152 | 12 | 511 | 12-74 (16.2) | 78-215 | Huet (159-180), Khabibulin (153-176), Niemi (46-53) | | |

2008-09 MONTHLY BREAKDOWN

APRIL: 6-0-1 (3-0-1 at home, 3-0-0 on road) • **OVERALL:** 46-24-12 (24-9-8 at home, 22-15-4 on road)

| Date | OPP | Scoring By Period | | | | | Shots By Period | | | | | PP | PIM | GWG | GOALIE (Saves-Shots) | Attn. | |
|---------------|-----|--------------------------|---|---|----|----|------------------------|----|----|----|-----|------------|------------|-------------|---------------------------------|------------------------------------|--------|
| | | 1 | 2 | 3 | OT | F | 1 | 2 | 3 | OT | F | | | | | | |
| 4/1 | STL | 0 | 0 | 1 | 0 | 1 | 3 | 4 | 10 | 0 | 17 | 1-4 | 7-16 | | | Mason (27-30) | 21,548 |
| | CHI | 2 | 0 | 1 | 0 | 3 | 11 | 10 | 9 | 0 | 30 | 0-8 | 3-8 | Pahlsson | Khabinulin (16-17) | | |
| 4/3 | NSH | 1 | 0 | 0 | 0 | 1 | 7 | 12 | 7 | 0 | 26 | 0-1 | 2-4 | | Rinne (29-31) | 21,628 | |
| | CHI | 1 | 1 | 1 | 0 | 3 | 9 | 15 | 8 | 0 | 32 | 0-2 | 1-2 | Toews | Khabinulin (25-26) | | |
| 4/5 | CHI | 0 | 0 | 0 | 1 | 1 | 9 | 7 | 6 | 3 | 25 | 0-3 | 3-6 | Versteeg | Khabinulin (20-20) | 15,957 | |
| | CBJ | 0 | 0 | 0 | 0 | 0 | 6 | 10 | 3 | 1 | 20 | 0-3 | 3-6 | | Mason (24-25) | | |
| 4/7 | CHI | 0 | 3 | 1 | 0 | 4 | 10 | 11 | 7 | 0 | 28 | 0-1 | 3-6 | Kane | Khabinulin (22-24) | 17,113 | |
| | NSH | 1 | 0 | 1 | 0 | 2 | 7 | 9 | 8 | 0 | 24 | 1-2 | 2-4 | | Rinne (24-27) | | |
| 4/8 | CBJ | 0 | 2 | 1 | 0 | 4 | 8 | 10 | 4 | 0 | 22 | 0-1 | 4-11 | Tyutin (SO) | Mason (24-27) | 21,536 | |
| | CHI | 2 | 1 | 0 | 0 | 3 | 11 | 6 | 5 | 5 | 27 | 1-3 | 2-7 | | Khabinulin (19-22) | | |
| 4/11 | CHI | 1 | 0 | 3 | 0 | 4 | 13 | 4 | 9 | 0 | 26 | 0-4 | 2-4 | Byfuglien | Conklin (22-25) | 20,066 | |
| | DET | 1 | 1 | 0 | 0 | 2 | 6 | 9 | 8 | 0 | 23 | 1-2 | 4-8 | | Huet (21-23) | | |
| 4/12 | DET | 0 | 0 | 0 | 0 | 0 | 17 | 6 | 14 | 0 | 37 | 0-5 | 3-6 | | Osgood (20-23) | 22,376 | |
| | CHI | 2 | 0 | 1 | 0 | 3 | 11 | 3 | 9 | 0 | 23 | 1-3 | 5-10 | Ladd | Khabinulin (37-37) | | |
| TOTALS | | Scoring By Period | | | | | Shots By Period | | | | | PP | PIM | | GOALIE (Saves-Shots) | | |
| | OPP | 3 | 3 | 3 | 0 | 10 | 54 | 60 | 64 | 1 | 169 | 2-22 (9.1) | 25-55 | | | All Opponents (170-188) | |
| | CHI | 8 | 5 | 7 | 1 | 21 | 74 | 56 | 53 | 8 | 191 | 2-24 (8.3) | 19-43 | | | Khabinulin (139-146), Huet (21-23) | |

2008-09
REVIEW



2008-09 INJURY REPORT

REGULAR SEASON: TOTAL MAN GAMES LOST: 179

| | | |
|--------------------------|---------------------------|---------------|
| James Wisniewski | Oct. 10 - Dec. 14 | 28 games |
| Niklas Hjalmarsson | Oct. 11 - Oct. 25 | seven games |
| Brent Sopel | Nov. 9 - Nov. 12 | two games |
| Dustin Byfuglien | Nov. 20 - Nov. 26 | three games |
| Nikolai Khabibulin | Nov. 28 - Dec. 7 | five games |
| Aaron Johnson | Nov. 28 - Dec. 20 | 11 games |
| Adam Burish | Nov. 26 - Dec. 28 | 14 games |
| Cam Barker | Dec. 26, | one game |
| Brent Sopel | Dec. 30 - April 1, | 49 games (IR) |
| Patrick Kane | Jan. 4 - Jan. 6 | two games |
| Duncan Keith | Jan. 16 - Jan. 21 | four games |
| Kris Versteeg | Jan. 28 - Jan. 29 | two games |
| Nikolai Khabibulin | Feb. 13 - March 8 | 12 games |
| Patrick Sharp | Feb. 17 - March 20 | 16 games |
| Samuel Pahlsson | March 7 - March 17 | six games |
| Martin Havlat | March 11 | one game |
| Cam Barker | March 22 | one game |
| Matt Walker | March 22 - March 31 | five games |
| Troy Brouwer | March 31 - April 5 | four games |
| Dave Bolland | April 1 | one game |
| Patrick Sharp | April 5 - April 12 | five games |
| Kris Versteeg | April 11 | one game |

2009 PLAYOFFS: TOTAL MAN GAMES LOST: 21

| | | |
|--------------------------|-------------------------|---------------|
| Brent Sopel | April 16 - May 27 | 17 games (IR) |
| Patrick Kane | April 20 | one game |
| Nikolai Khabibulin | May 24 - May 27 | two games |
| Martin Havlat | May 27 | one game |

**DUSTIN
BYFUGLIEN**

CHICAGO BLACK HAWKS
CHICAGO BLACK HAWKS OPTIC EXCHANGE



2008-09 TRANSACTIONS

Sept. 24: Adam Berti, Dan Bertram, Nathan Davis, Adam Hobson, Peter MacArthur, Mike Radja, Michael Brennan, Jean-Claude Sawyer, Brennan Turner and Joseph Fallon assigned to Rockford (AHL)
Sept. 24: Richard Greenop, Maxime Tanguay, Shawn Lalonde, Teigan Zahn and Josh Unice returned to juniors
Sept. 29: Bryan Bickell, Michael Blunden, Jacob Dowell and Tim Hamby assigned to Rockford (AHL)
Oct. 1: Evan Brophey, Petri Kontiola, Pascal Pelletier assigned to Rockford (AHL)
Oct. 2: Doug Janik claimed on waivers by Dallas (NHL)
Oct. 3 Joakim Lindstrom claimed on waivers
Oct. 4: Tim Brent and Igor Makarov assigned to Rockford (AHL)
Oct. 6: Troy Brouwer and Corey Crawford assigned to Rockford (AHL)
Oct. 6: Akim Aliu and Kyle Beach returned to juniors
Oct. 7: Cam Barker, Aaron Johnson and Antti Niemi assigned to Rockford (AHL)
Oct. 7: Joakim Lindstrom re-claimed on waivers by Anaheim (NHL)
Oct. 8: Doug Janik claimed on waivers from Dallas (NHL) and traded to Dallas (NHL) in exchange for a conditional draft pick
Oct. 13: Aaron Johnson recalled from Rockford (AHL)
Oct. 16: Joel Quenneville named the 37th coach in franchise history after Denis Savard was relieved of his duties
Oct. 17: Marc Bergevin named an assistant coach
Oct. 21: Troy Brouwer recalled from Rockford (AHL); Jack Skille assigned to Rockford (AHL)
Oct. 26: Jordan Hendry and Niklas Hjalmarsson assigned to Rockford (AHL)
Oct. 27: Cam Barker recalled from Rockford (AHL)
Nov. 28: Corey Crawford recalled from Rockford (AHL); Aaron Johnson placed on Injured Reserve
Dec. 8: Corey Crawford reassigned to Rockford (AHL)
Dec. 9: Pascal Pelletier recalled from Rockford (AHL); Adam Burish placed on Injured Reserve; Jimmy Sharrow acquired from Vancouver Canucks for a conditional draft choice and assigned to Rockford (AHL)
Dec. 11: James Wisniewski assigned to Rockford (AHL) for a conditioning stint; Pascal Pelletier reassigned to Rockford (AHL)
Dec. 16: James Wisniewski activated from Injured Reserve, recalled from Rockford (AHL)
Dec. 26: Aaron Johnson activated from Injured Reserve
Dec. 30: Adam Burish activated from Injured Reserve; Brent Sopel placed on Injured Reserve
Jan. 10: Adam Pineault acquired from Columbus Blue Jackets in exchange for Michael Blunden and assigned to Rockford (AHL)
Jan. 20: Niklas Hjalmarsson recalled from Rockford (AHL)
Jan. 22: Niklas Hjalmarsson reassigned to Rockford (AHL)
Jan. 26: Pascal Pelletier recalled from Rockford (AHL)
Feb. 2: Pascal Pelletier reassigned to Rockford (AHL)
Feb. 12: Antti Niemi recalled from Rockford (AHL)
Feb. 18: Patrick Sharp and Nikolai Khabibulin placed on Injured Reserve
Feb. 25: Antti Niemi reassigned to Rockford (AHL)
Feb. 26: Antti Niemi recalled from Rockford (AHL)
Feb. 27: Jack Skille recalled from Rockford (AHL)
March 3: Tim Brent recalled from Rockford (AHL); Jack Skille reassigned to Rockford (AHL)
March 4: Samuel Pahlsson, Logan Stephenson and a conditional draft pick acquired from the Anaheim Ducks in exchange for James Wisniewski and Petri Kontiola; Niklas Hjalmarsson and Pascal Pelletier recalled from Rockford (AHL); Tim Brent reassigned to Rockford (AHL); Logan Stephenson assigned to Rockford (AHL)
March 10: Tim Brent recalled from Rockford (AHL)
March 11: Nikolai Khabibulin activated off Injured Reserve; Antti Niemi reassigned to Rockford (AHL)
March 13: Tim Brent reassigned to Rockford (AHL)
March 18: Samuel Pahlsson activated from Injured Reserve; Pascal Pelletier reassigned to Rockford (AHL)
March 22: Patrick Sharp activated from Injured Reserve; Jordan Hendry recalled from Rockford (AHL)
March 25: Jordan Hendry reassigned to Rockford (AHL)
April 11: Jacob Dowell recalled from Rockford (AHL)
April 12: Jacob Dowell reassigned to Rockford (AHL)

*Transactions through April 12, 2009

2008-09 MILESTONES

CAM BARKER

- Registered a career-high nine-game point streak (2G, 8A) from Mar. 7 - Mar. 25.
- Skated in his 100th career NHL game on Dec. 12.
- Established a career-high with three points (G, 2A) against San Jose on Nov. 16.
- Tallied a career-high three assists against Pittsburgh on Feb. 27.

TROY BROUWER

- Recorded his first career NHL marker in the second period against Colorado on Nov. 3.
- Established a career-high in goals and points accruing two goals and three points on Dec. 16 against Edmonton.

ADAM BURISH

- Skated in his 100th NHL game on Oct. 31.

BRIAN CAMPBELL

- Set a career-high with 49 points (7G, 42A) by collecting an assist against Columbus on Apr. 8.
- Notched his 200th career assist against Montreal on Mar. 31.

BEN EAGER

- Tied a career-high with two goals twice: Dec. 7, Feb. 17.

COLIN FRASER

- Registered his first career NHL point with a goal on Oct. 15 against Phoenix.

NIKLAS HJALMARSSON

- Recorded first NHL goal of his career with a marker against Detroit on Apr. 11.

CRISTOBAL HUET

- Named the NHL's 'Third Star' for the week ending Feb. 22.
- Earned his 100th career win against Dallas on Feb. 21.

PATRICK KANE

- Netted a goal and an assist in his NHL All-Star Game debut on Jan. 25.
- Participated in the Fan Fav NHL Breakaway Challenge in the Skills Competition on Jan. 24.
- Accrued a career-high eight penalty minutes against Ottawa on Dec. 10.
- Named to the starting lineup for the Western Conference All-Star Team, finishing as the leading vote-getter on the team.

DUNCAN KEITH

- Tallied his 100th career NHL point on Dec. 19.

ANDREW LADD

- Collected an assist against Boston on March 7, tallying the 100th point of his NHL career (42G, 58A).
- Played in his 200th career game against St. Louis on Jan. 17.

JOEL QUENNEVILLE

- Earned his first win as Blackhawks head coach on Oct. 19, 2008 in a 4-2 victory over Vancouver.

BRENT SEABROOK

- Scored 100th point of his NHL career against Nashville on Jan. 11.

PATRICK SHARP


- Tallied his 100th career goal against Los Angeles on Mar. 22.

JONATHAN TOEWS

- Recorded his first career NHL hat trick against Pittsburgh on Feb. 27.
- Tallied his 100th career point against Tampa Bay on Feb. 17.
- Named to the starting lineup for the Western Conference in the NHL All-Star Game and notched a third-period goal in the contest on Jan. 25 in his mid-season classic debut.
- Named the NHL's 'Second Star' for the week ending Dec. 7.
- Named the 34th captain in Blackhawks history on July 17, making him the third-youngest player to earn that distinction in the history of the National Hockey League.

KRIS VERSTEEG

- Tied the franchise record for most short-handed goals (4) by a rookie since Billy Gardner notched four in 1981-82.
- Named to the NHL's YoungStars Game on Saturday, Jan. 24 at the Bell Centre in Montreal; he did not play in the game due to injury.
- Recorded the first-ever goal at Wrigley Field when he dented the net 3:24 into NHL Winter Classic on Jan. 1 against Detroit before finishing with two points (G, A).



**ADAM
BURISH**

2008-09 TEAM HIGHS

GOALS

| | | | |
|--------------------------|---|------------------------|-------------------|
| Most Goals, Home Period: | 4 | 2 times / last 12/7/08 | vs. Phoenix (1st) |
| Most Goals, Road Period: | 5 | 12/16/08 | @ Edmonton (2nd) |
| Most Goals, Home Game: | 7 | 12/7/08 | vs. Phoenix |
| Most Goals, Road Game: | 9 | 12/16/08 | @ Edmonton |

| | | | |
|----------------------------------|---|------------------------|------------------------|
| Most Goals Allowed, Home Period: | 3 | 4 times / last 3/15/09 | vs. New York Islanders |
| Most Goals Allowed, Road Period: | 4 | 2/24/09 | @ Nashville (3rd) |
| Most Goals Allowed, Home Game: | 6 | 2 times / last 1/1/09 | vs. Detroit |
| Most Goals Allowed, Road Game: | 7 | 2/7/09 | @ Vancouver |

| | | | |
|----------------------------------|---|------------------------|---------------|
| Fewest Goals, Home Game: | 0 | 2 times / last 3/29/09 | vs. Vancouver |
| Fewest Goals, Road Game: | 0 | 3 times / last 2/13/09 | @ St. Louis |
| Fewest Goals Allowed, Home Game: | 0 | 3 times / last 4/12/09 | vs. Detroit |
| Fewest Goals Allowed, Road Game: | 0 | 3 times / last 4/5/09 | @ Columbus |

SHOTS

| | | | |
|--------------------------|----|------------------------|----------------|
| Most Shots, Home Period: | 20 | 3/27/09 | vs. New Jersey |
| Most Shots, Road Period: | 19 | 2/19/09 | @ Florida |
| Most Shots, Home Game: | 45 | 2 times / last 2/27/09 | vs. Pittsburgh |
| Most Shots, Road Game: | 49 | 2/17/09 | @ Tampa Bay |

| | | | |
|----------------------------------|----|----------|-------------|
| Most Shots Allowed, Home Period: | 20 | 12/30/08 | vs. Detroit |
| Most Shots Allowed, Road Period: | 17 | 11/26/08 | @ San Jose |
| Most Shots Allowed, Home Game: | 44 | 10/25/08 | vs. Detroit |
| Most Shots Allowed, Road Game: | 51 | 11/1/08 | @ Columbus |

| | | | |
|----------------------------|----|------------------------|---------------|
| Fewest Shots, Home Period: | 3 | 1/21/09 | vs. St. Louis |
| Fewest Shots, Road Period: | 2 | 11/26/08 | @ San Jose |
| Fewest Shots, Home Game: | 21 | 1/21/09 | vs. St. Louis |
| Fewest Shots, Road Game: | 21 | 2 times / last 1/17/09 | @ St. Louis |

| | | | |
|------------------------------------|----|-----------------------|------------------|
| Fewest Shots Allowed, Home Period: | 1 | 12/26/08 | vs. Philadelphia |
| Fewest Shots Allowed, Road Period: | 3 | 5 times / last 4/5/09 | @ Columbus |
| Fewest Shots Allowed, Home Game: | 15 | 3/22/09 | vs. Los Angeles |
| Fewest Shots Allowed, Road Game: | 18 | 10/27/08 | @ Minnesota |

POWER PLAY GOALS

| | | | |
|-----------------------------------|---|----------|----------------|
| Most Power Play Goals, Home Game: | 3 | 2/27/09 | vs. Pittsburgh |
| Most Power Play Goals, Road Game: | 4 | 12/16/08 | @ Edmonton |

| | | | |
|---|---|----------|--------------|
| Most Power Play Goals Allowed, Home Game: | 4 | 11/16/08 | vs. San Jose |
| Most Power Play Goals Allowed, Road Game: | 4 | 2/7/09 | @ Vancouver |

SHORTHANDED GOALS

| | | | |
|------------------------------------|---|------------------------|---------------|
| Most Shorthanded Goals, Home Game: | 1 | 5 times / last 4/1/09 | vs. St. Louis |
| Most Shorthanded Goals, Road Game: | 1 | 5 times / last 2/11/09 | @ Atlanta |

| | | | |
|--|---|------------------------|--------------|
| Most Shorthanded Goals Allowed, Home Game: | 1 | 2 times / last 3/13/09 | vs. Columbus |
| Most Shorthanded Goals Allowed, Road Game: | 1 | 4 times / last 3/17/09 | @ New Jersey |

2008-09 TEAM HIGHS

POWER PLAYS

| | | | |
|---------------------------------|----|---------|----------------------|
| Most Power Plays, Game: | 11 | 1/16/09 | vs. New York Rangers |
| Most Power Plays Allowed, Game: | 10 | 11/1/08 | @ Columbus |

PENALTY MINUTES

| | | | |
|----------------------------------|----|---------|---------------|
| Most Penalty Minutes, Home Game: | 63 | 3/29/09 | vs. Vancouver |
| Most Penalty Minutes, Road Game: | 25 | 11/1/08 | @ Columbus |

| | | | |
|------------------------------------|---|----------|--------------|
| Fewest Penalty Minutes, Home Game: | 2 | 12/14/08 | vs. Columbus |
| Fewest Penalty Minutes, Road Game: | 4 | 12/28/08 | @ Minnesota |

| | | | |
|-------------------------------------|----|------------------------|---------------------|
| Most Penalty Minutes, Period, Home: | 59 | 3/29/09 | vs. Vancouver (3rd) |
| Most Penalty Minutes, Period, Road: | 16 | 2 times / last 2/21/09 | @ Dallas (1st) |

MARGIN OF GOAL

| | | | |
|-------------------------------|---|----------|-------------------|
| Largest Winning Margin, Home: | 6 | 12/7/08 | vs. Phoenix (7-1) |
| Largest Winning Margin, Road: | 7 | 12/16/08 | at Edmonton (9-2) |

| | | | |
|------------------------------|---|------------------------|---------------------|
| Largest Losing Margin, Home: | 4 | 2 times / last 3/29/09 | vs. Vancouver (0-4) |
| Largest Losing Margin, Road: | 4 | 2 times / last 2/7/09 | @ Vancouver (3-7) |

STREAKS

| | | |
|--|---|------------------------|
| Longest Winning Streak: | 9 | 12/7 - 12/28/08 |
| Longest Winless Streak: | 5 | 3/13 - 3/20/09 (0-3-2) |
| Longest Losing Streak (Games W/O Point): | 3 | 3/13 - 3/17/09 |


| | | |
|---|---|-------------------------------|
| Longest Home Winning Streak: | 5 | 12/3 - 12/26/08 |
| Longest Home Winless Streak: | 3 | 3 times . last 3/13 - 3/20/09 |
| Longest Home Losing Streak (Games W/O Point): | 2 | 2 times / last 3/13 - 3/15/09 |

| | | |
|---|---|------------------|
| Longest Road Winning Streak: | 5 | 12/12 - 12/28/08 |
| Longest Road Winless Streak: | 5 | 2/24 - 3/31/09 |
| Longest Road Losing Streak (Games W/O Point): | 3 | 2/24 - 3/17/09 |

| | |
|-----------------------------|-----|
| Consecutive Shutouts: | N/A |
| Consecutive Shutout Losses: | N/A |

WE'RE GOING STREAKING!

Defenseman Cam Barker registered a career-high nine-game point streak from March 7-25, 2009. Barker recorded two goals and eight assists during the streak.



2008-09 INDIVIDUAL HIGHS

INDIVIDUAL

| | | | |
|-------------------------------------|----|--|-------------------|
| Most Goals, Game, Home: | 3 | J. Toews, 2/27/09 | 4-5 vs. PIT |
| Most Goals, Game, Road: | 2 | 12 times / last B. Eager, 2/19/09 | 4-0 @ FLA |
| Most Goals, Period, Home: | 2 | 3 times / last M. Havlat, 2/14/09 | 6-2 vs. DAL (2nd) |
| Most Goals, Period, Road: | 2 | 5 times / last B. Eager, 2/19/09 | 4-0 @ FLA (3rd) |
| Most Assists, Game, Home: | 3 | 4 times / last D. Bolland 3/25/09 | 6-5 vs. SJ |
| Most Assists, Game, Road: | 3 | 3 times / last M. Walker, 2/5/09 | 5-2 @ CGY |
| Most Assists, Period, Home: | 3 | A. Ladd, 12/7/08 | 7-1 vs. PHX |
| Most Assists, Period, Road: | 2 | 7 times / last B. Campbell 2/24/09 | 3-5 @ NSH |
| Most Points, Game: | 4 | D. Byfuglien, 12/28/09 | 4-1 @ MIN |
| | | A. Ladd, 12/7/08 | 7-1 vs. PHX |
| Most Points, Road: | 4 | D. Byfuglien, 12/28/09 | 4-1 @ MIN |
| Most Points, Period, Home: | 3 | A. Ladd, 12/7/08 | 7-1 vs. PHX |
| Most Points, Period, Road: | 3 | T. Brouwer, 12/16/08 | 9-2 @ EDM |
| Most Shots, Game, Home: | 8 | P. Sharp, 12/3/08 | 4-2 vs. ANA |
| Most Shots, Game, Road: | 7 | D. Byfuglien, 3/17/09 | 2-3 @ NJ |
| Most Power Play Goals, Game: | 3 | J. Toews, 2/27/09 | 4-5 vs. PIT |
| Most Power Play Goals, Road: | 1 | Many Times / last J. Toews, 3/18/09 | 4-3 @ CBJ |
| Most Shorthanded Goals, Game: | 1 | 10 times / last C. Fraser, 4/1/09 | 3-1 vs. STL |
| Most Penalty Minutes, Game, Home: | 27 | K. Versteeg, 12/7/08 | 7-1 vs. PHX |
| Most Penalty Minutes, Game, Road: | 10 | D. Bolland, 2/21/09 | 3-1 @ DAL |
| Most Penalty Minutes, Period, Home: | 27 | K. Versteeg, 12/7/08 | 7-1 vs. PHX (3rd) |
| Most Penalty Minutes, Period, Road: | 10 | D. Bolland, 2/21/09 | 3-1 @ DAL (1st) |
| Longest Goal Streak: | 4 | 2 times / last M. Havlat (3/20/09 - 3/27/09) | |
| Longest Assist Streak: | 5 | 2 times / last C. Barker (3/7/09 - 3/15/09) | |

GOALTENDERS

| | | | |
|--------------------------------|----|-------------------------|------------------|
| Most Goals Allowed, Game: | 7 | Huet/Khabibulin, 2/7/09 | 3-7 @ VAN |
| Most Goals Allowed, Period: | 4 | C. Huet, 2/24/09 | 3-5 @ NSH (3rd) |
| Most Shots Against, Game: | 51 | C. Huet, 11/1/08 | 4-3 @ CBJ |
| Most Shots Against, Period: | 20 | 2 times / last 3/27/09 | 3-2 vs. NJ (1st) |
| Most Shots Against, OT Period: | 8 | 2 times / last 11/12/08 | 1-2 vs. BOS |
| Most Saves, Game: | 48 | C. Huet, 11/1/08 | 4-3 @ CBJ |
| Most Saves, Period: | 19 | N. Khabibulin, 12/30/08 | 0-4 @ DET (2nd) |
| Most Saves, OT Period: | 8 | 2 times / last 11/12/08 | 1-2 vs. BOS |

CLIMBING THE LADDER

Andrew Ladd returns with an assist against Boston on March 7, tallying the 100th point of his NHL career (42G, 58A).





THE LAST TIME...

GOALS - INDIVIDUAL

| | | |
|---------------------------------|----------|-------------------------------|
| Scored Three Goals, Home Game: | 2/27/09 | Jonathan Toews vs. Pittsburgh |
| Scored Three Goals, Road Game: | 11/17/07 | Patrick Sharp at Detroit |
| Allowed Three Goals, Home Game: | 4/13/06 | Brendan Shanahan, Detroit |
| Allowed Three Goals, Road Game: | 2/17/09 | Steven Stamkos, Tampa Bay |
| Scored Four Goals, Home Game: | 2/24/94 | Jeremy Roenick vs. Winnipeg |
| Scored Four Goals, Road Game: | 12/4/99 | Michael Nylander at Boston |
| Allowed Four Goals, Home Game: | 3/25/03 | Alexei Yashin, NY Islanders |
| Allowed Four Goals, Road Game: | 10/31/93 | Kevin Dineen, Philadelphia |
| Scored Five Goals, Home Game: | 2/3/82 | Grant Mulvey vs. St. Louis |
| Scored Five Goals, Road Game: | | NEVER |
| Allowed Five Goals, Home Game: | | NEVER |
| Allowed Five Goals, Road Game: | 1/15/75 | Yvan Cournoyer, Montreal |

GOALS - TEAM

| | | |
|-------------------------------|----------|---------------|
| Scored 10+ Goals, Home Game: | 10/12/88 | CHI 10, WPG 1 |
| Scored 10+ Goals, Road Game: | 1/30/69 | CHI 12, PHI 0 |
| Allowed 10+ Goals, Home Game: | 11/12/98 | TOR 10, CHI 3 |
| Allowed 10+ Goals, Road Game: | 12/4/87 | DET 12, CHI 0 |

GOALS - SHORTHANDED

| | | |
|--|----------|---------------------------------------|
| Scored 2+ Shorthanded Goals, Home Game: | 11/22/07 | Dowell & Sharp @ Calgary (2-1) |
| Allowed 2+ Shorthanded Goals, Road Game: | 10/5/05 | Lupul & R. Niedermayer, Anaheim (3-5) |

PENALTY SHOTS

| | | |
|--|----------|---|
| CHI Player Had Penalty Shot, Home Game: | 3/29/09 | P. Sharp vs. R. Luongo, Vancouver (No Goal) |
| CHI Player Had Penalty Shot, Road Game: | 4/11/09 | D. Byfuglien vs. T. Conklin, Detroit (Goal) |
| Rival Player Had Penalty Shot, Home Game: | 12/10/06 | J. Stoll, Edmonton, vs. N. Khabibulin (No Goal) |
| Rival Player Had Penalty Shot, Road Game: | 12/22/08 | M. Stajan, Toronto, vs. N. Khabibulin (No Goal) |
| CHI Player Scored Penalty Shot, Home Game: | 12/30/87 | Troy Murray vs. Kari Takko, Minnesota |
| CHI Player Scored Penalty Shot, Road Game: | 4/11/09 | D. Byfuglien vs. T. Conklin, Detroit |
| Rival Player Scored Penalty Shot, Home Game: | 12/10/06 | Jarret Stoll, Edmonton, vs. Nikolai Khabibulin |
| Rival Player Scored Penalty Shot, Road Game: | 3/13/07 | Bill Guerin, San Jose, vs. Patrick Lalime |

SHUTOUT / TIE

| | | |
|---|----------|--------------------------------------|
| CHI Recorded a Shutout, Home Game: | 12/10/08 | 2-0 vs. Ottawa (Cristobal Huet) |
| CHI Recorded a Shutout, Road Game: | 4/5/09 | 1-0 at Columbus (Nikolai Khabibulin) |
| Opponent Recorded a Shutout, Home Game: | 3/29/09 | 0-4 vs. Vancouver (Roberto Luongo) |
| Opponent Recorded a Shutout, Road Game: | 2/13/09 | 0-1 at St. Louis (Chris Mason) |
| CHI Played in a 0-0 Tie, Home Game: | 1/8/03 | vs. Phoenix (Leighton-Bierk) |
| CHI Played in a 0-0 Tie, Road Game: | 12/17/97 | at Edmonton (Hackett-Joseph) |

2008-09
REVIEW

2009 NHL ALL-STAR GAME



Not only did the Blackhawks' trip to the 2009 NHL All-Star Game expose the team's budding stars to some of the league's elite players, but the five Blackhawks who represented their team in Montreal also heralded the rebirth of Chicago hockey to the rest of the league.

For the first time since fans began voting, three Blackhawks players were named starters on the 2009 Western Conference All-Star team: Brian Campbell, Jonathan Toews and Patrick Kane – who led all vote-getters in the conference – and all three participated in the SuperSkills Competition. In addition, Kris Versteeg and Dave Bolland represented the Hawks in the annual YoungStars game.

The Blackhawks players showed the All-Star Game's worldwide audience what they could do: Kane and Toews each netted a goal during the West's 12-11 shootout loss and Brian Campbell tallied an assist.



2009 NHL WINTER CLASSIC



It was a New Year's Day to remember as the Blackhawks met the Detroit Red Wings inside the Frozen Confines of Wrigley Field for the NHL Winter Classic 2009. The game-time temperature hovered around freezing and a brisk wind was blowing through the venerable stadium, but the 40,818 fans who witnessed it forgot the cold in favor of celebrating hockey.

Though the Blackhawks lost the contest 6-4 to their Central Division rival, the game was a resounding success. The game had the largest television viewership for a regular-season NHL game since 1975 and was the talk of the sporting world in the weeks and months before and after the event.

Most importantly, both the players and fans in attendance had an unforgettable time.

"It was a cool feeling seeing 40,000 fans screaming and yelling," Patrick Kane said. "The atmosphere was really unreal."





2009 BLACKHAWKS TELEVISION AND RADIO NOTES

- The 2008-09 season, in conjunction with official television broadcasting partners Comcast SportsNet (57 games) and WGN Channel 9 (20 games), and league rightsholders NBC (two) and Versus (three), marked the first time in franchise history the Blackhawks televised all home and road regular-season games.
- The 2008-09 season also marked the historic first that Blackhawks hockey was broadcasted on News/Talk 720 WGN Radio, reaching 38 states and Canada.
- Blackhawks regular-season games on Comcast SportsNet this season posted the team's highest regular-season average in the history of Chicago regional sports television (1.26 household season average) and represented a 100% increase over 2007-08.
- Comcast SportsNet delivered its highest Blackhawks rating ever on May 11 for the team's Game 6 Western Conference Semifinals clincher, a 7.82 household rating (approx. 273,145 households).
- For its exclusive coverage of 10 total Stanley Cup Playoffs telecasts, Comcast SportsNet garnered close to 1.7 million Chicago TV households (1,683,229) tuning in for the network's first and second round game coverage.

TROY MURRAY
WGN RADIO 720

JOHN WIEDEMAN
WGN RADIO 720



2008-09 TIMELINE

JANUARY 3

JAY BLUNK is named Senior Vice President of Business Operations, departing the Chicago Cubs, where he served in the marketing department for the previous 22 years.

MARCH 7

BOBBY HULL and **STAN MIKITA** are honored as team ambassadors in a pre-game ceremony in front of a standing room only crowd; **TONY ESPOSITO** is honored in a separate ceremony, which is also in front of a standing room only crowd, 12 days later.

APRIL 1

For the first time in team history, the Blackhawks announce that they will televise the **ENTIRE 82-GAME REGULAR-SEASON SCHEDULE** and playoffs. In conjunction with Comcast Sportsnet Chicago and WGN Channel 9 Television and NHL broadcast rightsholders (Versus and NBC), every contest will air in high definition.

APRIL 4

The Blackhawks conclude the home portion of their 2007-08 season with **12 SELLOUT CROWDS** and 13 crowds in excess of 20,000 people.



APRIL 30

The Blackhawks sign a landmark **THREE-YEAR PARTNERSHIP** that makes News/Talk 720 WGN Radio the flagship station for Blackhawks hockey through the 2010-2011 season.

JUNE 12-13

PATRICK KANE is awarded the Calder Memorial Trophy as the NHL's top rookie for the 2007-08 season, marking the eighth time in franchise history a Blackhawks player accepts the honor. **JONATHAN TOEWS** finished as a finalist for the award and joined Kane on the 2007-08 NHL All-Rookie Team. With over 500 youth hockey players from the Chicago area and the Calder Trophy in attendance, the Blackhawks honored Kane and Toews with a rally at the United Center.

Tony Esposito was honored in front of a standing-room only crowd on March 19, 2008.



GATE 32

2008-09 TIMELINE



2008-09
REVIEW



Calder Trophy Rally hosted over 500 local youth hockey kids in first of its kind rally/press conference

2008-09 TIMELINE

JUNE 16

The Blackhawks announce the return of veteran Play-By-Play Announcer **PAT FOLEY** to the broadcast booth after a two-year hiatus. Foley, a member of the Chicago Sports Hall of Fame, previously had served as the voice of the Blackhawks for 25 years from 1981 to 2006.

JULY 7

The Blackhawks and Chicago Board Options Exchange (CBOE) announce a **MULTI-YEAR AGREEMENT** establishing CBOE as the "presenting sponsor" of the Chicago Blackhawks. As part of the sponsorship, two premier-location "CBOE seats," which will be situated on the glass at center ice, between the Blackhawks and visiting team player benches, will be auctioned for each home game.

JULY 16



In conjunction with the National Hockey League, the Chicago Blackhawks announce the team will host the defending Stanley Cup Champion Detroit Red Wings in an outdoor regular-season game, the **NHL WINTER CLASSIC 2009**, to be played at Wrigley Field on January 1, 2009.

JULY 18-20

The Inaugural Chicago Blackhawks Convention takes place, the **FIRST OF ITS KIND IN NHL HISTORY**. The event, which sold out in less than two weeks and entertained over 10,000 fans, featured current and former Blackhawks players, Q&A sessions, an interactive area – among many other events – at the Hilton Chicago.

JULY 31



The Blackhawks name Hockey Hall of Famer **SCOTTY BOWMAN** as a senior advisor to the hockey operations department. Bowman has been a part of a record 11 Stanley Cup winning teams and is the NHL's all-time leader with 1,226 regular-season wins and 223 postseason victories.




GATE 3 1/2 2008-09 TIMELINE



2008-09
REVIEW




10,000 fans attend Inaugural Blackhawks Convention at the Hilton Chicago from July 18-20, 2008.



2008-09 TIMELINE

SEPTEMBER 2

The Blackhawks and Chicago Cubs join forces for "Blackhawks Night at Wrigley Field." Defenseman **BRIAN CAMPBELL** throws out the first pitch and is joined by several teammates and alumni in a pre-game ceremony honoring the team. During the game several in-game promotions and broadcast features are dedicated to the Blackhawks.



SEPTEMBER 9

The Blackhawks and Chicago White Sox team up for "Blackhawks Night at U.S Cellular Field," in a unique cross-promotion coordinated by both team's marketing departments. The night features special promotions before, during and after the game, including a pre-game party and parade for Blackhawks season ticket holders and visits by Blackhawks players and legends. More than 1,000 Blackhawks season ticket holders purchased tickets to the contest, which featured a first-pitch "shot" by **PATRICK SHARP**.



SEPTEMBER 20

The Blackhawks host their first-ever **TRAINING CAMP FESTIVAL** at the United Center. The day included a 5K run/walk/skate, a 3-on-3 street hockey tournament, live music, interactive games and a public Blackhawks practice.

SEPTEMBER 23

On the day of their preseason opener, the Blackhawks announce that for the 2008-09 season the organization has surpassed its previous franchise record of 13,425 season ticketholders established in 1994-95, during the inaugural campaign at the United Center. **18,752** fans attend the game against the Columbus Blue Jackets, marking the **MOST TICKETS SOLD** for a home preseason contest in franchise history.



OCTOBER 5

The Blackhawks host their fourth and final preseason home contest, all of which drew **AT LEAST 18,000 FANS**.



GATE 2008-09 TIMELINE



2008-09
REVIEW




First-ever Training Camp Festival entertains crowd of thousands

2008-09 TIMELINE

OCTOBER 16

The Blackhawks name **JOEL QUENNEVILLE** the 37th head coach in franchise history after Denis Savard is relieved of his duties; Quenneville enters the Blackhawks post fifth among active coaches – and 18th in NHL history – with 438 wins (438-283-118). The 50-year-old Quenneville has guided nine of his 10 teams to the postseason, which includes time with the St. Louis Blues (1996-2004) and Colorado.



OCTOBER 25

The Blackhawks host **22,690 FANS** during a 6-5 shootout loss against the Detroit Red Wings at the United Center, marking the team's first crowd of over 22,000 fans in 2008-09; 13,754 season ticketholders are currently on board, representing a 304% increase from the start of the 2007-08 regular season.

NOVEMBER 12

The Blackhawks retire jersey No. 3 in honor of **PIERRE PILOTE** and the late **KEITH MAGNUSON** in a pre-game ceremony at the United Center in front of 22,092 fans, the team's ninth straight sell-out crowd to start the regular season. Pilote and Magnuson join Glenn Hall (1), Bobby Hull (9), Denis Savard (18), Stan Mikita (21) and Tony Esposito (35) as the only Blackhawks players to have their jersey numbers retired.



DECEMBER 7

The Blackhawks defeat the Phoenix Coyotes, 7-1, at the United Center in front of their **13TH STRAIGHT SELLOUT** crowd to start the regular season, surpassing the 12 sellout crowds the team hosted in 41 home dates during the 2007-08 season.



DECEMBER 13


Over **2,000 FANS** brave freezing temperatures to meet Brian Campbell and Kris Versteeg when the Blackhawks unveil the new **"BLACKHAWKS STORE,"** on 333 N. Michigan Ave in Chicago.



GATE 32 2008-09 TIMELINE



2008-09
REVIEW



PILOTE MAGNUSON

PIERRE PILOTE & KEITH MAGNUSON NIGHT • WEDNESDAY, NOVEMBER 12, 2008

Blackhawks retired jersey No. 3 in honor of Pierre Pilote and the late Keith Magnuson on November 12, 2008.

2008-09 TIMELINE

DECEMBER 26

The Blackhawks host their final home game of 2008 and set a regular-season franchise record at the United Center by entertaining **22,712 FANS** in a 5-1 win over the Philadelphia Flyers; the victory is Chicago's eighth straight, matching a franchise record.

DECEMBER 28

Backed by a four-point night from **DUSTIN BYFUGLIEN** and a 19-save performance by **CRISTOBAL HUET**, the Blackhawks establish a franchise record with their ninth straight win, a 4-1 victory over the Minnesota Wild at Excel Energy Center; Chicago's streak would hold at nine, the longest in the 82-year history of the franchise.

JANUARY 1, 2009

40,818 fans jam into Wrigley Field to watch the Blackhawks and Red Wings battle in **NHL WINTER CLASSIC 2009**, in the first outdoor professional hockey game in Chicago and second overall in the United States. Chicago is defeated by Detroit, 6-4, in front of the franchise record crowd. The game draws an 11.8 overnight rating and a 21 share (12:00 to 3:15 CT) on NBC in Chicago and over 4.4 million U.S. viewers overall, making it the most-watched NHL game in almost 34 years, according to Nielsen Media Research.

JANUARY 3, 2009

PATRICK KANE, JONATHAN TOEWS and **BRIAN CAMPBELL** are all voted onto the Western Conference's starting lineup for the NHL All-Star Game in Montreal on Jan. 25, marking the first time since fan voting began deciding All-Star starters in 1985-86 that the Blackhawks will have three starters in the mid-season classic. Kane and Toews finished first and second among Western Conference forwards while Campbell paced defensemen.


FEBRUARY 19, 2009

The Blackhawks are selected as one of four teams that will open the 2009-10 NHL regular season in Europe as part of **NHL PREMIERE 2009**. Chicago will face off against the Florida Panthers in Helsinki, Finland in a home-and-home set on Oct. 2 and 3, 2009.



GATE
32

2008-09 TIMELINE



2008-09
REVIEW

2008-09 TIMELINE

MARCH 12, 2009

The Blackhawks announce that season ticket prices for the 2009-10 season **WILL NOT INCREASE FROM 2008-09 SEASON TICKET PACKAGE PRICES**. The night before the announcement, Chicago hosts its 30th capacity crowd in 30 home dates this season, and 33rd consecutive dating back to the end of last season. The Blackhawks enter the final month of the NHL's regular-season leading the league with an average of 22,395 fans per game.

APRIL 3, 2009

The Blackhawks defeat the Nashville Predators, 3-1, at the United Center, clinching a spot in the **2009 STANLEY CUP PLAYOFFS**, marking the franchise's first postseason berth since 2002 and just its second in the last 11 years. A week later, Chicago locks up the fourth seed in the Western Conference, marking the first time the franchise will have home-ice advantage in the first round of the postseason since 1996.

APRIL 8, 2009

The Blackhawks shatter an **ALL-TIME SINGLE-SEASON ATTENDANCE RECORD** when Laura Fontana-Veja of Elmhurst, Ill., becomes the 835,972nd fan to pass through the turnstile before the team's 39th of 40 home dates at the United Center during the 2008-09 season, surpassing the previous mark of 835,971 set in 1995-96. Chicago earns a point a 4-3 shootout loss against the Columbus Blue Jackets later that night, giving the team 100 on the season, marking the seventh time in franchise history a Blackhawks club has reached the century mark in points and first since the 1992-93 squad racked up 106.

APRIL 12, 2009

The Blackhawks close out their regular-season slate with a 3-0 shutout win over the defending Stanley Cup Champion Detroit Red Wings in front of 22,376 fans at the United Center; the Blackhawks finish the regular season establishing an NHL club record by attracting an **AVERAGE OF 21,783 FANS** to their 40 home dates at United Center (not including the 40,818 who filled Wrigley Field for the Winter Classic on New Year's Day).



GATE
32

2008-09 TIMELINE



2008-09
REVIEW



Where the Hawks get more room to fly.

Only United offers Economy Plus[®], a special section near the front of the Economy cabin with up to 5 inches of extra legroom.


Visit united.com/economyplus.

 **UNITED**

It's time to fly.[®]

OPPONENTS

[Handwritten signature]
88



ANAHEIM DUCKS



RANDY CARLYLE



RYAN GETZLAF



BROADCAST TEAMS

Television Play-by-Play: John Ahlers
 Television Color Analyst: Brian Hayward
 Radio Play-by-Play: Steve Carroll
 Radio Color Analyst: Dan Wood

CLUB INFORMATION

Founded: 1993
 Home Arena: Honda Center (17,174)
 Address: 2695 E. Katella Ave, Anaheim, CA 92806
 Phone: 714-940-2900
 Fax: 714-940-2953
 Web Site: <http://ducks.nhl.com>
 Stanley Cup(s): 2007
 Chief Executive Officer: Michael Schulman
 General Manager: Bob Murray
 Head Coach: Randy Carlyle
 Assistant Coaches: Newell Brown, Dave Farris
 Director, Media and Communications: Alex Gilchrist
 2008-09 Record: 42-33-7 (91)
 2008-09 Finish: 2nd, Pacific Division
 2008-09 Playoffs: W Conf. Semifinals
 (def. by Detroit, 4-3)

2009-2010 MEETINGS

November 27 at Anaheim
 January 3 at Chicago
 January 10 at Chicago
 March 17 at Anaheim

2008-09 RESULTS

| DATE | LOCATION | SCORE | GOALTENDERS | GW/SO | GOAL |
|----------|------------|------------|----------------------------------|-------|---------|
| 11-28-08 | AT ANAHEIM | 0-1 L | HUET (L) / HILLER (W) | | GETZLAF |
| 12-03-08 | AT CHICAGO | 4-2 W | HUET (W) / HILLER (L) | | TOEWS |
| 01-28-09 | AT ANAHEIM | 3-2 W | KHABIBULIN (W) / HILLER (L) | | TOEWS |
| 03-03-09 | AT CHICAGO | 3-2 W (OT) | HUET (W) / SEBASTIEN-GIGUERE (O) | | HAVLAT |

| BLACKHAWKS | GP | G | A | PTS | +/- | PIM | ANAHEIM | GP | G | A | PTS | +/- | PIM |
|----------------|----|---|---|-----|-----|-----|----------------|----|---|---|-----|-----|-----|
| MARTIN HAVLAT | 4 | 2 | 2 | 4 | 1 | 2 | B. RYAN | 4 | 2 | 1 | 3 | 0 | 0 |
| JONATHAN TOEWS | 4 | 2 | 2 | 4 | 0 | 2 | C. PRONGER | 4 | 1 | 2 | 3 | -1 | 2 |
| DAVE BOLLAND | 4 | 1 | 2 | 3 | 1 | 2 | S. NIEDERMAYER | 4 | 0 | 3 | 3 | -2 | 0 |
| PATRICK KANE | 4 | 1 | 1 | 2 | -2 | 0 | RYAN GETZLAF | 4 | 1 | 1 | 2 | 0 | 6 |
| ANDREW LADD | 4 | 1 | 1 | 2 | 2 | 2 | DREW MILLER | 2 | 1 | 1 | 2 | 1 | 0 |
| PATRICK SHARP | 3 | 1 | 1 | 2 | 0 | 0 | COREY PERRY | 4 | 0 | 2 | 2 | -2 | 2 |
| DUNCAN KEITH | 4 | 0 | 2 | 2 | 4 | 2 | TEEMU SELANNE | 4 | 1 | 0 | 1 | -3 | 0 |
| COLIN FRASER | 4 | 0 | 2 | 2 | 1 | 0 | TRAVIS MOEN | 4 | 1 | 0 | 1 | 0 | 0 |
| KRIS VERSTEEG | 3 | 0 | 2 | 2 | 3 | 0 | R. NIEDERMAYER | 4 | 0 | 1 | 1 | -1 | 0 |
| TROY BROUWER | 4 | 1 | 0 | 1 | -1 | 0 | B. FESTERLING | 2 | 0 | 1 | 1 | 2 | 0 |
| ADAM BURISH | 2 | 1 | 0 | 1 | 1 | 2 | ANDREW EBBETT | 1 | 0 | 1 | 1 | 0 | 0 |
| BRIAN CAMPBELL | 4 | 0 | 1 | 1 | 1 | 0 | STEVE MONTADOR | 4 | 0 | 0 | 0 | -3 | 6 |
| MATT WALKER | 4 | 0 | 1 | 1 | 3 | 10 | B. MORRISON | 4 | 0 | 0 | 0 | -1 | 2 |
| D. BYFUGLIEN | 4 | 0 | 1 | 1 | 0 | 0 | GEORGE PARROS | 4 | 0 | 0 | 0 | 0 | 10 |
| B. SEABROOK | 4 | 0 | 0 | 0 | 4 | 0 | SAMMY PAHLSSON | 3 | 0 | 0 | 0 | -2 | 0 |
| CAM BARKER | 4 | 0 | 0 | 0 | -3 | 0 | CHRIS KUNITZ | 3 | 0 | 0 | 0 | 0 | 0 |
| BEN EAGER | 4 | 0 | 0 | 0 | 0 | 2 | BRET HEDICAN | 3 | 0 | 0 | 0 | -1 | 2 |
| CRAIG ADAMS | 3 | 0 | 0 | 0 | -1 | 0 | TODD MARCHANT | 3 | 0 | 0 | 0 | 0 | 0 |
| J. WISNIEWSKI | 2 | 0 | 0 | 0 | -1 | 0 | KENT HUSKINS | 2 | 0 | 0 | 0 | -1 | 2 |
| BRENT SOPEL | 2 | 0 | 0 | 0 | 0 | 2 | B. MIKKELSON | 2 | 0 | 0 | 0 | 0 | 0 |
| TIM BRENT | 1 | 0 | 0 | 0 | 0 | 2 | BRAD MAY | 2 | 0 | 0 | 0 | 0 | 2 |
| | | | | | | | RYAN WHITNEY | 1 | 0 | 0 | 0 | 0 | 0 |
| | | | | | | | S. BROOKBANK | 1 | 0 | 0 | 0 | 0 | 0 |
| | | | | | | | NATHAN MCIVER | 1 | 0 | 0 | 0 | 0 | 0 |
| | | | | | | | MIKE BROWN | 1 | 0 | 0 | 0 | 0 | 0 |
| | | | | | | | RYAN CARTER | 1 | 0 | 0 | 0 | -1 | 20 |

| GOALTENDER | GP | MIN | GA | SA | SV | AVG | W-L-OTL |
|----------------|----|-----|----|----|----|------|---------|
| CRISTOBAL HUET | 3 | 180 | 5 | 81 | 76 | 1.66 | 2-1-0 |
| N. KHABIBULIN | 1 | 60 | 2 | 38 | 36 | 2.01 | 1-0-0 |

| GOALTENDER | GP | MIN | GA | SA | SV | AVG | W-L-OTL |
|-------------------|----|-----|----|----|----|------|---------|
| HILLER | 3 | 177 | 6 | 93 | 87 | 2.03 | 1-2-0 |
| SEBASTIEN-GIGUERE | 1 | 62 | 3 | 37 | 34 | 2.93 | 0-0-1 |



ALL-TIME VERSUS ANAHEIM

| LIFETIME | GP | W | L | T | OTL | GF | GA | PTS |
|----------|----|----|----|---|-----|-----|-----|-----|
| AT HOME | 32 | 15 | 15 | 2 | 0 | 85 | 80 | 32 |
| ON ROAD | 30 | 9 | 18 | 3 | 0 | 62 | 84 | 21 |
| TOTALS | 62 | 24 | 33 | 5 | 0 | 147 | 164 | 53 |

THE LAST TIME THE BLACKHAWKS...

LAST WIN: March 2, 2009 (3-2, OT)
 LAST HOME WIN: March 2, 2009 (3-2, OT)
 LAST ROAD WIN: January 28, 2009 (3-2)
 LAST LOSS: November 28, 2008 (0-1 at Anaheim)
 LAST HOME LOSS: December 7, 2007 (3-5)
 LAST ROAD LOSS: November 28, 2008 (0-1)
 LAST TIE: October 26, 2003 (1-1 at Anaheim)
 LAST SHUTOUT WIN: March 5, 2008 (3-0 in Chicago)
 LAST SHUTOUT LOSS: Nov. 28, 2008 (0-1 in Anaheim)

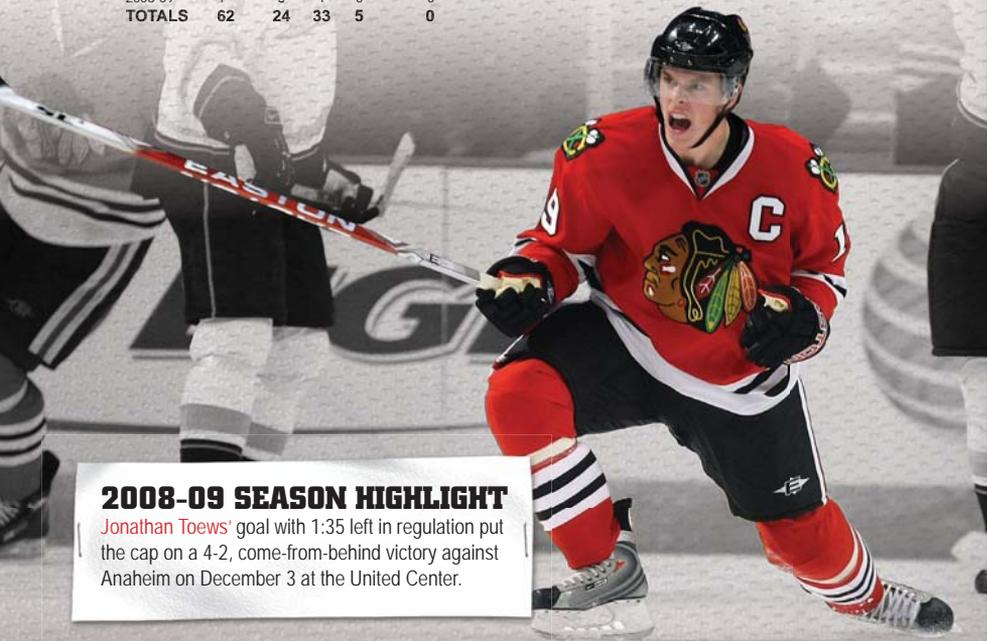
RECORD BY DECADE

| Decade | Record | PCT. |
|--------|---------|------|
| 1990's | 14-13-3 | .466 |
| 2000's | 10-20-2 | .343 |

SEASON-BY-SEASON RECORD

| | GP | W | L | T | OTL |
|---------|----------------------|----|----|---|-----|
| 1993-94 | 5 | 4 | 1 | 0 | - |
| 1994-95 | 4 | 3 | 1 | 0 | - |
| 1995-96 | 4 | 3 | 0 | 1 | - |
| 1996-97 | 4 | 0 | 3 | 1 | - |
| 1997-98 | 4 | 2 | 2 | 0 | - |
| 1998-99 | 4 | 1 | 3 | 0 | - |
| 1999-00 | 5 | 1 | 3 | 1 | 0 |
| 2000-01 | 4 | 2 | 2 | 0 | 0 |
| 2001-02 | 4 | 2 | 1 | 1 | 0 |
| 2002-03 | 4 | 0 | 4 | 0 | 0 |
| 2003-04 | 4 | 1 | 2 | 1 | 0 |
| 2004-05 | - SEASON CANCELLED - | | | | |
| 2005-06 | 4 | 0 | 4 | 0 | 0 |
| 2006-07 | 4 | 1 | 3 | 0 | 0 |
| 2007-08 | 4 | 1 | 3 | 0 | 0 |
| 2008-09 | 4 | 3 | 1 | 0 | 0 |
| TOTALS | 62 | 24 | 33 | 5 | 0 |

OPPONENTS



2008-09 SEASON HIGHLIGHT

Jonathan Toews' goal with 1:35 left in regulation put the cap on a 4-2, come-from-behind victory against Anaheim on December 3 at the United Center.

ATLANTA THRASHERS



JOHN ANDERSON



ILYA KOVALCHUK



CLUB INFORMATION

Founded: 1999-00
 Home Arena: Phillips Arena (18,545)
 Address: 101 Marietta Street, Suite 1900, Atlanta, GA, 30303
 Phone: 404-878-3000
 Fax: 404-878-3712
 Web Site: <http://thrashers.nhl.com>
 Stanley Cups: none
 Executive Vice President/ General Manager: Don Waddell
 Head Coach: John Anderson
 Assistant Coaches: Randy Cunneyworth, Todd Nelson,
 Steve Weeks
 Senior Director of Public Relations: Rob Koch
 Director, Thrashers Media Relations: Brian Potter
 Media Relations Assistant: Rob Tillotson
 2008-09 Record: 35-41-6 (76 points)
 2008-09 Finish: 5th, Southeast Division
 2008-09 Playoffs: DNQ

BROADCAST TEAMS

Television Play-by-Play: JP Dellacamera
 Television Color Analyst: Darren Eliot
 Radio Play-by-Play: Dan Kamal
 Radio Color Analyst: Jeff Odgers

2009-2010 MEETING

February 13 at Chicago

2008-09 RESULTS

| DATE | LOCATION | SCORE | GOALTENDERS | GW/SO GOAL |
|----------|------------|-------|-------------------------------|------------|
| 02-11-09 | AT ATLANTA | 3-1 W | KHABIBULIN (W) / LEHTONEN (L) | TOEWS |

| BLACKHAWKS | GP | G | A | PTS | +/- | PIM | ATLANTA | GP | G | A | PTS | +/- | PIM |
|----------------|----|---|---|-----|-----|-----|----------------|----|---|---|-----|-----|-----|
| CAM BARKER | 1 | 0 | 2 | 2 | 0 | 0 | I. KOVALCHUK | 1 | 1 | 0 | 1 | -1 | 0 |
| PATRICK SHARP | 1 | 1 | 0 | 1 | 0 | 2 | RON HAINSEY | 1 | 0 | 1 | 1 | -1 | 2 |
| DAVE BOLLAND | 1 | 1 | 0 | 1 | 1 | 0 | V. KOZLOV | 1 | 0 | 1 | 1 | -1 | 2 |
| JONATHAN TOEWS | 1 | 1 | 0 | 1 | 0 | 0 | M. SCHNEIDER | 1 | 0 | 0 | 0 | 0 | 0 |
| BRIAN CAMPBELL | 1 | 0 | 1 | 1 | 0 | 0 | TODD WHITE | 1 | 0 | 0 | 0 | -1 | 0 |
| PATRICK KANE | 1 | 0 | 1 | 1 | 0 | 0 | NICLAS HAVELID | 1 | 0 | 0 | 0 | 0 | 2 |
| KRIS VERSTEEG | 1 | 0 | 1 | 1 | 1 | 0 | TOBIAS ENSTROM | 1 | 0 | 0 | 0 | 0 | 0 |
| DUNCAN KEITH | 1 | 0 | 0 | 0 | 1 | 2 | BRYAN LITTLE | 1 | 0 | 0 | 0 | -1 | 0 |
| BRENT SEABROOK | 1 | 0 | 0 | 0 | 1 | 0 | RICH PEVERLEY | 1 | 0 | 0 | 0 | -1 | 0 |
| MATT WALKER | 1 | 0 | 0 | 0 | 0 | 0 | ZACH BOGOSIAN | 1 | 0 | 0 | 0 | 0 | 0 |
| ANDREW LADD | 1 | 0 | 0 | 0 | 0 | 0 | GARNET EXELBY | 1 | 0 | 0 | 0 | 0 | 0 |
| MARTIN HAVLAT | 1 | 0 | 0 | 0 | 0 | 0 | C. ARMSTRONG | 1 | 0 | 0 | 0 | 0 | 0 |
| AARON JOHNSON | 1 | 0 | 0 | 0 | 0 | 0 | E. CHRISTENSEN | 1 | 0 | 0 | 0 | 0 | 0 |
| TROY BROUWER | 1 | 0 | 0 | 0 | 0 | 0 | JOSEPH MOTZKO | 1 | 0 | 0 | 0 | 0 | 0 |
| CRAIG ADAMS | 1 | 0 | 0 | 0 | 0 | 2 | COLIN STUART | 1 | 0 | 0 | 0 | 0 | 0 |
| COLIN FRASER | 1 | 0 | 0 | 0 | 0 | 0 | ERIC PERRIN | 1 | 0 | 0 | 0 | 0 | 0 |
| ADAM BURISH | 1 | 0 | 0 | 0 | 0 | 2 | CHRIS THORBURN | 1 | 0 | 0 | 0 | 0 | 0 |
| BEN EAGER | 1 | 0 | 0 | 0 | 0 | 0 | ERIC BOULTON | 1 | 0 | 0 | 0 | 0 | 0 |

| GOALTENDER | GP | MIN | GA | SA | SV | AVG | W-L-OTL |
|---------------|----|-----|----|----|----|------|---------|
| N. KHABIBULIN | 1 | 60 | 1 | 37 | 36 | 1.00 | 1-0-0 |

| GOALTENDER | GP | MIN | GA | SA | SV | AVG | W-L-OTL |
|---------------|----|-----|----|----|----|------|---------|
| KARI LEHTONEN | 1 | 59 | 2 | 27 | 25 | 2.04 | 0-1-0 |

ATLANTA THRASHERS

ALL-TIME VERSUS ATLANTA

| LIFETIME | GP | W | L | T | OTL | GF | GA | PTS |
|----------|----|---|---|---|-----|----|----|-----|
| AT HOME | 3 | 2 | 1 | 0 | 0 | 8 | 3 | 4 |
| ON ROAD | 6 | 5 | 2 | 0 | 0 | 21 | 20 | 11 |
| TOTALS | 10 | 7 | 3 | 0 | 0 | 29 | 23 | 15 |

THE LAST TIME THE BLACKHAWKS...


| | |
|--------------------|------------------------------------|
| LAST WIN: | February 11, 2009 (3-1 at Atlanta) |
| LAST HOME WIN: | November 7, 2002 (5-0) |
| LAST ROAD WIN: | February 11, 2009 (3-1) |
| LAST LOSS: | October 27, 2007 (2-3 in Chicago) |
| LAST HOME LOSS: | October 27, 2007 (2-3) |
| LAST ROAD LOSS: | October 18, 2003 (2-7) |
| LAST TIE: | None |
| LAST SHUTOUT WIN: | Nov. 7, 2002 (5-0 at Chicago) |
| LAST SHUTOUT LOSS: | None |

RECORD BY DECADE

| Decade | Record | PCT. |
|--------|--------|-------|
| 1990's | 1-0-0 | 1.000 |
| 2000's | 6-3-0 | .667 |

SEASON-BY-SEASON RECORD

| | GP | W | L | T | OTL |
|---------|----------------------|---|---|---|-----|
| 1999-00 | 1 | 1 | 0 | 0 | 0 |
| 2000-01 | 3 | 1 | 1 | 0 | 0 |
| 2001-02 | 1 | 1 | 0 | 0 | 0 |
| 2002-03 | 1 | 1 | 0 | 0 | 0 |
| 2003-04 | 1 | 0 | 1 | 0 | 0 |
| 2004-05 | - SEASON CANCELLED - | | | | |
| 2005-06 | 1 | 1 | 0 | 0 | 0 |
| 2006-07 | - DID NOT PLAY - | | | | |
| 2007-08 | 1 | 0 | 1 | 0 | 0 |
| 2008-09 | 1 | 1 | 0 | 0 | 0 |
| TOTALS | 10 | 7 | 3 | 0 | 0 |




2008-09 SEASON HIGHLIGHT

Backed by two power-play assists from defenseman **Cam Barker**, the Blackhawks defeated the Thrashers 3-1 on Feb. 11 in Atlanta.

BOSTON BRUINS



CLAUDE JULIEN



ZDENO CHARA



BROADCAST TEAMS

Television Play-by-Play: Jack Edwards
 Television Color Analyst: Andy Brickley
 Radio Play-by-Play: Dave Goucher
 Radio Color Analyst: Bob Beers

2008-09 RESULTS

| DATE | LOCATION | SCORE | GOALTENDERS | GW/SO GOAL |
|----------|------------|------------|-----------------------------|------------|
| 11-12-08 | AT CHICAGO | 1-2 L (SO) | THOMAS (W) / KHABIBULIN (O) | AXELSSON |
| 03-07-09 | AT BOSTON | 3-5 L | THOMAS (W) / HUET (L) | KESSEL |

| BLACKHAWKS | GP | G | A | PTS | +/- | PIM | BOSTON | GP | G | A | PTS | +/- | PIM |
|----------------|----|---|---|-----|-----|-----|------------------|----|---|---|-----|-----|-----|
| JONATHAN TOEWS | 2 | 2 | 1 | 3 | -1 | 0 | PATRICE BERGERON | 2 | 0 | 3 | 3 | 3 | 0 |
| PATRICK KANE | 2 | 1 | 2 | 3 | -1 | 0 | MARK RECCHI | 1 | 2 | 0 | 2 | 2 | 0 |
| CAM BARKER | 2 | 0 | 2 | 2 | 0 | 2 | DENNIS WIDEMAN | 2 | 0 | 2 | 2 | 4 | 0 |
| KRIS VERSTEEG | 2 | 1 | 0 | 1 | 0 | 0 | PHILIP KESSEL | 2 | 1 | 0 | 1 | 0 | 0 |
| BRIAN CAMPBELL | 2 | 0 | 1 | 1 | -3 | 0 | DAVID KREJCI | 2 | 1 | 0 | 1 | 1 | 0 |
| ANDREW LADD | 2 | 0 | 1 | 1 | -1 | 0 | P.J. AXELSSON | 2 | 1 | 0 | 1 | 1 | 0 |
| MATT WALKER | 2 | 0 | 1 | 1 | -2 | 0 | MARGO STURM | 1 | 1 | 0 | 1 | 0 | 2 |
| DUNCAN KEITH | 2 | 0 | 0 | 0 | -2 | 0 | ZDENO CHARA | 2 | 0 | 1 | 1 | 1 | 4 |
| BRENT SEABROOK | 2 | 0 | 0 | 0 | -1 | 0 | ANDREW FERENCE | 2 | 0 | 1 | 1 | 4 | 4 |
| MARTIN HAVLAT | 2 | 0 | 0 | 0 | -3 | 0 | MARC SAVARD | 2 | 0 | 1 | 1 | 0 | 0 |
| TROY BROUWER | 2 | 0 | 0 | 0 | -1 | 4 | MILAN LUCIC | 2 | 0 | 1 | 1 | 0 | 2 |
| DAVE BOLLAND | 2 | 0 | 0 | 0 | -2 | 4 | CHUCK KOBASEW | 2 | 0 | 1 | 1 | 2 | 2 |
| D. BYFUGLIEN | 2 | 0 | 0 | 0 | 0 | 7 | AARON WARD | 2 | 0 | 0 | 0 | 1 | 2 |
| COLIN FRASER | 2 | 0 | 0 | 0 | -1 | 2 | MICHAEL RYDER | 2 | 0 | 0 | 0 | 2 | 2 |
| AARON JOHNSON | 2 | 0 | 0 | 0 | 0 | 2 | MARK STUART | 2 | 0 | 0 | 0 | -1 | 2 |
| ADAM BURISH | 2 | 0 | 0 | 0 | -1 | 2 | STEPHANE YELLE | 2 | 0 | 0 | 0 | 0 | 0 |
| BEN EAGER | 2 | 0 | 0 | 0 | -1 | 2 | MATT HUNWICK | 2 | 0 | 0 | 0 | 1 | 0 |
| PATRICK SHARP | 1 | 0 | 0 | 0 | 0 | 0 | SHAWN THORNTON | 2 | 0 | 0 | 0 | 0 | 17 |
| P. PELLETIER | 1 | 0 | 0 | 0 | -1 | 0 | SHANE HNDY | 1 | 0 | 0 | 0 | -1 | 0 |
| | | | | | | | BLAKE WHEELER | 1 | 0 | 0 | 0 | 0 | 0 |

| GOALTENDER | GP | MIN | GA | SA | SV | AVG | W-L-OTL | GOALTENDER | GP | MIN | GA | SA | SV | AVG | W-L-OTL |
|----------------|----|-----|----|----|----|------|---------|------------|----|-----|----|----|----|------|---------|
| N. KHABIBULIN | 1 | 64 | 1 | 39 | 38 | 0.94 | 0-0-1 | TIM THOMAS | 2 | 124 | 4 | 67 | 63 | 1.93 | 2-0-0 |
| CRISTOBAL HUET | 1 | 59 | 4 | 38 | 34 | 4.04 | 0-1-0 | | | | | | | | |

CLUB INFORMATION

Founded: 1924-25
 Home Arena: TD Garden (17,565)
 Address: 100 Legends Way, Boston, MA, 02114
 Phone: 617-524-BEAR
 Fax: 617-523-7184
 Web Site: bostonbruins.com
 Stanley Cups: Five (most recent, 1972)
 Chairman and CEO: Jeremy M. Jacobs
 Executive Vice President: Charles Jacobs
 General Manager: Peter Chiarelli
 Head Coach: Claude Julien
 Assistant Coaches: Doug Houda, Craig Ramsay, Geoff Ward
 Director, Communications: Mathew Chmura
 Manager, Media Relations: Eric Tosi
 2008-09 Record: 53-19-10 (116 points)
 2008-09 Finish: 1st, Northeast Division
 2008-09 Playoffs: E. Conf. Semifinals (def. by Carolina, 4-3)

2009-2010 MEETINGS

December 18 at Chicago
 January 8 at Boston

OPPONENTS

GATE 3½ BOSTON BRUINS

ALL-TIME VERSUS BOSTON

| LIFETIME | GP | W | L | T | OTL | GF | GA | PTS |
|----------|-----|-----|-----|----|-----|------|------|-----|
| AT HOME | 288 | 147 | 95 | 45 | 1 | 930 | 774 | 340 |
| ON ROAD | 286 | 89 | 163 | 34 | 0 | 812 | 1031 | 212 |
| TOTALS | 574 | 236 | 258 | 79 | 1 | 1742 | 1805 | 552 |

THE LAST TIME THE BLACKHAWKS...

| | |
|--------------------|------------------------------------|
| LAST WIN: | February 14, 2004 (2-1 in Chicago) |
| LAST HOME WIN: | February 14, 2004 (2-1) |
| LAST ROAD WIN: | January 30, 2003 (3-1) |
| LAST LOSS: | March 7, 2009 (3-5 at Boston) |
| LAST HOME LOSS: | November 12, 2008 (1-2, SO) |
| LAST ROAD LOSS: | March 7, 2009 (3-5) |
| LAST TIE: | October 28, 2001 (3-3 in Chicago) |
| LAST SHUTOUT WIN: | March 22, 1998 (1-0 in Chicago) |
| LAST SHUTOUT LOSS: | Feb. 27, 1994 (0-4 in Chicago) |

RECORD BY DECADE

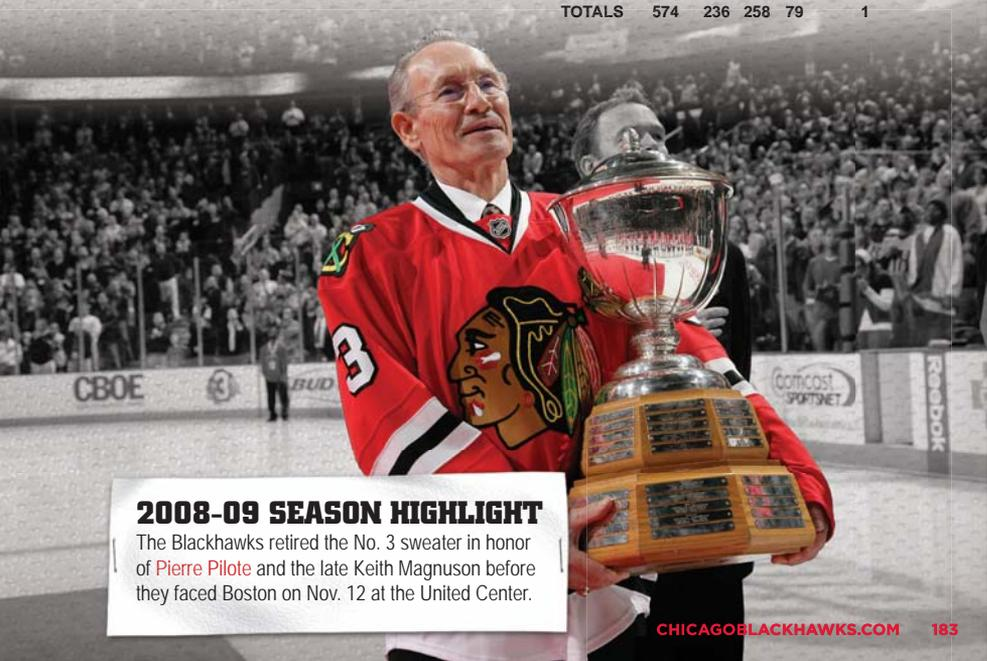
| Decade | Record | PCT. |
|--------|----------|------|
| 1920's | 6-14-4 | .250 |
| 1930's | 25-33-8 | .378 |
| 1940's | 47-46-13 | .443 |
| 1950's | 46-69-24 | .331 |
| 1960's | 70-36-18 | .565 |
| 1970's | 15-25-7 | .319 |
| 1980's | 11-19-1 | .355 |
| 1990's | 13-5-1 | .684 |
| 2000's | 3-5-2 | .400 |

SEASON-BY-SEASON RECORD (SINCE 1975)

| | GP | W | L | T | OTL |
|---------|----|---|---|---|-----|
| 1975-76 | 4 | 0 | 3 | 1 | - |
| 1976-77 | 4 | 0 | 4 | 0 | - |
| 1977-78 | 4 | 1 | 3 | 0 | - |
| 1978-79 | 5 | 1 | 3 | 1 | - |
| 1979-80 | 4 | 2 | 2 | 0 | - |
| 1980-81 | 4 | 1 | 3 | 0 | - |
| 1981-82 | 3 | 2 | 1 | 0 | - |
| 1982-83 | 3 | 0 | 3 | 0 | - |
| 1983-84 | 3 | 2 | 1 | 0 | - |
| 1984-85 | 3 | 3 | 0 | 0 | - |
| 1985-86 | 3 | 2 | 1 | 0 | - |
| 1986-87 | 3 | 1 | 1 | 1 | - |
| 1987-88 | 3 | 0 | 3 | 0 | - |
| 1988-89 | 3 | 0 | 3 | 0 | - |
| 1989-90 | 3 | 0 | 3 | 0 | - |
| 1990-91 | 3 | 1 | 2 | 0 | - |
| 1991-92 | 3 | 2 | 1 | 0 | - |

| | GP | W | L | T | OTL |
|---------------|----------------------|------------|------------|-----------|----------|
| 1992-93 | 2 | 2 | 0 | 0 | - |
| 1993-94 | 2 | 1 | 1 | 0 | - |
| 1994-95 | - DID NOT PLAY - | | | | |
| 1995-96 | 2 | 2 | 0 | 0 | - |
| 1996-97 | 2 | 1 | 0 | 1 | - |
| 1997-98 | 2 | 2 | 0 | 0 | - |
| 1998-99 | 2 | 0 | 1 | 1 | - |
| 1999-00 | 2 | 2 | 0 | 0 | - |
| 2000-01 | 1 | 0 | 1 | 0 | 0 |
| 2001-02 | 2 | 0 | 1 | 1 | 0 |
| 2002-03 | 2 | 2 | 0 | 0 | 0 |
| 2003-04 | 1 | 1 | 0 | 0 | 0 |
| 2004-05 | - SEASON CANCELLED - | | | | |
| 2005-06 | - DID NOT PLAY - | | | | |
| 2006-07 | 1 | 0 | 1 | 0 | 0 |
| 2007-08 | 1 | 0 | 1 | 0 | 0 |
| 2008-09 | 2 | 0 | 1 | 0 | 1 |
| TOTALS | 574 | 236 | 258 | 79 | 1 |

OPPONENTS



2008-09 SEASON HIGHLIGHT

The Blackhawks retired the No. 3 sweater in honor of Pierre Pilote and the late Keith Magnuson before they faced Boston on Nov. 12 at the United Center.

BUFFALO SABRES



LINDY RUFF



THOMAS VANEK



BROADCAST TEAMS

Television/Radio Play-by-Play:Rick Jeanneret
Television/Radio Color Analyst:Harry Neale

CLUB INFORMATION

Founded: 1970-71
Home Arena: HSBC Arena (18,690)
Address: One Seymour H. Knox III Plaza, Buffalo, NY 14203
Phone: 716-855-4100
Fax: 716-855-4122
Web Site: sabres.com
Stanley Cups: none
Owner: B. Thomas Golisano
General Manager: Darcy Regier
Head Coach: Lindy Ruff
Associate Coaches: Brian McCutcheon, James Patrick
Director, Public Relations: Michael Gilbert
Coordinator, Media Relations: Chris Bandura
Manager, Publications and Hockey Information: Kevin Snow
2008-09 Record: 41-32-9 (91 points)
2008-09 Finish: 3rd, Northeast Division
2008-09 Playoffs: DNP

2009-2010 MEETING

December 11 at Buffalo

2008-09 RESULTS

| DATE | LOCATION | SCORE | GOALTENDERS | GW/SO | GOAL |
|----------|------------|-------|-----------------------|-------|-------|
| 01-14-09 | AT CHICAGO | 4-1 W | HUET (W) / LALIME (L) | | TOEWS |

| BLACKHAWKS | GP | G | A | PTS | +/- | PIM | BUFFALO | GP | G | A | PTS | +/- | PIM |
|----------------|----|---|---|-----|-----|-----|------------------|----|---|---|-----|-----|-----|
| JONATHAN TOEWS | 1 | 1 | 1 | 2 | 2 | 2 | ALES KOTALIK | 1 | 1 | 0 | 1 | 1 | 0 |
| KRIS VERSTEEG | 1 | 0 | 2 | 2 | 2 | 0 | TEPPO NUMMINEN | 1 | 0 | 1 | 1 | -1 | 2 |
| J. WISNIEWSKI | 1 | 1 | 0 | 1 | 1 | 0 | ADAM MAIR | 1 | 0 | 1 | 1 | 1 | 0 |
| MARTIN HAVLAT | 1 | 1 | 0 | 1 | 1 | 2 | JAROSLAV SPACEK | 1 | 0 | 0 | 0 | -2 | 0 |
| PATRICK SHARP | 1 | 1 | 0 | 1 | 0 | 0 | DEREK ROY | 1 | 0 | 0 | 0 | -1 | 0 |
| MATT WALKER | 1 | 0 | 1 | 1 | 1 | 0 | CRAIG RIVET | 1 | 0 | 0 | 0 | 0 | 4 |
| ANDREW LADD | 1 | 0 | 1 | 1 | 1 | 0 | THOMAS VANEK | 1 | 0 | 0 | 0 | -1 | 0 |
| DUNCAN KEITH | 1 | 0 | 1 | 1 | 1 | 0 | HENRIK TALLINDER | 1 | 0 | 0 | 0 | -1 | 0 |
| BEN EAGER | 1 | 0 | 1 | 1 | 1 | 8 | TONI LYDMAN | 1 | 0 | 0 | 0 | 0 | 2 |
| BRENT SEABROOK | 1 | 0 | 0 | 0 | 2 | 4 | JASON POMINVILLE | 1 | 0 | 0 | 0 | -2 | 0 |
| BRIAN CAMPBELL | 1 | 0 | 0 | 0 | 1 | 0 | TIM CONNOLLY | 1 | 0 | 0 | 0 | -2 | 0 |
| DAVE BOLLAND | 1 | 0 | 0 | 0 | 1 | 0 | DREW STAFFORD | 1 | 0 | 0 | 0 | -1 | 0 |
| CAM BARKER | 1 | 0 | 0 | 0 | 0 | 0 | PAUL GAUSTAD | 1 | 0 | 0 | 0 | 1 | 2 |
| PATRICK KANE | 1 | 0 | 0 | 0 | 0 | 0 | JOCHEN HECHT | 1 | 0 | 0 | 0 | -2 | 0 |
| COLIN FRASER | 1 | 0 | 0 | 0 | -1 | 0 | ANDREJ SEKERA | 1 | 0 | 0 | 0 | -2 | 0 |
| D. BYFUGLIEN | 1 | 0 | 0 | 0 | 1 | 0 | C. MACARTHUR | 1 | 0 | 0 | 0 | -1 | 0 |
| CRAIG ADAMS | 1 | 0 | 0 | 0 | 0 | 0 | DANIEL PAILLE | 1 | 0 | 0 | 0 | -1 | 0 |
| ADAM BURISH | 1 | 0 | 0 | 0 | 1 | 0 | MATT ELLIS | 1 | 0 | 0 | 0 | -1 | 2 |

| GOALTENDER | GP | MIN | GA | SA | SV | AVG | W-L-OTL |
|----------------|----|-----|----|----|----|------|---------|
| CRISTOBAL HUET | 1 | 60 | 1 | 23 | 22 | 1.00 | 1-0-0 |

| GOALTENDER | GP | MIN | GA | SA | SV | AVG | W-L-OTL |
|----------------|----|-----|----|----|----|------|---------|
| PATRICK LALIME | 1 | 60 | 4 | 25 | 21 | 4.00 | 0-1-0 |

GATE 3 1/2

BUFFALO SABRES

ALL-TIME VERSUS BUFFALO

| LIFETIME | GP | W | L | T | OTL | GF | GA | PTS |
|----------|-----|----|----|----|-----|-----|-----|-----|
| AT HOME | 53 | 28 | 18 | 6 | 1 | 169 | 142 | 64 |
| ON ROAD | 54 | 14 | 33 | 7 | 0 | 139 | 200 | 35 |
| TOTALS | 107 | 42 | 51 | 13 | 1 | 308 | 342 | 99 |

THE LAST TIME THE BLACKHAWKS...

LAST WIN: January 14, 2009 (4-1 in Chicago)
 LAST HOME WIN: January 14, 2009 (4-1)
 LAST ROAD WIN: December 19, 2001 (6-5)
 LAST LOSS: December 15, 2007 (1-3 at Buffalo)
 LAST HOME LOSS: January 10, 2007 (1-2)
 LAST ROAD LOSS: December 15, 2007 (1-3)
 LAST TIE: December 13, 2002 (1-1 at Buffalo)
 LAST SHUTOUT WIN: October 13, 2002 (3-0 in Chicago)
 LAST SHUTOUT LOSS: Nov. 22, 1991 (0-2 at Buffalo)

RECORD BY DECADE

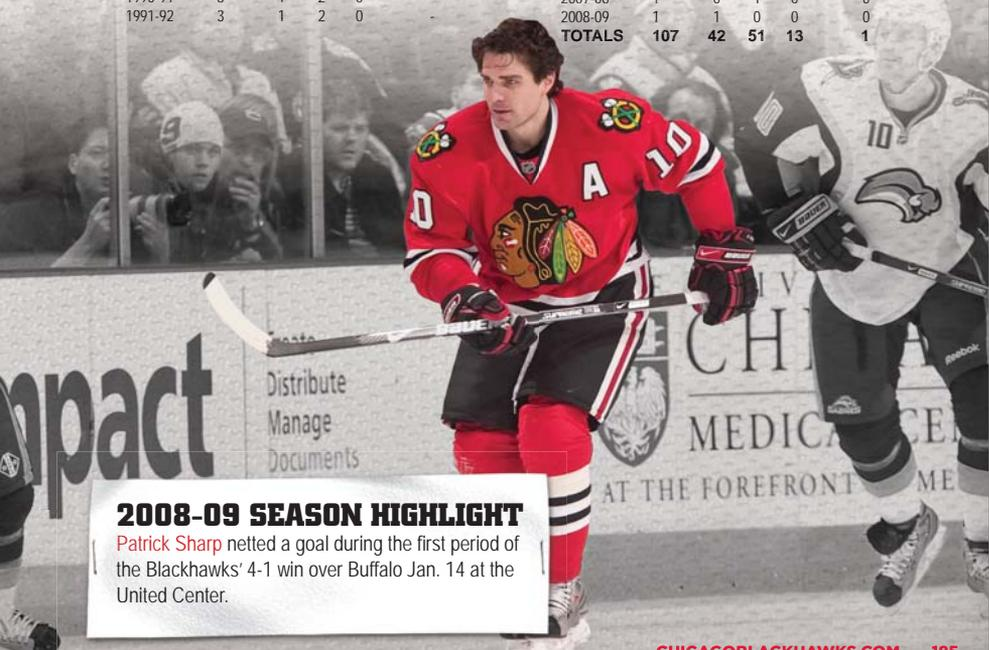
| Decade | Record | PCT. |
|--------|----------|------|
| 1970's | 17-19-11 | .362 |
| 1980's | 13-17-1 | .419 |
| 1990's | 9-10-0 | .473 |
| 2000's | 3-5-1 | .389 |

SEASON-BY-SEASON RECORD (SINCE 1975)

| | GP | W | L | T | OTL |
|---------|----|---|---|---|-----|
| 1975-76 | 4 | 0 | 2 | 2 | - |
| 1976-77 | 4 | 1 | 3 | 0 | - |
| 1977-78 | 4 | 1 | 2 | 1 | - |
| 1978-79 | 5 | 2 | 2 | 1 | - |
| 1979-80 | 4 | 1 | 1 | 2 | - |
| 1980-81 | 4 | 2 | 2 | 0 | - |
| 1981-82 | 3 | 1 | 2 | 0 | - |
| 1982-83 | 3 | 1 | 1 | 1 | - |
| 1983-84 | 3 | 2 | 1 | 0 | - |
| 1984-85 | 3 | 0 | 3 | 0 | - |
| 1985-86 | 3 | 2 | 1 | 0 | - |
| 1986-87 | 3 | 1 | 2 | 0 | - |
| 1987-88 | 3 | 1 | 2 | 0 | - |
| 1988-89 | 3 | 1 | 2 | 0 | - |
| 1989-90 | 3 | 2 | 1 | 0 | - |
| 1990-91 | 3 | 1 | 2 | 0 | - |
| 1991-92 | 3 | 1 | 2 | 0 | - |

| | GP | W | L | T | OTL |
|----------------------|------------|-----------|-----------|-----------|----------|
| 1992-93 | 2 | 0 | 2 | 0 | - |
| 1993-94 | 2 | 1 | 1 | 0 | - |
| 1994-95 | - | - | - | - | - |
| - DID NOT PLAY - | | | | | |
| 1995-96 | 2 | 2 | 0 | 0 | - |
| 1996-97 | 2 | 1 | 1 | 0 | - |
| 1997-98 | 2 | 2 | 0 | 0 | - |
| 1998-99 | 2 | 1 | 1 | 0 | - |
| 1999-00 | 2 | 0 | 1 | 0 | 1 |
| 2000-01 | 2 | 0 | 2 | 0 | 0 |
| 2001-02 | 1 | 1 | 0 | 0 | 0 |
| 2002-03 | 2 | 1 | 0 | 1 | 0 |
| 2003-04 | 1 | 0 | 1 | 0 | 0 |
| 2004-05 | - | - | - | - | - |
| - SEASON CANCELLED - | | | | | |
| 2005-06 | - | - | - | - | - |
| - DID NOT PLAY - | | | | | |
| 2006-07 | 1 | 0 | 1 | 0 | 0 |
| 2007-08 | 1 | 0 | 1 | 0 | 0 |
| 2008-09 | 1 | 1 | 0 | 0 | 0 |
| TOTALS | 107 | 42 | 51 | 13 | 1 |

OPPONENTS




2008-09 SEASON HIGHLIGHT

Patrick Sharp netted a goal during the first period of the Blackhawks' 4-1 win over Buffalo Jan. 14 at the United Center.

CALGARY FLAMES



BRENT SUTTER



JAROME IGINLA



CLUB INFORMATION

Founded: 1972-73 (Atlanta), 1980-81 (Calgary)
 Home Arena: Pengrowth Saddledome (19,289)
 Address: P.O. Box 1540, Station M, Calgary, Alb., T2P 3B9
 Phone: 403-777-2177
 Fax: 403-777-2171
 Web Site: calgaryflames.com
 Stanley Cups: 1 (1989)
 President/Chief Executive Officer: Ken King
 General Manager: Darryl Sutter
 Head Coach: Brent Sutter
 Assistant Coaches: ...Dave Lowry, Ryan McGill, Jamie McLennan
 Rob Cookson
 Vice President, Communications: Peter Hanlon
 2008-09 Record: 46-30-6 (98 points)
 2008-09 Finish: 2nd, Northwest Division
 2007-08 Playoffs: W. Conf. Quarterfinals (def. by Chicago, 4-2)

BROADCAST TEAMS

Television Play-by-Play: Peter Loubardias
 Television Color Analyst: John Garrett, Charlie Simmer
 Radio Play-by-Play: Peter Naher
 Radio Color Analyst: Mike Rogers

2009-2010 MEETINGS

October 12 at Chicago
 November 19 at Calgary
 January 21 at Calgary
 April 4 at Chicago

2008-09 RESULTS

| DATE | LOCATION | SCORE | GOALTENDERS | GW/SO GOAL |
|----------|------------|------------|--------------------------------|------------|
| 11-09-08 | AT CHICAGO | 6-1 W | HUET (W) / KIPRUSOFF (L) | JOHNSON |
| 12-19-08 | AT CALGARY | 3-2 W (OT) | KHABIBULIN (W) / KIPRUSOFF (O) | KEITH |
| 01-04-09 | AT CHICAGO | 5-2 W | KHABIBULIN (W) / KIPRUSOFF (L) | VERSTEEG |
| 02-05-09 | AT CALGARY | 5-2 W | KHABIBULIN (W) / KIPRUSOFF (L) | BURISH |

| BLACKHAWKS | GP | G | A | PTS | +/- | PIM | CALGARY | GP | G | A | PTS | +/- | PIM |
|----------------|----|---|---|-----|-----|-----|----------------|----|----|---|-----|-----|-----|
| MARTIN HAVLAT | 4 | 2 | 4 | 6 | 1 | 4 | TODD BERTUZZI | 4 | 2 | 1 | 3 | 1 | 8 |
| ANDREW LADD | 4 | 2 | 4 | 6 | 5 | 2 | RENE BOURQUE | 4 | 1 | 2 | 3 | 2 | 4 |
| TROY BROUWER | 4 | 2 | 2 | 4 | 2 | 5 | JAROME IGINLA | 4 | 0 | 3 | 3 | -9 | 0 |
| PATRICK KANE | 3 | 2 | 2 | 4 | 2 | 4 | DION PHANEUF | 4 | -1 | 1 | 2 | -7 | 0 |
| KRIS VERSTEEG | 4 | 2 | 1 | 3 | 2 | 0 | D. LANGKOW | 4 | 1 | 0 | 1 | -1 | 0 |
| DAVE BOLLAND | 4 | 2 | 1 | 3 | 5 | 4 | DAVID MOSS | 4 | 1 | 0 | 1 | 0 | 0 |
| DUNCAN KEITH | 4 | 1 | 2 | 3 | 5 | 4 | DUSTIN BOYD | 4 | 1 | 0 | 1 | -2 | 0 |
| JONATHAN TOEWS | 4 | 1 | 2 | 3 | 2 | 2 | ROBYN REGEHR | 4 | 0 | 1 | 1 | -1 | 5 |
| MATT WALKER | 4 | 0 | 3 | 3 | 4 | 12 | CORY SARICH | 4 | 0 | 1 | 1 | -3 | 18 |
| CAM BARKER | 3 | 0 | 3 | 3 | -2 | 0 | CRAIG CONROY | 4 | 0 | 1 | 1 | -4 | 4 |
| PATRICK SHARP | 4 | 1 | 1 | 2 | -1 | 0 | ADRIAN AUCCOIN | 4 | 0 | 0 | 0 | -1 | 4 |
| COLIN FRASER | 4 | 1 | 1 | 2 | 3 | 7 | M. CAMMALLERI | 4 | 0 | 0 | 0 | -9 | 0 |
| BRENT SEABROOK | 4 | 0 | 2 | 2 | 4 | 4 | MARK GIORDANO | 4 | 0 | 0 | 0 | -3 | 9 |
| BRIAN CAMPBELL | 4 | 0 | 2 | 2 | 0 | 0 | ERIC NYSTROM | 4 | 0 | 0 | 0 | -1 | 4 |
| D. BYFUGLIEN | 4 | 1 | 0 | 1 | -1 | 20 | M. LOMBARDI | 3 | 0 | 0 | 0 | -2 | 0 |
| ADAM BURISH | 3 | 1 | 0 | 1 | 3 | 0 | ADAM PARDY | 3 | 0 | 0 | 0 | 0 | 4 |
| AARON JOHNSON | 2 | 1 | 0 | 1 | 4 | 2 | C. GLENCROSS | 3 | 0 | 0 | 0 | -2 | 0 |
| CRAIG ADAMS | 2 | 0 | 1 | 1 | 1 | 0 | ANDRE ROY | 3 | 0 | 0 | 0 | -1 | 11 |
| BEN EAGER | 4 | 0 | 0 | 0 | 1 | 23 | JAMIE LUNDMARK | 1 | 0 | 0 | 0 | 0 | 0 |
| J. WISNIEWSKI | 3 | 0 | 0 | 0 | 3 | 0 | WAYNE PRIMEAU | 1 | 0 | 0 | 0 | 0 | 0 |
| | | | | | | | JIM VANDERMEER | 1 | 0 | 0 | 0 | -2 | 0 |
| | | | | | | | BRANDON PRUST | 1 | 0 | 0 | 0 | -1 | 12 |

| GOALTENDER | GP | MIN | GA | SA | SV | AVG | W-L-OTL |
|----------------|----|-----|----|-----|----|------|---------|
| N. KHABIBULIN | 3 | 180 | 6 | 101 | 95 | 2.00 | 3-0-0 |
| CRISTOBAL HUET | 1 | 60 | 1 | 23 | 22 | 1.00 | 1-0-0 |

| GOALTENDER | GP | MIN | GA | SA | SV | AVG | W-L-OTL |
|---------------|----|-----|----|-----|-----|------|---------|
| M. KIPRUSOFF | 4 | 219 | 17 | 118 | 101 | 4.66 | 0-3-1 |
| C. MCELHINNEY | 1 | 19 | 0 | 7 | 7 | 0.00 | 0-0-0 |

GATE 3 1/2

CALGARY FLAMES

ALL-TIME VERSUS CALGARY

| LIFETIME | GP | W | L | T | OTL | GF | GA | PTS |
|----------|-----|----|----|----|-----|-----|-----|-----|
| AT HOME | 69 | 30 | 26 | 13 | 0 | 222 | 200 | 73 |
| ON ROAD | 71 | 27 | 30 | 13 | 1 | 211 | 218 | 68 |
| TOTALS | 140 | 57 | 56 | 26 | 1 | 433 | 418 | 141 |

THE LAST TIME THE BLACKHAWKS...

| | |
|--------------------|-----------------------------------|
| LAST WIN: | February 5, 2009 (5-2 in Calgary) |
| LAST HOME WIN: | January 4, 2009 (5-2) |
| LAST ROAD WIN: | February 5, 2009 (5-2 in Calgary) |
| LAST LOSS: | March 16, 2008 (2-3 in Chicago) |
| LAST HOME LOSS: | March 16, 2008 (2-3) |
| LAST ROAD LOSS: | November 22, 2006 (1-4) |
| LAST TIE: | February 6, 2003 (2-2 at Calgary) |
| LAST SHUTOUT WIN: | Jan. 26, 2006 (2-0 in Chicago) |
| LAST SHUTOUT LOSS: | March 7, 2003 (0-2 in Chicago) |

RECORD BY DECADE

| Decade | Record | PCT. |
|--------|---------|------|
| 1970's | 18-13-9 | .450 |
| 1980's | 9-16-6 | .290 |
| 1990's | 15-12-9 | .417 |
| 2000's | 15-15-2 | .429 |

SEASON-BY-SEASON RECORD (SINCE 1975)

| | GP | W | L | T | OTL |
|---------|----|---|---|---|-----|
| 1975-76 | 5 | 2 | 2 | 1 | - |
| 1976-77 | 5 | 2 | 3 | 0 | - |
| 1977-78 | 5 | 2 | 1 | 2 | - |
| 1978-79 | 5 | 2 | 1 | 2 | - |
| 1979-80 | 4 | 2 | 0 | 2 | - |
| 1980-81 | 4 | 1 | 0 | 3 | - |
| 1981-82 | 3 | 2 | 0 | 1 | - |
| 1982-83 | 3 | 1 | 2 | 0 | - |
| 1983-84 | 3 | 1 | 2 | 0 | - |
| 1984-85 | 3 | 2 | 1 | 0 | - |
| 1985-86 | 3 | 2 | 1 | 0 | - |
| 1986-87 | 3 | 0 | 3 | 0 | - |
| 1987-88 | 3 | 0 | 2 | 1 | - |
| 1988-89 | 3 | 0 | 3 | 0 | - |
| 1989-90 | 3 | 0 | 2 | 1 | - |
| 1990-91 | 3 | 1 | 2 | 0 | - |
| 1991-92 | 3 | 1 | 1 | 1 | - |

| | GP | W | L | T | OTL |
|---------------|----------------------|-----------|-----------|-----------|----------|
| 1992-93 | 3 | 3 | 0 | 0 | - |
| 1993-94 | 4 | 4 | 0 | 0 | - |
| 1994-95 | 4 | 1 | 2 | 1 | - |
| 1995-96 | 4 | 0 | 2 | 2 | - |
| 1996-97 | 4 | 3 | 1 | 0 | - |
| 1997-98 | 4 | 0 | 1 | 3 | - |
| 1998-99 | 4 | 1 | 2 | 1 | - |
| 1999-00 | 4 | 1 | 1 | 1 | 1 |
| 2000-01 | 4 | 1 | 3 | 1 | 0 |
| 2001-02 | 4 | 2 | 1 | 1 | 0 |
| 2002-03 | 4 | 0 | 3 | 1 | 0 |
| 2003-04 | 4 | 2 | 2 | 0 | 0 |
| 2004-05 | - SEASON CANCELLED - | | | | |
| 2005-06 | 4 | 2 | 2 | 0 | 0 |
| 2006-07 | 4 | 2 | 2 | 0 | 0 |
| 2007-08 | 4 | 2 | 2 | 0 | 0 |
| 2008-09 | 4 | 4 | 0 | 0 | 0 |
| TOTALS | 140 | 57 | 56 | 26 | 1 |

OPPONENTS

2008-09 SEASON HIGHLIGHT

Duncan Keith scored the 100th point of his NHL career Nov. 19 at Calgary, a game-winning overtime goal.

CAROLINA HURRICANES



PAUL MAURICE



ERIC STAAL



BROADCAST TEAMS

Television Play-by-Play/Radio Analyst:..... John Forslund
 Television Color Analyst: Tripp Tracy
 Radio Play-by-Play: Chuck Katton

CLUB INFORMATION

Founded: 1972-73 (WHA), 1979-80 (Hartford-NHL),
 1997-98 (Carolina)
 Home Arena: RBC Center (18,680)
 Address: 1400 Edwards Mill Rd., Raleigh, NC, 27607
 Phone: 919-467-7825
 Fax: 919-467-7030
 Web Site: carolinahurricanes.com
 Stanley Cups: 1 (2006)
 CEO/Owner/Governor: Peter Karmanos Jr.
 President/General Manager: Jim Rutherford
 Head Coach:..... Paul Maurice
 Associate Head Coach:..... Ron Francis
 Assistant Coaches:.... Tom Barrasso, Kevin McCarthy, Tom Rowe
 Director, Media Relations:..... Mike Sundheim
 Manager, Media Relations/Broadcast Coordinator:.... Kyle Hanlin
 2008-09 Record: 45-30-7 (97 points)
 2008-09 Finish: 2nd, Southeast Division
 2008-09 Playoffs: E. Conf. Finals (def. by Pittsburgh, 4-0)

2009-2010 MEETING

January 30.....at Carolina

2008-09 RESULTS

| DATE | LOCATION | SCORE | GOALTENDERS | GW/SO GOAL |
|----------|------------|------------|---------------------|------------|
| 03-11-09 | AT CHICAGO | 3-2 W (SO) | HUET (W) / WARD (O) | VERSTEEG |

| BLACKHAWKS | GP | G | A | PTS | +/- | PIM | CAROLINA | GP | G | A | PTS | +/- | PIM |
|----------------|----|---|---|-----|-----|-----|----------------|----|---|---|-----|-----|-----|
| TROY BROUWER | 1 | 1 | 0 | 1 | 0 | 2 | TUOMO RUUTU | 1 | 1 | 0 | 1 | -1 | 6 |
| KRIS VERSTEEG | 1 | 1 | 0 | 1 | 1 | 0 | R. BRIND'AMOUR | 1 | 1 | 0 | 1 | 1 | 0 |
| DUNCAN KEITH | 1 | 0 | 1 | 1 | 1 | 0 | ERIC STAAL | 1 | 0 | 1 | 1 | -1 | 2 |
| PATRICK KANE | 1 | 0 | 1 | 1 | 0 | 0 | RAY WHITNEY | 1 | 0 | 1 | 1 | 0 | 0 |
| CAM BARKER | 1 | 0 | 1 | 1 | 0 | 0 | S. SAMSONOV | 1 | 0 | 1 | 1 | 1 | 0 |
| BRENT SEABROOK | 1 | 0 | 0 | 0 | 1 | 0 | PATRICK EAVES | 1 | 0 | 1 | 1 | 1 | 2 |
| BRIAN CAMPBELL | 1 | 0 | 0 | 0 | -1 | 0 | D. SEIDENBERG | 1 | 0 | 0 | 0 | 0 | 2 |
| DAVE BOLLAND | 1 | 0 | 0 | 0 | 1 | 0 | JOE CORVO | 1 | 0 | 0 | 0 | 0 | 0 |
| JONATHAN TOEWS | 1 | 0 | 0 | 0 | 0 | 4 | TIM GLEASON | 1 | 0 | 0 | 0 | 0 | 0 |
| MATT WALKER | 1 | 0 | 0 | 0 | -1 | 0 | ANTON BABCHUK | 1 | 0 | 0 | 0 | -1 | 0 |
| ANDREW LADD | 1 | 0 | 0 | 0 | 1 | 0 | ERIK COLE | 1 | 0 | 0 | 0 | -1 | 2 |
| D. BYFUGLIEN | 1 | 0 | 0 | 0 | 0 | 0 | MATT CULLEN | 1 | 0 | 0 | 0 | 0 | 0 |
| COLIN FRASER | 1 | 0 | 0 | 0 | -1 | 0 | CHAD LAROSE | 1 | 0 | 0 | 0 | 0 | 0 |
| BEN EAGER | 1 | 0 | 0 | 0 | -1 | 0 | NICLAS WALLIN | 1 | 0 | 0 | 0 | 0 | 0 |
| N. HJALMARSSON | 1 | 0 | 0 | 0 | 0 | 0 | JONI PITKANEN | 1 | 0 | 0 | 0 | 1 | 0 |
| TIM BRENT | 1 | 0 | 0 | 0 | 0 | 0 | JUSSI JOKINEN | 1 | 0 | 0 | 0 | 0 | 0 |
| ADAM BURISH | 1 | 0 | 0 | 0 | 0 | 0 | MICHAEL RYAN | 1 | 0 | 0 | 0 | 0 | 0 |
| P. PELLETIER | 1 | 0 | 0 | 0 | -1 | 0 | TIM CONBOY | 1 | 0 | 0 | 0 | 0 | 0 |

| GOALTENDER | GP | MIN | GA | SA | SV | AVG | W-L-OTL |
|----------------|----|-----|----|----|----|------|---------|
| CRISTOBAL HUET | 1 | 65 | 2 | 31 | 29 | 1.85 | 1-0-0 |

| GOALTENDER | GP | MIN | GA | SA | SV | AVG | W-L-OTL |
|------------|----|-----|----|----|----|------|---------|
| CAM WARD | 1 | 64 | 2 | 41 | 39 | 1.87 | 0-0-1 |

GATE CAROLINA HURRICANES

ALL-TIME VERSUS CAROLINA

| LIFETIME | GP | W | L | T | OTL | GF | GA | PTS |
|----------|----|----|----|---|-----|-----|-----|-----|
| AT HOME | 31 | 17 | 10 | 3 | 1 | 120 | 88 | 39 |
| ON ROAD | 31 | 12 | 15 | 4 | 0 | 96 | 102 | 28 |
| TOTALS | 62 | 29 | 25 | 7 | 1 | 216 | 190 | 67 |

THE LAST TIME THE BLACKHAWKS...

| | |
|--------------------|------------------------------------|
| LAST WIN: | March 11, 2009 (3-2 in Chicago) |
| LAST HOME WIN: | March 11, 2009 (3-2, SO) |
| LAST ROAD WIN: | January 14, 1998 (4-1) |
| LAST LOSS: | March 12, 2008 (0-3 in Chicago) |
| LAST HOME LOSS: | March 12, 2008 (0-3) |
| LAST ROAD LOSS: | December 13, 2005 (3-5) |
| LAST TIE: | October 26, 2002 (3-3 at Carolina) |
| LAST SHUTOUT WIN: | March 28, 1993 (3-0 in Chicago) |
| LAST SHUTOUT LOSS: | March 12, 2008 (0-3 in Chicago) |

RECORD BY DECADE

| Decade | Record | PCT. |
|--------|---------|------|
| 1970's | 1-1-2 | .250 |
| 1980's | 17-12-2 | .548 |
| 1990's | 10-7-2 | .526 |
| 2000's | 1-5-1 | .214 |

SEASON-BY-SEASON RECORD

| | GP | W | L | T | OTL |
|---------|----|---|---|---|-----|
| 1979-80 | 4 | 1 | 1 | 2 | - |
| 1980-81 | 4 | 3 | 0 | 1 | - |
| 1981-82 | 3 | 1 | 1 | 1 | - |
| 1982-83 | 3 | 3 | 0 | 0 | - |
| 1983-84 | 3 | 1 | 2 | 0 | - |
| 1984-85 | 3 | 1 | 2 | 0 | - |
| 1985-86 | 3 | 2 | 1 | 0 | - |
| 1986-87 | 3 | 2 | 1 | 0 | - |
| 1987-88 | 3 | 1 | 2 | 0 | - |
| 1988-89 | 3 | 1 | 2 | 0 | - |
| 1989-90 | 3 | 2 | 1 | 0 | - |
| 1990-91 | 3 | 1 | 1 | 1 | - |
| 1991-92 | 3 | 3 | 0 | 0 | - |
| 1992-93 | 2 | 2 | 0 | 0 | - |
| 1993-94 | 2 | 0 | 2 | 0 | - |

| | GP | W | L | T | OTL |
|---------|----|----|----|---|-----|
| 1994-95 | - | - | - | - | - |
| 1995-96 | 2 | 1 | 1 | 0 | - |
| 1996-97 | 2 | 1 | 0 | 1 | - |
| 1997-98 | 2 | 1 | 1 | 0 | - |
| 1998-99 | 2 | 1 | 1 | 0 | - |
| 1999-00 | 1 | 0 | 1 | 0 | 0 |
| 2000-01 | 2 | 0 | 2 | 0 | 0 |
| 2001-02 | 1 | 0 | 0 | 0 | 1 |
| 2002-03 | 1 | 0 | 0 | 1 | 0 |
| 2003-04 | 1 | 0 | 1 | 0 | 0 |
| 2004-05 | - | - | - | - | - |
| 2005-06 | 1 | 0 | 1 | 0 | 0 |
| 2006-07 | - | - | - | - | - |
| 2007-08 | 1 | 0 | 1 | 0 | 0 |
| 2008-09 | 1 | 1 | 0 | 0 | 0 |
| TOTALS | 62 | 29 | 25 | 7 | 1 |

OPPONENTS


2008-09 SEASON HIGHLIGHT

Kris Versteeg scored a goal in regulation and added the shootout-deciding mark against Carolina March 11 at the United Center.

COLORADO AVALANCHE



JOE SACCO



PAUL STASTNY



BROADCAST TEAMS

Television Play-by-Play: Michael Haynes
 Television Color Analyst: Peter McNab
 Radio Play-by-Play: Marc Moser
 Radio Color Analyst: Norm Jones

CLUB INFORMATION

Founded: ... 1972-73 (WHA), 1979-80 (NHL), 1995-96 (Colorado)
 Home Arena: Pepsi Center (18,007)
 Address: 1000 Chopper Place, Denver, CO, 80204
 Phone: 303-405-1100
 Fax: 303-893-0614
 Web Site: coloradoavalanche.com
 Stanley Cups: 2 (most recent, 2001)
 President: Pierre Lacroix
 General Manager: Greg Sherman
 Head Coach: Joe Sacco
 Assistant Coaches: Sylvain Lefebvre, Steve Konowalchuk
 Senior VP, Communications and Business Ops: Jean Martineau
 Director of Communications: Damen Zier
 2008-09 Record: 32-45-5 (69 points)
 2008-09 Finish: 5th, Northwest Division
 2008-09 Playoffs: DNO

2009-2010 MEETINGS

October 10 at Chicago
 November 6 at Colorado
 November 11 at Chicago
 April 9 at Colorado

2008-09 RESULTS

| DATE | LOCATION | SCORE | GOALTENDERS | GW/SO GOAL |
|----------|-------------|-------|-------------------------------|------------|
| 11-03-08 | AT CHICAGO | 6-2 W | KHABIBULIN (W) / BUDAJ (W) | BARKER |
| 12-12-08 | AT COLORADO | 4-3 W | KHABIBULIN (W) / BUDAJ (W) | BYFUGLIEN |
| 01-08-09 | AT COLORADO | 1-2 L | KHABIBULIN (L) / RAYCROFT (W) | WOLSKI |
| 03-08-09 | AT CHICAGO | 1-5 L | BUDAJ (W) / NIEMI (L) | STEWART |

| BLACKHAWKS | GP | G | A | PTS | +/- | PIM | COLORADO | GP | G | A | PTS | +/- | PIM |
|----------------|----|---|---|-----|-----|-----|-----------------|----|---|---|-----|-----|-----|
| ANDREW LADD | 4 | 3 | 1 | 4 | 0 | 2 | RYAN SMYTH | 4 | 2 | 3 | 5 | 0 | 2 |
| D.BYFUGLIEN | 4 | 2 | 2 | 4 | 1 | 5 | WOJTEK WOLSKI | 4 | 2 | 2 | 4 | 1 | 0 |
| BRIAN CAMPBELL | 4 | 1 | 3 | 4 | -4 | 0 | MILAN HEJDUK | 4 | 2 | 1 | 3 | -2 | 4 |
| PATRICK SHARP | 3 | 2 | 1 | 3 | 1 | 6 | TYLER ARNASON | 4 | 0 | 3 | 3 | 3 | 0 |
| JONATHAN TOEWS | 4 | 1 | 2 | 3 | 1 | 2 | ADAM FOOTE | 3 | 0 | 3 | 3 | 0 | 2 |
| PATRICK KANE | 4 | 0 | 3 | 3 | 0 | 0 | CHRIS STEWART | 3 | 2 | 0 | 2 | 3 | 0 |
| DAVE BOLLAND | 4 | 0 | 3 | 3 | 0 | 0 | BEN GUTE | 2 | 2 | 0 | 2 | 3 | 2 |
| CAM BARKER | 3 | 1 | 1 | 2 | -3 | 2 | MAREK SVATOS | 3 | 1 | 1 | 2 | 1 | 0 |
| TROY BROUWER | 4 | 1 | 0 | 1 | -1 | 0 | IAN LAPERRIERE | 3 | 1 | 1 | 2 | 3 | 12 |
| CRAIG ADAMS | 1 | 1 | 0 | 1 | 0 | 0 | J.-M. LILES | 4 | 0 | 2 | 2 | 1 | 2 |
| DUNCAN KEITH | 4 | 0 | 1 | 1 | 2 | 2 | BRETT CLARK | 4 | 0 | 2 | 2 | 0 | 0 |
| BRENT SEABROOK | 4 | 0 | 1 | 1 | -2 | 2 | RUSLAN SALEI | 4 | 0 | 1 | 1 | 1 | 2 |
| KRIS VERSTEEG | 4 | 0 | 1 | 1 | 1 | 4 | D. TJARNQVIST | 2 | 0 | 1 | 1 | 3 | 2 |
| MARTIN HAVLAT | 4 | 0 | 1 | 1 | 0 | 0 | DAVID JONES | 2 | 0 | 1 | 1 | -1 | 0 |
| COLIN FRASER | 4 | 0 | 1 | 1 | -2 | 7 | SCOTT HANNAN | 4 | 0 | 0 | 0 | 1 | 0 |
| AARON JOHNSON | 2 | 0 | 1 | 1 | 2 | 0 | PAUL STASTNY | 3 | 0 | 0 | 0 | -4 | 2 |
| BEN EAGER | 4 | 0 | 0 | 0 | -3 | 14 | JORDAN LEOPOLD | 3 | 0 | 0 | 0 | -3 | 4 |
| MATT WALKER | 3 | 0 | 0 | 0 | 0 | 4 | CODY MCLEOD | 3 | 0 | 0 | 0 | 2 | 11 |
| ADAM BURISH | 3 | 0 | 0 | 0 | -1 | 17 | T.J. HENSICK | 3 | 0 | 0 | 0 | 0 | 0 |
| BRENT SOPEL | 2 | 0 | 0 | 0 | 1 | 0 | DARCY TUCKER | 3 | 0 | 0 | 0 | 1 | 0 |
| J. WISNIEWSKI | 1 | 0 | 0 | 0 | 0 | 0 | CODY MCCORMICK | 3 | 0 | 0 | 0 | -1 | 22 |
| N. HJALMARSSON | 1 | 0 | 0 | 0 | 0 | 0 | PHILIPPE DUPUIS | 2 | 0 | 0 | 0 | 0 | 2 |
| P. PELLETIER | 1 | 0 | 0 | 0 | -3 | 0 | JOE SAKIC | 1 | 0 | 0 | 0 | -2 | 2 |
| | | | | | | | BRIAN WILLISIE | 1 | 0 | 0 | 0 | 0 | 0 |

| GOALTENDER | GP | MIN | GA | SA | SV | AVG | W-L-OTL |
|---------------|----|-----|----|----|----|------|---------|
| N. KHABIBULIN | 3 | 178 | 7 | 79 | 72 | 2.36 | 2-1-0 |
| ANTTI NIEMI | 1 | 60 | 5 | 29 | 24 | 5.02 | 0-1-0 |

| GOALTENDER | GP | MIN | GA | SA | SV | AVG | W-L-OTL |
|-------------|----|-----|----|----|----|------|---------|
| A. RAYCROFT | 1 | 60 | 1 | 44 | 43 | 1.00 | 1-0-0 |
| PETER BUDAJ | 3 | 178 | 11 | 92 | 81 | 3.70 | 1-2-0 |

GATE COLORADO AVALANCHE

ALL-TIME VERSUS COLORADO

| LIFETIME | GP | W | L | T | OTL | GF | GA | PTS |
|----------|----|----|----|---|-----|-----|-----|-----|
| AT HOME | 49 | 26 | 17 | 3 | 3 | 166 | 152 | 58 |
| ON ROAD | 47 | 16 | 25 | 6 | 0 | 147 | 181 | 37 |
| TOTALS | 96 | 42 | 42 | 9 | 3 | 313 | 333 | 95 |

THE LAST TIME THE BLACKHAWKS...

LAST WIN: December 12, 2008 (4-3 at Colorado)
 LAST HOME WIN: November 3, 2008 (6-2)
 LAST ROAD WIN: December 12, 2008 (4-3)
 LAST LOSS: March 8, 2009 (1-5)
 LAST HOME LOSS: March 8, 2009 (1-5)
 LAST ROAD LOSS: January 8, 2009 (1-2)
 LAST TIE: March 23, 2004 (2-2 at Colorado)
 LAST SHUTOUT WIN: Feb. 28, 1998 (4-0 at Colorado)
 LAST SHUTOUT LOSS: Oct. 10, 2003 (0-5 at Colorado)

RECORD BY DECADE

| Decade | Record | PCT. |
|--------|---------|------|
| 1970's | 2-1-1 | .500 |
| 1980's | 13-14-4 | .419 |
| 1990's | 15-13-2 | .500 |
| 2000's | 12-14-2 | .464 |

SEASON-BY-SEASON RECORD

| | GP | W | L | T | OTL |
|---------|----|---|---|---|-----|
| 1979-80 | 4 | 2 | 1 | 1 | - |
| 1980-81 | 4 | 3 | 0 | 1 | - |
| 1981-82 | 3 | 1 | 2 | 0 | - |
| 1982-83 | 3 | 2 | 1 | 0 | - |
| 1983-84 | 3 | 1 | 1 | 1 | - |
| 1984-85 | 3 | 0 | 3 | 0 | - |
| 1985-86 | 3 | 1 | 2 | 0 | - |
| 1986-87 | 3 | 1 | 2 | 0 | - |
| 1987-88 | 3 | 0 | 2 | 1 | - |
| 1988-89 | 3 | 2 | 0 | 1 | - |
| 1989-90 | 3 | 2 | 1 | 0 | - |
| 1990-91 | 3 | 3 | 0 | 0 | - |
| 1991-92 | 3 | 3 | 0 | 0 | - |
| 1992-93 | 2 | 1 | 0 | 1 | - |
| 1993-94 | 2 | 1 | 1 | 0 | - |

| | GP | W | L | T | OTL |
|---------|----------------------|----|----|---|-----|
| 1994-95 | - DID NOT PLAY - | | | | |
| 1995-96 | 4 | 1 | 3 | 0 | - |
| 1996-97 | 4 | 1 | 3 | 0 | - |
| 1997-98 | 4 | 2 | 2 | 0 | - |
| 1998-99 | 4 | 1 | 2 | 1 | - |
| 1999-00 | 4 | 2 | 2 | 0 | 0 |
| 2000-01 | 3 | 0 | 2 | 1 | 0 |
| 2001-02 | 4 | 3 | 1 | 0 | 0 |
| 2002-03 | 4 | 0 | 3 | 0 | 1 |
| 2003-04 | 4 | 0 | 1 | 1 | 2 |
| 2004-05 | - SEASON CANCELLED - | | | | |
| 2005-06 | 4 | 2 | 2 | 0 | 0 |
| 2006-07 | 4 | 2 | 2 | 0 | 0 |
| 2007-08 | 4 | 3 | 1 | 0 | 0 |
| 2008-09 | 4 | 2 | 2 | 0 | 0 |
| TOTALS | 94 | 42 | 42 | 9 | 3 |

OPPONENTS



2008-09 SEASON HIGHLIGHT

Dustin Byfuglien potted two goals – including the game-winner – as the Blackhawks prevailed 4-3 at Colorado Dec. 12.

COLUMBUS BLUE JACKETS



KEN HITCHCOCK



RICK NASH



BROADCAST TEAMS

Television Play-by-Play: Jeff Rimer
 Television Color Analyst: Bill Davidge
 Radio Play-by-Play: George Matthews
 Radio Color Analyst: Bob McElligott

2008-09 RESULTS

| DATE | LOCATION | SCORE | GOALTENDERS | GW/SO GOAL |
|----------|-------------|------------|----------------------------|------------|
| 11-01-08 | AT COLUMBUS | 4-3 W (SO) | HUET (W) / NORRENA (L) | TOEWS |
| 12-14-08 | AT CHICAGO | 3-1 W | MASON (L) / HUET (W) | HAVLAT |
| 03-13-08 | AT CHICAGO | 3-5 L | DUBIELEWICZ (W) / HUET (L) | TORRES |
| 03-18-09 | AT COLUMBUS | 3-4 L (OT) | HUET (O) / MASON (W) | VERMETTE |
| 04-05-09 | AT COLUMBUS | 1-0 W (OT) | KHABIBULIN (W) / MASON (O) | VERSTEEG |
| 04-08-09 | AT CHICAGO | 3-4 L (SO) | MASON (W) / KHABIBULIN (O) | TYUTIN |

| BLACKHAWKS | GP | G | A | PTS | +/- | PIM | COLUMBUS | GP | G | A | PTS | +/- | PIM |
|----------------|----|---|---|-----|-----|-----|------------------|----|---|---|-----|-----|-----|
| DUNCAN KEITH | 6 | 0 | 8 | 1 | 6 | | R.J. UMBERGER | 6 | 2 | 4 | 6 | 2 | 2 |
| PATRICK KANE | 6 | 2 | 4 | 6 | -6 | 2 | A. VERMETTE | 4 | 4 | 1 | 5 | 6 | 2 |
| KRIS VERSTEEG | 6 | 2 | 4 | 6 | 3 | 4 | RICK NASH | 6 | 3 | 2 | 5 | -1 | 4 |
| BRENT SEABROOK | 6 | 4 | 1 | 5 | -1 | 10 | JAKUB VORACEK | 6 | 0 | 4 | 4 | 2 | 2 |
| MARTIN HAVLAT | 6 | 3 | 1 | 4 | -2 | 0 | MICHAEL PECA | 6 | 0 | 4 | 4 | -1 | 0 |
| JONATHAN TOEWS | 6 | 1 | 3 | 4 | -6 | 0 | K. HUSELIUS | 4 | 2 | 1 | 3 | -1 | 2 |
| CAM BARKER | 6 | 0 | 3 | 3 | -3 | 2 | D. BRASSARD | 2 | 0 | 3 | 3 | 2 | 0 |
| ANDREW LADD | 6 | 0 | 3 | 3 | 0 | 2 | FEDOR TYUTIN | 6 | 1 | 1 | 2 | -1 | 12 |
| DAVE BOLLAND | 6 | 2 | 0 | 2 | 0 | 4 | RAFFI TORRES | 5 | 1 | 1 | 2 | 0 | 0 |
| PATRICK SHARP | 2 | 2 | 0 | 2 | 0 | 2 | JASON WILLIAMS | 4 | 1 | 1 | 2 | 2 | 2 |
| BRIAN CAMPBELL | 6 | 0 | 2 | 2 | -2 | 2 | JAN HEJDA | 6 | 0 | 2 | 2 | 4 | 2 |
| TROY BROUWER | 5 | 0 | 1 | 1 | -2 | 2 | ROSTISLAV KLESLA | 3 | 0 | 2 | 2 | -2 | 6 |
| D. BYFUGLIEN | 6 | 0 | 0 | 0 | 1 | 0 | DEREK DORSETT | 4 | 1 | 0 | 1 | 0 | 2 |
| COLIN FRASER | 6 | 0 | 0 | 0 | 0 | 5 | FREDRIK MODIN | 1 | 1 | 0 | 1 | 0 | 0 |
| MATT WALKER | 5 | 0 | 0 | 0 | -5 | 11 | M. COMMODORE | 6 | 0 | 1 | 1 | 5 | 6 |
| ADAM BURISH | 5 | 0 | 0 | 0 | -1 | 0 | MARC METHOT | 4 | 0 | 1 | 1 | 1 | 0 |
| BEN EAGER | 5 | 0 | 0 | 0 | -1 | 5 | JASON CHIMERA | 4 | 0 | 1 | 1 | 1 | 6 |
| N. HJALMARSSON | 4 | 0 | 0 | 0 | -1 | 0 | MANNY MALHOTRA | 6 | 0 | 0 | 0 | -1 | 2 |
| SAMMY PAHLSSON | 3 | 0 | 0 | 0 | -1 | 0 | KRIS RUSSELL | 5 | 0 | 0 | 0 | 1 | 0 |
| BRENT SOPEL | 2 | 0 | 0 | 0 | 0 | 0 | JARED BOLL | 5 | 0 | 0 | 0 | 0 | 14 |
| AARON JOHNSON | 2 | 0 | 0 | 0 | 1 | 0 | ANDREW MURRAY | 4 | 0 | 0 | 0 | 1 | 0 |
| CRAIG ADAMS | 2 | 0 | 0 | 0 | 0 | 2 | C. BACKMAN | 3 | 0 | 0 | 0 | -1 | 0 |
| P. PELLETIER | 1 | 0 | 0 | 0 | 0 | 0 | JIRI NOVOTNY | 3 | 0 | 0 | 0 | 0 | 0 |
| | | | | | | | AARON ROME | 2 | 0 | 0 | 0 | 1 | 0 |
| | | | | | | | O.-K. TOLLEFSEN | 1 | 0 | 0 | 0 | 1 | 5 |
| | | | | | | | CLAY WILSON | 1 | 0 | 0 | 0 | 0 | 0 |
| | | | | | | | CHRIS GRATTON | 1 | 0 | 0 | 0 | 0 | 0 |

| GOALTENDER | GP | MIN | GA | SA | SV | AVG | W-L-OTL |
|----------------|----|-----|----|-----|-----|------|---------|
| CRISTOBAL HUET | 4 | 245 | 12 | 132 | 120 | 2.93 | 2-1-1 |
| N. KHABIBULIN | 2 | 128 | 3 | 42 | 39 | 1.40 | 1-0-1 |

CLUB INFORMATION

Founded: 2000-01
 Home Arena: Nationwide Arena (18,144)
 Address: 200 W. Nationwide Blvd., Columbus, OH, 43215
 Phone: 614-246-4625
 Fax: 614-246-4007
 Web Site: bluejackets.com
 Stanley Cups: none
 President/Alternate Governor: Mike Priest
 General Manager: Scott Howson
 Head Coach: Ken Hitchcock
 Assistant Coaches: Gary Agnew, Gord Murphy, Claude Noel
 Vice President of Public Relations: Todd Sharrock
 Director, Communications: Karen Davis
 Manager, Communications: Ryan Holtmann
 2008-09 Record: 41-31-10 (92 points)
 2008-09 Finish: 4th, Central Division
 2008-09 Playoffs: W. Conf. Quarterfinals (def. by Detroit, 4-0)

2009-2010 MEETINGS

December 1, January 14, March 28 at Chicago
 January 16, February 14, March 25 at Columbus

COLUMBUS BLUE JACKETS

ALL-TIME VERSUS COLUMBUS

| LIFETIME | GP | W | L | T | OTL | GF | GA | PTS |
|----------|----|----|----|---|-----|-----|-----|-----|
| AT HOME | 25 | 14 | 8 | 1 | 2 | 76 | 61 | 30 |
| ON ROAD | 26 | 11 | 11 | 1 | 3 | 81 | 83 | 26 |
| TOTALS | 51 | 25 | 19 | 2 | 5 | 157 | 144 | 56 |

THE LAST TIME THE BLACKHAWKS...


| | |
|--------------------|-------------------------------------|
| LAST WIN: | April 5, 2009 (1-0, OT) |
| LAST HOME WIN: | December 14, 2008 (3-1) |
| LAST ROAD WIN: | April 5, 2009 (1-0, OT) |
| LAST LOSS: | April 8, 2009 (3-4, SO) |
| LAST HOME LOSS: | April 8, 2009 (3-4, SO) |
| LAST ROAD LOSS: | March 18, 2009 (3-4, OT) |
| LAST TIE: | November 23, 2001 (2-2 at Columbus) |
| LAST SHUTOUT WIN: | April 5, 2009 (1-0, OT in Chicago) |
| LAST SHUTOUT LOSS: | Mar. 26, 2008 (0-4 at Columbus) |

RECORD BY DECADE

| Decade | Record | PCT. |
|--------|---------|------|
| 2000's | 25-19-4 | .562 |

SEASON-BY-SEASON RECORD

| | GP | W | L | T | OTL |
|---------|----------------------|----|----|---|-----|
| 2000-01 | 5 | 4 | 0 | 0 | 1 |
| 2001-02 | 5 | 2 | 1 | 2 | 0 |
| 2002-03 | 5 | 3 | 2 | 0 | 0 |
| 2003-04 | 6 | 2 | 4 | 0 | 0 |
| 2004-05 | - SEASON CANCELLED - | | | | |
| 2005-06 | 8 | 3 | 4 | 0 | 1 |
| 2006-07 | 8 | 4 | 3 | 0 | 1 |
| 2007-08 | 8 | 4 | 4 | 0 | 0 |
| 2008-09 | 6 | 3 | 1 | 0 | 2 |
| TOTALS | 51 | 25 | 19 | 2 | 5 |



2008-09 SEASON HIGHLIGHT

Duncan Keith tallied two assists in the Blackhawks' 3-1 win over Columbus Dec. 14 at the United Center.

DALLAS STARS



MARC CRAWFORD



MIKE RIBEIRO



CLUB INFORMATION

Founded: 1967-68 (Minnesota), 1993-94 (Dallas)
 Arena: American Airlines Center (18,532)
 Offices: 2601 Avenue of the Stars, Frisco, TX, 75034
 Phone: 214-387-5500
 Fax: 214-387-5564
 Web Site: DallasStars.com
 Stanley Cups: 1 (1999)
 President: Jeff Cogen
 General Manager: Joe Nieuwendyk
 Head Coach: Marc Crawford
 Assistant Coach: Stu Barnes
 Assistant Vice President, Communications: Rob Scichilli
 Director, Media Relations: Jason Rademan
 2008-09 Record: 36-35-11 (83 points)
 2008-09 Finish: 3rd, Pacific Division
 2008-09 Playoffs: DNO

BROADCAST TEAMS

Television/Radio Play-by-Play: Ralph Strangis
 Television/Radio Color Analyst: Daryl Reaugh

2009-2010 MEETINGS

October 17 at Chicago
 December 29 at Dallas
 February 9 at Chicago
 April 6 at Dallas

2008-09 RESULTS

| DATE | LOCATION | SCORE | GOALTENDERS | GW/SO GOAL |
|----------|------------|-------|------------------------------|------------|
| 10-31-08 | AT CHICAGO | 5-2 W | KHABIBULIN (W) / STEPHAN (L) | SOPEL |
| 11-20-08 | AT DALLAS | 6-3 W | KHABIBULIN (W) / TURCO (L) | VERSTEEG |
| 02-14-09 | AT CHICAGO | 6-2 W | HUET (W) / TURCO (L) | HAVLAT |
| 02-21-09 | AT DALLAS | 3-1 W | HUET (W) / TURCO (L) | KANE |

| BLACKHAWKS | GP | G | A | PTS | +/- | PIM | DALLAS | GP | G | A | PTS | +/- | PIM |
|------------------|----|---|---|-----|-----|-----|------------------|----|---|---|-----|-----|-----|
| PATRICK KANE | 4 | 4 | 4 | 8 | 7 | 0 | MIKE MODANO | 4 | 1 | 2 | 3 | -1 | 0 |
| MARTIN HAVLAT | 4 | 3 | 3 | 6 | 6 | 0 | STEVE OTT | 4 | 2 | 0 | 2 | -2 | 14 |
| JONATHAN TOEWS | 4 | 1 | 5 | 6 | 7 | 4 | LOUI ERIKSSON | 4 | 1 | 1 | 2 | -3 | 0 |
| TROY BROUWER | 4 | 1 | 5 | 6 | 5 | 2 | JAMES NEAL | 4 | 1 | 1 | 2 | -5 | 0 |
| KRIS VERSTEEG | 4 | 2 | 3 | 5 | 2 | 0 | BRENDEN MORROW | 2 | 1 | 1 | 2 | 0 | 4 |
| BRIAN CAMPBELL | 4 | 1 | 3 | 4 | 2 | 2 | TREVOR DALEY | 4 | 0 | 2 | 2 | -3 | 6 |
| CAM BARKER | 4 | 1 | 2 | 3 | 2 | 6 | BRAD RICHARDS | 2 | 0 | 2 | 2 | -2 | 0 |
| DUSTIN BYFUGLIEN | 3 | 1 | 2 | 3 | 1 | 0 | F. BRUNNSTROM | 4 | 1 | 0 | 1 | -1 | 0 |
| DAVE BOLLAND | 4 | 0 | 3 | 3 | 1 | 10 | BRIAN SUTHERBY | 2 | 1 | 0 | 1 | 1 | 10 |
| ANDREW LADD | 4 | 1 | 1 | 2 | 3 | 0 | S. ROBIDAS | 4 | 0 | 1 | 1 | -3 | 6 |
| BEN EAGER | 4 | 1 | 1 | 2 | 1 | 18 | MIKE RIBEIRO | 4 | 0 | 1 | 1 | -5 | 2 |
| MATT WALKER | 3 | 1 | 1 | 2 | 2 | 0 | K. BARCH | 4 | 0 | 1 | 1 | 0 | 6 |
| JAMES WISNIEWSKI | 2 | 1 | 1 | 2 | 1 | 0 | SEAN AVERY | 2 | 0 | 1 | 1 | 1 | 0 |
| COLIN FRASER | 4 | 1 | 0 | 1 | -1 | 0 | SERGEI ZUBOV | 1 | 0 | 1 | 1 | 0 | 0 |
| BRENT SOPEL | 1 | 1 | 0 | 1 | 1 | 2 | MARK PARRISH | 1 | 0 | 1 | 1 | -1 | 0 |
| PATRICK SHARP | 3 | 0 | 1 | 1 | 1 | 0 | N. GROSSMAN | 4 | 0 | 0 | 0 | 3 | 0 |
| DUNCAN KEITH | 4 | 0 | 0 | 0 | 3 | 4 | MATT NISKANEN | 4 | 0 | 0 | 0 | -6 | 0 |
| BRENT SEABROOK | 4 | 0 | 0 | 0 | 4 | 2 | TOBY PETERSEN | 4 | 0 | 0 | 0 | -3 | 2 |
| ADAM BURISH | 4 | 0 | 0 | 0 | -2 | 0 | DARRYL SYDOR | 3 | 0 | 0 | 0 | -6 | 0 |
| AARON JOHNSON | 2 | 0 | 0 | 0 | 2 | 2 | MARK FISTRIC | 3 | 0 | 0 | 0 | -1 | 0 |
| CRAIG ADAMS | 2 | 0 | 0 | 0 | -2 | 0 | JERE LEHTINEN | 2 | 0 | 0 | 0 | -2 | 0 |
| | | | | | | | JOEL LUNDOVIST | 2 | 0 | 0 | 0 | -3 | 6 |
| | | | | | | | PHILIPPE BOUCHER | 1 | 0 | 0 | 0 | -2 | 0 |
| | | | | | | | CHRIS CONNER | 1 | 0 | 0 | 0 | 0 | 0 |
| | | | | | | | R. SAWADA | 1 | 0 | 0 | 0 | 0 | 0 |
| | | | | | | | B. CROMBEEEN | 1 | 0 | 0 | 0 | -2 | 0 |

| GOALTENDER | GP | MIN | GA | SA | SV | AVG | W-L-OTL |
|----------------|----|-----|----|----|----|------|---------|
| CRISTOBAL HUET | 2 | 120 | 3 | 49 | 46 | 1.50 | 2-0-0 |
| N. KHABIBULIN | 2 | 120 | 5 | 57 | 52 | 2.50 | 2-0-0 |

| GOALTENDER | GP | MIN | GA | SA | SV | AVG | W-L-OTL |
|----------------|----|-----|----|----|----|------|---------|
| MARTY TURCO | 3 | 158 | 11 | 92 | 81 | 4.19 | 0-3-0 |
| TOBIAS STEPHAN | 1 | 60 | 5 | 32 | 27 | 5.01 | 0-1-0 |
| BRENT KRAHN | 1 | 20 | 3 | 9 | 6 | 9.00 | 0-0-0 |

GATE
3 1/2

DALLAS STARS

ALL-TIME VERSUS DALLAS

| LIFETIME | GP | W | L | T | OTL | GF | GA | PTS |
|----------|-----|-----|----|----|-----|-----|-----|-----|
| AT HOME | 118 | 69 | 34 | 15 | 0 | 435 | 311 | 155 |
| ON ROAD | 120 | 47 | 55 | 16 | 2 | 367 | 411 | 114 |
| TOTALS | 238 | 116 | 89 | 31 | 2 | 802 | 722 | 269 |

THE LAST TIME THE BLACKHAWKS...

LAST WIN: February 21, 2009 (3-1 in Dallas)
 LAST HOME WIN: February 14, 2009 (6-2)
 LAST ROAD WIN: February 21, 2009 (3-1)
 LAST LOSS: February 28, 2008 (4-7 at Dallas)
 LAST HOME LOSS: January 9, 2008 (1-3)
 LAST ROAD LOSS: February 28, 2008 (4-7)
 LAST TIE: December 14, 2003 (1-1 in Chicago)
 LAST SHUTOUT WIN: Dec. 23, 1995 (2-0 at Dallas)
 LAST SHUTOUT LOSS: March 14, 2004 (0-4 in Chicago)

RECORD BY DECADE

| Decade | Record | PCT. |
|--------|----------|------|
| 1960's | 11-3-2 | .688 |
| 1970's | 40-14-6 | .666 |
| 1980's | 31-29-11 | .436 |
| 1990's | 29-22-9 | .483 |
| 2000's | 10-17-3 | .383 |

SEASON-BY-SEASON RECORD (SINCE 1975)

| | GP | W | L | T | OTL |
|---------|----|---|---|---|-----|
| 1975-76 | 6 | 5 | 1 | 0 | - |
| 1976-77 | 6 | 2 | 3 | 1 | - |
| 1977-78 | 6 | 5 | 0 | 1 | - |
| 1978-79 | 4 | 2 | 2 | 0 | - |
| 1979-80 | 4 | 2 | 1 | 1 | - |
| 1980-81 | 4 | 2 | 2 | 0 | - |
| 1981-82 | 7 | 3 | 3 | 1 | - |
| 1982-83 | 8 | 3 | 4 | 1 | - |
| 1983-84 | 8 | 2 | 6 | 0 | - |
| 1984-85 | 8 | 4 | 3 | 1 | - |
| 1985-86 | 8 | 3 | 3 | 2 | - |
| 1986-87 | 8 | 2 | 4 | 2 | - |
| 1987-88 | 8 | 5 | 2 | 1 | - |
| 1988-89 | 8 | 4 | 2 | 2 | - |
| 1989-90 | 8 | 3 | 4 | 1 | - |
| 1990-91 | 8 | 5 | 2 | 1 | - |
| 1991-92 | 8 | 4 | 3 | 1 | - |

| | GP | W | L | T | OTL |
|---------|----------------------|-----|----|----|-----|
| 1992-93 | 7 | 6 | 1 | 0 | - |
| 1993-94 | 6 | 3 | 2 | 1 | - |
| 1994-95 | 5 | 2 | 3 | 0 | - |
| 1995-96 | 6 | 4 | 0 | 2 | - |
| 1996-97 | 6 | 2 | 3 | 1 | - |
| 1997-98 | 5 | 0 | 4 | 1 | - |
| 1998-99 | 4 | 1 | 2 | 1 | - |
| 1999-00 | 5 | 2 | 2 | 1 | 0 |
| 2000-01 | 4 | 1 | 3 | 0 | 0 |
| 2001-02 | 4 | 1 | 1 | 2 | 0 |
| 2002-03 | 4 | 0 | 3 | 0 | 1 |
| 2003-04 | 4 | 0 | 3 | 1 | 0 |
| 2004-05 | - SEASON CANCELLED - | | | | |
| 2005-06 | 4 | 0 | 3 | 0 | 1 |
| 2006-07 | 4 | 2 | 2 | 0 | 0 |
| 2007-08 | 4 | 2 | 2 | 0 | 0 |
| 2008-09 | 4 | 4 | 0 | 0 | 0 |
| TOTALS | 238 | 116 | 89 | 31 | 2 |

OPPONENTS




2008-09 SEASON HIGHLIGHT

Adam Burish skated in his 100th career NHL game against the Dallas Stars on Oct. 31.

DETROIT RED WINGS



MIKE BABCOCK



PAVEL DATSYUK



BROADCAST TEAMS

Television Play-by-Play:Ken Daniels
 Television Color Analyst:Mickey Redmond, Larry Murphy
 Radio Play-by-Play:Ken Kal
 Radio Color Analyst:Paul Woods

2008-09 RESULTS

| DATE | LOCATION | SCORE | GOALTENDERS | GW/SO GOAL |
|----------|------------|------------|------------------------------|------------|
| 10-25-08 | AT CHICAGO | 5-6 L (SO) | CONKLIN (W) / KHABIBULIN (O) | HOSSA |
| 12-06-08 | AT DETROIT | 4-5 L (SO) | CONKLIN (W) / HUET (O) | DATSYUK |
| 12-30-08 | AT DETROIT | 0-4 L | CONKLIN (W) / KHABIBULIN (L) | DATSYUK |
| 01-01-09 | AT CHICAGO | 4-6 L | CONKLIN (W) / HUET (L) | RAFALSKI |
| 04-11-09 | AT DETROIT | 4-2 W | HUET (W) / CONKLIN (L) | BYFUGLIEN |
| 04-12-09 | AT CHICAGO | 3-0 W | KHABIBULIN (W) / OSGOOD (L) | LADD |

CLUB INFORMATION

Founded: 1926-27
 Home Arena: Joe Louis Arena (20,066)
 Address: 600 Civic Center Drive, Detroit, MI, 48226
 Phone: 313-396-7000
 Fax: 313-567-0296
 Web Site: detroitredwings.com
 Stanley Cups: 11 (most recent, 2008)
 Owner/Governor: Mike Ilitch
 Owner/Secretary-Treasurer: Marian Ilitch
 Executive VP/General Manager: Ken Holland
 Head Coach: Mike Babcock
 Assistant Coaches: Paul MacLean, Brad McCrimmon
 Senior Director, Communications: John Hahn
 2008-09 Record: 51-21-10 (112 points)
 2008-09 Finish: 1st, Central Division
 2008-09 Playoffs: Stanley Cup Finals (def. by Pittsburgh, 4-3)

2009-2010 MEETINGS

December 20, March 7, April 11 at Chicago
 October 8, December 23, January 17 at Detroit

| BLACKHAWKS | GP | G | A | PTS | +/- | PIM | DETROIT | GP | G | A | PTS | +/- | PIM |
|------------------|----|---|---|-----|-----|-----|-----------------|----|---|---|-----|-----|-----|
| MARTIN HAVLAT | 6 | 2 | 6 | 8 | 4 | 0 | JIRI HUDLER | 6 | 4 | 5 | 9 | 5 | 0 |
| BRIAN CAMPBELL | 6 | 0 | 7 | 7 | 2 | 2 | BRIAN RAFALSKI | 6 | 1 | 6 | 7 | 2 | 2 |
| JONATHAN TOEWS | 6 | 3 | 2 | 5 | -1 | 2 | H. ZETTERBERG | 6 | 2 | 4 | 6 | 0 | 2 |
| ANDREW LADD | 6 | 3 | 2 | 5 | 0 | 0 | MARIAN HOSSA | 4 | 2 | 4 | 6 | 3 | 6 |
| KRIS VERSTEEG | 5 | 2 | 2 | 4 | -4 | 2 | JOHAN FRANZEN | 6 | 3 | 2 | 5 | 0 | 2 |
| PATRICK KANE | 6 | 1 | 3 | 4 | -1 | 4 | V. FILPPULA | 6 | 2 | 3 | 5 | 1 | 8 |
| BEN EAGER | 6 | 3 | 0 | 3 | 1 | 6 | NIKLAS KRONWALL | 6 | 1 | 4 | 5 | -1 | 8 |
| PATRICK SHARP | 4 | 1 | 2 | 3 | -2 | 0 | PAVEL DATSYUK | 6 | 3 | 1 | 4 | 2 | 4 |
| BRENT SEABROOK | 6 | 0 | 3 | 3 | -3 | 2 | DAN CLEARY | 6 | 0 | 4 | 4 | -2 | 2 |
| DUSTIN BYFUGLIEN | 6 | 1 | 1 | 2 | 1 | 8 | M. SAMUELSSON | 5 | 1 | 2 | 3 | -1 | 2 |
| DAVE BOLLAND | 6 | 1 | 1 | 2 | -1 | 4 | T. HOLMSTROM | 6 | 0 | 3 | 3 | 0 | 2 |
| TROY BROUWER | 6 | 0 | 2 | 2 | -1 | 0 | BRETT LEBDA | 6 | 1 | 0 | 1 | 2 | 8 |
| CAM BARKER | 4 | 0 | 2 | 2 | -1 | 0 | TOMAS KOPECKY | 5 | 1 | 0 | 1 | 1 | 0 |
| DUNCAN KEITH | 5 | 1 | 0 | 1 | -3 | 2 | ANDREAS LILJA | 4 | 0 | 1 | 1 | 2 | 4 |
| AARON JOHNSON | 4 | 1 | 0 | 1 | 2 | 2 | BRAD STUART | 6 | 0 | 0 | 0 | -1 | 0 |
| N. HJALMARSSON | 2 | 1 | 0 | 1 | 3 | 0 | N. LIDSTROM | 4 | 0 | 0 | 0 | 1 | 2 |
| COLIN FRASER | 6 | 0 | 1 | 1 | -1 | 0 | KRIS DRAPER | 4 | 0 | 0 | 0 | -3 | 0 |
| BRENT SOPEL | 2 | 0 | 1 | 1 | 0 | 0 | KIRK MALTBY | 4 | 0 | 0 | 0 | 0 | 0 |
| MATT WALKER | 5 | 0 | 0 | 0 | -3 | 2 | CHRIS CHELIOS | 4 | 0 | 0 | 0 | 0 | 2 |
| ADAM BURISH | 3 | 0 | 0 | 0 | 0 | 4 | DEREK MEECH | 4 | 0 | 0 | 0 | 0 | 0 |
| CRAIG ADAMS | 3 | 0 | 0 | 0 | -1 | 2 | J. ERICSSON | 2 | 0 | 0 | 0 | -1 | 2 |
| J. WISNIEWSKI | 2 | 0 | 0 | 0 | -2 | 2 | DARREN MCCARTY | 1 | 0 | 0 | 0 | -1 | 0 |
| SAMMY PAHLSSON | 1 | 0 | 0 | 0 | 1 | 0 | | | | | | | |
| JACOB DOWELL | 1 | 0 | 0 | 0 | 1 | 2 | | | | | | | |
| JORDAN HENDRY | 1 | 0 | 0 | 0 | 0 | 0 | | | | | | | |

| GOALTENDER | GP | MIN | GA | SA | SV | AVG | W-L-OTL |
|----------------|----|-----|----|-----|-----|------|---------|
| N. KHABIBULIN | 4 | 201 | 9 | 133 | 124 | 2.68 | 1-1-1 |
| CRISTOBAL HUET | 3 | 168 | 12 | 83 | 71 | 4.28 | 1-1-1 |

| GOALTENDER | GP | MIN | GA | SA | SV | AVG | W-L-OTL |
|--------------|----|-----|----|-----|-----|------|---------|
| TY CONKLIN | 5 | 310 | 16 | 171 | 155 | 3.10 | 4-1-0 |
| CHRIS OSGOOD | 1 | 60 | 3 | 23 | 20 | 3.01 | 0-1-0 |

OPPONENTS



DETROIT RED WINGS

ALL-TIME VERSUS DETROIT

| LIFETIME | GP | W | L | T | OTL | GF | GA | PTS |
|----------|-----|-----|-----|----|-----|------|------|-----|
| AT HOME | 353 | 160 | 138 | 51 | 4 | 1058 | 1003 | 374 |
| ON ROAD | 350 | 103 | 212 | 33 | 2 | 870 | 1206 | 241 |
| TOTALS | 703 | 263 | 350 | 84 | 6 | 1928 | 2209 | 615 |

THE LAST TIME THE BLACKHAWKS...

| | |
|--------------------|---------------------------------|
| LAST WIN: | April 12, 2009 (3-0) |
| LAST HOME WIN: | April 12, 2009 (3-0) |
| LAST ROAD WIN: | April 11, 2009 (4-2) |
| LAST LOSS: | January 1, 2009 (4-6) |
| LAST HOME LOSS: | January 1, 2009 (4-6) |
| LAST ROAD LOSS: | December 30, 2008 (0-4) |
| LAST TIE: | April 10, 2002 (3-3 at Detroit) |
| LAST SHUTOUT WIN: | April 12, 2009 (3-0 in Chicago) |
| LAST SHUTOUT LOSS: | Dec. 30, 2008 (0-4 at Detroit) |

RECORD BY DECADE


| Decade | Record | PCT. |
|--------|----------|------|
| 1920's | 8-12-4 | .333 |
| 1930's | 25-37-10 | .347 |
| 1940's | 30-66-10 | .283 |
| 1950's | 30-96-14 | .214 |
| 1960's | 63-40-21 | .508 |
| 1970's | 31-10-5 | .674 |
| 1980's | 37-29-9 | .493 |
| 1990's | 20-36-9 | .308 |
| 2000's | 19-24-4 | .447 |

SEASON-BY-SEASON RECORD (SINCE 1975)

| | GP | W | L | T | OTL |
|---------|----|---|---|---|-----|
| 1975-76 | 4 | 1 | 2 | 1 | - |
| 1976-77 | 4 | 4 | 0 | 0 | - |
| 1977-78 | 4 | 3 | 1 | 0 | - |
| 1978-79 | 4 | 0 | 3 | 1 | - |
| 1979-80 | 4 | 3 | 1 | 0 | - |
| 1980-81 | 4 | 1 | 1 | 2 | - |
| 1981-82 | 7 | 3 | 3 | 1 | - |
| 1982-83 | 8 | 6 | 2 | 0 | - |
| 1983-84 | 8 | 4 | 4 | 0 | - |
| 1984-85 | 8 | 3 | 3 | 2 | - |
| 1985-86 | 8 | 6 | 2 | 0 | - |
| 1986-87 | 8 | 3 | 4 | 1 | - |
| 1987-88 | 8 | 3 | 5 | 0 | - |
| 1988-89 | 8 | 4 | 2 | 2 | - |
| 1989-90 | 8 | 4 | 3 | 1 | - |
| 1990-91 | 8 | 4 | 3 | 1 | - |
| 1991-92 | 8 | 1 | 5 | 2 | - |

| | GP | W | L | T | OTL |
|---------------|----------------------|------------|------------|-----------|----------|
| 1992-93 | 9 | 4 | 5 | 0 | - |
| 1993-94 | 6 | 2 | 4 | 0 | - |
| 1994-95 | 5 | 1 | 4 | 0 | - |
| 1995-96 | 6 | 0 | 5 | 1 | - |
| 1996-97 | 6 | 3 | 1 | 2 | - |
| 1997-98 | 5 | 1 | 2 | 2 | - |
| 1998-99 | 6 | 1 | 5 | 0 | - |
| 1999-00 | 6 | 3 | 2 | 1 | 0 |
| 2000-01 | 5 | 3 | 2 | 0 | 0 |
| 2001-02 | 5 | 2 | 1 | 2 | 0 |
| 2002-03 | 5 | 3 | 0 | 0 | 2 |
| 2003-04 | 6 | 2 | 3 | 0 | 1 |
| 2004-05 | - SEASON CANCELLED - | | | | |
| 2005-06 | 8 | 1 | 6 | 0 | 1 |
| 2006-07 | 8 | 1 | 7 | 0 | 0 |
| 2007-08 | 8 | 5 | 3 | 0 | 0 |
| 2008-09 | 6 | 2 | 2 | 0 | 2 |
| TOTALS | 703 | 263 | 350 | 84 | 6 |

OPPONENTS



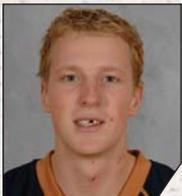
2008-09 SEASON HIGHLIGHT

Niklas Hjalmarsson recorded his first-career NHL goal during the Hawks' 4-2 win at Detroit on April 11.

EDMONTON OILERS



PAT QUINN



ALES HEMSKY



BROADCAST TEAMS

Television Play-by-Play: Kevin Quinn
 Television Color Analyst: Louie DeBrusk
 Radio Play-by-Play: Rod Phillips
 Radio Color Analyst: Bob Stauffer

2008-09 RESULTS

| DATE | LOCATION | SCORE | GOALTENDERS | GW/SO GOAL |
|----------|-------------|------------|------------------------------|------------|
| 10-22-08 | AT CHICAGO | 3-0 W | KHABIBULIN (W) / ROLOSON (L) | SHARP |
| 12-16-08 | AT EDMONTON | 9-2 W | KHABIBULIN (W) / ROLOSON (L) | CAMPBELL |
| 02-03-09 | AT EDMONTON | 3-1 W | HUET (W) / ROLOSON (L) | BOLLAND |
| 03-20-09 | AT CHICAGO | 4-5 L (SO) | ROLOSON (W) / KHABIBULIN (O) | O'SULLIVAN |

| BLACKHAWKS | GP | G | A | PTS | +/- | PIM | EDMONTON | GP | G | A | PTS | +/- | PIM |
|------------------|----|---|---|-----|-----|-----|-----------------|----|---|---|-----|-----|-----|
| DAVE BOLLAND | 4 | 2 | 4 | 6 | 4 | 0 | ETHAN MOREAU | 4 | 2 | 0 | 2 | -1 | 6 |
| MARTIN HAVLAT | 4 | 2 | 4 | 6 | 6 | 2 | DUSTIN PENNER | 4 | 1 | 1 | 2 | -3 | 0 |
| CAM BARKER | 3 | 2 | 2 | 4 | 2 | 0 | TOM GILBERT | 4 | 0 | 2 | 2 | -4 | 0 |
| DUNCAN KEITH | 4 | 1 | 3 | 4 | 3 | 0 | ALES HEMSKY | 4 | 0 | 2 | 2 | -5 | 0 |
| PATRICK KANE | 4 | 1 | 3 | 4 | 2 | 4 | LIAM REDDOX | 2 | 0 | 2 | 2 | 1 | 0 |
| COLIN FRASER | 4 | 1 | 3 | 4 | 2 | 7 | SHAWN HORCOFF | 4 | 1 | 0 | 1 | -3 | 4 |
| J. WISNIEWSKI | 2 | 0 | 4 | 4 | 2 | 2 | SAM GAGNER | 4 | 1 | 0 | 1 | -2 | 2 |
| TROY BROUWER | 4 | 2 | 1 | 3 | 2 | 2 | A. COGLIANO | 4 | 1 | 0 | 1 | -2 | 0 |
| BRENT SEABROOK | 4 | 1 | 2 | 3 | 4 | 2 | MARC POULIOT | 3 | 1 | 0 | 1 | 1 | 0 |
| BRIAN CAMPBELL | 4 | 1 | 2 | 3 | 4 | 0 | D. GREBESHKOV | 4 | 0 | 1 | 1 | -2 | 4 |
| PATRICK SHARP | 3 | 1 | 2 | 3 | 2 | 2 | ROBERT NILSSON | 4 | 0 | 1 | 1 | -1 | 0 |
| ANDREW LADD | 4 | 0 | 3 | 3 | 4 | 0 | KYLE BRODZIAK | 4 | 0 | 1 | 1 | -2 | 0 |
| KRIS VERSTEEG | 4 | 1 | 1 | 2 | 0 | 2 | FERNANDO PISANI | 2 | 0 | 1 | 1 | -1 | 0 |
| BEN EAGER | 4 | 1 | 0 | 1 | 2 | 9 | SHELDON SOURAY | 4 | 0 | 0 | 0 | -3 | 0 |
| ADAM BURISH | 3 | 1 | 0 | 1 | 0 | 2 | LADISLAV SMID | 4 | 0 | 0 | 0 | -3 | 7 |
| AARON JOHNSON | 1 | 1 | 0 | 1 | 1 | 0 | STEVE STAIOS | 3 | 0 | 0 | 0 | -4 | 4 |
| CRAIG ADAMS | 1 | 1 | 0 | 1 | 0 | 0 | L.VISNOVSKY | 3 | 0 | 0 | 0 | 0 | 2 |
| JONATHAN TOEWS | 4 | 0 | 1 | 1 | -1 | 4 | ERIK COLE | 3 | 0 | 0 | 0 | -3 | 0 |
| DUSTIN BYFUGLIEN | 4 | 0 | 1 | 1 | -1 | 2 | ZACK STORTINI | 3 | 0 | 0 | 0 | 1 | 17 |
| MATT WALKER | 4 | 0 | 1 | 1 | 0 | 10 | J. STRUDWICK | 2 | 0 | 0 | 0 | 0 | 0 |
| N. HJALMARSSON | 1 | 0 | 0 | 0 | 0 | 0 | P. O'SULLIVAN | 1 | 0 | 0 | 0 | -1 | 2 |
| SAMMY PAHLSSON | 1 | 0 | 0 | 0 | -1 | 0 | ALES KOTALIK | 1 | 0 | 0 | 0 | -2 | 0 |
| JORDAN HENDRY | 1 | 0 | 0 | 0 | 0 | 0 | RYAN POTULNY | 1 | 0 | 0 | 0 | 0 | 0 |

| GOALTENDER | GP | MIN | GA | SA | SV | AVG | W-L-OTL |
|----------------|----|-----|----|----|----|------|---------|
| N. KHABIBULIN | 3 | 185 | 6 | 87 | 81 | 1.95 | 2-0-1 |
| CRISTOBAL HUET | 1 | 60 | 1 | 21 | 20 | 1.00 | 1-0-0 |

CLUB INFORMATION

Founded: 1972-73 (WHA), 1979-80 (NHL)
 Home Arena: Rexall Place (16,839)
 Address: 11230 - 110 Street, Edmonton, AB, T5 G 3H7
 Phone: 780-414-4000
 Fax: 780-409-5848
 Web Site: edmontonoilers.com
 Stanley Cups: 5 (most recent, 1990)
 President/Chief Executive Officer: Patrick R. LaForge
 President of Hockey Operations: Kevin Lowe
 General Manager: Steve Tambellini
 Head Coach: Pat Quinn
 Associate Coach: Tom Renney
 Assistant Coach: Kelly Buchberger
 Vice President of Communications and Broadcast: Allan Watt
 2008-09 Record: 38-35-9 (85 points)
 2008-09 Finish: 4th, Northwest Division
 2008-09 Playoffs: DNO

2009-2010 MEETINGS

October 14 at Chicago
 November 21 at Edmonton
 January 26 at Edmonton
 March 3 at Chicago

| GOALTENDER | GP | MIN | GA | SA | SV | AVG | W-L-OTL |
|---------------|----|-----|----|-----|-----|------|---------|
| D. ROLOSON | 4 | 210 | 14 | 137 | 123 | 4.00 | 1-2-0 |
| MATHIEU GARON | 1 | 32 | 5 | 21 | 16 | 9.25 | 0-1-0 |

OPPONENTS



EDMONTON OILERS

ALL-TIME VERSUS EDMONTON

| LIFETIME | GP | W | L | T | OTL | GF | GA | PTS |
|---------------|------------|-----------|-----------|-----------|----------|------------|------------|------------|
| AT HOME | 52 | 26 | 15 | 7 | 4 | 194 | 172 | 62 |
| ON ROAD | 53 | 21 | 26 | 5 | 1 | 168 | 190 | 47 |
| TOTALS | 105 | 47 | 41 | 12 | 5 | 362 | 362 | 109 |

THE LAST TIME THE BLACKHAWKS...

- LAST WIN: February 3, 2009 (3-1)
- LAST HOME WIN: October 22, 2008 (3-0)
- LAST ROAD WIN: February 3, 2009 (3-1)
- LAST LOSS: March 20, 2009 (4-5, SO)
- LAST HOME LOSS: March 20, 2009 (4-5, SO)
- LAST ROAD LOSS: February 6, 2008 (1-4)
- LAST TIE: March 30, 2003 (4-4 in Chicago)
- LAST SHUTOUT WIN: Oct. 22, 2008 (3-0 in Chicago)
- LAST SHUTOUT LOSS: Jan. 3, 2006 (0-5 at Edmonton)

RECORD BY DECADE

| Decade | Record | PCT. |
|--------|---------|------|
| 1970's | 1-3-0 | .250 |
| 1980's | 12-16-3 | .387 |
| 1990's | 23-9-6 | .605 |
| 2000's | 11-15-4 | .433 |

SEASON-BY-SEASON RECORD

| | GP | W | L | T | OTL |
|---------|----|---|---|---|-----|
| 1979-80 | 4 | 1 | 3 | 0 | - |
| 1980-81 | 4 | 1 | 3 | 0 | - |
| 1981-82 | 3 | 1 | 1 | 1 | - |
| 1982-83 | 3 | 1 | 1 | 1 | - |
| 1983-84 | 3 | 1 | 2 | 0 | - |
| 1984-85 | 3 | 0 | 3 | 0 | - |
| 1985-86 | 3 | 0 | 3 | 0 | - |
| 1986-87 | 3 | 2 | 1 | 0 | - |
| 1987-88 | 3 | 2 | 1 | 0 | - |
| 1988-89 | 3 | 2 | 0 | 1 | - |
| 1989-90 | 3 | 2 | 1 | 0 | - |
| 1990-91 | 3 | 2 | 1 | 0 | - |
| 1991-92 | 3 | 2 | 1 | 0 | - |
| 1992-93 | 4 | 2 | 1 | 1 | - |
| 1993-94 | 4 | 3 | 1 | 0 | - |
| 1994-95 | 4 | 4 | 0 | 0 | - |

| | GP | W | L | T | OTL |
|---------------|----------------------|-----------|-----------|-----------|----------|
| 1995-96 | 4 | 3 | 0 | 1 | - |
| 1996-97 | 4 | 2 | 1 | 1 | - |
| 1997-98 | 4 | 0 | 1 | 3 | - |
| 1998-99 | 4 | 3 | 1 | 0 | - |
| 1999-00 | 4 | 2 | 2 | 0 | 0 |
| 2000-01 | 4 | 0 | 2 | 2 | 0 |
| 2001-02 | 4 | 2 | 2 | 0 | 0 |
| 2002-03 | 4 | 1 | 2 | 1 | 0 |
| 2003-04 | 4 | 0 | 3 | 0 | 1 |
| 2004-05 | - SEASON CANCELLED - | | | | |
| 2005-06 | 4 | 2 | 1 | 0 | 1 |
| 2006-07 | 4 | 2 | 2 | 0 | 0 |
| 2007-08 | 4 | 1 | 3 | 0 | 0 |
| 2008-09 | 4 | 3 | 0 | 0 | 1 |
| TOTALS | 105 | 47 | 43 | 12 | 3 |

OPPONENTS



2008-09 SEASON HIGHLIGHT


Troy Brouwer scored two goals and added an assist in Chicago's 9-2 win at Edmonton on Dec. 14.



FLORIDA PANTHERS



PETER DEBOER



STEPHEN WEISS



BROADCAST TEAMS

Television Play-by-Play: Steve Goldstein
 Television Color Analyst: Bill Lindsay
 Radio Play-by-Play: Randy Moller

2008-09 RESULTS

| DATE | LOCATION | SCORE | GOALTENDERS | GW/SO GOAL |
|----------|------------|-------|-----------------------|------------|
| 02-19-09 | AT FLORIDA | 4-0 W | HUET (W) / VOKOUN (L) | LADD |

| BLACKHAWKS | GP | G | A | PTS | +/- | PIM | FLORIDA | GP | G | A | PTS | +/- | PIM |
|------------------|----|---|---|-----|-----|-----|------------------|----|---|---|-----|-----|-----|
| BEN EAGER | 1 | 2 | 0 | 2 | 2 | 0 | BRYAN MCCABE | 1 | 0 | 0 | 0 | -3 | 0 |
| MARTIN HAVLAT | 1 | 0 | 2 | 2 | 2 | 0 | J. BOUWMEESTER | 1 | 0 | 0 | 0 | -1 | 2 |
| J. WISNIEWSKI | 1 | 0 | 2 | 2 | 2 | 0 | KEITH BALLARD | 1 | 0 | 0 | 0 | -1 | 0 |
| JONATHAN TOEWS | 1 | 1 | 0 | 1 | 1 | 2 | KARLIS SKRASTINS | 1 | 0 | 0 | 0 | 0 | 0 |
| ANDREW LADD | 1 | 1 | 0 | 1 | 1 | 0 | JASSEN CULLIMORE | 1 | 0 | 0 | 0 | -2 | 0 |
| DUNCAN KEITH | 1 | 0 | 1 | 1 | 1 | 0 | VILLE PELTONEN | 1 | 0 | 0 | 0 | -2 | 0 |
| MATT WALKER | 1 | 0 | 1 | 1 | 1 | 0 | NATHAN HORTON | 1 | 0 | 0 | 0 | -1 | 2 |
| ADAM BURISH | 1 | 0 | 1 | 1 | 2 | 0 | G. CAMPBELL | 1 | 0 | 0 | 0 | -2 | 0 |
| COLIN FRASER | 1 | 0 | 1 | 1 | 2 | 0 | RADEK DVORAK | 1 | 0 | 0 | 0 | -2 | 0 |
| BRIAN CAMPBELL | 1 | 0 | 0 | 0 | 1 | 0 | MICHAEL FROLIK | 1 | 0 | 0 | 0 | 0 | 2 |
| BRENT SEABROOK | 1 | 0 | 0 | 0 | 1 | 0 | NICK BOYNTON | 1 | 0 | 0 | 0 | -1 | 4 |
| TROY BROUWER | 1 | 0 | 0 | 0 | 0 | 0 | CORY STILLMAN | 1 | 0 | 0 | 0 | -1 | 0 |
| PATRICK KANE | 1 | 0 | 0 | 0 | 0 | 0 | STEPHEN WEISS | 1 | 0 | 0 | 0 | -1 | 0 |
| CAM BARKER | 1 | 0 | 0 | 0 | 2 | 2 | DAVID BOOTH | 1 | 0 | 0 | 0 | 0 | 0 |
| DUSTIN BYFUGLIEN | 1 | 0 | 0 | 0 | 0 | 0 | KAMIL KREPS | 1 | 0 | 0 | 0 | -1 | 0 |
| KRIS VERSTEEG | 1 | 0 | 0 | 0 | 0 | 0 | RICHARD ZEDNIK | 1 | 0 | 0 | 0 | 0 | 2 |
| DAVE BOLLAND | 1 | 0 | 0 | 0 | 1 | 2 | BRETT MCLEAN | 1 | 0 | 0 | 0 | -1 | 0 |
| CRAIG ADAMS | 1 | 0 | 0 | 0 | 0 | 0 | A. STEWART | 1 | 0 | 0 | 0 | -1 | 0 |

| GOALTENDER | GP | MIN | GA | SA | SV | AVG | W-L-OTL |
|----------------|----|-----|----|----|----|------|---------|
| CRISTOBAL HUET | 1 | 60 | 0 | 31 | 31 | 0.00 | 1-0-0 |

| GOALTENDER | GP | MIN | GA | SA | SV | AVG | W-L-OTL |
|--------------|----|-----|----|----|----|------|---------|
| TOMAS VOKOUN | 1 | 60 | 4 | 41 | 38 | 3.01 | 0-1-0 |

CLUB INFORMATION

Founded: 1993-94
 Home Arena: BankAtlantic Center (19,250)
 Address: One Panther Parkway, Sunrise, FL, 33323
 Phone: 954-835-7000
 Fax: 954-835-7700
 Web Site: flordapanthers.com
 Stanley Cups: none
 President/Chief Operating Officer: Michael Yormark
 Assistant General Manager: Randy Sexton
 Head Coach: Peter DeBoer
 Assistant Coaches: Jim Hulton, Mike Kitchen
 Manager of Communications: Justin Copertino
 2008-09 Record: 41-30-11 (93 points)
 2008-09 Finish: 3rd, Southeast Division
 2008-09 Playoffs: DNO

2009-2010 MEETINGS

October 2-3.....at Helsinki, Finland (NHL Premiere 2009)

OPPONENTS



FLORIDA PANTHERS

ALL-TIME VERSUS FLORIDA

| LIFETIME | GP | W | L | T | OTL | GF | GA | PTS |
|----------|----|----|---|---|-----|----|----|-----|
| AT HOME | 10 | 5 | 4 | 2 | 0 | 35 | 33 | 12 |
| ON ROAD | 11 | 6 | 2 | 1 | 1 | 37 | 22 | 15 |
| TOTALS | 21 | 11 | 6 | 3 | 1 | 72 | 55 | 27 |

THE LAST TIME THE BLACKHAWKS...

- LAST WIN: February 19, 2009 (4-0 in Florida)
- LAST HOME WIN: October 17, 2002 (4-1)
- LAST ROAD WIN: February 19, 2009 (4-0)
- LAST LOSS: December 16, 2007 (1-3 in Chicago)
- LAST HOME LOSS: December 16, 2007 (1-3)
- LAST ROAD LOSS: December 3, 2005 (3-4, OT)
- LAST TIE: February 29, 2004 (2-2 at Chicago)
- LAST SHUTOUT WIN: February 19, 2009 (4-0 at Florida)
- LAST SHUTOUT LOSS: March 29, 1998 (0-4 in Chicago)

RECORD BY DECADE

| Decade | Record | PCT. |
|--------|--------|------|
| 1990's | 6-5-1 | .500 |
| 2000's | 5-1-2 | .750 |

SEASON-BY-SEASON RECORD

| | GP | W | L | T | OTL |
|---------------|----------------------|-----------|----------|----------|----------|
| 1993-94 | 2 | 1 | 0 | 1 | - |
| 1994-95 | - DID NOT PLAY - | | | | |
| 1995-96 | 2 | 2 | 0 | 0 | - |
| 1996-97 | 2 | 0 | 2 | 0 | - |
| 1997-98 | 2 | 1 | 1 | 0 | - |
| 1998-99 | 2 | 0 | 2 | 0 | - |
| 1999-00 | 2 | 2 | 0 | 0 | 0 |
| 2000-01 | 1 | 1 | 0 | 0 | 0 |
| 2001-02 | 2 | 2 | 0 | 0 | 0 |
| 2002-03 | 2 | 1 | 0 | 1 | 0 |
| 2003-04 | 1 | 0 | 0 | 1 | 0 |
| 2004-05 | - SEASON CANCELLED - | | | | |
| 2005-06 | 1 | 0 | 0 | 0 | 1 |
| 2006-07 | - DID NOT PLAY - | | | | |
| 2007-08 | 1 | 0 | 1 | 0 | 0 |
| 2008-09 | 1 | 1 | 0 | 0 | 0 |
| TOTALS | 21 | 11 | 6 | 3 | 1 |

2008-09 SEASON HIGHLIGHT

Ben Eager netted two goals during the Blackhawks' 4-0 win at Florida on Feb. 19.




OPPONENTS

LOS ANGELES KINGS



TERRY MURRAY



ANZE KOPITAR



CLUB INFORMATION

Founded: 1967-68
 Home Arena: Staples Center (18,118)
 Address: 1111 South Figueroa Street, Los Angeles, CA, 9001
 Phone: 213-742-7100
 Fax: 310-535-4525
 Web Site: lakings.com
 Stanley Cups: none
 President and General Manager: Dean Lombardi
 Head Coach: Terry Murray
 Assistant Coaches: Mark Hardy, Jamie Kompon
 and Bill Ranford
 Senior Director, Communications: Jeff Moeller
 Manager, Communications: Mike Kalinowski
 2008-09 Record: 34-37-11 (79 points)
 2008-09 Finish: 5th, Pacific Division
 2008-09 Playoffs: DNO

BROADCAST TEAMS

Television Play-by-Play: Bob Miller
 Television Color Analyst: Jim Fox
 Radio Play-by-Play: Nick Nickson
 Radio Color Analyst: Daryl Evans

2009-2010 MEETINGS

November 9..... at Chicago
 November 28..... at Los Angeles
 March 10..... at Chicago
 March 18..... at Los Angeles

2008-09 RESULTS

| DATE | LOCATION | SCORE | GOALTENDERS | GW/SO GOAL |
|----------|----------------|-------|----------------------------|------------|
| 11-29-08 | AT LOS ANGELES | 2-5 L | ERSBERG (W) / HUET (L) | ARMSTRONG |
| 01-29-09 | AT LOS ANGELES | 2-5 L | QUICK (W) / HUET (L) | O'SULLIVAN |
| 03-01-09 | AT CHICAGO | 4-2 W | NIEMI (W) / QUICK (L) | BYFUGLIEN |
| 03-22-09 | AT CHICAGO | 4-1 W | KHABIBULIN (W) / QUICK (L) | HAVLAT |

| BLACKHAWKS | GP | G | A | PTS | +/- | PIM | LOS ANGELES | GP | G | A | PTS | +/- | PIM |
|------------------|----|---|---|-----|-----|-----|-----------------|----|---|---|-----|-----|-----|
| PATRICK SHARP | 3 | 4 | 2 | 6 | 2 | 0 | ALEX FROLOV | 4 | 2 | 2 | 4 | 1 | 0 |
| DUNCAN KEITH | 4 | 1 | 4 | 5 | 3 | 2 | KYLE CALDER | 4 | 1 | 3 | 4 | 0 | 0 |
| MARTIN HAVLAT | 4 | 2 | 2 | 4 | -1 | 0 | KYLE QUINCEY | 4 | 0 | 4 | 4 | -1 | 8 |
| BRIAN CAMPBELL | 4 | 0 | 4 | 4 | -1 | 2 | DUSTIN BROWN | 4 | 2 | 1 | 3 | -2 | 0 |
| PATRICK KANE | 4 | 1 | 2 | 3 | -2 | 4 | JARRET STOLL | 4 | 2 | 1 | 3 | -2 | 2 |
| DAVE BOLLAND | 4 | 2 | 0 | 2 | -1 | 6 | P.O.SULLIVAN | 3 | 2 | 1 | 3 | 2 | 0 |
| JONATHAN TOEWS | 4 | 1 | 1 | 2 | 1 | 0 | ANZE KOPITAR | 4 | 1 | 2 | 3 | -3 | 4 |
| ANDREW LADD | 4 | 0 | 2 | 2 | 2 | 0 | DREW DOUGHTY | 4 | 1 | 1 | 2 | -3 | 0 |
| DUSTIN BYFUGLIEN | 4 | 1 | 0 | 1 | 0 | 0 | JACK JOHNSON | 3 | 1 | 1 | 2 | -2 | 2 |
| BRENT SEABROOK | 4 | 0 | 1 | 1 | 2 | 0 | MICHAL HANDZUS | 4 | 0 | 2 | 2 | 2 | 2 |
| MATT WALKER | 3 | 0 | 1 | 1 | 0 | 7 | D. ARMSTRONG | 4 | 1 | 0 | 1 | -1 | 2 |
| TROY BROUWER | 4 | 0 | 0 | 0 | 3 | 2 | W. SIMMONDS | 4 | 0 | 1 | 1 | 0 | 5 |
| COLIN FRASER | 4 | 0 | 0 | 0 | 0 | 5 | TOM PREISSING | 1 | 0 | 1 | 1 | 3 | 0 |
| CAM BARKER | 3 | 0 | 0 | 0 | -2 | 0 | TEDDY PURCELL | 1 | 0 | 1 | 1 | 0 | 0 |
| KRIS VERSTEEG | 3 | 0 | 0 | 0 | -1 | 0 | MATT GREENE | 4 | 0 | 0 | 0 | -1 | 7 |
| ADAM BURISH | 3 | 0 | 0 | 0 | 0 | 0 | SEAN O'DONNELL | 4 | 0 | 0 | 0 | 0 | 4 |
| BEN EAGER | 3 | 0 | 0 | 0 | -1 | 7 | B. RICHARDSON | 3 | 0 | 0 | 0 | 1 | 0 |
| J. WISNIEWSKI | 2 | 0 | 0 | 0 | -1 | 2 | RAITIS IVANANS | 3 | 0 | 0 | 0 | 0 | 5 |
| CRAIG ADAMS | 2 | 0 | 0 | 0 | 0 | 0 | DENIS GAUTHIER | 2 | 0 | 0 | 0 | 2 | 2 |
| N.HJALMARSSON | 1 | 0 | 0 | 0 | 0 | 0 | OSCAR MOLLER | 2 | 0 | 0 | 0 | -1 | 4 |
| SAMMY PAHLSSON | 1 | 0 | 0 | 0 | 0 | 2 | PETER HARROLD | 2 | 0 | 0 | 0 | -1 | 2 |
| BRENT SOPEL | 1 | 0 | 0 | 0 | 0 | 0 | JUSTIN WILLIAMS | 1 | 0 | 0 | 0 | -2 | 4 |
| AARON JOHNSON | 1 | 0 | 0 | 0 | 1 | 0 | DAVIS DREWISKE | 1 | 0 | 0 | 0 | 0 | 10 |
| JACK SKILLE | 1 | 0 | 0 | 0 | 0 | 0 | JOHN ZEILER | 1 | 0 | 0 | 0 | 0 | 0 |
| JORDAN HENDRY | 1 | 0 | 0 | 0 | 0 | 0 | K. WESTGARTH | 1 | 0 | 0 | 0 | 0 | 0 |

| GOALTENDER | GP | MIN | GA | SO | EN | AVG | W-L-OTL |
|----------------|----|-----|----|----|----|------|---------|
| N. KHABIBULIN | 1 | 60 | 1 | 15 | 14 | 1.00 | 1-0-0 |
| ANTTI NIEMI | 1 | 60 | 2 | 24 | 22 | 2.00 | 1-0-0 |
| CRISTOBAL HUET | 2 | 119 | 8 | 52 | 44 | 4.03 | 0-2-0 |

| GOALTENDER | GP | MIN | GA | SO | EN | AVG | W-L-OTL |
|----------------|----|-----|----|-----|----|------|---------|
| JONATHAN QUICK | 3 | 179 | 8 | 101 | 93 | 2.68 | 1-2-0 |
| ERIK ERSBERG | 1 | 60 | 2 | 24 | 22 | 2.00 | 1-0-0 |

GATE LOS ANGELES KINGS

ALL-TIME VERSUS LOS ANGELES

| LIFETIME | GP | W | L | T | OTL | GF | GA | PTS |
|----------|-----|----|----|----|-----|-----|-----|-----|
| AT HOME | 83 | 40 | 33 | 9 | 1 | 286 | 238 | 89 |
| ON ROAD | 82 | 36 | 37 | 8 | 1 | 271 | 282 | 81 |
| TOTALS | 165 | 76 | 71 | 17 | 1 | 557 | 520 | 170 |

THE LAST TIME THE BLACKHAWKS...

| | |
|--------------------|---------------------------------------|
| LAST WIN: | March 22, 2009 (4-1) |
| LAST HOME WIN: | March 22, 2009 (4-1) |
| LAST ROAD WIN: | February 23, 2008 (6-5, OT) |
| LAST LOSS: | January 29, 2009 (2-5 at Los Angeles) |
| LAST HOME LOSS: | December 30, 2007 (2-3) |
| LAST ROAD LOSS: | January 29, 2009 (2-5) |
| LAST TIE: | March 10, 2001 (2-2 at Los Angeles) |
| LAST SHUTOUT WIN: | March 6, 2007 (3-0 in Chicago) |
| LAST SHUTOUT LOSS: | Nov. 21, 1998 (0-5 at LA) |

RECORD BY DECADE

| Decade | Record | PCT. |
|--------|---------|------|
| 1960's | 12-3-1 | .750 |
| 1970's | 23-21-3 | .489 |
| 1980's | 12-12-7 | .387 |
| 1990's | 14-22-3 | .359 |
| 2000's | 15-13-3 | .532 |

SEASON-BY-SEASON RECORD (SINCE 1975)

| | GP | W | L | T | OTL |
|---------|----|---|---|---|-----|
| 1975-76 | 4 | 2 | 2 | 0 | - |
| 1976-77 | 4 | 2 | 2 | 0 | - |
| 1977-78 | 4 | 2 | 2 | 0 | - |
| 1978-79 | 4 | 1 | 3 | 0 | - |
| 1979-80 | 4 | 0 | 3 | 1 | - |
| 1980-81 | 4 | 0 | 2 | 2 | - |
| 1981-82 | 3 | 3 | 0 | 0 | - |
| 1982-83 | 3 | 2 | 0 | 1 | - |
| 1983-84 | 3 | 0 | 3 | 0 | - |
| 1984-85 | 3 | 2 | 0 | 1 | - |
| 1985-86 | 3 | 1 | 0 | 2 | - |
| 1986-87 | 3 | 1 | 1 | 1 | - |
| 1987-88 | 3 | 1 | 2 | 0 | - |
| 1988-89 | 3 | 0 | 3 | 0 | - |
| 1989-90 | 3 | 2 | 1 | 0 | - |
| 1990-91 | 3 | 1 | 2 | 0 | - |
| 1991-92 | 3 | 1 | 1 | 1 | - |

| | GP | W | L | T | OTL |
|---------|----------------------|----|----|----|-----|
| 1992-93 | 5 | 1 | 3 | 1 | - |
| 1993-94 | 4 | 2 | 1 | 1 | - |
| 1994-95 | 4 | 3 | 1 | 0 | - |
| 1995-96 | 4 | 2 | 2 | 0 | - |
| 1996-97 | 4 | 3 | 1 | 0 | - |
| 1997-98 | 4 | 0 | 4 | 0 | - |
| 1998-99 | 4 | 0 | 4 | 0 | - |
| 1999-00 | 4 | 1 | 3 | 0 | 0 |
| 2000-01 | 4 | 1 | 0 | 3 | 0 |
| 2001-02 | 4 | 2 | 2 | 0 | 0 |
| 2002-03 | 4 | 3 | 1 | 0 | 0 |
| 2003-04 | 4 | 1 | 3 | 0 | 0 |
| 2004-05 | - SEASON CANCELLED - | | | | |
| 2005-06 | 4 | 1 | 2 | 0 | 1 |
| 2006-07 | 4 | 3 | 1 | 0 | 0 |
| 2007-08 | 4 | 2 | 2 | 0 | 0 |
| 2008-09 | 4 | 2 | 2 | 0 | 0 |
| TOTALS | 165 | 76 | 71 | 17 | 1 |

OPPONENTS

2008-09 SEASON HIGHLIGHT

Antti Niemi recorded his first-career NHL win with a 4-2 decision over Los Angeles March 1 at the United Center.

MINNESOTA WILD



TODD RICHARDS



NIKLAS BACKSTROM



CLUB INFORMATION

Founded: 2000-01
 Home Arena: Xcel Energy Center (18,064)
 Address: 317 Washington Street, St. Paul, MN 55102
 Phone: 651-602-6000
 Fax: 651-293-9574
 Web Site: wild.com
 Stanley Cups: none
 Owner: Craig Leipold
 General Manager: Chuck Fletcher
 Head Coach: Todd Richards
 Assistant Coaches: Dave Barr, Mike Ramsey
 VP, Communications and Broadcasting: Bill Robertson
 Communications Manager: Aaron Sickman
 Media Relations Coordinator: Ryan Stanzel
 2008-09 Record: 40-33-9 (89 points)
 2008-09 Finish: 3rd, Northwest Division
 2008-09 Playoffs: DNO

BROADCAST TEAMS

Television Play-by-Play: Dan Terhaar
 Television Color Analyst: Mike Greenlay
 Radio Play-by-Play: Bob Kurtz
 Radio Color Analyst: Tom Reid

2009-2010 MEETINGS

October 26 at Chicago
 January 5 at Chicago
 January 9 at Minnesota
 March 31 at Minnesota

2008-09 RESULTS

| DATE | LOCATION | SCORE | GOALTENDERS | GW/SO GOAL |
|----------|--------------|-------|--------------------------------|------------|
| 10-27-08 | AT MINNESOTA | 2-3 L | BACKSTROM (W) / HUET (L) | BURNS |
| 12-28-08 | AT MINNESOTA | 4-1 W | HUET (W) / BACKSTROM (L) | BYFUGLIEN |
| 01-19-09 | AT CHICAGO | 1-4 L | BACKSTROM (W) / KHABIBULIN (L) | ZIDLICKY |
| 02-22-09 | AT CHICAGO | 1-2 L | HARDING (W) / HUET (L) | OLVECKY |

| BLACKHAWKS | GP | G | A | PTS | +/- | PIM | MINNESOTA | GP | G | A | PTS | +/- | PIM |
|------------------|----|---|---|-----|-----|-----|------------------|----|---|---|-----|-----|-----|
| MARTIN HAVLAT | 4 | 2 | 2 | 4 | 2 | 0 | MIKKO KOIVU | 4 | 1 | 5 | 6 | 1 | 4 |
| DUSTIN BYFUGLIEN | 4 | 2 | 2 | 4 | 3 | 0 | A. BRUNETTE | 3 | 1 | 3 | 4 | 1 | 2 |
| JONATHAN TOEWS | 4 | 1 | 2 | 3 | -1 | 4 | MAREK ZIDLICKY | 4 | 2 | 1 | 3 | -1 | 8 |
| KRIS VERSTEEG | 4 | 1 | 2 | 3 | 2 | 0 | OWEN NOLAN | 3 | 0 | 3 | 3 | 2 | 2 |
| DUNCAN KEITH | 3 | 1 | 1 | 2 | 1 | 0 | C. CLUTTERBUCK | 4 | 2 | 0 | 2 | -1 | 0 |
| BRIAN CAMPBELL | 4 | 0 | 2 | 2 | -1 | 2 | BRENT BURNS | 4 | 1 | 1 | 2 | -2 | 4 |
| PATRICK SHARP | 3 | 1 | 0 | 1 | 0 | 2 | ANTTI MIETTINEN | 4 | 1 | 1 | 2 | -1 | 2 |
| PATRICK KANE | 4 | 0 | 1 | 1 | -2 | 2 | MARTIN SKOULA | 4 | 0 | 2 | 2 | 2 | 0 |
| ANDREW LADD | 4 | 0 | 1 | 1 | 0 | 0 | DAN FRITSCHKE | 1 | 1 | 0 | 1 | 1 | 0 |
| AARON JOHNSON | 2 | 0 | 1 | 1 | 1 | 4 | PETER OLVECKY | 1 | 1 | 0 | 1 | 1 | 0 |
| BRENT SEABROOK | 4 | 0 | 0 | 0 | 0 | 0 | ERIC BELANGER | 4 | 0 | 1 | 1 | 1 | 2 |
| CAM BARKER | 4 | 0 | 0 | 0 | 0 | 2 | P-M BOUCHARD | 4 | 0 | 1 | 1 | 1 | 2 |
| TROY BROUWER | 4 | 0 | 0 | 0 | -1 | 2 | S. VEILLEUX | 4 | 0 | 1 | 1 | -3 | 0 |
| DAVE BOLLAND | 4 | 0 | 0 | 0 | -1 | 0 | KIM JOHNSON | 4 | 0 | 0 | 0 | -1 | 4 |
| COLIN FRASER | 4 | 0 | 0 | 0 | -1 | 2 | NICK SCHULTZ | 4 | 0 | 0 | 0 | -2 | 0 |
| BEN EAGER | 4 | 0 | 0 | 0 | 0 | 4 | JAMES SHEPPARD | 4 | 0 | 0 | 0 | -5 | 2 |
| J. WISNIEWSKI | 3 | 0 | 0 | 0 | 1 | 2 | M-A BERGERON | 3 | 0 | 0 | 0 | 2 | 0 |
| MATT WALKER | 3 | 0 | 0 | 0 | 1 | 2 | COLTON GILLIES | 3 | 0 | 0 | 0 | 0 | 0 |
| ADAM BURISH | 3 | 0 | 0 | 0 | 0 | 2 | DEREK BOOGAARD | 3 | 0 | 0 | 0 | 0 | 0 |
| CRAIG ADAMS | 2 | 0 | 0 | 0 | 0 | 0 | BENOIT POUILLIOT | 2 | 0 | 0 | 0 | 0 | 0 |
| BRENT SOPEL | 1 | 0 | 0 | 0 | 0 | -1 | K. KOLANOS | 2 | 0 | 0 | 0 | 0 | 0 |
| | | | | | | | CRAIG WELLER | 2 | 0 | 0 | 0 | 0 | 6 |
| | | | | | | | ERIK REITZ | 1 | 0 | 0 | 0 | -1 | 0 |

| GOALTENDER | GP | MIN | GA | SO | EN | AVG | W-L-OTL |
|----------------|----|-----|----|----|----|------|---------|
| CRISTOBAL HUET | 3 | 177 | 6 | 61 | 55 | 2.03 | 1-2-0 |
| N. KHABIBULIN | 1 | 57 | 3 | 25 | 22 | 3.16 | 0-1-0 |

| GOALTENDER | GP | MIN | GA | SO | EN | AVG | W-L-OTL |
|--------------|----|-----|----|-----|-----|------|---------|
| N. BACKSTROM | 3 | 179 | 6 | 108 | 102 | 2.01 | 2-1-0 |
| JOSH HARDING | 1 | 60 | 1 | 45 | 44 | 1.00 | 1-0-0 |

GATE
3 1/2

MINNESOTA WILD

ALL-TIME VERSUS MINNESOTA

| LIFETIME | GP | W | L | T | OTL | GF | GA | PTS |
|---------------|-----------|----------|-----------|----------|----------|-----------|-----------|-----------|
| AT HOME | 16 | 5 | 9 | 1 | 1 | 33 | 48 | 12 |
| ON ROAD | 16 | 4 | 9 | 0 | 3 | 37 | 49 | 11 |
| TOTALS | 32 | 9 | 18 | 1 | 4 | 70 | 97 | 23 |

THE LAST TIME THE BLACKHAWKS...

LAST WIN: December 28, 2008 (4-1 at Minnesota)
 LAST HOME WIN: February 20, 2008 (3-0, SO)
 LAST ROAD WIN: December 28, 2008 (4-1)
 LAST LOSS: February 22, 2009 (1-2)
 LAST HOME LOSS: February 22, 2009 (1-2)
 LAST ROAD LOSS: October 27, 2008 (2-3)
 LAST TIE: December 26, 2003 (2-2 at Chicago)
 LAST SHUTOUT WIN: Feb. 20, 2008 (3-0 in Chicago)
 LAST SHUTOUT LOSS: Oct. 4, 2007 (0-1 at Minnesota)

RECORD BY DECADE

| Decade | Record | PCT. |
|--------|--------|------|
| 2000's | 9-18-1 | .339 |

SEASON-BY-SEASON RECORD

| | GP | W | L | T | OTL |
|---------------|----------------------|----------|-----------|----------|----------|
| 2000-01 | 4 | 1 | 3 | 0 | 0 |
| 2001-02 | 4 | 3 | 1 | 0 | 0 |
| 2002-03 | 4 | 0 | 2 | 1 | 1 |
| 2003-04 | 4 | 1 | 3 | 0 | 0 |
| 2004-05 | - SEASON CANCELLED - | | | | |
| 2005-06 | 4 | 1 | 3 | 0 | 0 |
| 2006-07 | 4 | 0 | 1 | 0 | 3 |
| 2007-08 | 4 | 2 | 2 | 0 | 0 |
| 2008-09 | 4 | 1 | 3 | 0 | 0 |
| TOTALS | 32 | 9 | 18 | 1 | 4 |

OPPONENTS



2008-09 SEASON HIGHLIGHT

Chicago won their franchise-record ninth-straight game at Minnesota on Dec. 28.

MONTREAL CANADIENS



JACQUES MARTIN



ANDREI MARKOV



BROADCAST TEAMS

Television Play-by-Play:Pierre Houde
 Television Color Analyst:Benoit Brunet
 Radio Play-by-Play:Rick Moffat
 Radio Color Analyst:Murray Wilson

CLUB INFORMATION

Founded: 1909-10, 1917-18 (NHL)
 Home Arena: Bell Centre (21,273)
 Address: 1260 de La Gauchetiere St. West
 Montreal, Que H3B 5E8
 Phone: 514-932-2582
 Fax: 514-932-8285
 Web Site: canadiens.com
 Stanley Cups: 24 (most recent, 1993)
 Executive Vice President and General Manager: Bob Gainey
 Head Coach: Jacques Martin
 Assistant Coaches: Pierre Groulx, Kirk Muller, Perry Pearl
 VP, Comm. & Community Relations: Donald Beauchamp
 Director, Media Relations: Dominic Saillant
 2008-09 Record: 41-30-11 (93 points)
 2008-09 Finish: 2nd, Northeast Division
 2008-09 Playoffs: E. Conf. Quarterfinals (def. by Boston, 4-0)

2009-2010 MEETING

October 30.....at Chicago

2008-09 RESULTS

| DATE | LOCATION | SCORE | GOALTENDERS | GW/SO GOAL |
|----------|-------------|-------|----------------------|-------------|
| 03-31-09 | AT MONTREAL | 1-4 L | PRICE (W) / HUET (L) | LATENDRESSE |

| BLACKHAWKS | GP | G | A | PTS | +/- | PIM | MONTREAL | GP | G | A | PTS | +/- | PIM |
|------------------|----|---|---|-----|-----|-----|----------------|----|----|---|-----|-----|-----|
| PATRICK SHARP | 1 | 1 | 0 | 1 | 1 | 2 | ANDREI MARKOV | 1 | -1 | 1 | 2 | -1 | 0 |
| BRIAN CAMPBELL | 1 | 0 | 1 | 1 | 1 | 2 | ALEXEI KOVALEV | 1 | 1 | 1 | 2 | 1 | 0 |
| SAMMY PAHLSSON | 1 | 0 | 1 | 1 | 0 | 0 | C. HIGGINS | 1 | 1 | 0 | 1 | 0 | 2 |
| DUNCAN KEITH | 1 | 0 | 0 | 0 | -1 | 2 | G. LATENDRESSE | 1 | 1 | 0 | 1 | 0 | 0 |
| BRENT SEABROOK | 1 | 0 | 0 | 0 | -1 | 0 | MAXIM LAPIERRE | 1 | 0 | 1 | 1 | 0 | 0 |
| CAM BARKER | 1 | 0 | 0 | 0 | -1 | 0 | M. SCHNEIDER | 1 | 0 | 1 | 1 | 1 | 2 |
| JONATHAN TOEWS | 1 | 0 | 0 | 0 | 0 | 0 | SAKU KOIVU | 1 | 0 | 1 | 1 | 1 | 2 |
| PATRICK KANE | 1 | 0 | 0 | 0 | 0 | 0 | MIKE KOMISAREK | 1 | 0 | 0 | 0 | 0 | 0 |
| DAVE BOLLAND | 1 | 0 | 0 | 0 | -1 | 0 | JOSH GORGES | 1 | 0 | 0 | 0 | 2 | 0 |
| N. HJALMARSSON | 1 | 0 | 0 | 0 | 1 | 0 | T. KOSTOPOULOS | 1 | 0 | 0 | 0 | 0 | 0 |
| MARTIN HAVLAT | 1 | 0 | 0 | 0 | -1 | 0 | P. BRISEBOIS | 1 | 0 | 0 | 0 | 0 | 0 |
| KRIS VERSTEEG | 1 | 0 | 0 | 0 | 0 | 0 | ALEX TANGUAY | 1 | 0 | 0 | 0 | 1 | 0 |
| DUSTIN BYFUGLIEN | 1 | 0 | 0 | 0 | 0 | 0 | TOMAS PLEKANEC | 1 | 0 | 0 | 0 | 0 | 0 |
| AARON JOHNSON | 1 | 0 | 0 | 0 | -1 | 7 | M. DANDENAULT | 1 | 0 | 0 | 0 | 0 | 0 |
| BEN EAGER | 1 | 0 | 0 | 0 | -1 | 0 | ROMAN HAMRLIK | 1 | 0 | 0 | 0 | 0 | 2 |
| ANDREW LADD | 1 | 0 | 0 | 0 | -1 | 0 | A. KOSTITSYN | 1 | 0 | 0 | 0 | 0 | 19 |
| COLIN FRASER | 1 | 0 | 0 | 0 | 0 | 2 | G. METROPOLIT | 1 | 0 | 0 | 0 | 0 | 0 |
| ADAM BURISH | 1 | 0 | 0 | 0 | 0 | 0 | S. KOSTITSYN | 1 | 0 | 0 | 0 | 0 | 0 |

| GOALTENDER | GP | MIN | GA | SA | SV | AVG | W-L-OTL |
|----------------|----|-----|----|----|----|------|---------|
| CRISTOBAL HUET | 1 | 60 | 4 | 33 | 29 | 4.00 | 0-1-0 |

| GOALTENDER | GP | MIN | GA | SA | SV | AVG | W-L-OTL |
|-------------|----|-----|----|----|----|------|---------|
| CAREY PRICE | 1 | 60 | 1 | 29 | 28 | 1.00 | 1-0-0 |

OPPONENTS

GATE MONTREAL CANADIENS

ALL-TIME VERSUS MONTREAL

| LIFETIME | GP | W | L | T | OTL | GF | GA | PTS |
|----------|-----|-----|-----|-----|-----|------|------|-----|
| AT HOME | 274 | 94 | 125 | 55 | 0 | 733 | 762 | 243 |
| ON ROAD | 278 | 54 | 174 | 49 | 2 | 657 | 1075 | 157 |
| TOTALS | 552 | 148 | 299 | 104 | 1 | 1390 | 1837 | 400 |

THE LAST TIME THE BLACKHAWKS...

| | |
|--------------------|-----------------------------------|
| LAST WIN: | October 18, 2006 (2-1 in Chicago) |
| LAST HOME WIN: | October 18, 2006 (2-1) |
| LAST ROAD WIN: | December 3, 2001 (3-2) |
| LAST LOSS: | March 31, 2009 (1-4 at Montreal) |
| LAST HOME LOSS: | February 27, 2002 (2-3) |
| LAST ROAD LOSS: | March 31, 2009 (1-4) |
| LAST TIE: | March 24, 1994 (5-5 at Chicago) |
| LAST SHUTOUT WIN: | Oct. 27, 1999 (1-0 at Montreal) |
| LAST SHUTOUT LOSS: | Mar. 19, 1988 (0-3 at Montreal) |

RECORD BY DECADE

| Decade | Record | PCT. |
|--------|----------|------|
| 1920's | 2-13-1 | .125 |
| 1930's | 26-26-10 | .419 |
| 1940's | 27-61-18 | .255 |
| 1950's | 22-90-28 | .157 |
| 1960's | 38-56-30 | .306 |
| 1970's | 14-24-8 | .304 |
| 1980'S | 9-15-7 | .290 |
| 1990'S | 8-10-1 | .421 |
| 2000'S | 2-4-0 | .333 |

SEASON-BY-SEASON RECORD (SINCE 1975)

| | GP | W | L | T | OTL |
|---------|----|---|---|---|-----|
| 1975-76 | 4 | 1 | 2 | 1 | - |
| 1976-77 | 4 | 0 | 3 | 1 | - |
| 1977-78 | 4 | 0 | 3 | 1 | - |
| 1978-79 | 4 | 2 | 2 | 0 | - |
| 1979-80 | 4 | 2 | 2 | 0 | - |
| 1980-81 | 4 | 2 | 2 | 0 | - |
| 1981-82 | 3 | 0 | 2 | 1 | - |
| 1982-83 | 3 | 3 | 0 | 0 | - |
| 1983-84 | 3 | 0 | 2 | 1 | - |
| 1984-85 | 3 | 2 | 1 | 0 | - |
| 1985-86 | 3 | 0 | 2 | 1 | - |
| 1986-87 | 3 | 0 | 2 | 1 | - |
| 1987-88 | 3 | 0 | 2 | 1 | - |
| 1988-89 | 3 | 0 | 1 | 2 | - |
| 1989-90 | 3 | 2 | 1 | 0 | - |
| 1990-91 | 3 | 2 | 1 | 0 | - |
| 1991-92 | 2 | 1 | 1 | 0 | - |

| | GP | W | L | T | OTL |
|---------------|------------|------------|------------|------------|----------|
| 1992-93 | 2 | 1 | 1 | 0 | - |
| 1993-94 | 2 | 0 | 1 | 1 | - |
| 1994-95 | - | - | - | - | - |
| 1995-96 | 2 | 0 | 2 | 0 | - |
| 1996-97 | 2 | 0 | 2 | 0 | - |
| 1997-98 | 2 | 1 | 1 | 0 | - |
| 1998-99 | 2 | 2 | 0 | 0 | - |
| 1999-00 | 2 | 1 | 1 | 0 | 0 |
| 2000-01 | 1 | 0 | 0 | 0 | 1 |
| 2001-02 | 2 | 1 | 1 | 0 | 0 |
| 2002-03 | 1 | 0 | 1 | 0 | 0 |
| 2003-04 | 1 | 0 | 1 | 0 | 0 |
| 2004-05 | - | - | - | - | - |
| 2005-06 | - | - | - | - | - |
| 2006-07 | 1 | 1 | 0 | 0 | 0 |
| 2007-08 | 1 | 0 | 0 | 0 | 1 |
| 2008-09 | 1 | 0 | 1 | 0 | 0 |
| TOTALS | 552 | 148 | 299 | 103 | 2 |

OPPONENTS


2008-09 SEASON HIGHLIGHT

Patrick Sharp scored a goal in the Blackhawks' last meeting against Montreal on March 31 at the Bell Centre.

NASHVILLE PREDATORS



BARRY TROTZ



JASON ARNOTT



BROADCAST TEAMS

Television/Radio Play-by-Play: Pete Weber
Television/Radio Color Analyst: Terry Crisp

CLUB INFORMATION

Founded: 1998-99
Home Arena: Sommet Center (17,113)
Address: 501 Broadway, Nashville, TN 37203
Phone: 615-770-2300
Fax: 615-770-2309
Web Site: nashvillepredators.com
Stanley Cups: none
President of Hockey Operations/General Manager: David Poile
Head Coach: Barry Trotz
Associate Coach: Brent Peterson
Assistant Coach: Peter Horachek
Senior VP of Communications and Development: Gerry Helper
Communications Manager: Tim Darling
Communications Coordinator: Kevin Wilson
2008-09 Record: 40-34-8 (88 points)
2008-09 Finish: 5th, Central Division
2008-09 Playoffs: DNO

2009-2010 MEETINGS

October 24, December 4, December 27 at Chicago
October 15, October 29, December 26 at Nashville

2008-09 RESULTS

| DATE | LOCATION | SCORE | GOALTENDERS | GW/SO GOAL |
|----------|--------------|------------|----------------------------|------------|
| 10-13-08 | AT CHICAGO | 2-3 L (SO) | ELLIS (W) / HUET (O) | PEVERLEY |
| 01-10-09 | AT NASHVILLE | 1-4 L | RINNE (W) / HUET (L) | WEBER |
| 01-11-09 | AT CHICAGO | 3-1 W | KHABIBULIN (W) / ELLIS (L) | BOLLAND |
| 02-24-09 | AT NASHVILLE | 3-5 L | RINNE (W) / HUET (L) | WARD |
| 04-03-09 | AT CHICAGO | 3-1 W | KHABIBULIN (W) / RINNE (L) | TOEWS |
| 04-07-09 | AT NASHVILLE | 4-2 W | KHABIBULIN (W) / RINNE (L) | KANE |

| BLACKHAWKS | GP | G | A | PTS | +/- | PIM | NASHVILLE | GP | G | A | PTS | +/- | PIM |
|------------------|----|---|---|-----|-----|-----|-----------------|----|---|---|-----|-----|-----|
| MARTIN HAVLAT | 6 | 5 | 4 | 9 | 6 | 6 | DAVID LEGWAND | 4 | 3 | 2 | 5 | 3 | 0 |
| PATRICK KANE | 6 | 2 | 3 | 5 | 1 | 0 | J.P. DUMONT | 6 | 1 | 4 | 5 | -3 | 4 |
| DUSTIN BYFUGLIEN | 6 | 3 | 1 | 4 | 2 | 0 | JOEL WARD | 6 | 1 | 4 | 5 | 1 | 0 |
| JONATHAN TOEWS | 6 | 2 | 1 | 3 | 1 | 0 | MARTIN ERAT | 4 | 1 | 4 | 5 | 2 | 2 |
| BRIAN CAMPBELL | 6 | 0 | 3 | 3 | 2 | 0 | JASON ARNOTT | 4 | 2 | 2 | 4 | 1 | 0 |
| ANDREW LADD | 6 | 0 | 3 | 3 | 3 | 4 | RYAN SUTER | 6 | 0 | 4 | 4 | -4 | 6 |
| DAVE BOLLAND | 6 | 1 | 1 | 2 | 2 | 0 | SHEA WEBER | 6 | 3 | 0 | 3 | -3 | 2 |
| PATRICK SHARP | 4 | 1 | 1 | 2 | -1 | 2 | STEVE SULLIVAN | 4 | 0 | 3 | 3 | 0 | 0 |
| DUNCAN KEITH | 6 | 0 | 2 | 2 | -1 | 2 | DAN HAMMUIS | 6 | 0 | 2 | 2 | 0 | 2 |
| BRENT SEABROOK | 6 | 0 | 2 | 2 | -1 | 2 | VERNON FIDDLER | 6 | 1 | 0 | 1 | -4 | 2 |
| ADAM BURISH | 6 | 1 | 0 | 1 | 0 | 2 | KEVIN KLEIN | 6 | 1 | 0 | 1 | 0 | 4 |
| SAMMY PAHLSSON | 2 | 1 | 0 | 1 | 1 | 0 | RADEK BONK | 5 | 1 | 0 | 1 | -2 | 2 |
| KRIS VERSTEEG | 6 | 0 | 1 | 1 | 0 | 4 | CAL O'REILLY | 2 | 1 | 0 | 1 | -1 | 0 |
| BEN EAGER | 5 | 0 | 1 | 1 | 0 | 4 | GREG ZANON | 6 | 0 | 1 | 1 | 2 | 0 |
| J. WISNIEWSKI | 3 | 0 | 1 | 1 | 0 | 0 | JORDIN TOOTOO | 6 | 0 | 1 | 1 | -3 | 2 |
| TROY BROUWER | 3 | 0 | 1 | 1 | 0 | 6 | J. SMITHSON | 6 | 0 | 0 | 0 | -2 | 6 |
| COLIN FRASER | 6 | 0 | 0 | 0 | -1 | 0 | VILLE KOISTINEN | 5 | 0 | 0 | 0 | -2 | 0 |
| MATT WALKER | 5 | 0 | 0 | 0 | 3 | 0 | GREG DE VRIES | 4 | 0 | 0 | 0 | -1 | 2 |
| CAM BARKER | 5 | 0 | 0 | 0 | 3 | 4 | SCOTT NICHOL | 3 | 0 | 0 | 0 | -1 | 2 |
| CRAIG ADAMS | 3 | 0 | 0 | 0 | -2 | 2 | ANTTI PIHLSTROM | 3 | 0 | 0 | 0 | -2 | 2 |
| N. HJALMARSSON | 2 | 0 | 0 | 0 | 2 | 0 | M. SANTORELLI | 2 | 0 | 0 | 0 | -2 | 2 |
| AARON JOHNSON | 1 | 0 | 0 | 0 | 0 | 0 | P. HORNOVIST | 2 | 0 | 0 | 0 | -2 | 2 |
| JACK SKILLE | 1 | 0 | 0 | 0 | 0 | 0 | RYAN JONES | 2 | 0 | 0 | 0 | 0 | 0 |
| BRENT SOPEL | 1 | 0 | 0 | 0 | 0 | 0 | WADE BELAK | 2 | 0 | 0 | 0 | -1 | 0 |
| JORDAN HENDRY | 1 | 0 | 0 | 0 | 0 | 0 | JED OERMAYER | 1 | 0 | 0 | 0 | 0 | 0 |
| | | | | | | | RICH PEVERLEY | 1 | 0 | 0 | 0 | 0 | 0 |

| GOALTENDER | GP | MIN | GA | SA | SV | AVG | W-L-OTL |
|----------------|----|-----|----|----|----|------|---------|
| N. KHABIBULIN | 3 | 180 | 4 | 77 | 73 | 1.34 | 3-0-0 |
| CRISTOBAL HUET | 3 | 181 | 10 | 93 | 83 | 3.32 | 0-2-1 |

| GOALTENDER | GP | MIN | GA | SO | EN | AVG | W-L-OTL |
|-------------|----|-----|----|-----|-----|------|---------|
| PEKKA RINNE | 4 | 237 | 9 | 125 | 116 | 2.28 | 2-2-0 |
| DAN ELLIS | 2 | 124 | 4 | 57 | 53 | 1.94 | 1-1-0 |

GATE NASHVILLE PREDATORS

ALL-TIME VERSUS NASHVILLE

| LIFETIME | GP | W | L | T | OTL | GF | GA | PTS |
|----------|----|----|----|---|-----|-----|-----|-----|
| AT HOME | 32 | 18 | 11 | 1 | 2 | 89 | 82 | 39 |
| ON ROAD | 31 | 12 | 12 | 3 | 4 | 90 | 104 | 28 |
| TOTALS | 63 | 30 | 23 | 4 | 6 | 179 | 186 | 67 |

THE LAST TIME THE BLACKHAWKS...

| | |
|--------------------|----------------------------------|
| LAST WIN: | April 7, 2009 (4-2 at Nashville) |
| LAST HOME WIN: | April 3, 2009 (3-1) |
| LAST ROAD WIN: | April 7, 2009 (4-2) |
| LAST LOSS: | February 24, 2009 (3-5) |
| LAST HOME LOSS: | October 13, 2008 (2-3, SO) |
| LAST ROAD LOSS: | February 24, 2009 (3-5) |
| LAST TIE: | March 1, 2004 (2-2 at Nashville) |
| LAST SHUTOUT WIN: | March 1, 2006 (3-0 at Chicago) |
| LAST SHUTOUT LOSS: | Feb. 4, 2006 (0-6 at Nashville) |

RECORD BY DECADE

| Decade | Record | PCT. |
|--------|---------|------|
| 1990's | 5-5-2 | .417 |
| 2000's | 25-18-3 | .576 |

SEASON-BY-SEASON RECORD

| | GP | W | L | T | OTL |
|---------|----------------------|----|----|---|-----|
| 1998-99 | 6 | 4 | 1 | 1 | 0 |
| 1999-00 | 6 | 1 | 4 | 1 | 0 |
| 2000-01 | 5 | 3 | 1 | 0 | 1 |
| 2001-02 | 5 | 2 | 3 | 0 | 0 |
| 2002-03 | 5 | 3 | 0 | 1 | 1 |
| 2003-04 | 6 | 3 | 2 | 1 | 0 |
| 2004-05 | - SEASON CANCELLED - | | | | |
| 2005-06 | 8 | 2 | 5 | 0 | 1 |
| 2006-07 | 8 | 4 | 4 | 0 | 0 |
| 2007-08 | 8 | 5 | 1 | 0 | 2 |
| 2008-09 | 6 | 3 | 2 | 0 | 1 |
| TOTALS | 63 | 30 | 23 | 4 | 6 |

2008-09 SEASON HIGHLIGHT

Chicago earned their first postseason berth in seven years with a 3-1 decision against Nashville April 3 at the United Center.



NEW JERSEY DEVILS



JACQUES LEMAIRE



ZACH PARISE



BROADCAST TEAMS

Television Play-by-Play:Mike Emrick
 Television Color Analyst:Glenn "Chico" Resch
 Radio Play-by-Play:Matt Loughlin
 Radio Color Analyst:Sherry Ross

2008-09 RESULTS

| DATE | LOCATION | SCORE | GOALTENDERS | GW/SO GOAL |
|----------|---------------|------------|------------------------------|------------|
| 03-17-09 | AT NEW JERSEY | 2-3 L | BRODEUR (W) / KHABIBULIN (L) | GIONTA |
| 03-27-09 | AT CHICAGO | 3-2 W (OT) | KHABIBULIN (W) / BRODEUR (O) | SEABROOK |

| BLACKHAWKS | GP | G | A | PTS | +/- | PIM | NEW JERSEY | GP | G | A | PTS | +/- | PIM |
|------------------|----|---|---|-----|-----|-----|------------------|----|---|---|-----|-----|-----|
| MARTIN HAVLAT | 2 | 1 | 2 | 3 | 1 | 0 | ZACH PARISE | 2 | 1 | 2 | 3 | 2 | 0 |
| BRENT SEABROOK | 2 | 1 | 1 | 2 | 0 | 5 | PAUL MARTIN | 2 | 1 | 1 | 2 | 2 | 0 |
| CAM BARKER | 2 | 1 | 0 | 1 | -2 | 0 | TRAVIS ZAJAC | 2 | 1 | 1 | 2 | 2 | 0 |
| KRIS VERSTEEG | 2 | 1 | 0 | 1 | -2 | 2 | BRIAN GIONTA | 2 | 1 | 1 | 2 | 1 | 0 |
| DUSTIN BYFUGLIEN | 2 | 1 | 0 | 1 | 1 | 2 | J. LANGENBRUNNER | 2 | 1 | 1 | 2 | 2 | 2 |
| DUNCAN KEITH | 2 | 0 | 1 | 1 | 1 | 4 | PATRIK ELIAS | 2 | 0 | 1 | 1 | 1 | 2 |
| JONATHAN TOEWS | 2 | 0 | 1 | 1 | -1 | 0 | MIKE MOTTAU | 2 | 0 | 1 | 1 | 1 | 4 |
| BRIAN CAMPBELL | 2 | 0 | 1 | 1 | -2 | 0 | DAINIUS ZUBRUS | 2 | 0 | 1 | 1 | 0 | 0 |
| PATRICK KANE | 2 | 0 | 1 | 1 | -3 | 0 | JOHN ODUYA | 2 | 0 | 0 | 0 | -1 | 2 |
| MATT WALKER | 1 | 0 | 1 | 1 | -1 | 0 | BRYCE SALVADOR | 2 | 0 | 0 | 0 | 1 | 0 |
| TROY BROUWER | 2 | 0 | 0 | 0 | -2 | 2 | NICLAS HAVELID | 2 | 0 | 0 | 0 | 1 | 2 |
| DAVE BOLLAND | 2 | 0 | 0 | 0 | 0 | 0 | JOHN MADDEN | 2 | 0 | 0 | 0 | 1 | 2 |
| N. HJALMARSSON | 2 | 0 | 0 | 0 | 0 | 0 | B.SHANAHAN | 2 | 0 | 0 | 0 | 0 | 0 |
| ANDREW LADD | 2 | 0 | 0 | 0 | 1 | 0 | COLIN WHITE | 2 | 0 | 0 | 0 | -1 | 2 |
| COLIN FRASER | 2 | 0 | 0 | 0 | 0 | 0 | BRIAN ROLSTON | 2 | 0 | 0 | 0 | -1 | 0 |
| ADAM BURISH | 2 | 0 | 0 | 0 | -1 | 0 | DAVID CLARKSON | 2 | 0 | 0 | 0 | 0 | 5 |
| AARON JOHNSON | 1 | 0 | 0 | 0 | -1 | 0 | BOBBY HOLIK | 2 | 0 | 0 | 0 | 0 | 6 |
| PATRICK SHARP | 1 | 0 | 0 | 0 | 0 | 0 | MIKE RUPP | 2 | 0 | 0 | 0 | 0 | 5 |
| SAMMY PAHLSSON | 1 | 0 | 0 | 0 | -1 | 0 | | | | | | | |
| P. PELLETIER | 1 | 0 | 0 | 0 | 1 | 0 | | | | | | | |
| BEN EAGER | 1 | 0 | 0 | 0 | 0 | 7 | | | | | | | |

| GOALTENDER | GP | MIN | GA | SA | SV | AVG | W-L-OTL |
|---------------|----|-----|----|----|----|------|---------|
| N. KHABIBULIN | 2 | 123 | 5 | 60 | 55 | 2.45 | 1-1-0 |

| GOALTENDER | GP | MIN | GA | SA | SV | AVG | W-L-OTL |
|----------------|----|-----|----|----|----|------|---------|
| MARTIN BRODEUR | 2 | 123 | 5 | 74 | 69 | 2.43 | 1-0-1 |

CLUB INFORMATION

Founded: 1974-75 (Kansas City), 1976-77 (Colorado)
 1982-83 (N.J.)
 Home Arena: Prudential Center (17,625)
 Address: 165 Mulberry Street, Newark, NJ 07102
 Phone: 973-757-6100
 Fax: 973-757-6399
 Web Site: newjerseydevils.com
 Stanley Cups: 3 (most recent, 2003)
 President/CEO/General Manager: Lou Lamorello
 Head Coach: Jacques Lemaire
 Assistant Coaches: Tommy Albelin, Mario Tremblay
 Senior Vice President of Communications: Mike Levine
 Senior Director of Communications: Jeff Allstadter
 Assistant Director of Communications: Pele Albjetz
 2008-09 Record: 51-27-4 (106 points)
 2008-09 Finish: 1st, Atlantic Division
 2008-09 Playoffs: E. Conf. quarterfinals (def. by Carolina, 4-3)

2009-2010 MEETINGS

December 31 at Chicago
 April 2 at New Jersey



NEW JERSEY DEVILS

ALL-TIME VERSUS NEW JERSEY

| LIFETIME | GP | W | L | T | OTL | GF | GA | PTS |
|----------|----|----|----|----|-----|-----|-----|-----|
| AT HOME | 48 | 25 | 12 | 10 | 1 | 181 | 132 | 61 |
| ON ROAD | 49 | 16 | 21 | 11 | 1 | 145 | 152 | 44 |
| TOTALS | 97 | 41 | 33 | 21 | 2 | 326 | 284 | 105 |

THE LAST TIME THE BLACKHAWKS...

| | |
|--------------------|------------------------------------|
| LAST WIN: | March 27, 2009 (3-2 OT at Chicago) |
| LAST HOME WIN: | March 27, 2009 (3-2, OT) |
| LAST ROAD WIN: | December 30, 1997 (6-2) |
| LAST LOSS: | March 17, 2009 (2-3 at New Jersey) |
| LAST HOME LOSS: | January 15, 2006 (2-3, SO) |
| LAST ROAD LOSS: | March 17, 2009 (2-3) |
| LAST TIE: | December 21, 2003 (2-2 at Chicago) |
| LAST SHUTOUT WIN: | Dec. 31, 1996 (5-0 at Chicago) |
| LAST SHUTOUT LOSS: | Dec. 9, 1999 (0-4 at Chicago) |

RECORD BY DECADE

| Decade | Record | PCT. |
|--------|---------|------|
| 1970's | 20-6-12 | .526 |
| 1980's | 15-16-0 | .484 |
| 1990's | 5-5-10 | .250 |
| 2000's | 1-6-1 | .185 |

SEASON-BY-SEASON RECORD (SINCE 1975)

| | GP | W | L | T | OTL |
|---------|----|---|---|---|-----|
| 1975-76 | 6 | 5 | 0 | 1 | - |
| 1976-77 | 6 | 2 | 2 | 2 | - |
| 1977-78 | 6 | 1 | 1 | 4 | - |
| 1978-79 | 8 | 5 | 2 | 1 | - |
| 1979-80 | 4 | 3 | 0 | 1 | - |
| 1980-81 | 4 | 2 | 2 | 0 | - |
| 1981-82 | 3 | 1 | 2 | 0 | - |
| 1982-83 | 3 | 3 | 0 | 0 | - |
| 1983-84 | 3 | 1 | 2 | 0 | - |
| 1984-85 | 3 | 3 | 0 | 0 | - |
| 1985-86 | 3 | 1 | 2 | 0 | - |
| 1986-87 | 3 | 2 | 1 | 0 | - |
| 1987-88 | 3 | 0 | 3 | 0 | - |
| 1988-89 | 3 | 1 | 2 | 0 | - |
| 1989-90 | 3 | 1 | 2 | 0 | - |
| 1990-91 | 3 | 1 | 0 | 2 | - |
| 1991-92 | 3 | 0 | 1 | 2 | - |

| | GP | W | L | T | OTL |
|---------------|-----------|-----------|-----------|-----------|----------|
| 1992-93 | 2 | 0 | 1 | 1 | - |
| 1993-94 | 2 | 0 | 0 | 2 | - |
| 1994-95 | - | - | - | - | - |
| 1995-96 | 2 | 2 | 0 | 0 | - |
| 1996-97 | 2 | 0 | 1 | 1 | - |
| 1997-98 | 2 | 1 | 0 | 1 | - |
| 1998-99 | 2 | 1 | 0 | 1 | - |
| 1999-00 | 2 | 0 | 2 | 0 | 0 |
| 2000-01 | 1 | 0 | 1 | 0 | 0 |
| 2001-02 | 2 | 0 | 2 | 0 | 0 |
| 2002-03 | 1 | 0 | 1 | 0 | 0 |
| 2003-04 | 2 | 0 | 1 | 1 | 0 |
| 2004-05 | - | - | - | - | - |
| 2005-06 | 1 | 0 | 0 | 0 | 1 |
| 2006-07 | 1 | 0 | 0 | 0 | 1 |
| 2007-08 | - | - | - | - | - |
| 2008-09 | 2 | 1 | 1 | 0 | 0 |
| TOTALS | 97 | 41 | 33 | 21 | 2 |

OPPONENTS



2008-09 SEASON HIGHLIGHT

Brent Seabrook potted the game-winning goal in overtime against New Jersey March 27 at the United Center.



NEW YORK ISLANDERS



SCOTT GORDON



KYLE OKPOSO



CLUB INFORMATION

Founded: 1972-73
 Home Arena: Nassau Veterans Memorial Coliseum (16,234)
 Address: 1255 Hempstead Turnpike, Uniondale, NY 11553
 Phone: 516-501-6700
 Fax: 516-501-6746
 Web Site: newyorkislanders.com
 Stanley Cups: 4 (most recent, 1983)
 General Manager: Garth Snow
 Head Coach: Scott Gordon
 Assistant Coaches: Scott Allen, Dean Chynoweth
 Director of Communications: Seth Sylvan
 Media Relations Manager: Kimber Auerbach
 2008-09 Record: 26-47-9 (61 points)
 2008-09 Finish: 5th, Atlantic Division
 2008-09 Playoffs: DQO

2009-2010 MEETING

March 2, at New York

BROADCAST TEAMS

Television/Radio Play-by-Play: Howie Rose
 Television/Radio Color Analyst: Billy Jaffe

2006-07 RESULTS

| DATE | LOCATION | SCORE | GOALTENDERS | GW/SO | GOAL |
|----------|------------|-------|------------------------------|-------|---------|
| 03-15-09 | AT CHICAGO | 2-4 L | MANNINO (W) / KHABIBULIN (L) | | NIELSEN |

| BLACKHAWKS | | | | | | | NEW YORK ISL | | | | | | |
|------------------|---|---|-----|-----|-----|---|-----------------|---|---|-----|-----|-----|---|
| GP | G | A | PTS | +/- | PIM | | GP | G | A | PTS | +/- | PIM | |
| PATRICK KANE | 1 | 1 | 0 | 1 | -1 | 2 | MARK STREIT | 1 | 2 | 1 | 3 | -1 | 2 |
| KRIS VERSTEEG | 1 | 1 | 0 | 1 | 1 | 2 | RICHARD PARK | 1 | 1 | 1 | 2 | 0 | 2 |
| TROY BROUWER | 1 | 0 | 1 | 1 | -1 | 0 | BLAKE COMEAU | 1 | 0 | 2 | 2 | 0 | 0 |
| CAM BARKER | 1 | 0 | 1 | 1 | 0 | 2 | KYLE OKPOSO | 1 | 0 | 2 | 2 | 0 | 0 |
| MARTIN HAVLAT | 1 | 0 | 1 | 1 | 1 | 0 | FRANS NIELSEN | 1 | 1 | 0 | 1 | 0 | 0 |
| DUSTIN BYFUGLIEN | 1 | 0 | 1 | 1 | 1 | 2 | BRUNO GERVAIS | 1 | 0 | 1 | 1 | -1 | 2 |
| DUNCAN KEITH | 1 | 0 | 0 | 0 | 0 | 0 | RADEK MARTINEK | 1 | 0 | 1 | 1 | 1 | 0 |
| BRENT SEABROOK | 1 | 0 | 0 | 0 | 0 | 0 | BRENDAN WITT | 1 | 0 | 0 | 0 | 1 | 2 |
| JONATHAN TOEWS | 1 | 0 | 0 | 0 | -1 | 0 | JOSH BAILEY | 1 | 0 | 0 | 0 | 0 | 0 |
| BRIAN CAMPBELL | 1 | 0 | 0 | 0 | 0 | 0 | ANDY HILBERT | 1 | 0 | 0 | 0 | 0 | 0 |
| DAVE BOLLAND | 1 | 0 | 0 | 0 | 0 | 0 | MIKE IGGULDEN | 1 | 0 | 0 | 0 | 0 | 0 |
| MATT WALKER | 1 | 0 | 0 | 0 | 0 | 2 | DEAN MCAMMOND | 1 | 0 | 0 | 0 | 1 | 0 |
| COLIN FRASER | 1 | 0 | 0 | 0 | 0 | 0 | NATE THOMPSON | 1 | 0 | 0 | 0 | 0 | 0 |
| ANDREW LADD | 1 | 0 | 0 | 0 | 0 | 0 | JEFF TAMBELLINI | 1 | 0 | 0 | 0 | 0 | 2 |
| N. HJALMARSSON | 1 | 0 | 0 | 0 | 0 | 0 | TIM JACKMAN | 1 | 0 | 0 | 0 | 0 | 0 |
| P. PELLETIER | 1 | 0 | 0 | 0 | 0 | 0 | JACK HILLEN | 1 | 0 | 0 | 0 | 0 | 0 |
| BEN EAGER | 1 | 0 | 0 | 0 | 0 | 2 | THOMAS POCK | 1 | 0 | 0 | 0 | -1 | 0 |
| ADAM BURISH | 1 | 0 | 0 | 0 | 0 | 0 | JOEL RECHLIZ | 1 | 0 | 0 | 0 | 0 | 2 |

| GOALTENDER | GP | MIN | GA | SA | SV | AVG | W-L-OTL |
|---------------|----|-----|----|----|----|------|---------|
| N. KHABIBULIN | 1 | 55 | 4 | 19 | 15 | 4.34 | 0-1-0 |

| GOALTENDER | GP | MIN | GA | SA | SV | AVG | W-L-OTL |
|------------|----|-----|----|----|----|------|---------|
| P. MANNINO | 1 | 60 | 2 | 42 | 40 | 2.00 | 1-0-0 |

OPPONENTS



NEW YORK ISLANDERS

ALL-TIME VERSUS NEW YORK ISLANDERS

| LIFETIME | GP | W | L | T | OTL | GF | GA | PTS |
|----------|----|----|----|----|-----|-----|-----|-----|
| AT HOME | 50 | 26 | 18 | 5 | 1 | 165 | 168 | 58 |
| ON ROAD | 48 | 14 | 19 | 15 | 0 | 143 | 168 | 43 |
| TOTALS | 98 | 40 | 37 | 20 | 1 | 308 | 336 | 101 |

THE LAST TIME THE BLACKHAWKS...

| | |
|--------------------|-------------------------------------|
| LAST WIN: | December 10, 2002 (3-2 at New York) |
| LAST HOME WIN: | December 7, 2001 (4-3) |
| LAST ROAD WIN: | December 10, 2002 (3-2) |
| LAST LOSS: | March 15, 2009 (2-4) |
| LAST HOME LOSS: | March 15, 2009 (2-4) |
| LAST ROAD LOSS: | October 31, 2006 (2-5) |
| LAST TIE: | April 1, 2000 (2-2 at New York) |
| LAST SHUTOUT WIN: | Nov. 12, 1999 (5-0 at Chicago) |
| LAST SHUTOUT LOSS: | Nov. 30, 1989 (0-2 at Chicago) |

RECORD BY DECADE

| Decade | Record | PCT. |
|--------|----------|------|
| 1970's | 13-15-11 | .333 |
| 1980's | 10-16-4 | .333 |
| 1990's | 13-2-5 | .650 |
| 2000's | 3-4-0 | .429 |

SEASON-BY-SEASON RECORD (SINCE 1975)

| | GP | W | L | T | OTL |
|---------|----|---|---|---|-----|
| 1975-76 | 5 | 1 | 3 | 1 | - |
| 1976-77 | 5 | 1 | 3 | 1 | - |
| 1977-78 | 5 | 1 | 2 | 2 | - |
| 1978-79 | 5 | 2 | 3 | 0 | - |
| 1979-80 | 4 | 1 | 2 | 1 | - |
| 1980-81 | 4 | 0 | 4 | 0 | - |
| 1981-82 | 3 | 0 | 3 | 0 | - |
| 1982-83 | 3 | 1 | 1 | 1 | - |
| 1983-84 | 3 | 0 | 3 | 0 | - |
| 1984-85 | 3 | 0 | 3 | 0 | - |
| 1985-86 | 3 | 2 | 0 | 1 | - |
| 1986-87 | 3 | 2 | 1 | 0 | - |
| 1987-88 | 3 | 1 | 0 | 2 | - |
| 1988-89 | 3 | 3 | 0 | 0 | - |
| 1989-90 | 3 | 2 | 1 | 0 | - |
| 1990-91 | 3 | 2 | 1 | 0 | - |
| 1991-92 | 3 | 2 | 0 | 1 | - |

| | GP | W | L | T | OTL |
|---------------|-----------|-----------|-----------|-----------|----------|
| 1992-93 | 2 | 2 | 0 | 0 | - |
| 1993-94 | 2 | 1 | 0 | 1 | - |
| 1994-95 | - | - | - | - | - |
| 1995-96 | 2 | 1 | 0 | 1 | - |
| 1996-97 | 2 | 1 | 1 | 0 | - |
| 1997-98 | 2 | 2 | 0 | 0 | - |
| 1998-99 | 2 | 1 | 0 | 1 | - |
| 1999-00 | 2 | 1 | 0 | 1 | 0 |
| 2000-01 | 1 | 1 | 0 | 0 | 0 |
| 2001-02 | 1 | 1 | 0 | 0 | 0 |
| 2002-03 | 2 | 1 | 1 | 0 | 0 |
| 2003-04 | 1 | 0 | 1 | 0 | 0 |
| 2004-05 | - | - | - | - | - |
| 2005-06 | 1 | 0 | 0 | 0 | 1 |
| 2006-07 | 1 | 0 | 1 | 0 | 0 |
| 2007-08 | - | - | - | - | - |
| 2008-09 | 1 | 0 | 1 | 0 | 0 |
| TOTALS | 98 | 40 | 37 | 20 | 1 |

OPPONENTS




2008-09 SEASON HIGHLIGHT

Patrick Kane potted a power play goal in the third period of the Blackhawks' game against the New York Islanders March 15.

NEW YORK RANGERS



JOHN TORTORELLA



CHRIS DRURY



BROADCAST TEAMS

Television Play-by-Play: Sam Rosen
 Television Color Analyst: Joe Micheletti
 Radio Play-by-Play: Kenny Albert
 Radio Color Analyst: Dave Maloney

CLUB INFORMATION

Founded: 1926-27
 Home Arena: Madison Square Garden (18,200)
 Address: Two Pennsylvania Plaza, New York, NY, 10121
 Phone: 212-465-6486
 Fax: 212-465-6494
 Web Site: newyorkrangers.com
 Stanley Cups: 4 (most recent, 1994)
 President and General Manager: Glen Sather
 Head Coach: John Tortorella
 Assistant Coaches: Benoit Allaire, Mike Sullivan
 Director of Public Relations: Brendan McIntyre
 Public Relations Coordinator: Dino Tinelli
 2008-09 Record: 43-30-9 (95 points)
 2008-09 Finish: 4th, Atlantic Division
 2008-09 Playoffs: E. Conf. Quarterfinals (def. by Washington, 4-3)

2009-2010 MEETING

December 9.....at Chicago

2008-09 RESULTS

| DATE | LOCATION | SCORE | GOALTENDERS | GW/SO GOAL |
|----------|-------------|------------|--------------------------------|------------|
| 10-10-08 | AT NEW YORK | 2-4 L | LUNDQVIST (W) / HUET (L) | DUBINSKY |
| 01-16-09 | AT CHICAGO | 2-3 L (OT) | LUNDQVIST (W) / KHABIBULIN (L) | DRURY |

| BLACKHAWKS | GP | G | A | PTS | +/- | PIM | NEW YORK | GP | G | A | PTS | +/- | PIM |
|------------------|----|---|---|-----|-----|-----|------------------|----|---|---|-----|-----|-----|
| JONATHAN TOEWS | 2 | 1 | 1 | 2 | -2 | 0 | B. DUBINSKY | 2 | 2 | 2 | 4 | 2 | 0 |
| BRIAN CAMPBELL | 2 | 0 | 2 | 2 | 1 | 2 | CHRIS DRURY | 2 | 2 | 1 | 3 | 0 | 0 |
| BRENT SEABROOK | 2 | 1 | 0 | 1 | -1 | 2 | NIKOLAI ZHERDEV | 2 | 1 | 2 | 3 | 2 | 0 |
| PATRICK KANE | 2 | 1 | 0 | 1 | 1 | 0 | WADE REDDEN | 2 | 1 | 1 | 2 | -1 | 4 |
| DUNCAN KEITH | 1 | 1 | 0 | 1 | -2 | 0 | AARON VOROS | 1 | 1 | 1 | 2 | 2 | 0 |
| PATRICK SHARP | 2 | 0 | 1 | 1 | 0 | 0 | MICHAL ROZSIVAL | 2 | 0 | 2 | 2 | -1 | 8 |
| KRIS VERSTEEG | 2 | 0 | 1 | 1 | 0 | 0 | SCOTT GOMEZ | 2 | 0 | 1 | 1 | -1 | 2 |
| DUSTIN BYFUGLIEN | 2 | 0 | 1 | 1 | 0 | 0 | MARKUS NASLUND | 2 | 0 | 1 | 1 | 1 | 0 |
| CAM BARKER | 1 | 0 | 1 | 1 | 0 | 17 | LAURI KORPIKOSKI | 2 | 0 | 1 | 1 | 0 | 2 |
| MARTIN HAVLAT | 2 | 0 | 0 | 0 | -1 | 0 | PAUL MARA | 2 | 0 | 0 | 0 | 1 | 7 |
| DAVE BOLLAND | 2 | 0 | 0 | 0 | 0 | 0 | DMITRI KALININ | 2 | 0 | 0 | 0 | 2 | 0 |
| ANDREW LADD | 2 | 0 | 0 | 0 | -2 | 6 | MARC STAAL | 2 | 0 | 0 | 0 | 2 | 14 |
| COLIN FRASER | 2 | 0 | 0 | 0 | 0 | 7 | RYAN CALLAHAN | 2 | 0 | 0 | 0 | 0 | 9 |
| CRAIG ADAMS | 2 | 0 | 0 | 0 | 0 | 0 | DAN GIRARDI | 2 | 0 | 0 | 0 | 1 | 5 |
| ADAM BURISH | 2 | 0 | 0 | 0 | 0 | 0 | NIGEL DAWES | 2 | 0 | 0 | 0 | -1 | 0 |
| J. WISNIEWSKI | 1 | 0 | 0 | 0 | 0 | 0 | F. SJOSTROM | 2 | 0 | 0 | 0 | 0 | 0 |
| BRENT SOPEL | 1 | 0 | 0 | 0 | -1 | 0 | BLAIR BETTS | 2 | 0 | 0 | 0 | 1 | 2 |
| MATT WALKER | 1 | 0 | 0 | 0 | 0 | 0 | COLTON ORR | 2 | 0 | 0 | 0 | 0 | 0 |
| AARON JOHNSON | 1 | 0 | 0 | 0 | 0 | 2 | PETR PRUCHA | 1 | 0 | 0 | 0 | 0 | 0 |
| JACK SKILLE | 1 | 0 | 0 | 0 | -2 | 5 | | | | | | | |
| BEN EAGER | 1 | 0 | 0 | 0 | 0 | 0 | | | | | | | |
| JORDAN HENDRY | 1 | 0 | 0 | 0 | -1 | 0 | | | | | | | |
| N. HJALMARSSON | 1 | 0 | 0 | 0 | 0 | 0 | | | | | | | |

| GOALTENDER | GP | MIN | GA | SA | SV | AVG | W-L-OTL |
|----------------|----|-----|----|----|----|------|---------|
| N. KHABIBULIN | 1 | 62 | 3 | 22 | 19 | 2.89 | 0-0-1 |
| CRISTOBAL HUET | 1 | 60 | 4 | 29 | 25 | 4.03 | 0-1-0 |

| GOALTENDER | GP | MIN | GA | SO | EN | AVG | W-L-OTL |
|--------------|----|-----|----|----|----|------|---------|
| H. LUNDQVIST | 2 | 122 | 4 | 66 | 62 | 1.96 | 2-0-0 |

OPPONENTS

GATE NEW YORK RANGERS

ALL-TIME VERSUS NEW YORK RANGERS

| LIFETIME | GP | W | L | T | OTL | GF | GA | PTS |
|----------|-----|-----|-----|----|-----|------|------|-----|
| AT HOME | 288 | 130 | 114 | 43 | 1 | 874 | 796 | 303 |
| ON ROAD | 287 | 112 | 120 | 55 | 0 | 810 | 847 | 279 |
| TOTALS | 575 | 242 | 234 | 98 | 1 | 1684 | 1643 | 582 |

THE LAST TIME THE BLACKHAWKS...

| | |
|--------------------|---------------------------------------|
| LAST WIN: | December 7, 2005 (2-1, OT at Chicago) |
| LAST HOME WIN: | December 7, 2005 (2-1, OT) |
| LAST ROAD WIN: | December 11, 2002 (4-3) |
| LAST LOSS: | January 16, 2009 (2-3, OT) |
| LAST HOME LOSS: | January 16, 2009 (2-3, OT) |
| LAST ROAD LOSS: | October 10, 2008 (2-4) |
| LAST TIE: | November 16, 2003 (2-2 at Chicago) |
| LAST SHUTOUT WIN: | Oct. 22, 1997 (1-0 at New York) |
| LAST SHUTOUT LOSS: | Jan. 25, 1969 (0-3 at New York) |

RECORD BY DECADE

| Decade | Record | PCT. |
|--------|----------|------|
| 1920's | 5-15-4 | .208 |
| 1930's | 31-29-12 | .431 |
| 1940's | 45-45-16 | .425 |
| 1950's | 51-63-26 | .364 |
| 1960's | 69-35-20 | .556 |
| 1970's | 15-23-12 | .300 |
| 1980's | 12-13-6 | .387 |
| 1990's | 10-7-1 | .555 |
| 2000's | 3-4-2 | .444 |

SEASON-BY-SEASON RECORD (SINCE 1975)

| | GP | W | L | T | OTL |
|---------|----|---|---|---|-----|
| 1975-76 | 5 | 0 | 2 | 3 | - |
| 1976-77 | 5 | 2 | 2 | 1 | - |
| 1977-78 | 5 | 1 | 3 | 1 | - |
| 1978-79 | 4 | 0 | 4 | 0 | - |
| 1979-80 | 4 | 2 | 1 | 1 | - |
| 1980-81 | 4 | 1 | 2 | 1 | - |
| 1981-82 | 3 | 0 | 3 | 0 | - |
| 1982-83 | 3 | 3 | 0 | 0 | - |
| 1983-84 | 3 | 1 | 2 | 0 | - |
| 1984-85 | 3 | 3 | 0 | 0 | - |
| 1985-86 | 3 | 3 | 0 | 0 | - |
| 1986-87 | 3 | 1 | 1 | 1 | - |
| 1987-88 | 3 | 0 | 2 | 1 | - |
| 1988-89 | 3 | 0 | 2 | 1 | - |
| 1989-90 | 3 | 0 | 1 | 2 | - |
| 1990-91 | 3 | 3 | 0 | 0 | - |
| 1991-92 | 3 | 0 | 3 | 0 | - |

| | GP | W | L | T | OTL |
|---------------|------------|------------|------------|-----------|----------|
| 1992-93 | 2 | 1 | 1 | 0 | - |
| 1993-94 | 2 | 1 | 1 | 0 | - |
| 1994-95 | - | - | - | - | - |
| 1995-96 | 2 | 1 | 0 | 1 | - |
| 1996-97 | 2 | 2 | 0 | 0 | - |
| 1997-98 | 2 | 1 | 1 | 0 | - |
| 1998-99 | 2 | 2 | 0 | 0 | - |
| 1999-00 | 1 | 0 | 1 | 0 | 0 |
| 2000-01 | 2 | 0 | 2 | 0 | 0 |
| 2001-02 | 1 | 1 | 0 | 0 | 0 |
| 2002-03 | 1 | 1 | 0 | 0 | 0 |
| 2003-04 | 1 | 0 | 0 | 1 | 0 |
| 2004-05 | - | - | - | - | - |
| 2005-06 | 1 | 1 | 0 | 0 | 0 |
| 2006-07 | 1 | 0 | 1 | 0 | 0 |
| 2007-08 | - | - | - | - | - |
| 2008-09 | 2 | 0 | 1 | 0 | 1 |
| TOTALS | 575 | 242 | 234 | 98 | 1 |

OPPONENTS




2008-09 SEASON HIGHLIGHT

Jonathan Toews recorded a goal and an assist against the New York Rangers Jan. 16 at the United Center.

OTTAWA SENATORS



CORY CLOUSTON



DANIEL ALFREDSSON



BROADCAST TEAMS

Television Play-by-Play: Dean Brown
 Television Color Analyst: Gary Galley
 Radio Play-by-Play: Dean Brown, Nicolas St. Pierre (French)
 Radio Color Analyst: Gord Wilson, Alain Sanscartier (French)

2008-09 RESULTS

| DATE | LOCATION | SCORE | GOALTENDERS | GW/SO GOAL |
|----------|------------|-------|-----------------------|------------|
| 12-10-08 | AT CHICAGO | 2-0 W | HUET (W) / GERBER (L) | KANE |

| BLACKHAWKS | GP | G | A | PTS | +/- | PIM | OTTAWA | GP | G | A | PTS | +/- | PIM |
|------------------|----|---|---|-----|-----|-----|----------------|----|---|---|-----|-----|-----|
| PATRICK KANE | 1 | 1 | 0 | 1 | 1 | 8 | D. ALFREDSSON | 1 | 0 | 0 | 0 | -1 | 0 |
| TROY BROUWER | 1 | 1 | 0 | 1 | 1 | 5 | CHRIS PHILLIPS | 1 | 0 | 0 | 0 | -1 | 0 |
| PATRICK SHARP | 1 | 0 | 1 | 1 | 0 | 0 | FILIP KUBA | 1 | 0 | 0 | 0 | 0 | 0 |
| BRENT SEABROOK | 1 | 0 | 0 | 0 | 0 | 0 | MIKE FISHER | 1 | 0 | 0 | 0 | 0 | 2 |
| DUNCAN KEITH | 1 | 0 | 0 | 0 | 0 | 2 | JASON SPEZZA | 1 | 0 | 0 | 0 | -1 | 0 |
| BRIAN CAMPBELL | 1 | 0 | 0 | 0 | 1 | 0 | A. VOLCHENKOV | 1 | 0 | 0 | 0 | -1 | 2 |
| JONATHAN TOEWS | 1 | 0 | 0 | 0 | 1 | 0 | DANY HEATLEY | 1 | 0 | 0 | 0 | -1 | 0 |
| CAM BARKER | 1 | 0 | 0 | 0 | 0 | 0 | A. VERMETTE | 1 | 0 | 0 | 0 | 0 | 0 |
| ANDREW LADD | 1 | 0 | 0 | 0 | 0 | 0 | CHRIS KELLY | 1 | 0 | 0 | 0 | 0 | 0 |
| DAVE BOLLAND | 1 | 0 | 0 | 0 | 0 | 0 | JASON SMITH | 1 | 0 | 0 | 0 | 0 | 2 |
| MATT WALKER | 1 | 0 | 0 | 0 | 1 | 2 | A. PICARD | 1 | 0 | 0 | 0 | 0 | 2 |
| MARTIN HAVLAT | 1 | 0 | 0 | 0 | 0 | 0 | BRENDAN BELL | 1 | 0 | 0 | 0 | 0 | 0 |
| COLIN FRASER | 1 | 0 | 0 | 0 | 0 | 0 | JARKKO RUUTU | 1 | 0 | 0 | 0 | -1 | 2 |
| BRENT SOPEL | 1 | 0 | 0 | 0 | 0 | 0 | NICK FOLIGNO | 1 | 0 | 0 | 0 | 0 | 0 |
| DUSTIN BYFUGLIEN | 1 | 0 | 0 | 0 | 0 | 0 | CHRIS NEIL | 1 | 0 | 0 | 0 | 0 | 7 |
| BEN EAGER | 1 | 0 | 0 | 0 | 0 | 0 | J. WINCHESTER | 1 | 0 | 0 | 0 | 0 | 0 |
| P. PELLETIER | 1 | 0 | 0 | 0 | 0 | 0 | SHEAN DONOVAN | 1 | 0 | 0 | 0 | 0 | 0 |
| CRAIG ADAMS | 1 | 0 | 0 | 0 | 0 | 0 | CODY BASS | 1 | 0 | 0 | 0 | 0 | 0 |

| GOALTENDER | GP | MIN | GA | SA | SV | AVG | W-L-OTL |
|----------------|----|-----|----|----|----|------|---------|
| CRISTOBAL HUET | 1 | 60 | 0 | 23 | 23 | 0.00 | 1-0-0 |

| GOALTENDER | GP | MIN | GA | SA | SV | AVG | W-L-OTL |
|---------------|----|-----|----|----|----|------|---------|
| MARTIN GERBER | 1 | 59 | 1 | 29 | 28 | 1.02 | 0-1-0 |

CLUB INFORMATION

Founded: 1992-93
 Home Arena: Scotiabank Place (19,153)
 Address: 1000 Palladium Drive, Kanata, Ont. K2V 1A5
 Phone: 613-599-0250
 Fax: 613-599-5562
 Web Site: ottawasenators.com
 Stanley Cups: none
 General Manager: Bryan Murray
 Head Coach: Cory Clouston
 Assistant Coaches: Greg Carvel, Brad Lauer
 Vice President, Communications: Phil Legault
 Director, Communications: Brian Morris
 Coordinator, Communications: Chris Moore
 2008-09 Record: 36-35-11 (83 points)
 2008-09 Finish: 4th, Northeast Division
 2008-09 Playoffs: DNO

2009-2010 MEETING(S):

January 19 at Ottawa

OPPONENTS

GATE OTTAWA SENATORS

ALL-TIME VERSUS OTTAWA

| LIFETIME | GP | W | L | T | OTL | GF | GA | PTS |
|----------|----|----|---|---|-----|----|----|-----|
| AT HOME | 10 | 6 | 2 | 2 | 0 | 24 | 21 | 14 |
| ON ROAD | 11 | 7 | 4 | 0 | 0 | 34 | 34 | 14 |
| TOTALS | 21 | 13 | 6 | 2 | 0 | 58 | 55 | 28 |

THE LAST TIME THE BLACKHAWKS...

| | |
|--------------------|------------------------------------|
| LAST WIN: | December 10, 2008 (2-0 in Chicago) |
| LAST HOME WIN: | December 10, 2008 (2-0) |
| LAST ROAD WIN: | December 22, 2007 (4-3, OT) |
| LAST LOSS: | December 18, 2003 (1-6 at Ottawa) |
| LAST HOME LOSS: | March 28, 2001 (2-5) |
| LAST ROAD LOSS: | December 18, 2003 (1-6) |
| LAST TIE: | November 15, 1998 (2-2 in Chicago) |
| LAST SHUTOUT WIN: | Dec. 10, 2008 (2-0 in Chicago) |
| LAST SHUTOUT LOSS: | None |

RECORD BY DECADE

| Decade | Record | PCT. |
|--------|--------|------|
| 1990's | 7-4-2 | .538 |
| 2000's | 6-2-0 | .750 |

SEASON-BY-SEASON RECORD

| | GP | W | L | T | OTL |
|---------------|----------------------|-----------|----------|----------|----------|
| 1992-93 | 2 | 2 | 0 | 0 | - |
| 1993-94 | 2 | 1 | 0 | 1 | - |
| 1994-95 | - DID NOT PLAY - | | | | |
| 1995-96 | 2 | 1 | 1 | 0 | - |
| 1996-97 | 2 | 1 | 1 | 0 | - |
| 1997-98 | 2 | 2 | 0 | 0 | - |
| 1998-99 | 2 | 0 | 1 | 1 | - |
| 1999-00 | 1 | 0 | 1 | 0 | 0 |
| 2000-01 | 2 | 1 | 1 | 0 | 0 |
| 2001-02 | 1 | 1 | 0 | 0 | 0 |
| 2002-03 | 1 | 1 | 0 | 0 | 0 |
| 2003-04 | 1 | 0 | 1 | 0 | 0 |
| 2004-05 | - SEASON CANCELLED - | | | | |
| 2005-06 | - DID NOT PLAY - | | | | |
| 2006-07 | 1 | 1 | 0 | 0 | 0 |
| 2007-08 | 1 | 1 | 0 | 0 | 0 |
| 2008-09 | 1 | 1 | 0 | 0 | 0 |
| TOTALS | 21 | 13 | 6 | 2 | 0 |


2008-09 SEASON HIGHLIGHT

Cristobal Huet earned his first-career Blackhawks shutout in a 2-0 decision over Ottawa on Dec. 10 at the United Center.

PHILADELPHIA FLYERS



JOHN STEVENS



MIKE RICHARDS



CLUB INFORMATION

Founded: 1967-68
 Home Arena: Wachovia Center (19,537)
 Address: 3601 South Broad Street, Philadelphia, PA 19148
 Phone: 215-465-4500
 Fax: 215-389-9403
 Web Site: philadelphiaflyers.com
 Stanley Cups: 2 (most recent, 1974-75)
 General Manager: Paul Holmgren
 Head Coach: John Stevens
 Assistant Coaches: Craig Berube, Jack McIlhargey, Joe Mullen
 Goaltending Coach: Reggie Lemelin
 Senior Director of Communications: Zack Hill
 Manager, Communications and New Media: Kevin Kurz
 Media Services and Publications Coordinator: Joe Siville
 Assistant, Public Relations: Brian Smith
 2008-09 Record: 44-27-11 (99 points)
 2008-09 Finish: 3rd, Atlantic Division
 2008-09 Playoffs: ... E. Conf. Quarterfinals (def. by Pittsburgh, 4-2)

BROADCAST TEAMS

Television Play-by-Play: Jim Jackson
 Television Color Analyst: Keith Jones
 Radio Play-by-Play: Tim Saunders
 Radio Color Analyst: Chris Therian

2009-2010 MEETING

March 12..... at Philadelphia

2008-09 RESULTS

| DATE | LOCATION | SCORE | GOALTENDERS | GW/SO GOAL |
|----------|------------|-------|----------------------------|------------|
| 12-26-08 | AT CHICAGO | 5-1 W | KHABIBULIN (W) / BIRON (L) | SHARP |

| BLACKHAWKS | GP | G | A | PTS | +/- | PIM | PHILADELPHIA | GP | G | A | PTS | +/- | PIM |
|------------------|----|---|---|-----|-----|-----|----------------|----|---|---|-----|-----|-----|
| BRIAN CAMPBELL | 1 | 1 | 1 | 2 | 2 | 0 | MIKE RICHARDS | 1 | 1 | 0 | 1 | 1 | 7 |
| DAVE BOLLAND | 1 | 1 | 1 | 2 | 1 | 0 | JEFF CARTER | 1 | 0 | 1 | 1 | 0 | 0 |
| PATRICK KANE | 1 | 0 | 2 | 2 | 2 | 0 | ARRON ASHAM | 1 | 0 | 1 | 1 | -1 | 2 |
| MARTIN HAVLAT | 1 | 0 | 2 | 2 | 1 | 0 | B. COBURN | 1 | 0 | 0 | 0 | 0 | 2 |
| PATRICK SHARP | 1 | 1 | 0 | 1 | 1 | 0 | OSSI VAANANEN | 1 | 0 | 0 | 0 | -1 | 0 |
| KRIS VERSTEEG | 1 | 1 | 0 | 1 | 0 | 0 | RANDY JONES | 1 | 0 | 0 | 0 | -1 | 2 |
| ANDREW LADD | 1 | 1 | 0 | 1 | 0 | 2 | KIMMO TIMONEN | 1 | 0 | 0 | 0 | 0 | 0 |
| J. WISNIEWSKI | 1 | 0 | 1 | 1 | -1 | 0 | MIKE KNUBLE | 1 | 0 | 0 | 0 | 0 | 2 |
| DUSTIN BYFUGLIEN | 1 | 0 | 1 | 1 | 0 | 0 | LUCA SBISA | 1 | 0 | 0 | 0 | -2 | 0 |
| TROY BROUWER | 1 | 0 | 1 | 1 | 1 | 5 | G. METROPOLIT | 1 | 0 | 0 | 0 | -1 | 0 |
| DUNCAN KEITH | 1 | 0 | 0 | 0 | 1 | 0 | SCOTT HARTNELL | 1 | 0 | 0 | 0 | -1 | 0 |
| BRENT SEABROOK | 1 | 0 | 0 | 0 | 1 | 0 | SIMON GAGNE | 1 | 0 | 0 | 0 | 0 | 2 |
| JONATHAN TOEWS | 1 | 0 | 0 | 0 | 0 | 2 | MATT CARLE | 1 | 0 | 0 | 0 | 0 | 0 |
| MATT WALKER | 1 | 0 | 0 | 0 | -1 | 0 | JOFFREY LUPUL | 1 | 0 | 0 | 0 | -1 | 2 |
| AARON JOHNSON | 1 | 0 | 0 | 0 | 2 | 0 | CLAUDE GIROUX | 1 | 0 | 0 | 0 | -2 | 0 |
| COLIN FRASER | 1 | 0 | 0 | 0 | 0 | 0 | DARROLL POWE | 1 | 0 | 0 | 0 | -1 | 2 |
| BEN EAGER | 1 | 0 | 0 | 0 | 0 | 0 | JOSH GRATTON | 1 | 0 | 0 | 0 | 0 | 5 |
| CRAIG ADAMS | 1 | 0 | 0 | 0 | 0 | 5 | RILEY COTE | 1 | 0 | 0 | 0 | 0 | 0 |

| GOALTENDER | GP | MIN | GA | SA | SV | AVG | W-L-OTL |
|---------------|----|-----|----|----|----|------|---------|
| N. KHABIBULIN | 1 | 59 | 1 | 18 | 17 | 1.01 | 1-0-0 |

| GOALTENDER | GP | MIN | GA | SA | SV | AVG | W-L-OTL |
|--------------|----|-----|----|----|----|------|---------|
| MARTIN BIRON | 1 | 60 | 5 | 38 | 33 | 5.00 | 0-1-0 |



PHILADELPHIA FLYERS

ALL-TIME VERSUS PHILADELPHIA

| LIFETIME | GP | W | L | T | OTL | GF | GA | PTS |
|----------|-----|----|----|----|-----|-----|-----|-----|
| AT HOME | 62 | 27 | 16 | 19 | 0 | 212 | 176 | 73 |
| ON ROAD | 63 | 16 | 36 | 11 | 0 | 162 | 207 | 43 |
| TOTALS | 125 | 43 | 52 | 30 | 0 | 374 | 303 | 116 |

THE LAST TIME THE BLACKHAWKS...

| | |
|--------------------|--|
| LAST WIN: | December 26, 2008 (5-1 at Chicago) |
| LAST HOME WIN: | December 26, 2008 (5-1) |
| LAST ROAD WIN: | November 9, 1996 (4-1) |
| LAST LOSS: | October 30, 2006 (0-3 at Philadelphia) |
| LAST HOME LOSS: | January 11, 2006 (2-5) |
| LAST ROAD LOSS: | October 30, 2006 (0-3) |
| LAST TIE: | December 22, 1996 (2-2 at Chicago) |
| LAST SHUTOUT WIN: | January 18, 1976 (2-0 at Chicago) |
| LAST SHUTOUT LOSS: | Oct. 30, 2006 (0-3 at PHI) |

RECORD BY DECADE

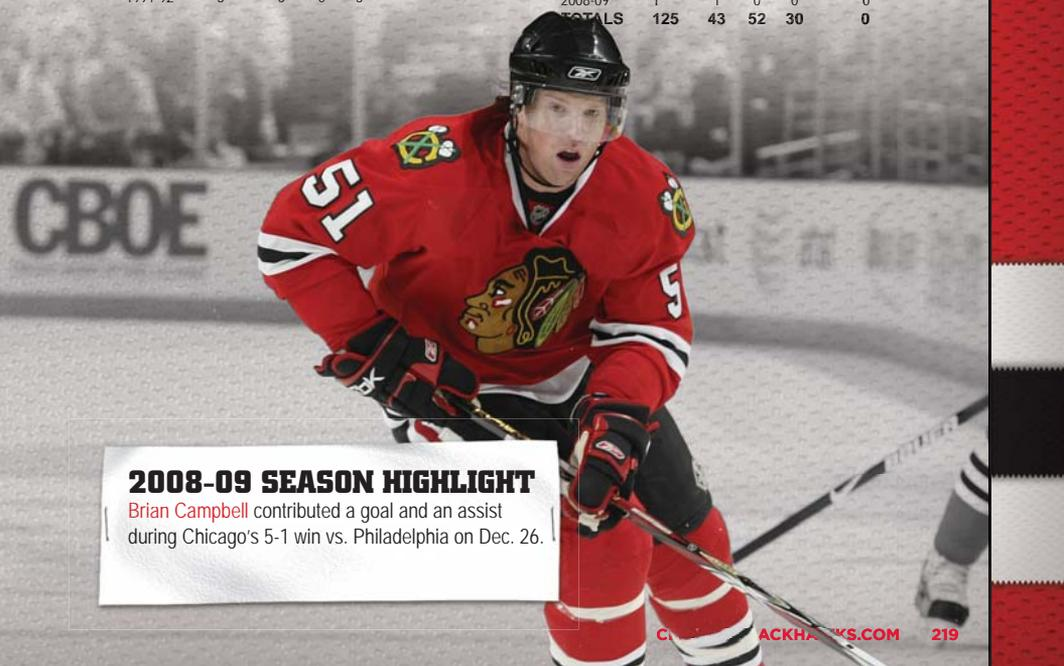
| Decade | Record | PCT. |
|--------|----------|------|
| 1960's | 10-1-5 | .625 |
| 1970's | 16-21-11 | .333 |
| 1980's | 10-13-8 | .323 |
| 1990's | 3-10-6 | .158 |
| 2000's | 2-7-0 | .167 |

SEASON-BY-SEASON RECORD (SINCE 1975)

| | GP | W | L | T | OTL |
|---------|----|---|---|---|-----|
| 1975-76 | 5 | 1 | 2 | 2 | - |
| 1976-77 | 5 | 0 | 3 | 2 | - |
| 1977-78 | 5 | 2 | 2 | 1 | - |
| 1978-79 | 4 | 3 | 1 | 0 | - |
| 1979-80 | 4 | 0 | 2 | 2 | - |
| 1980-81 | 4 | 1 | 1 | 2 | - |
| 1981-82 | 3 | 1 | 1 | 1 | - |
| 1982-83 | 3 | 1 | 1 | 1 | - |
| 1983-84 | 3 | 0 | 1 | 2 | - |
| 1984-85 | 3 | 1 | 2 | 0 | - |
| 1985-86 | 3 | 0 | 2 | 1 | - |
| 1986-87 | 3 | 0 | 2 | 1 | - |
| 1987-88 | 3 | 3 | 0 | 0 | - |
| 1988-89 | 3 | 0 | 3 | 0 | - |
| 1989-90 | 3 | 3 | 0 | 0 | - |
| 1990-91 | 3 | 1 | 2 | 0 | - |
| 1991-92 | 3 | 0 | 0 | 3 | - |

| | GP | W | L | T | OTL |
|---------|----------------------|----|----|----|-----|
| 1992-93 | 2 | 0 | 1 | 1 | - |
| 1993-94 | 2 | 0 | 1 | 1 | - |
| 1994-95 | - DID NOT PLAY - | | | | |
| 1995-96 | 2 | 1 | 1 | 0 | - |
| 1996-97 | 2 | 1 | 0 | 1 | - |
| 1997-98 | 2 | 0 | 2 | 0 | - |
| 1998-99 | 2 | 0 | 2 | 0 | - |
| 1999-00 | 1 | 0 | 1 | 0 | 0 |
| 2000-01 | 1 | 0 | 1 | 0 | 0 |
| 2001-02 | 2 | 1 | 1 | 0 | 0 |
| 2002-03 | 2 | 0 | 2 | 0 | 0 |
| 2003-04 | 1 | 0 | 1 | 0 | 0 |
| 2004-05 | - SEASON CANCELLED - | | | | |
| 2005-06 | 1 | 0 | 1 | 0 | 0 |
| 2006-07 | 1 | 0 | 1 | 0 | 0 |
| 2007-08 | - DID NOT PLAY - | | | | |
| 2008-09 | 1 | 1 | 0 | 0 | 0 |
| TOTALS | 125 | 43 | 52 | 30 | 0 |

OPPONENTS



2008-09 SEASON HIGHLIGHT

Brian Campbell contributed a goal and an assist during Chicago's 5-1 win vs. Philadelphia on Dec. 26.

PHOENIX COYOTES



WAYNE GRETZKY



SHANE DOAN



BROADCAST TEAMS

Television Play-by-Play: Dave Strader
 Television Color Analyst: Todd Walsh
 Radio Play-by-Play: Bob Heethuis
 Radio Color Analyst: Tyson Nash

2008-09 RESULTS

| DATE | LOCATION | SCORE | GOALTENDERS | GW/SO GOAL |
|----------|------------|------------|--------------------------------|------------|
| 10-15-08 | AT CHICAGO | 4-1 W | KHABIBULIN (W) / BRYZGALOV (L) | SHARP |
| 11-18-08 | AT PHOENIX | 3-2 W (SO) | KHABIBULIN (W) / BRYZGALOV (O) | TOEWS |
| 12-07-08 | AT CHICAGO | 7-1 W | HUET (W) / BRYZGALOV (L) | TOEWS |
| 01-06-09 | AT PHOENIX | 6-0 W | HUET (W) / TELLOVIST (L) | BURISH |

| BLACKHAWKS | GP | G | A | PTS | +/- | PIM | PHOENIX | GP | G | A | PTS | +/- | PIM |
|------------------|----|---|---|-----|-----|-----|-----------------|----|---|---|-----|-----|-----|
| JONATHAN TOEWS | 4 | 3 | 3 | 6 | 6 | 7 | PETER MUELLER | 4 | 1 | 1 | 2 | -6 | 2 |
| MARTIN HAVLAT | 4 | 1 | 4 | 5 | 7 | 0 | KEITH YANDLE | 4 | 0 | 2 | 2 | -6 | 2 |
| DAVE BOLLAND | 4 | 1 | 4 | 5 | 6 | 0 | OLLI JOKINEN | 3 | 0 | 2 | 2 | -4 | 5 |
| DUNCAN KEITH | 4 | 0 | 5 | 5 | 9 | 2 | ZBYNEK MICHALEK | 4 | 1 | 0 | 1 | -8 | 0 |
| PATRICK SHARP | 4 | 3 | 1 | 4 | 5 | 10 | SHANE DOAN | 4 | 1 | 0 | 1 | -4 | 21 |
| KRIS VERSTEEG | 4 | 2 | 2 | 4 | 4 | 27 | ENVER LISIN | 2 | 1 | 0 | 1 | -3 | 2 |
| COLIN FRASER | 4 | 2 | 2 | 4 | 3 | 5 | MIKKEL BOEDKER | 4 | 0 | 1 | 1 | -5 | 0 |
| ANDREW LADD | 4 | 1 | 3 | 4 | 5 | 2 | KYLE TURRIS | 4 | 0 | 1 | 1 | -2 | 9 |
| BEN EAGER | 4 | 3 | 0 | 3 | 2 | 7 | DANIEL CARCILLO | 4 | 0 | 1 | 1 | -5 | 11 |
| ADAM BURISH | 3 | 1 | 2 | 3 | 3 | 16 | KURT SAUER | 4 | 0 | 0 | 0 | -5 | 0 |
| BRIAN CAMPBELL | 4 | 1 | 1 | 2 | 8 | 2 | DEREK MORRIS | 4 | 0 | 0 | 0 | -4 | 4 |
| PATRICK KANE | 3 | 0 | 2 | 2 | 1 | 4 | ED JOVANOVSKI | 4 | 0 | 0 | 0 | -6 | 13 |
| CRAIG ADAMS | 2 | 0 | 2 | 2 | 2 | 5 | MARTIN HANZAL | 4 | 0 | 0 | 0 | -5 | 7 |
| DUSTIN BYFUGLIEN | 4 | 1 | 0 | 1 | 2 | 9 | S. REINPRECHT | 4 | 0 | 0 | 0 | -4 | 0 |
| BRENT SEABROOK | 4 | 0 | 1 | 1 | 5 | 6 | KEVIN PORTER | 4 | 0 | 0 | 0 | -3 | 0 |
| MATT WALKER | 3 | 0 | 1 | 1 | 3 | 8 | TODD FEDORUK | 4 | 0 | 0 | 0 | -3 | 11 |
| AARON JOHNSON | 3 | 0 | 1 | 1 | 2 | 4 | DAVID HALE | 3 | 0 | 0 | 0 | -2 | 5 |
| J. WISNIEWSKI | 1 | 0 | 1 | 1 | 1 | 0 | VIKTOR TIKHONOV | 3 | 0 | 0 | 0 | 0 | 2 |
| TROY BROUWER | 3 | 0 | 0 | 0 | 2 | 5 | DANIEL WINNIK | 2 | 0 | 0 | 0 | 0 | 0 |
| CAM BARKER | 2 | 0 | 0 | 0 | 0 | 0 | J. LINDSTROM | 1 | 0 | 0 | 0 | -3 | 2 |
| BRENT SOPEL | 2 | 0 | 0 | 0 | 3 | 2 | KEN KLEE | 1 | 0 | 0 | 0 | -1 | 0 |
| JORDAN HENDRY | 1 | 0 | 0 | 0 | 0 | 0 | B. MCGRATTAN | 1 | 0 | 0 | 0 | 0 | 10 |
| JACK SKILLE | 1 | 0 | 0 | 0 | 0 | 0 | | | | | | | |

| GOALTENDER | GP | MIN | GA | SA | SV | AVG | W-L-OTL |
|----------------|----|-----|----|----|----|------|---------|
| CRISTOBAL HUET | 2 | 120 | 1 | 43 | 42 | 0.50 | 2-0-0 |
| N. KHABIBULIN | 2 | 125 | 3 | 68 | 65 | 1.44 | 2-0-0 |

CLUB INFORMATION

Founded:1972-73 (WHA), 1979-80 (Winnipeg)
1996-97 (Phoenix)
 Home Arena:Jobing.com Arena (17,125)
 Address:9400 W. Maryland Ave., Glendale, AZ 85303
 Phone:623-772-3200
 Fax:623-872-2000
 Web Site:phoenixcoyotes.com
 Stanley Cups:none
 General Manager:Don Maloney
 Head Coach:Wayne Gretzky
 Associate Coach:Ulf Samuelsson
 Assistant Coaches:Doug Sulliman
 Director of Media Relations:Sergey Kocharov
 Manager of Communications:Rob Crean
 2008-09 Record:36-39-7 (79 points)
 2008-09 Finish:4th, Pacific Division
 2008-09 Playoffs:DNQ

2009-2010 MEETINGS

February 5, March 23at Chicago
 November 5, March 20at Phoenix

OPPONENTS

GATE PHOENIX COYOTES

ALL-TIME VERSUS PHOENIX

| LIFETIME | GP | W | L | T | OTL | GF | GA | PTS |
|----------|-----|----|----|----|-----|-----|-----|-----|
| AT HOME | 56 | 31 | 14 | 10 | 1 | 209 | 141 | 73 |
| ON ROAD | 58 | 23 | 28 | 5 | 2 | 182 | 184 | 53 |
| TOTALS | 114 | 54 | 42 | 15 | 3 | 391 | 325 | 126 |

THE LAST TIME THE BLACKHAWKS...

| | |
|--------------------|----------------------------------|
| LAST WIN: | January 6, 2009 (6-0 at Phoenix) |
| LAST HOME WIN: | December 7, 2008 (7-1) |
| LAST ROAD WIN: | January 6, 2009 (6-0) |
| LAST LOSS: | January 3, 2008 (2-4 at Phoenix) |
| LAST HOME LOSS: | January 7, 2007 (2-4) |
| LAST ROAD LOSS: | January 3, 2008 (2-4) |
| LAST TIE: | March 21, 2004 (2-2 in Chicago) |
| LAST SHUTOUT WIN: | Jan. 6, 2009 (6-0 at Phoenix) |
| LAST SHUTOUT LOSS: | Feb. 6, 1999 (0-3 at Phoenix) |

RECORD BY DECADE

| Decade | Record | PCT. |
|--------|---------|------|
| 1970's | 2-2-0 | .500 |
| 1980's | 20-11-4 | .571 |
| 1990's | 17-21-6 | .386 |
| 2000's | 15-8-5 | .625 |

SEASON-BY-SEASON RECORD

| | GP | W | L | T | OTL |
|---------|----|---|---|---|-----|
| 1979-80 | 4 | 2 | 2 | 0 | - |
| 1980-81 | 4 | 3 | 1 | 0 | - |
| 1981-82 | 7 | 2 | 3 | 2 | - |
| 1982-83 | 3 | 2 | 1 | 0 | - |
| 1983-84 | 3 | 1 | 2 | 0 | - |
| 1984-85 | 3 | 1 | 1 | 1 | - |
| 1985-86 | 3 | 2 | 1 | 0 | - |
| 1986-87 | 3 | 3 | 0 | 0 | - |
| 1987-88 | 3 | 1 | 1 | 1 | - |
| 1988-89 | 3 | 3 | 0 | 0 | - |
| 1989-90 | 3 | 2 | 1 | 0 | - |
| 1990-91 | 3 | 2 | 0 | 1 | - |
| 1991-92 | 3 | 0 | 2 | 1 | - |
| 1992-93 | 3 | 2 | 1 | 0 | - |
| 1993-94 | 6 | 4 | 2 | 0 | - |

| | GP | W | L | T | OTL |
|---------|----------------------|----|----|----|-----|
| 1994-95 | 5 | 2 | 3 | 0 | - |
| 1995-96 | 5 | 2 | 2 | 1 | - |
| 1996-97 | 5 | 1 | 4 | 0 | - |
| 1997-98 | 6 | 1 | 4 | 1 | - |
| 1998-99 | 4 | 1 | 2 | 1 | - |
| 1999-00 | 4 | 2 | 1 | 1 | 0 |
| 2000-01 | 3 | 1 | 1 | 1 | 0 |
| 2001-02 | 4 | 2 | 2 | 0 | 0 |
| 2002-03 | 4 | 2 | 1 | 1 | 0 |
| 2003-04 | 4 | 0 | 0 | 3 | 1 |
| 2004-05 | - SEASON CANCELLED - | | | | |
| 2005-06 | 4 | 2 | 2 | 0 | 0 |
| 2006-07 | 4 | 1 | 1 | 0 | 2 |
| 2007-08 | 4 | 3 | 1 | 0 | 0 |
| 2008-09 | 4 | 4 | 0 | 0 | 0 |
| TOTALS | 114 | 54 | 42 | 15 | 3 |

OPPONENTS

2008-09 SEASON HIGHLIGHT


Colin Fraser scored his first-career NHL goal Oct. 15 against the Phoenix Coyotes.



PITTSBURGH PENGUINS



DAN BYLSMA



SIDNEY CROSBY



CLUB INFORMATION

Founded: 1967-68
 Home Arena: Mellon Arena (16,958)
 Address: 66 Mario Lemieux Plaza, Pittsburgh, PA 15219
 Phone: 412-642-1300
 Fax: 412-542-1322
 Web Site: pittsburghpenguins.com
 Stanley Cups: 3 (most recent, 2009)
 Chief Executive Officer: Ken Sawyer
 Executive Vice President and General Manager: Ray Shero
 Head Coach: Dan Bylsma
 Assistant Coaches: Tony Granato Mike Yeo
 Vice President of Communications: Tom McMillan
 Director of Communications: Jennifer Bullano
 Communications Coordinator: Erik Heasley
 Director of Content: Sam Kasan
 2008-09 Record: 45-28-9 (99 points)
 2007-08 Finish: 2nd, Atlantic Division
 2007-08 Playoffs: Stanley Cup Champions (defeated Detroit, 4-3)

BROADCAST TEAMS

Television Play-by-Play: Paul Steigerwald
 Television Color Analyst: Bob Errey
 Radio Play-by-Play: Mike Lange
 Radio Color Analyst: Phil Bourque

2009-2010 MEETING

December 5 at Pittsburgh

2008-09 RESULTS

| DATE | LOCATION | SCORE | GOALTENDERS | GW/SO GOAL |
|----------|------------|------------|------------------------|------------|
| 02-27-09 | AT CHICAGO | 4-5 L (OT) | FLEURY (W) / NIEMI (O) | MALKIN |

| BLACKHAWKS | GP | G | A | PTS | +/- | PIM | PITTSBURGH | GP | G | A | PTS | +/- | PIM |
|------------------|----|---|---|-----|-----|-----|----------------|----|---|---|-----|-----|-----|
| JONATHAN TOEWS | 1 | 3 | 0 | 3 | -2 | 0 | JORDAN STAAL | 1 | 1 | 1 | 2 | 3 | 0 |
| CAM BARKER | 1 | 0 | 3 | 3 | -1 | 2 | CHRIS KUNITZ | 1 | 1 | 1 | 2 | 2 | 0 |
| DAVE BOLLAND | 1 | 1 | 0 | 1 | 0 | 2 | MIROSLAV SATAN | 1 | 1 | 1 | 2 | 1 | 2 |
| PATRICK KANE | 1 | 0 | 1 | 1 | -1 | 0 | SERGEI GONCHAR | 1 | 0 | 2 | 2 | 0 | 4 |
| MARTIN HAVLAT | 1 | 0 | 1 | 1 | -1 | 2 | EVGENI MALKIN | 1 | 1 | 0 | 1 | -1 | 0 |
| J. WISNIEWSKI | 1 | 0 | 1 | 1 | 1 | 2 | MAXIME TALBOT | 1 | 1 | 0 | 1 | 1 | 0 |
| ANDREW LADD | 1 | 0 | 1 | 1 | 0 | 0 | PASCAL DUPUIS | 1 | 0 | 1 | 1 | 1 | 0 |
| DUNCAN KEITH | 1 | 0 | 0 | 0 | -1 | 0 | R. FEDOTENKO | 1 | 0 | 1 | 1 | 0 | 4 |
| BRENT SEABROOK | 1 | 0 | 0 | 0 | -1 | 0 | MATT COOKE | 1 | 0 | 1 | 1 | 1 | 2 |
| TROY BROUWER | 1 | 0 | 0 | 0 | 0 | 0 | TYLER KENNEDY | 1 | 0 | 1 | 1 | 2 | 2 |
| BRIAN CAMPBELL | 1 | 0 | 0 | 0 | -3 | 2 | BROOKS ORPK | 1 | 0 | 0 | 0 | 1 | 0 |
| MATT WALKER | 1 | 0 | 0 | 0 | -2 | 0 | KRIS LETANG | 1 | 0 | 0 | 0 | 0 | 0 |
| KRIS VERSTEEG | 1 | 0 | 0 | 0 | -2 | 2 | ROB SCUDERI | 1 | 0 | 0 | 0 | 1 | 2 |
| DUSTIN BYFUGLIEN | 1 | 0 | 0 | 0 | -1 | 0 | PETR SYKORA | 1 | 0 | 0 | 0 | 0 | 0 |
| COLIN FRASER | 1 | 0 | 0 | 0 | 0 | 0 | HAL GILL | 1 | 0 | 0 | 0 | 2 | 0 |
| BEN EAGER | 1 | 0 | 0 | 0 | 0 | 0 | MARK EATON | 1 | 0 | 0 | 0 | 1 | 0 |
| ADAM BURISH | 1 | 0 | 0 | 0 | 0 | 0 | TIM WALLACE | 1 | 0 | 0 | 0 | 0 | 0 |
| JACK SKILLE | 1 | 0 | 0 | 0 | -1 | 0 | ERIC GODARD | 1 | 0 | 0 | 0 | 0 | 2 |

| GOALTENDER | GP | MIN | GA | SA | SV | AVG | W-L-OTL |
|----------------|----|-----|----|----|----|------|---------|
| ANTI NIEMI | 1 | 22 | 1 | 6 | 5 | 2.78 | 0-0-1 |
| CRISTOBAL HUET | 1 | 40 | 4 | 22 | 18 | 6.00 | 0-0-0 |

| GOALTENDER | GP | MIN | GA | SA | SV | AVG | W-L-OTL |
|------------|----|-----|----|----|----|------|---------|
| M-A FLEURY | 1 | 61 | 4 | 45 | 41 | 3.92 | 1-0-0 |

OPPONENTS

GATE PITTSBURGH PENGUINS

ALL-TIME VERSUS PITTSBURGH

| LIFETIME | GP | W | L | T | OTL | GF | GA | PTS |
|----------|-----|----|----|----|-----|-----|-----|-----|
| AT HOME | 62 | 40 | 11 | 10 | 1 | 244 | 163 | 91 |
| ON ROAD | 60 | 23 | 29 | 7 | 1 | 194 | 215 | 54 |
| TOTALS | 122 | 63 | 40 | 17 | 2 | 438 | 378 | 145 |

THE LAST TIME THE BLACKHAWKS...

| | |
|--------------------|-----------------------------------|
| LAST WIN: | January 13, 2006 (4-1 at Chicago) |
| LAST HOME WIN: | January 13, 2006 (4-1) |
| LAST ROAD WIN: | February 22, 1997 (5-2) |
| LAST LOSS: | February 27, 2009 (4-5, OT) |
| LAST HOME LOSS: | February 27, 2009 (4-5, OT) |
| LAST ROAD LOSS: | February 14, 2007 (4-5, SO) |
| LAST TIE: | March 23, 2003 (1-1 at Chicago) |
| LAST SHUTOUT WIN: | January 6, 2002 (2-0 at Chicago) |
| LAST SHUTOUT LOSS: | Dec. 29, 2003 (0-1 at Pittsburgh) |

RECORD BY DECADE

| Decade | Record | PCT. |
|--------|---------|------|
| 1960's | 12-3-1 | .750 |
| 1970's | 24-15-8 | .511 |
| 1980's | 16-11-4 | .516 |
| 1990's | 9-6-3 | .500 |
| 2000's | 2-5-2 | .333 |

SEASON-BY-SEASON RECORD (SINCE 1975)


| | GP | W | L | T | OTL |
|---------|----|---|---|---|-----|
| 1975-76 | 4 | 2 | 1 | 1 | - |
| 1976-77 | 4 | 2 | 2 | 0 | - |
| 1977-78 | 4 | 1 | 2 | 1 | - |
| 1978-79 | 4 | 0 | 2 | 2 | - |
| 1979-80 | 4 | 2 | 0 | 2 | - |
| 1980-81 | 4 | 3 | 1 | 0 | - |
| 1981-82 | 3 | 1 | 0 | 2 | - |
| 1982-83 | 3 | 3 | 0 | 0 | - |
| 1983-84 | 3 | 1 | 1 | 1 | - |
| 1984-85 | 3 | 2 | 1 | 0 | - |
| 1985-86 | 3 | 1 | 1 | 1 | - |
| 1986-87 | 3 | 1 | 2 | 0 | - |
| 1987-88 | 3 | 1 | 2 | 0 | - |
| 1988-89 | 3 | 0 | 3 | 0 | - |
| 1989-90 | 3 | 3 | 0 | 0 | - |
| 1990-91 | 3 | 3 | 0 | 0 | - |
| 1991-92 | 2 | 0 | 1 | 1 | - |

| | GP | W | L | T | OTL |
|---------------|------------|-----------|-----------|-----------|----------|
| 1992-93 | 2 | 1 | 1 | 0 | - |
| 1993-94 | 2 | 1 | 1 | 0 | - |
| 1994-95 | - | - | - | - | - |
| 1995-96 | 2 | 1 | 1 | 0 | - |
| 1996-97 | 2 | 2 | 0 | 0 | - |
| 1997-98 | 2 | 1 | 0 | 1 | - |
| 1998-99 | 1 | 0 | 1 | 0 | - |
| 1999-00 | 2 | 0 | 1 | 1 | 0 |
| 2000-01 | 2 | 0 | 2 | 0 | 0 |
| 2001-02 | 1 | 1 | 0 | 0 | 0 |
| 2002-03 | 2 | 0 | 1 | 1 | 0 |
| 2003-04 | 2 | 0 | 2 | 0 | 0 |
| 2004-05 | - | - | - | - | - |
| 2005-06 | 1 | 1 | 0 | 0 | 0 |
| 2006-07 | 1 | 0 | 0 | 0 | 1 |
| 2007-08 | - | - | - | - | - |
| 2008-09 | 1 | 0 | 0 | 0 | 1 |
| TOTALS | 122 | 63 | 40 | 17 | 2 |

OPPONENTS

2008-09 SEASON HIGHLIGHT

Jonathan Toews tallied his first-career hat trick during the Blackhawks' game against Pittsburgh Feb. 27 at the United Center.



ST. LOUIS BLUES



ANDY MURRAY



DAVID BACKES



BROADCAST TEAMS

Television Play-by-Play: John Kelly
 Television Color Analyst: Darren Pang
 Radio Play-by-Play: Chris Kerber
 Radio Color Analyst: Kelly Chase

2008-09 RESULTS

| DATE | LOCATION | SCORE | GOALTENDERS | GW/SO | GOAL |
|----------|--------------|------------|-----------------------------|-------|----------|
| 10-18-08 | AT ST. LOUIS | 3-4 L (OT) | LEGACE (W) / KHABIBULIN (O) | | OSHIE |
| 11-14-08 | AT CHICAGO | 3-4 L (OT) | LEGACE (W) / KHABIBULIN (O) | | MCDONALD |
| 01-17-09 | AT ST. LOUIS | 2-1 W (OT) | HUET (W) / LEGACE (O) | | HAVLAT |
| 01-21-09 | AT CHICAGO | 0-2 L | MASON (W) / HUET (L) | | WOYWITKA |
| 02-13-09 | AT ST. LOUIS | 0-1 L | MASON (W) / HUET (L) | | BOYES |
| 04-01-09 | AT CHICAGO | 3-1 W | KHABIBULIN (W) / MASON (L) | | PAHLSSON |

| BLACKHAWKS | GP | G | A | PTS | +/- | PIM | ST. LOUIS | GP | G | A | PTS | +/- | PIM |
|------------------|----|---|---|-----|-----|-----|-----------------|----|---|---|-----|-----|-----|
| PATRICK KANE | 6 | 2 | 2 | 4 | 1 | 6 | ANDY MCDONALD | 4 | 3 | 1 | 4 | -4 | 2 |
| DAVE BOLLAND | 5 | 2 | 2 | 4 | 4 | 2 | BRAD BOYES | 6 | 1 | 3 | 4 | -2 | 2 |
| DUSTIN BYEUGLIEN | 5 | 1 | 2 | 3 | 0 | 9 | T.J. OSHIE | 5 | 0 | 3 | 3 | 0 | 4 |
| ANDREW LADD | 6 | 0 | 3 | 3 | 3 | 0 | LEE STEMPNIAK | 1 | 0 | 3 | 3 | 1 | 0 |
| BRIAN CAMPBELL | 6 | 1 | 1 | 2 | -2 | 0 | KEITH TKACHUK | 5 | 2 | 0 | 2 | 0 | 13 |
| JONATHAN TOEWS | 6 | 1 | 1 | 2 | 2 | 4 | JEFF WOYWITKA | 4 | 2 | 0 | 2 | 0 | 7 |
| MARTIN HAVLAT | 6 | 1 | 1 | 2 | -3 | 4 | DAVID PERRON | 6 | 1 | 1 | 2 | -1 | 6 |
| PATRICK SHARP | 6 | 0 | 2 | 2 | -4 | 11 | BARRET JACKMAN | 6 | 0 | 2 | 2 | 0 | 4 |
| KRIS VERSTEEG | 6 | 0 | 2 | 2 | 2 | 0 | JAY MCCLEMENT | 6 | 0 | 2 | 2 | 2 | 0 |
| COLIN FRASER | 6 | 1 | 0 | 1 | 0 | 4 | C. COLAIACOVO | 4 | 0 | 2 | 2 | -1 | 2 |
| TROY BROUWER | 4 | 1 | 0 | 1 | -1 | 0 | DAVID BACKES | 6 | 1 | 0 | 1 | -3 | 21 |
| SAMMY PAHLSSON | 1 | 1 | 0 | 1 | 1 | 0 | CAM PADDOCK | 1 | 1 | 0 | 1 | 1 | 0 |
| BRENT SEABROOK | 6 | 0 | 1 | 1 | 4 | 11 | CHRIS PORTER | 1 | 0 | 1 | 0 | 0 | 0 |
| CAM BARKER | 5 | 0 | 1 | 1 | 0 | 10 | PATRIK BERGLUND | 5 | 0 | 1 | 1 | -1 | 0 |
| AARON JOHNSON | 5 | 0 | 1 | 1 | 1 | 4 | B. WINCHESTER | 4 | 0 | 1 | 1 | 0 | 7 |
| N. HJALMARSSON | 2 | 0 | 1 | 1 | 1 | 0 | DAN HINOTE | 4 | 0 | 1 | 1 | 0 | 7 |
| ADAM BURISH | 6 | 0 | 0 | 0 | -1 | 7 | ERIC BREWER | 2 | 0 | 1 | 1 | -1 | 2 |
| BEN EAGER | 6 | 0 | 0 | 0 | -1 | 15 | PAUL KARIYA | 1 | 0 | 1 | 1 | 1 | 0 |
| DUNCAN KEITH | 4 | 0 | 0 | 0 | 3 | 4 | MIKE WEAVER | 5 | 0 | 0 | 0 | -1 | 2 |
| MATT WALKER | 4 | 0 | 0 | 0 | 1 | 9 | JAY MCKEE | 5 | 0 | 0 | 0 | 1 | 7 |
| J. WISNIEWSKI | 2 | 0 | 0 | 0 | 0 | 4 | CAM JANSSON | 5 | 0 | 0 | 0 | 0 | 20 |
| BRENT SOPEL | 2 | 0 | 0 | 0 | -2 | 2 | ROMAN POLAK | 4 | 0 | 0 | 0 | 2 | 0 |
| CRAIG ADAMS | 1 | 0 | 0 | 0 | 0 | 0 | ALEX STEEN | 4 | 0 | 0 | 0 | 0 | 6 |
| JACK SKILLE | 1 | 0 | 0 | 0 | 0 | 0 | B. CROMBEEN | 4 | 0 | 0 | 0 | 0 | 9 |
| JORDAN HENDRY | 1 | 0 | 0 | 0 | -1 | 4 | STEVE WAGNER | 3 | 0 | 0 | 0 | -4 | 2 |
| | | | | | | | TYSON STRACHAN | 3 | 0 | 0 | 0 | 0 | 2 |
| | | | | | | | YAN STASTNY | 2 | 0 | 0 | 0 | 0 | 0 |
| | | | | | | | TRENT WHITFIELD | 1 | 0 | 0 | 0 | 0 | 0 |
| | | | | | | | DAVID KOCI | 1 | 0 | 0 | 0 | 0 | 0 |

| GOALTENDER | GP | MIN | GA | SA | SV | AVG | W-L-OTL |
|----------------|----|-----|----|----|----|------|---------|
| N. KHABIBULIN | 3 | 187 | 8 | 76 | 68 | 2.57 | 1-0-2 |
| CRISTOBAL HUET | 3 | 177 | 4 | 80 | 76 | 1.35 | 1-2-0 |

CLUB INFORMATION

Founded: 1967-68
 Home Arena: Scottrade Center (19,150)
 Address: 1401 Clark Ave., St. Louis, MO 63103
 Phone: 314-622-2500
 Fax: 314-622-2533
 Web Site: stlouisblues.com
 Stanley Cups: none
 Senior Vice President and General Manager: Larry Pleau
 Head Coach: Andy Murray
 Assistant Coaches: Ray Bennett, Brad Shaw, Rich Wamsley
 VP of Public Relations, Team Services: Mike Caruso
 Asst. Director of Public Relations: Rich Jankowski
 2008-09 Record: 41-31-10 (92 points)
 2008-09 Finish: 3rd, Central Division
 2008-09 Playoffs: . E. Conf. Quarterfinals (def. by Vancouver, 4-0)

2009-2010 MEETINGS

December 16, February 3, April 7 at Chicago
 January 2, February 6, March 20 at St. Louis

| GOALTENDER | GP | MIN | GA | SA | SV | AVG | W-L-OTL |
|--------------|----|-----|----|----|----|------|---------|
| MANNY LEGACE | 3 | 187 | 8 | 82 | 74 | 2.57 | 2-0-1 |
| CHRIS MASON | 3 | 180 | 3 | 73 | 70 | 1.00 | 2-1-0 |

GATE 3½ ST. LOUIS BLUES

ALL-TIME VERSUS ST. LOUIS

| LIFETIME | GP | W | L | T | OTL | GF | GA | PTS |
|----------|-----|-----|-----|----|-----|-----|-----|-----|
| AT HOME | 133 | 75 | 39 | 18 | 1 | 482 | 379 | 168 |
| ON ROAD | 130 | 48 | 62 | 17 | 3 | 396 | 433 | 116 |
| TOTALS | 263 | 122 | 101 | 35 | 4 | 878 | 812 | 284 |

THE LAST TIME THE BLACKHAWKS...

| | |
|--------------------|--------------------------------------|
| LAST WIN: | April 1, 2009 (3-1) |
| LAST HOME WIN: | April 1, 2009 (3-1) |
| LAST ROAD WIN: | January 17, 2009 (2-1, OT) |
| LAST LOSS: | February 13, 2009 (0-1 at St. Louis) |
| LAST HOME LOSS: | January 21, 2009 (0-2) |
| LAST ROAD LOSS: | February 13, 2009 (0-1) |
| LAST TIE: | April 4, 2003 (2-2 in Chicago) |
| LAST SHUTOUT WIN: | Dec. 23, 2003 (3-0 in Chicago) |
| LAST SHUTOUT LOSS: | Feb. 13, 2009 (0-1 at St. Louis) |

RECORD BY DECADE

| Decade | Record | PCT. |
|--------|----------|------|
| 1960's | 9-4-3 | .563 |
| 1970's | 32-17-10 | .542 |
| 1980's | 33-36-11 | .413 |
| 1990's | 28-24-8 | .466 |
| 2000's | 26-18-5 | .582 |

SEASON-BY-SEASON RECORD (SINCE 1975)

| | GP | W | L | T | OTL |
|---------|----|---|---|---|-----|
| 1975-76 | 6 | 3 | 2 | 1 | - |
| 1976-77 | 6 | 2 | 4 | 0 | - |
| 1977-78 | 6 | 3 | 1 | 2 | - |
| 1978-79 | 8 | 5 | 2 | 1 | - |
| 1979-80 | 4 | 1 | 2 | 1 | - |
| 1980-81 | 4 | 1 | 2 | 1 | - |
| 1981-82 | 7 | 2 | 4 | 1 | - |
| 1982-83 | 8 | 6 | 2 | 0 | - |
| 1983-84 | 8 | 4 | 3 | 1 | - |
| 1984-85 | 8 | 3 | 4 | 1 | - |
| 1985-86 | 8 | 5 | 3 | 0 | - |
| 1986-87 | 8 | 1 | 3 | 4 | - |
| 1987-88 | 8 | 3 | 4 | 1 | - |
| 1988-89 | 8 | 1 | 6 | 1 | - |
| 1989-90 | 8 | 2 | 5 | 1 | - |
| 1990-91 | 8 | 5 | 2 | 1 | - |
| 1991-92 | 8 | 4 | 3 | 1 | - |

| | GP | W | L | T | OTL |
|---------------|----------------------|------------|------------|-----------|----------|
| 1992-93 | 7 | 3 | 3 | 1 | -- |
| 1993-94 | 6 | 2 | 4 | 0 | -- |
| 1994-95 | 4 | 1 | 1 | 2 | -- |
| 1995-96 | 5 | 2 | 2 | 1 | -- |
| 1996-97 | 6 | 3 | 2 | 1 | -- |
| 1997-98 | 6 | 3 | 3 | 0 | -- |
| 1998-99 | 6 | 2 | 4 | 0 | -- |
| 1999-00 | 6 | 3 | 2 | 1 | 0 |
| 2000-01 | 5 | 1 | 4 | 0 | 0 |
| 2001-02 | 5 | 3 | 1 | 1 | 0 |
| 2002-03 | 5 | 2 | 1 | 2 | 0 |
| 2003-04 | 6 | 3 | 2 | 0 | 1 |
| 2004-05 | - SEASON CANCELLED - | | | | |
| 2005-06 | 8 | 5 | 2 | 0 | 1 |
| 2006-07 | 8 | 5 | 3 | 0 | 0 |
| 2007-08 | 8 | 5 | 3 | 0 | 0 |
| 2008-09 | 6 | 2 | 2 | 0 | 2 |
| TOTALS | 263 | 123 | 101 | 35 | 4 |

OPPONENTS

2008-09 SEASON HIGHLIGHT

Joel Quenneville made his debut as Blackhawks head coach Oct. 18 at St. Louis.

SAN JOSE SHARKS



TODD MCLELLAN



JOE THORNTON



CLUB INFORMATION

Founded: 1991-92
 Home Arena: HP Pavilion at San Jose (17,496)
 Address: 525 W. Santa Clara Street, San Jose, CA 95113
 Phone: 408-287-7070
 Fax: 408-999-5797
 Web Site: sjsharks.com
 Stanley Cups: none
 Executive Vice President and General Manager: Doug Wilson
 Head Coach: Todd McLellan
 Assistant Coaches: Trent Yawney, Matt Shaw,
 Jay Woodcroft
 Director of Media Relations: Scott Emmer
 Media Relations Manager: Tom Holy
 Media Relations and Team Services Coordinator: Ryan Stenn
 2008-09 Record: 53-18-11 (117 points)
 2008-09 Finish: 1st, Pacific Division
 2008-09 Playoffs: ... W. Conf. Quarterfinals (def. by Anaheim, 4-2)

BROADCAST TEAMS

Television Play-by-Play: Randy Hahn
 Television Color Analyst: Drew Remenda
 Radio Play-by-Play: Dan Rusanowsky
 Radio Color Analyst: Jamie Baker

2009-2010 MEETING(S):

November 15 at Chicago
 November 25 at San Jose
 December 22 at Chicago
 January 28 at San Jose

2008-09 RESULTS

| DATE | LOCATION | SCORE | GOALTENDERS | GW/SO GOAL |
|----------|-------------|------------|------------------------------|------------|
| 11-16-08 | AT CHICAGO | 5-6 L | BOUCHER (W) / HUET (L) | SETOGUCHI |
| 11-26-08 | AT SAN JOSE | 2-3 L (OT) | NABOKOV (W) / HUET (O) | THORNTON |
| 01-31-09 | AT SAN JOSE | 4-2 W | KHABIBULIN (W) / NABOKOV (L) | TOEWS |
| 03-25-09 | AT CHICAGO | 6-5 W (OT) | KHABIBULIN (W) / NABOKOV (O) | KANE |

| BLACKHAWKS | GP | G | A | PTS | +/- | PIM | SAN JOSE | GP | G | A | PTS | +/- | PIM |
|------------------|----|---|---|-----|-----|-----|-----------------|----|---|---|-----|-----|-----|
| JONATHAN TOEWS | 4 | 5 | 2 | 7 | 3 | 2 | JOE THORNTON | 4 | 3 | 3 | 6 | -1 | 2 |
| CAM BARKER | 4 | 1 | 6 | 7 | 1 | 4 | JOE PAVELSKI | 4 | 0 | 6 | 6 | 0 | 0 |
| KRIS VERSTEEG | 4 | 3 | 1 | 4 | 1 | 6 | DEVIN SETOGUCHI | 4 | 3 | 2 | 5 | 0 | 0 |
| BRIAN CAMPBELL | 4 | 1 | 3 | 4 | 0 | 0 | DAN BOYLE | 3 | 2 | 2 | 4 | -2 | 4 |
| PATRICK KANE | 4 | 1 | 3 | 4 | 0 | 0 | M-E VLASIC | 4 | 1 | 3 | 4 | 0 | 0 |
| DAVE BOLLAND | 4 | 0 | 4 | 4 | 0 | 2 | MILAN MICHALEK | 4 | 2 | 1 | 3 | 0 | 0 |
| ANDREW LADD | 4 | 2 | 1 | 3 | 0 | 2 | C. EHRHOFF | 4 | 1 | 2 | 3 | -3 | 2 |
| MARTIN HAVLAT | 4 | 1 | 2 | 3 | 1 | 0 | RYANE CLOWE | 3 | 0 | 3 | 3 | 1 | 6 |
| BRENT SEABROOK | 4 | 0 | 2 | 2 | -1 | 2 | ROB BLAKE | 3 | 1 | 1 | 2 | 3 | 0 |
| DUNCAN KEITH | 4 | 1 | 0 | 1 | 1 | 4 | PATRICK MARLEAU | 3 | 1 | 1 | 2 | 0 | 0 |
| DUSTIN BYFUGLIEN | 3 | 1 | 0 | 1 | 1 | 4 | JEREMY ROENICK | 3 | 1 | 1 | 2 | 1 | 0 |
| PATRICK SHARP | 4 | 0 | 1 | 1 | 1 | 0 | JAMIE MCGINN | 1 | 1 | 0 | 1 | -1 | 0 |
| TROY BROUWER | 4 | 0 | 1 | 1 | 1 | 2 | DOUGLAS MURRAY | 4 | 0 | 1 | 1 | 1 | 5 |
| N. HJALMARSSON | 1 | 0 | 1 | 1 | -1 | 0 | J. CHEECHOO | 4 | 0 | 1 | 1 | 3 | 0 |
| COLIN FRASER | 4 | 0 | 0 | 0 | 1 | 0 | TRAVIS MOEN | 1 | 0 | 1 | 1 | 1 | 0 |
| AARON JOHNSON | 3 | 0 | 0 | 0 | 3 | 2 | JODY SHELLEY | 4 | 0 | 0 | 0 | -1 | 0 |
| ADAM BURISH | 3 | 0 | 0 | 0 | 0 | 7 | BRAD LUKOWICH | 3 | 0 | 0 | 0 | -2 | 0 |
| BEN EAGER | 3 | 0 | 0 | 0 | -2 | 0 | MARCEL GOC | 3 | 0 | 0 | 0 | -2 | 0 |
| MATT WALKER | 2 | 0 | 0 | 0 | 2 | 0 | TOMAS PLIHAL | 3 | 0 | 0 | 0 | -1 | 2 |
| BRENT SOPEL | 2 | 0 | 0 | 0 | -1 | 0 | ALEXEI SEMENOV | 2 | 0 | 0 | 0 | -1 | 0 |
| SAMMY PAHLSSON | 1 | 0 | 0 | 0 | -1 | 0 | MIKE GRIER | 2 | 0 | 0 | 0 | -1 | 15 |
| J. WISNIEWSKI | 1 | 0 | 0 | 0 | 0 | 0 | BRAD STAUBITZ | 2 | 0 | 0 | 0 | -1 | 2 |
| CRAIG ADAMS | 1 | 0 | 0 | 0 | 0 | 0 | DEREK JOSLIN | 1 | 0 | 0 | 0 | 1 | 0 |
| | | | | | | | RYAN VESCE | 1 | 0 | 0 | 0 | 1 | 2 |
| | | | | | | | TOM CAVANAGH | 1 | 0 | 0 | 0 | -1 | 0 |
| | | | | | | | CLAUDE LEMIEUX | 1 | 0 | 0 | 0 | 0 | 0 |

| GOALTENDER | GP | MIN | GA | SA | SV | AVG | W-L-OTL |
|----------------|----|-----|----|----|----|------|---------|
| N. KHABIBULIN | 3 | 164 | 8 | 87 | 79 | 2.92 | 2-0-0 |
| CRISTOBAL HUET | 2 | 80 | 8 | 46 | 38 | 6.00 | 0-1-1 |

| GOALTENDER | GP | MIN | GA | SA | SV | AVG | W-L-OTL |
|----------------|----|-----|----|----|----|------|---------|
| EVGENI NABOKOV | 3 | 184 | 11 | 87 | 76 | 3.59 | 1-1-1 |
| BRIAN BOUCHER | 1 | 60 | 5 | 33 | 28 | 5.01 | 1-0-0 |



SAN JOSE SHARKS

ALL-TIME VERSUS SAN JOSE

| LIFETIME | GP | W | L | T | OTL | GF | GA | PTS |
|----------|----|----|----|---|-----|-----|-----|-----|
| AT HOME | 33 | 15 | 14 | 2 | 2 | 102 | 107 | 34 |
| ON ROAD | 34 | 11 | 17 | 3 | 3 | 187 | 100 | 27 |
| TOTALS | 67 | 26 | 31 | 5 | 5 | 189 | 207 | 61 |

THE LAST TIME THE BLACKHAWKS...

LAST WIN: March 25, 2009 (6-5, OT in Chicago)
 LAST HOME WIN: March 25, 2009 (6-5, OT)
 LAST ROAD WIN: January 31, 2009 (4-2)
 LAST LOSS: November 26, 2008 (2-3, OT)
 LAST HOME LOSS: November 16, 2008 (5-6)
 LAST ROAD LOSS: November 26, 2008 (2-3, OT)
 LAST TIE: October 23, 2003 (3-3 at San Jose)
 LAST SHUTOUT WIN: March 6, 1999 (4-0 at San Jose)
 LAST SHUTOUT LOSS: Feb. 22, 2007 (0-2 in Chicago)

RECORD BY DECADE


| Decade | Record | PCT. |
|--------|---------|------|
| 1990's | 18-15-2 | .514 |
| 2000's | 8-16-4 | .384 |

SEASON-BY-SEASON RECORD

| | GP | W | L | T | OTL |
|---------|----|---|---|---|-----|
| 1991-92 | 3 | 2 | 1 | 0 | - |
| 1992-93 | 3 | 2 | 0 | 1 | - |
| 1993-94 | 5 | 2 | 3 | 0 | - |
| 1994-95 | 4 | 2 | 2 | 0 | - |
| 1995-96 | 4 | 3 | 1 | 0 | - |
| 1996-97 | 4 | 2 | 2 | 0 | - |
| 1997-98 | 4 | 2 | 2 | 0 | - |
| 1998-99 | 4 | 1 | 2 | 1 | - |
| 1999-00 | 4 | 2 | 2 | 0 | 0 |

| | GP | W | L | T | OTL |
|---------------|----------------------|-----------|-----------|----------|----------|
| 2000-01 | 4 | 0 | 2 | 0 | 2 |
| 2001-02 | 4 | 2 | 1 | 1 | 0 |
| 2002-03 | 4 | 2 | 1 | 1 | 0 |
| 2003-04 | 4 | 1 | 2 | 1 | 0 |
| 2004-05 | - SEASON CANCELLED - | | | | |
| 2005-06 | 4 | 1 | 2 | 0 | 1 |
| 2006-07 | 4 | 0 | 4 | 0 | 0 |
| 2007-08 | 4 | 0 | 3 | 0 | 1 |
| 2008-09 | 4 | 2 | 1 | 0 | 1 |
| TOTALS | 67 | 26 | 31 | 5 | 5 |

OPPONENTS



2008-09 SEASON HIGHLIGHT

Cam Barker recorded a career-high three points (1 goal, 2 assists) against the San Jose Sharks Nov. 16 at the United Center.



TAMPA BAY LIGHTNING



RICK TOCCHET



VINCENT LECAVALIER



CLUB INFORMATION

Founded: 1992-93
 Home Arena: St. Pete Times Forum (19,758)
 Address: 401 Channelside Drive, Tampa, FL 33602
 Phone: 813-301-6500
 Fax: 813-301-1480
 Web Site: tampabaylightning.com
 Stanley Cups: 1 (2004)
 Vice President of Hockey Operations & GM: Brian Lawton
 Head Coach: Rick Tocchet
 Associate Coach: Rick Wilson
 Assistant Coach: Wes Walz
 Executive Vice President, Communications: Bill Wickett
 Media Relations Manager: Brian Breseman
 2008-09 Record: 24-40-18 (56 points)
 2008-09 Finish: 5th, Southeast Division
 2008-09 Playoffs: DNQ

BROADCAST TEAMS

Television Play-by-Play: Rick Peckham
 Television Color Analyst: Bobby "The Chief" Taylor
 Radio Play-by-Play: David Mishkin
 Radio Color Analyst: Phil Esposito

2009-2010 MEETING

December 13 at Chicago

2008-09 RESULTS

| DATE | LOCATION | SCORE | GOALTENDERS | GW/SO GOAL BOLLAND |
|----------|--------------|-------|---------------------|--------------------|
| 02-17-09 | AT TAMPA BAY | 5-3 W | HUET (W) / RAMO (L) | |

| BLACKHAWKS | GP | G | A | PTS | +/- | PIM | TAMPA BAY | GP | G | A | PTS | +/- | PIM |
|------------------|----|---|---|-----|-----|-----|------------------|----|---|---|-----|-----|-----|
| JONATHAN TOEWS | 1 | 2 | 1 | 3 | 2 | 2 | STEVEN STAMKOS | 1 | 3 | 0 | 3 | 0 | 0 |
| PATRICK KANE | 1 | 1 | 2 | 3 | 1 | 0 | VACLAV PROSPAL | 1 | 0 | 2 | 2 | 0 | 2 |
| DUNCAN KEITH | 1 | 1 | 1 | 2 | 3 | 0 | STEVE EMINGER | 1 | 0 | 1 | 1 | -1 | 2 |
| MARTIN HAVLAT | 1 | 0 | 2 | 2 | 2 | 0 | LUKAS KRAJICEK | 1 | 0 | 1 | 1 | -1 | 4 |
| DAVE BOLLAND | 1 | 1 | 0 | 1 | 1 | 0 | JOSEF MELICCHAR | 1 | 0 | 1 | 1 | 1 | 0 |
| BRENT SEABROOK | 1 | 0 | 1 | 1 | 3 | 0 | GARY ROBERTS | 1 | 0 | 1 | 1 | 0 | 2 |
| BRIAN CAMPBELL | 1 | 0 | 1 | 1 | 0 | 2 | VLECAVALIER | 1 | 0 | 0 | 0 | -2 | 0 |
| CAM BARKER | 1 | 0 | 1 | 1 | 0 | 0 | MATT SMABY | 1 | 0 | 0 | 0 | -1 | 0 |
| TROY BROUWER | 1 | 0 | 1 | 1 | 1 | 2 | CORY MURPHY | 1 | 0 | 0 | 0 | -2 | 0 |
| KRIS VERSTEEG | 1 | 0 | 0 | 0 | -1 | 0 | MARTIN ST. LOUIS | 1 | 0 | 0 | 0 | -2 | 0 |
| MATT WALKER | 1 | 0 | 0 | 0 | -1 | 0 | RYAN MALONE | 1 | 0 | 0 | 0 | -1 | 0 |
| ANDREW LADD | 1 | 0 | 0 | 0 | 0 | 2 | MARK RECCHI | 1 | 0 | 0 | 0 | 0 | 0 |
| DUSTIN BYFUGLIEN | 1 | 0 | 0 | 0 | -1 | 7 | JEFF HALPERN | 1 | 0 | 0 | 0 | 0 | 0 |
| J. WISNIEWSKI | 1 | 0 | 0 | 0 | -1 | 0 | ADAM HALL | 1 | 0 | 0 | 0 | 0 | 5 |
| BEN EAGER | 1 | 0 | 0 | 0 | 0 | 0 | RYAN CRAIG | 1 | 0 | 0 | 0 | 0 | 0 |
| COLIN FRASER | 1 | 0 | 0 | 0 | 0 | 0 | MATT PETTINGER | 1 | 0 | 0 | 0 | 0 | 0 |
| ADAM BURISH | 1 | 0 | 0 | 0 | 0 | 5 | TY WISHART | 1 | 0 | 0 | 0 | 0 | 0 |
| CRAIG ADAMS | 1 | 0 | 0 | 0 | 0 | 4 | STEVE DOWNIE | 1 | 0 | 0 | 0 | 0 | 17 |

| GOALTENDER | GP | MIN | GA | SA | SV | AVG | W-L-OTL |
|----------------|----|-----|----|----|----|------|---------|
| CRISTOBAL HUET | 1 | 60 | 3 | 23 | 20 | 3.01 | 1-0-0 |

| GOALTENDER | GP | MIN | GA | SA | SV | AVG | W-L-OTL |
|------------|----|-----|----|----|----|------|---------|
| KARRI RAMO | 1 | 59 | 5 | 49 | 44 | 5.12 | 0-1-0 |

OPPONENTS

GATE TAMPA BAY LIGHTNING

ALL-TIME VERSUS TAMPA BAY

| LIFETIME | GP | W | L | T | OTL | GF | GA | PTS |
|----------|----|----|---|---|-----|----|----|-----|
| AT HOME | 15 | 9 | 4 | 2 | 0 | 50 | 36 | 20 |
| ON ROAD | 13 | 5 | 4 | 3 | 1 | 35 | 32 | 14 |
| TOTALS | 28 | 14 | 8 | 5 | 1 | 85 | 68 | 34 |

THE LAST TIME THE BLACKHAWKS...

| | |
|--------------------|---|
| LAST WIN: | February 17, 2009 (5-3 in Tampa Bay) |
| LAST HOME WIN: | November 28, 2007 (5-1) |
| LAST ROAD WIN: | February 17, 2009 (5-3) |
| LAST LOSS: | December 2, 2005 (2-3, SO at Tampa Bay) |
| LAST HOME LOSS: | March 3, 2004 (3-5) |
| LAST ROAD LOSS: | December 2, 2005 (2-3, SO) |
| LAST TIE: | January 18, 2002 (2-2 at Tampa Bay) |
| LAST SHUTOUT WIN: | January 4, 2002 (2-0 at Chicago) |
| LAST SHUTOUT LOSS: | Mar. 14, 1998 (0-1 at Tampa) |

RECORD BY DECADE

| Decade | Record | PCT. |
|--------|--------|------|
| 1990's | 8-6-4 | .444 |
| 2000's | 6-1-1 | .813 |

SEASON-BY-SEASON RECORD

| | GP | W | L | T | OTL |
|---------------|----------------------|-----------|----------|----------|----------|
| 1992-93 | 7 | 4 | 1 | 2 | - |
| 1993-94 | 2 | 1 | 1 | 0 | - |
| 1994-95 | - DID NOT PLAY - | | | | |
| 1995-96 | 2 | 0 | 2 | 0 | - |
| 1996-97 | 2 | 0 | 1 | 1 | - |
| 1997-98 | 2 | 0 | 2 | 0 | - |
| 1998-99 | 2 | 1 | 0 | 1 | - |
| 1999-00 | 2 | 2 | 0 | 0 | 0 |
| 2000-01 | 1 | 1 | 0 | 0 | 0 |
| 2001-02 | 2 | 1 | 0 | 1 | 0 |
| 2002-03 | 2 | 2 | 0 | 0 | 0 |
| 2003-04 | 1 | 0 | 1 | 0 | 0 |
| 2004-05 | - SEASON CANCELLED - | | | | |
| 2005-06 | 1 | 0 | 0 | 0 | 1 |
| 2006-07 | - DID NOT PLAY - | | | | |
| 2007-08 | 1 | 1 | 0 | 0 | 0 |
| 2008-09 | 1 | 1 | 0 | 0 | 0 |
| TOTALS | 28 | 14 | 8 | 5 | 1 |

OPPONENTS



2008-09 SEASON HIGHLIGHT

Jonathan Toews' three points (2 goals, 1 assist) helped Chicago overcome a two-goal deficit at Tampa Bay on Feb. 17.

TORONTO MAPLE LEAFS



RON WILSON



JASON BLAKE



CLUB INFORMATION

Founded: 1917-18
 Home Arena: Air Canada Centre (18,819)
 Address: 40 Bay Street, Suite 400, Toronto, Ont. M5J 2X2
 Phone: 416-815-5700
 Fax: 416-359-9331
 Web Site: mapleleafs.com
 Stanley Cups: 11 (most recent, 1967)
 President & General Manager: Brian Burke
 Head Coach: Ron Wilson
 Assistant Coaches: Keth Acton, Tim Hunter, Rob Zetterl
 Director of Media Relations: Pat Park
 Media Relations Coordinator: Craig Downey
 Aaron Gogishvili
 2008-09 Record: 34-35-13 (81 points)
 2008-09 Finish: 5th, Northeast Division
 2008-09 Playoffs: DNO

BROADCAST TEAMS

Television Play-by-Play: Jim Hughson (Weekends), Joe Bowen
 Television Color Analyst: Greg Millen
 Radio Play-by-Play: Joe Bowen (Weekends), Dennis Beyak
 Radio Color Analyst: Jim Ralph

2009-2010 MEETING

November 13 Chicago

2008-09 RESULTS

| DATE | LOCATION | SCORE | GOALTENDERS | GW/SO GOAL |
|----------|------------|------------|------------------------------|------------|
| 11-22-08 | AT TORONTO | 5-4 W (OT) | KHABIBULIN (W) / TOSKALA (O) | BOLLAND |

| BLACKHAWKS | GP | G | A | PTS | +/- | PIM | TORONTO | GP | G | A | PTS | +/- | PIM |
|----------------|----|----|---|-----|-----|-----|-----------------|----|----|---|-----|-----|-----|
| PATRICK SHARP | 1 | 2 | 0 | 2 | 2 | 0 | MATT STAJAN | 1 | -1 | 1 | 2 | 0 | 0 |
| DAVE BOLLAND | 1 | -1 | 1 | 2 | 1 | 0 | A. PONIKAROVSKY | 1 | -1 | 1 | 2 | 2 | 2 |
| DUNCAN KEITH | 1 | 0 | 2 | 2 | 2 | 0 | PAVEL KUBINA | 1 | 1 | 0 | 1 | 1 | 0 |
| BRIAN CAMPBELL | 1 | 0 | 2 | 2 | -1 | 0 | DOMINIC MOORE | 1 | 1 | 0 | 1 | 0 | 0 |
| PATRICK KANE | 1 | 1 | 0 | 1 | 0 | 0 | TOMAS KABERLE | 1 | 0 | 1 | 1 | 0 | 0 |
| BEN EAGER | 1 | 1 | 0 | -1 | 1 | 0 | M. GRABOVSKI | 1 | 0 | 1 | 1 | -1 | 0 |
| KRIS VERSTEEG | 1 | 0 | 1 | 1 | 0 | 0 | JASON BLAKE | 1 | 0 | 1 | 1 | 0 | 0 |
| MARTIN HAVLAT | 1 | 0 | 1 | 1 | 0 | 2 | JAMAL MAYERS | 1 | 0 | 1 | 1 | -1 | 0 |
| ANDREW LADD | 1 | 0 | 1 | 1 | 1 | 0 | JOHN MITCHELL | 1 | 0 | 1 | 1 | 0 | 0 |
| AARON JOHNSON | 1 | 0 | 1 | 1 | 0 | 0 | JEFF FINGER | 1 | 0 | 0 | 0 | -3 | 0 |
| BRENT SEABROOK | 1 | 0 | 0 | 0 | 2 | 2 | LUKE SCHENN | 1 | 0 | 0 | 0 | 0 | 0 |
| CAM BARKER | 1 | 0 | 0 | 0 | -1 | 0 | NIK ANTROPOV | 1 | 0 | 0 | 0 | 0 | 0 |
| JONATHAN TOEWS | 1 | 0 | 0 | 0 | -1 | 2 | NIKLAS HAGMAN | 1 | 0 | 0 | 0 | 0 | 0 |
| TROY BROUWER | 1 | 0 | 0 | 0 | 1 | 0 | IAN WHITE | 1 | 0 | 0 | 0 | 0 | 0 |
| MATT WALKER | 1 | 0 | 0 | 0 | 0 | 0 | ANTON STRALMAN | 1 | 0 | 0 | 0 | 0 | 2 |
| COLIN FRASER | 1 | 0 | 0 | 0 | -1 | 0 | NIKOLAI KULEMIN | 1 | 0 | 0 | 0 | -1 | 0 |
| CRAIG ADAMS | 1 | 0 | 0 | 0 | -1 | 0 | ALEX STEEN | 1 | 0 | 0 | 0 | -1 | 0 |
| ADAM BURISH | 1 | 0 | 0 | 0 | -1 | 0 | JONAS FROGREN | 1 | 0 | 0 | 0 | 0 | 0 |

| GOALTENDER | GP | MIN | GA | SA | SV | AVG | W-L-OTL |
|---------------|----|-----|----|----|----|------|---------|
| N. KHABIBULIN | 1 | 61 | 4 | 38 | 34 | 3.95 | 1-0-0 |

| GOALTENDER | GP | MIN | GA | SA | SV | AVG | W-L-OTL |
|-------------|----|-----|----|----|----|------|---------|
| VESATOSKALA | 1 | 61 | 5 | 36 | 31 | 4.93 | 0-0-1 |

OPPONENTS

GATE TORONTO MAPLE LEAFS

ALL-TIME VERSUS TORONTO

| LIFETIME | GP | W | L | T | OTL | GF | GA | PTS |
|----------|-----|-----|-----|----|-----|------|------|-----|
| AT HOME | 319 | 157 | 120 | 42 | 0 | 971 | 832 | 356 |
| ON ROAD | 317 | 99 | 164 | 54 | 0 | 832 | 1079 | 252 |
| TOTALS | 636 | 256 | 284 | 96 | 0 | 1803 | 1911 | 608 |

THE LAST TIME THE BLACKHAWKS...

| | |
|--------------------|--|
| LAST WIN: | November 22, 2008 (5-4, OT at Toronto) |
| LAST HOME WIN: | December 22, 2006 (3-1) |
| LAST ROAD WIN: | November 22, 2008 (5-4, OT) |
| LAST LOSS: | February 12, 2003 (1-3 in Chicago) |
| LAST HOME LOSS: | February 12, 2003 (1-3) |
| LAST ROAD LOSS: | December 1, 2001 (1-4) |
| LAST TIE: | November 11, 2000 (3-3 at Toronto) |
| LAST SHUTOUT WIN: | March 30, 2000 (4-0 in Chicago) |
| LAST SHUTOUT LOSS: | April 6, 2001 (0-1 in Chicago) |

RECORD BY DECADE

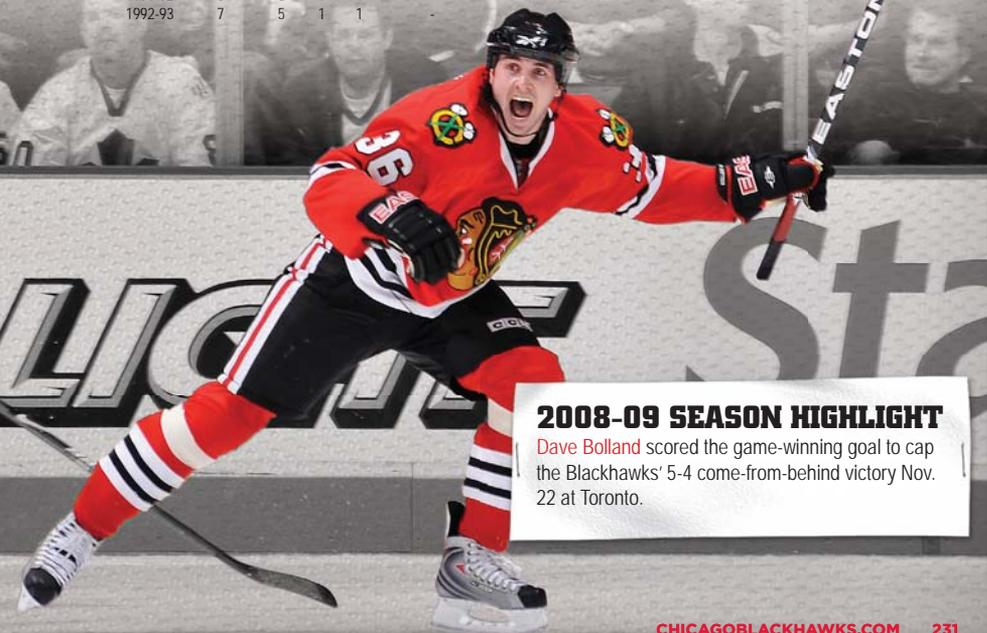
| Decade | Record | PCT. |
|--------|----------|------|
| 1920's | 3-11-2 | .188 |
| 1930's | 20-28-13 | .328 |
| 1940's | 34-57-12 | .330 |
| 1950's | 48-67-25 | .343 |
| 1960's | 49-56-19 | .395 |
| 1970's | 24-12-10 | .522 |
| 1980's | 36-29-6 | .507 |
| 1990's | 30-19-8 | .526 |
| 2000's | 5-4-1 | .550 |

SEASON-BY-SEASON RECORD (SINCE 1975)

| | GP | W | L | T | OTL |
|---------|----|---|---|---|-----|
| 1975-76 | 4 | 2 | 1 | 1 | - |
| 1976-77 | 4 | 2 | 1 | 1 | - |
| 1977-78 | 4 | 1 | 2 | 1 | - |
| 1978-79 | 4 | 2 | 1 | 1 | - |
| 1979-80 | 4 | 4 | 0 | 0 | - |
| 1980-81 | 4 | 1 | 2 | 1 | - |
| 1981-82 | 7 | 3 | 4 | 0 | - |
| 1982-83 | 8 | 6 | 1 | 1 | - |
| 1983-84 | 8 | 5 | 2 | 1 | - |
| 1984-85 | 8 | 6 | 1 | 1 | - |
| 1985-86 | 8 | 2 | 6 | 0 | - |
| 1986-87 | 8 | 4 | 4 | 0 | - |
| 1987-88 | 8 | 5 | 3 | 0 | - |
| 1988-89 | 8 | 3 | 3 | 2 | - |
| 1989-90 | 8 | 5 | 3 | 0 | - |
| 1990-91 | 8 | 6 | 1 | 1 | - |
| 1991-92 | 8 | 6 | 1 | 1 | - |
| 1992-93 | 7 | 5 | 1 | 1 | - |


| | GP | W | L | T | OTL |
|---------|----------------------|-----|-----|----|-----|
| 1993-94 | 6 | 3 | 3 | 0 | - |
| 1994-95 | 5 | 1 | 2 | 2 | - |
| 1995-96 | 6 | 3 | 1 | 2 | - |
| 1996-97 | 5 | 2 | 3 | 0 | - |
| 1997-98 | 6 | 1 | 4 | 1 | - |
| 1998-99 | 3 | 1 | 2 | 0 | - |
| 1999-00 | 3 | 2 | 1 | 0 | 0 |
| 2000-01 | 3 | 1 | 1 | 1 | 0 |
| 2001-02 | 2 | 0 | 2 | 0 | 0 |
| 2002-03 | 1 | 0 | 1 | 0 | 0 |
| 2003-04 | 1 | 1 | 0 | 0 | 0 |
| 2004-05 | - SEASON CANCELLED - | | | | |
| 2005-06 | - DID NOT PLAY - | | | | |
| 2006-07 | 1 | 1 | 0 | 0 | 0 |
| 2007-08 | 1 | 1 | 0 | 0 | 0 |
| 2008-09 | 1 | 1 | 0 | 0 | 0 |
| TOTALS | 636 | 256 | 284 | 96 | 0 |

OPPONENTS



2008-09 SEASON HIGHLIGHT

Dave Bolland scored the game-winning goal to cap the Blackhawks' 5-4 come-from-behind victory Nov. 22 at Toronto.



VANCOUVER CANUCKS



ALAIN VIGNEAULT



ROBERTO LUONGO



CLUB INFORMATION

Founded: 1970-71
 Home Arena: General Motors Place (18,630)
 Address: 800 Griffiths Place, Vancouver, BC V6B 6G1
 Phone: 604-899-4600
 Fax: 604-899-4640
 Web Site: canucks.com
 Stanley Cups: none
 Chief Executive Officer: Chris Zimmerman
 General Manager and Alternate Governor: Mike D. Gillis
 Head Coach: Alain Vigneault
 Associate Coach: Rick Bowness
 Assistant Coaches: Ryan Walter
 Director, Media Relations & Team Operations: T.C. Carling
 Manager, Media Relations & Team Operations: Ben Brown
 Coordinator, Media Relations & Publications: Stephanie Maniag
 Assistant, Media Relations: Jen Harrington
 2008-09 Record: 45-27-10 (100 points)
 2008-09 Finish: 1st, Northwest Division
 2008-09 Playoffs: W. Conf. Semifinals (def. by Chicago, 4-2)

BROADCAST TEAMS

Television Play-by-Play: John Shorthouse
 Television Color Analyst: John Garrett
 Radio Play-by-Play: John Shorthouse, Rick Ball & Joey Kenward
 Radio Color Analyst: Tom Larscheid

2009-2010 MEETINGS

October 21 at Chicago
 November 22 at Vancouver
 January 23 at Vancouver
 March 5 at Chicago

2008-09 RESULTS

| DATE | LOCATION | SCORE | GOALTENDERS | GW/SO GOAL |
|----------|--------------|-------|-----------------------------|------------|
| 10-19-08 | AT CHICAGO | 4-2 W | HUET (W) / LUONGO (L) | KANE |
| 12-20-08 | AT VANCOUVER | 3-1 W | HUET (W) / SANFORD (L) | SHARP |
| 02-07-09 | AT VANCOUVER | 3-7 L | LUONGO (W) / KHABIBULIN (L) | BERNIER |
| 03-29-09 | AT CHICAGO | 0-4 L | LUONGO (W) / KHABIBULIN (L) | D. SEDIN |

| BLACKHAWKS | GP | G | A | PTS | +/- | PIM | VANCOUVER | GP | G | A | PTS | +/- | PIM |
|------------------|----|---|---|-----|-----|-----|-----------------|----|---|---|-----|-----|-----|
| KRIS VERSTEEG | 4 | 1 | 4 | 5 | 0 | 0 | DANIEL SEDIN | 4 | 4 | 2 | 6 | 3 | 4 |
| PATRICK SHARP | 4 | 3 | 1 | 4 | 1 | 0 | HENRIK SEDIN | 4 | 2 | 4 | 6 | 3 | 2 |
| PATRICK KANE | 4 | 2 | 2 | 4 | 1 | 2 | RYAN KESLER | 4 | 3 | 2 | 5 | 0 | 0 |
| JONATHAN TOEWS | 4 | 1 | 2 | 3 | 0 | 4 | ALEX EDLER | 4 | 1 | 3 | 4 | 0 | 2 |
| CAM BARKER | 3 | 0 | 3 | 3 | 3 | 10 | MATS SUNDIN | 2 | 1 | 3 | 4 | -1 | 0 |
| BRENT SEABROOK | 4 | 1 | 0 | 1 | -3 | 2 | PAVOL DEMITRA | 4 | 1 | 2 | 3 | 0 | 2 |
| MARTIN HAVLAT | 4 | 1 | 0 | 1 | -2 | 6 | A. BURROWS | 4 | 1 | 2 | 3 | 3 | 2 |
| ADAM BURISH | 3 | 1 | 0 | 1 | 1 | 23 | STEVE BERNIER | 4 | 1 | 1 | 2 | -1 | 2 |
| DUNCAN KEITH | 4 | 0 | 1 | 1 | -4 | 16 | MASON RAYMOND | 4 | 0 | 2 | 2 | 1 | 0 |
| BRIAN CAMPBELL | 4 | 0 | 1 | 1 | 1 | 2 | MATTIAS OHLUND | 4 | 0 | 1 | 1 | 1 | 4 |
| ANDREW LADD | 4 | 0 | 1 | 1 | -3 | 2 | SAMI SALO | 3 | 0 | 1 | 1 | 0 | 0 |
| DUSTIN BYFUGLIEN | 4 | 0 | 1 | 1 | -2 | 6 | JANNIK HANSEN | 3 | 0 | 1 | 1 | -3 | 0 |
| BEN EAGER | 4 | 0 | 1 | 1 | 1 | 28 | ROB DAIVSON | 1 | 0 | 1 | 1 | 0 | 0 |
| MATT WALKER | 2 | 0 | 1 | 1 | 2 | 0 | KEVIN BIEKSA | 4 | 0 | 0 | 0 | 2 | 21 |
| CRAIG ADAMS | 1 | 0 | 1 | 1 | 1 | 0 | WILLIE MITCHELL | 4 | 0 | 0 | 0 | -1 | 4 |
| DAVE BOLLAND | 4 | 0 | 0 | 0 | -5 | 10 | TAYLOR PYATT | 4 | 0 | 0 | 0 | 1 | 4 |
| COLIN FRASER | 3 | 0 | 0 | 0 | 1 | 2 | D. HORDICHUK | 4 | 0 | 0 | 0 | 0 | 2 |
| TROY BROUWER | 3 | 0 | 0 | 0 | -1 | 2 | SHANE O'BRIEN | 3 | 0 | 0 | 0 | 1 | 19 |
| AARON JOHNSON | 2 | 0 | 0 | 0 | -1 | 2 | RYAN JOHNSON | 3 | 0 | 0 | 0 | 0 | 0 |
| BRENT SOPEL | 2 | 0 | 0 | 0 | -1 | 0 | KYLE WELLWOOD | 2 | 0 | 0 | 0 | 0 | 2 |
| SAMMY PAHLSSON | 1 | 0 | 0 | 0 | 0 | 0 | L. NYCHOLAT | 1 | 0 | 0 | 0 | 0 | 0 |
| N. HJALMARSSON | 1 | 0 | 0 | 0 | -1 | 0 | JASON JAFFRAY | 1 | 0 | 0 | 0 | 0 | 0 |
| J. WISNIEWSKI | 1 | 0 | 0 | 0 | 0 | 0 | MIKE BROWN | 1 | 0 | 0 | 0 | 0 | 7 |
| JORDAN HENDRY | 1 | 0 | 0 | 0 | 0 | 0 | | | | | | | |
| JACK SKILLE | 1 | 0 | 0 | 0 | 0 | 0 | | | | | | | |

| GOALTENDER | GP | MIN | GA | SA | SV | AVG | W-L-OTL |
|----------------|----|-----|----|----|----|------|---------|
| CRISTOBAL HUET | 3 | 140 | 6 | 70 | 64 | 2.58 | 2-0-0 |
| N. KHABIBULIN | 2 | 99 | 8 | 40 | 32 | 4.87 | 0-2-0 |

| GOALTENDER | GP | MIN | GA | SA | SV | AVG | W-L-OTL |
|------------|----|-----|----|----|----|------|---------|
| R. LUONGO | 3 | 178 | 7 | 91 | 84 | 2.36 | 2-1-0 |
| C. SANFORD | 1 | 59 | 2 | 33 | 31 | 2.02 | 0-1-0 |

GATE VANCOUVER CANUCKS

ALL-TIME VERSUS VANCOUVER

| LIFETIME | GP | W | L | T | OTL | GF | GA | PTS |
|----------|-----|----|----|----|-----|-----|-----|-----|
| AT HOME | 79 | 49 | 20 | 7 | 3 | 284 | 189 | 108 |
| ON ROAD | 80 | 24 | 39 | 15 | 2 | 225 | 242 | 64 |
| TOTALS | 159 | 73 | 59 | 22 | 5 | 509 | 431 | 172 |

THE LAST TIME THE BLACKHAWKS...

| | |
|--------------------|--------------------------------------|
| LAST WIN: | December 20, 2008 (3-1 in Vancouver) |
| LAST HOME WIN: | October 19, 2008 (4-2) |
| LAST ROAD WIN: | December 20, 2008 (3-1) |
| LAST LOSS: | March 29, 2009 (0-4) |
| LAST HOME LOSS: | March 29, 2009 (0-4) |
| LAST ROAD LOSS: | February 7, 2009 (3-7) |
| LAST TIE: | November 28, 2001 (3-3 at Chicago) |
| LAST SHUTOUT WIN: | Feb. 7, 2007 (3-0 at Vancouver) |
| LAST SHUTOUT LOSS: | March 29, 2009 (0-4 in Chicago) |

RECORD BY DECADE


| Decade | Record | PCT. |
|--------|----------|------|
| 1970's | 26-19-13 | .448 |
| 1980's | 16-12-3 | .516 |
| 1990's | 20-13-5 | .526 |
| 2000's | 11-15-1 | .426 |

SEASON-BY-SEASON RECORD (SINCE 1975)

| | GP | W | L | T | OTL |
|---------|----|---|---|---|-----|
| 1975-76 | 6 | 4 | 1 | 1 | - |
| 1976-77 | 6 | 1 | 4 | 1 | - |
| 1977-78 | 6 | 2 | 3 | 1 | - |
| 1978-79 | 8 | 1 | 3 | 4 | - |
| 1979-80 | 4 | 1 | 1 | 2 | - |
| 1980-81 | 4 | 2 | 2 | 0 | - |
| 1981-82 | 3 | 1 | 2 | 0 | - |
| 1982-83 | 3 | 0 | 1 | 2 | - |
| 1983-84 | 3 | 2 | 1 | 0 | - |
| 1984-85 | 3 | 2 | 1 | 0 | - |
| 1985-86 | 3 | 3 | 0 | 0 | - |
| 1986-87 | 3 | 1 | 1 | 1 | - |
| 1987-88 | 3 | 2 | 1 | 0 | - |
| 1988-89 | 3 | 1 | 2 | 0 | - |
| 1989-90 | 3 | 2 | 1 | 0 | - |
| 1990-91 | 3 | 2 | 1 | 0 | - |
| 1991-92 | 3 | 1 | 2 | 0 | - |

| | GP | W | L | T | OTL |
|---------------|----------------------|-----------|-----------|-----------|----------|
| 1992-93 | 4 | 2 | 1 | 1 | - |
| 1993-94 | 4 | 1 | 3 | 0 | - |
| 1994-95 | 4 | 4 | 0 | 0 | - |
| 1995-96 | 4 | 2 | 1 | 1 | - |
| 1996-97 | 4 | 0 | 2 | 2 | - |
| 1997-98 | 4 | 4 | 0 | 0 | - |
| 1998-99 | 4 | 2 | 1 | 1 | - |
| 1999-00 | 4 | 2 | 2 | 0 | 0 |
| 2000-01 | 4 | 3 | 1 | 0 | 0 |
| 2001-02 | 4 | 2 | 1 | 1 | 0 |
| 2002-03 | 4 | 1 | 3 | 0 | 0 |
| 2003-04 | 4 | 1 | 1 | 0 | 2 |
| 2004-05 | - SEASON CANCELLED - | | | | |
| 2005-06 | 4 | 0 | 3 | 0 | 1 |
| 2006-07 | 4 | 1 | 2 | 0 | 1 |
| 2007-08 | 4 | 1 | 2 | 0 | 1 |
| 2008-09 | 4 | 2 | 2 | 0 | 0 |
| TOTALS | 159 | 73 | 59 | 22 | 5 |

OPPONENTS



2008-09 SEASON HIGHLIGHT

Patrick Kane scored his first-career hat trick in Game 6 of the 2009 Western Conference Semifinal May 11 against Vancouver.



WASHINGTON CAPITALS



BRUCE BOUDREAU



ALEXANDER OVECHKIN



CLUB INFORMATION

Founded: 1974-75
 Home Arena: Verizon Center (18,277)
 Phone: 202-266-2200
 Fax: 202-266-2210
 Address: 601 F Street, NW, Washington, DC 20004
 Web Site: washingtoncapitals.com
 Stanley Cups: none
 Chairman and Majority Owner: Ted Leonsis
 President and Owner: Dick Patrick
 Vice President and General Manager: George McPhee
 Head Coach: Bruce Boudreau
 Assistant Coaches: Dean Evason, Bob Woods
 Sr. Director of Media Relations: Nate Ewell
 Asst. Director of Media Relations: Paul Rovnak
 2008-09 Record: 50-24-8 (108 points)
 2008-09 Finish: 1st, Southeast Division
 2008-09 Playoffs: E. Conf. Semifinals (def. by Pittsburgh, 4-3)

BROADCAST TEAMS

Television Play-by-Play: Joe Beninati
 Television Color Analyst: Craig Laughlin
 Radio Play-by-Play: Steve Kolbe
 Radio Color Analyst: Ken Sabourin

2009-2010 MEETING(S):

March 14.....at Chicago

2008-09 RESULTS

| DATE | LOCATION | SCORE | GOALTENDERS | GW/SO GOAL |
|----------|---------------|-------|-------------------------------|------------|
| 10-11-08 | AT WASHINGTON | 2-4 L | THEODORE (W) / KHABIBULIN (L) | LAICH |

| BLACKHAWKS | GP | G | A | PTS | +/- | PIM | WASHINGTON | GP | G | A | PTS | +/- | PIM |
|------------------|----|---|---|-----|-----|-----|----------------|----|---|---|-----|-----|-----|
| KRIS VERSTEEG | 1 | 1 | 0 | 1 | 0 | 0 | ALEX OVECHKIN | 1 | 2 | 0 | 2 | 2 | 2 |
| JACK SKILLE | 1 | 1 | 0 | 1 | 0 | 0 | BROOKS LAICH | 1 | 1 | 0 | 1 | 1 | 0 |
| JONATHAN TOEWS | 1 | 0 | 1 | 1 | 0 | 0 | MATT BRADLEY | 1 | 1 | 0 | 1 | 2 | 0 |
| MARTIN HAVLAT | 1 | 0 | 1 | 1 | 1 | 0 | TOM POTI | 1 | 0 | 1 | 1 | 1 | 0 |
| DAVE BOLLAND | 1 | 0 | 1 | 1 | 0 | 0 | JEFF SCHULTZ | 1 | 0 | 1 | 1 | 1 | 0 |
| ANDREW LADD | 1 | 0 | 1 | 1 | 1 | 0 | A. SEMIN | 1 | 0 | 1 | 1 | 0 | 0 |
| DUNCAN KEITH | 1 | 0 | 0 | 1 | 0 | 0 | DAVID STECKEL | 1 | 0 | 1 | 1 | 1 | 4 |
| BRIAN CAMPBELL | 1 | 0 | 0 | 0 | -2 | 0 | D.BRASHEAR | 1 | 0 | 1 | 1 | 1 | 0 |
| PATRICK SHARP | 1 | 0 | 0 | 0 | -3 | 2 | MIKE GREEN | 1 | 0 | 0 | 0 | 2 | 2 |
| PATRICK KANE | 1 | 0 | 0 | 0 | -3 | 0 | SERGEI FEDOROV | 1 | 0 | 0 | 0 | 0 | 0 |
| BRENT SOPEL | 1 | 0 | 0 | 0 | -3 | 0 | S. MORRISONN | 1 | 0 | 0 | 0 | 1 | 2 |
| BRENT SEABROOK | 1 | 0 | 0 | 0 | 4 | 0 | JOHN ERSKINE | 1 | 0 | 0 | 0 | 0 | 0 |
| JORDAN HENDRY | 1 | 0 | 0 | 0 | 1 | 0 | MILAN JURCINA | 1 | 0 | 0 | 0 | -1 | 2 |
| DUSTIN BYFUGLIEN | 1 | 0 | 0 | 0 | -2 | 0 | N. BACKSTROM | 1 | 0 | 0 | 0 | 1 | 0 |
| ADAM BURISH | 1 | 0 | 0 | 0 | 0 | 2 | T. FLEISCHMANN | 1 | 0 | 0 | 0 | -1 | 0 |
| COLIN FRASER | 1 | 0 | 0 | 0 | 0 | 0 | M. NYLANDER | 1 | 0 | 0 | 0 | -1 | 0 |
| MATT WALKER | 1 | 0 | 0 | 0 | -1 | 0 | VIKTOR KOZLOV | 1 | 0 | 0 | 0 | 1 | 0 |
| CRAIG ADAMS | 1 | 0 | 0 | 0 | 0 | 0 | CHRIS CLARK | 1 | 0 | 0 | 0 | -1 | 0 |

| GOALTENDER | GP | MIN | GA | SA | SV | AVG | W-L-OTL |
|---------------|----|-----|----|----|----|------|---------|
| N. KHABIBULIN | 1 | 59 | 4 | 34 | 30 | 4.08 | 0-1-0 |

| GOALTENDER | GP | MIN | GA | SA | SV | AVG | W-L-OTL |
|---------------|----|-----|----|----|----|------|---------|
| JOSE THEODORE | 1 | 60 | 2 | 21 | 19 | 2.00 | 1-0-0 |

OPPONENTS

GATE WASHINGTON CAPITALS

ALL-TIME VERSUS WASHINGTON

| LIFETIME | GP | W | L | T | OTL | GF | GA | PTS |
|----------|----|----|----|----|-----|-----|-----|-----|
| AT HOME | 41 | 23 | 12 | 6 | 0 | 156 | 120 | 52 |
| ON ROAD | 43 | 16 | 22 | 5 | 0 | 133 | 152 | 37 |
| TOTALS | 84 | 39 | 34 | 11 | 0 | 289 | 272 | 89 |

THE LAST TIME THE BLACKHAWKS...

| | |
|--------------------|--------------------------------------|
| LAST WIN: | March 19, 2008 (5-0 in Chicago) |
| LAST HOME WIN: | March 19, 2008 (5-0) |
| LAST ROAD WIN: | January 10, 2006 (4-3, SO) |
| LAST LOSS: | October 11, 2008 (2-4 in Washington) |
| LAST HOME LOSS: | February 15, 2004 (0-4) |
| LAST ROAD LOSS: | October 11, 2008 (2-4) |
| LAST TIE: | November 15, 2002 (2-2 in Chicago) |
| LAST SHUTOUT WIN: | March 19, 2008 (5-0 in Chicago) |
| LAST SHUTOUT LOSS: | Feb. 15, 2004 (0-4 in Chicago) |

RECORD BY DECADE

| Decade | Record | PCT. |
|--------|---------|------|
| 1970's | 14-7-3 | .583 |
| 1980's | 10-16-5 | .323 |
| 1990's | 10-8-2 | .500 |
| 2000's | 5-3-1 | .611 |

SEASON-BY-SEASON RECORD (SINCE 1975)

| | GP | W | L | T | OTL |
|---------|----|---|---|---|-----|
| 1975-76 | 4 | 2 | 2 | 0 | - |
| 1976-77 | 4 | 2 | 1 | 1 | - |
| 1977-78 | 4 | 3 | 0 | 1 | - |
| 1978-79 | 4 | 2 | 1 | 1 | - |
| 1979-80 | 4 | 2 | 2 | 0 | - |
| 1980-81 | 4 | 1 | 1 | 2 | - |
| 1981-82 | 3 | 2 | 1 | 0 | - |
| 1982-83 | 3 | 0 | 2 | 1 | - |
| 1983-84 | 3 | 1 | 1 | 1 | - |
| 1984-85 | 3 | 0 | 3 | 0 | - |
| 1985-86 | 3 | 1 | 2 | 0 | - |
| 1986-87 | 3 | 1 | 1 | 1 | - |
| 1987-88 | 3 | 1 | 2 | 0 | - |
| 1988-89 | 3 | 1 | 2 | 0 | - |
| 1989-90 | 3 | 2 | 1 | 0 | - |
| 1990-91 | 3 | 3 | 0 | 0 | - |
| 1991-92 | 2 | 2 | 0 | 0 | - |

| | GP | W | L | T | OTL |
|---------|----------------------|----|----|----|-----|
| 1992-93 | 3 | 1 | 1 | 1 | - |
| 1993-94 | 2 | 0 | 2 | 0 | - |
| 1994-95 | - DID NOT PLAY - | | | | |
| 1995-96 | 2 | 1 | 1 | 0 | - |
| 1996-97 | 2 | 2 | 0 | 0 | - |
| 1997-98 | 2 | 0 | 2 | 0 | - |
| 1998-99 | 2 | 1 | 1 | 0 | - |
| 1999-00 | 2 | 0 | 1 | 1 | 0 |
| 2000-01 | 2 | 2 | 0 | 0 | 0 |
| 2001-02 | 1 | 0 | 1 | 0 | 0 |
| 2002-03 | 1 | 0 | 0 | 1 | 0 |
| 2003-04 | 2 | 1 | 1 | 0 | 0 |
| 2004-05 | - SEASON CANCELLED - | | | | |
| 2005-06 | 1 | 1 | 0 | 0 | 0 |
| 2006-07 | - DID NOT PLAY - | | | | |
| 2007-08 | 1 | 1 | 0 | 0 | 0 |
| 2008-09 | 1 | 0 | 1 | 0 | 0 |
| TOTALS | 84 | 39 | 34 | 11 | 0 |

OPPONENTS

2008-09 SEASON HIGHLIGHT

Kris Versteeg notched the first goal of the 2008-09 season at Washington on Oct. 11.



CHICAGO STADIUM HISTORY

Opened on March 28, 1929, the Chicago Stadium served host to numerous sporting events, concerts and political conventions. Built at a cost of \$7 million, the Madhouse on Madison served as the home of the Chicago Bulls (1967-1994) and the Chicago Blackhawks (1929-1994) through the end of their respective seasons in 1994.

Over the years, the Stadium played host to the NBA, the NHL, the NASL and MISL, and even the NFL. On Dec. 15, 1930, the Chicago Bears and the St. Louis Cardinals played the NFL's first indoor football game on an 80-yard field. The game, played as an exhibition contest that the Bears won 9-7, served as a charity game to aid those affected by the Great Depression. Just over two years later, on Dec. 18, 1932, the Bears returned to play the Portsmouth (Ohio) Spartans in the 1932 NFL Championship Game. In front of 11,198 fans, Bronko Nagurski found Red Grange on a two-yard touchdown pass to help lead the Bears to a 9-0 win and claim the NFL Championship.

For 65 years, the Chicago Blackhawks called historic Chicago Stadium home. After playing their inaugural season at International Amphitheatre in 1966-67, the Chicago Bulls moved to the west side in the fall of 1967. Between the two teams, the Stadium hosted 10 Stanley Cup Finals and three NBA Finals. The Stadium, which was located at 1800 W. Madison Street, was demolished in February of 1995.



CHICAGO STADIUM FACTS & FIGURES

| | |
|-----------------------------------|--|
| Seating capacity: | 18,676 for basketball and 17,317 for hockey |
| First sporting event: | Tommy Loughran defended his light heavyweight title against Mickey Walker before 14,554 fans on March 28, 1929 |
| First Bulls game: | The Los Angeles Lakers defeated the Bulls 107-105 on Oct. 17, 1967 |
| Last Bulls game: | Game 6 of the Eastern Conference Semifinals, a 93-79 Bulls win over the New York Knicks on May 20, 1994 |
| Largest Bulls game: | 21,652 on April 8, 1977 against the Houston Rockets |
| First Blackhawks game: | 3-1 victory over the Pittsburgh Pirates on Dec. 15, 1929 |
| Last Blackhawks game: | Game 6 of the Conference Quarterfinals, a 1-0 defeat to the Toronto Maple Leafs on April 28, 1994 |
| Largest Blackhawks game: | 20,069 on April 10, 1982 versus the Minnesota North Stars |
| Championships won at the Stadium: | 1934 Stanley Cup, 1938 Stanley Cup, 1992 NBA Finals |


- Site of the 1973 and 1988 NBA All-Star Games, and the NHL All-Star Game in 1948, 1961, 1974 and 1991
- Hosted the funeral of Chicago Mayor Anton J. Cermak on March 10, 1933
- Hosted the Democratic National Convention in 1932, 1940 and 1944, as well as the Republican National Convention in 1932 and 1944
- Home of the "famous" 3,663-pipe Barton organ
- Was the first major arena equipped with an air conditioning system

TRADITION

*Bobby
Lindgren #9
Hof F 1983*



RETIRED SWEATERS




SEASONS WITH BLACKHAWKS: 22 (1958-1980)

SWEATER RETIRED: October 19, 1980 at Chicago Stadium.

BLACKHAWKS CAREER HIGHLIGHTS: Played his entire 22-year career with the Blackhawks ... Led the Blackhawks to the 1961 Stanley Cup and paced the team in scoring throughout the playoffs ... Four-time Art Ross Trophy winner (1964, 1965, 1967 & 1968) ... Two-time Hart Trophy Winner (1967 & 1968) ... Two-time Lady Bing Trophy winner (1967 & 1968) ... Lester Patrick Trophy winner (1976) ... Six-time First Team All-Star (1962, 1963, 1964, 1966, 1967 & 1968) ... Only player in NHL history to win the Art Ross, Hart, and Lady Bing Trophies in the same season (1966-67 & 1967-68) ... Two-Time Second Team All-Star (1965 & 1970 ... Hawks all-time assists leader (926) ... Hawks all-time points leader (1,467) ... Second to Bobby Hull in goals (541) ... Blackhawks' leader in games played (1,394) ... Hockey Hall of Fame inductee (1983) ... Blackhawks' captain in 1975-76 & 1976-77 ... First Czechoslovakian-born player in the NHL ... Member of the famous "Scooter Line" with Ken Wharram and Ab McDonald, and later Doug Mohns ... Named a Blackhawks Ambassador in a ceremony with Bobby Hull at the United Center on March 7, 2008.

STOSH



SEASONS WITH BLACKHAWKS: 15 (1957-1972)

SWEATER RETIRED: December 18, 1983 at Chicago Stadium



BLACKHAWKS CAREER HIGHLIGHTS: Led the Blackhawks to the 1961 Stanley Cup ... Arguably the best left winger in NHL history ... Three-time Art Ross Trophy winner (1960, 1962 & 1966) ... Two-Time Hart Trophy Winner (1965 & 1966) ... Lady Bing Trophy winner (1965) ... 10-time First Team All-Star (1960, 1962, 1964, 1965, 1966, 1967, 1968, 1969, 1970 & 1972) ... Two-time Second Team All-Star (1963 & 1971) ... Lester Patrick Award winner (1969) ... Blackhawks all-time goals leader (604) ... Second to Stan Mikita in games played (1,036) ... Fourth in team history in assists (549) ... Second to Stan Mikita in points (1,153) ... 13-consecutive seasons with 30-or-more goals (1959-1972) ... First player in NHL history to score more than 50 goals in a single season (1966) ... reached the 50-goal plateau five times in his career (1961-62, 1965-66, 1966-67, 1968-69 & 1971-72) ... Hockey Hall of Fame inductee (1983) ... When son, Brett, was named the Hart Trophy winner in 1991, they became the first father-son combination in NHL History to win the award ... Named a Blackhawks Ambassador in a ceremony with Stan Mikita at the United Center on March 7, 2008.

TRADITION

GOLDEN JET



RETIRED SWEATERS



SEASONS WITH BLACKHAWKS: 10 (1957-1967)


SWEATER RETIRED: November 20, 1988 at Chicago Stadium.

BLACKHAWKS CAREER HIGHLIGHTS: Led the Blackhawks to the 1961 Stanley Cup, posting two shutouts and starting all 12 playoff games ... Three-time Vezina Trophy winner (1963, 1967 & 1969) ... Conn Smythe Trophy winner with St. Louis (1968) ... Played in 503 consecutive games (an NHL record) - all without wearing a face mask ... 363 of those games were with the Blackhawks ... Recipient of the Calder Memorial Trophy with Detroit (1955-56) ... Seven-time First Team All-Star, five with the Blackhawks (1958, 1960, 1963, 1964, 1966) ... Three-time Second Team All-Star (1961, 1962 & 1967) ... Posted a record of 275-229-106 with 51 shutouts during his time in Chicago ... played in a record 13 NHL All-Star Games from 1955-69 ... Hockey Hall of Fame inductee (1975) ... completed his NHL career with 407 wins and 84 shutouts.

MR. GOALIE



GATE RETIRED SWEATERS



SEASONS WITH BLACKHAWKS: 15 (1969-1984)



SWEATER RETIRED: November 20, 1988 at Chicago Stadium.

BLACKHAWKS CAREER HIGHLIGHTS: Played all but one of his seasons during his professional career with the Blackhawks ... Three-Time Vezina Trophy winner (1970, 1972 & 1974) ... Calder Memorial Trophy winner (1970) ... Three-time First Team All-Star (1970, 1972 & 1980) ... Two-time Second Team All-Star (1973 & 1974) ... Hawks all-time shutouts leader (74) ... Set a team and NHL record with 15 shutouts during the 1969-70 season ... Seven-consecutive seasons with 30-plus wins (1969-1976) ... Blackhawks career wins leader (418) ... Appeared in six NHL All-Star Games (1970-74 & 1980) ... Compiled a record of 423-306-151, which ranks eighth in NHL history ... His 76 career shutouts also ranks eighth in NHL history ... Hockey Hall of Fame inductee (1988) ... joined his brother, Phil, in the Hockey Hall Fame ... Named a Blackhawks Ambassador in a ceremony at the United Center on March 19, 2008.

TONY O

TRADITION

RETIRED SWEATERS





SEASONS WITH BLACKHAWKS: 24 - Player, 12 (1980-1990, 1995-1997); Head Coach, 2 (2006-2008); Assistant Coach, 9 (1997-2006)

SWEATER RETIRED: March 19, 1998 at United Center.

BLACKHAWKS CAREER HIGHLIGHTS: Played 12 of his 17-year NHL career with the Blackhawks ... NHL Second Team All-Star (1983) ... Fourth in team history in goals (377) and second in assists (719) ... Tallied 61 goals and 84 assists (145 points) in 131 playoff games ... Blackhawks' first-round pick (third overall) in the 1980 NHL Entry Draft ... Became the second Blackhawk in team history to record 100-plus points in a season (119) in 1981-82 ... Compiled three 100-point seasons as a Blackhawk ... Holds the Blackhawks single-season assists record (87; 1981-82 & 1987-88), as well as the team's single-season points standard (131; 1987-88) ... Made seven appearances in the NHL All-Star Game ... His 1,338 career points ranks 22nd in NHL history ... In Stanley Cup competition, his 175 points (66 G, 109 A) in 169 games ranks 12th in NHL history ... Hockey Hall of Fame inductee (2000) ... Named a Blackhawks Ambassador November 13, 2008.

SAVY 



SEASONS WITH BLACKHAWKS: 13 (1955-1968)


SWEATER RETIRED: November 12, 2008 at United Center.

BLACKHAWKS CAREER HIGHLIGHTS: Led the Blackhawks to the 1961 Stanley Cup, recording 3 goals and 12 assists in 12 playoff games... Played all but one season of his NHL career with the Blackhawks... Three-time Norris Trophy winner (1963, 1964 & 1965)... Five-time NHL First-Team All-Star (1963, 1964, 1965, 1966 & 1967)... Blackhawks captain from 1961 to 1968... Played in 376 consecutive regular-season games between 1956 & 1961)... Ranks sixth in team history in assists (400) and eleventh in games played (821)... Earned a career 1,205 career penalty minutes with the Blackhawks, then a team record ... Three-time NHL Second-Team All-Star (1960, 1961 & 1962)... Ranks sixth in team postseason history with 52 career assists... Hockey Hall of Fame inductee (1975)... Completed his career with 80 goals, 418 assists and 1,251 penalty minutes.

PETE



RETIRED SWEATERS



SEASONS WITH BLACKHAWKS: 13 - Player, 11 (1969-1980); Head Coach, 2 (1980-1982); Assistant Coach (1980)

SWEATER RETIRED: November 12, 2008 at United Center.

BLACKHAWKS CAREER HIGHLIGHTS: Played all 11 seasons of his NHL career with the Blackhawks... Held title of team captain for four seasons (1976-1980)... Appeared in two NHL All-Star Games... Set then-team record with 213 penalty minutes in his rookie season (1971-72)... Retired with 1,442 career penalty minutes, then a team record... Earned a +170 career plus/minus rating... Played in 68 career playoff games, drawing 164 penalty minutes... Set then-team record with 63 penalty minutes in one playoff year (1971)... Scored a career 139 points (14 goals, 125 assists) in 589 games... Named the Blackhawks' head coach in 1980 after previously serving as an assistant coach... Co-founder and first president of Blackhawks Alumni Association.

MAGGIE





THROUGH THE YEARS

HEAD COACHES

| | |
|------------------------|--------------|
| Peter Muldoon | 1926-27 |
| Barney Stanley | 1927-28 |
| Hugh Lehman | 1927-28 |
| Herb Gardiner | 1928-29 |
| Tom Shaughnessy | 1929-30 |
| Bill Tobin | 1929-32 |
| Dick Irvin | 1930-32 |
| Emil Iverson | 1932-33 |
| Godfrey Matheson | 1932-33 |
| Tom Gorman | 1933-34 |
| Clem Loughlin | 1934-37 |
| Bill Stewart | 1937-39 |
| Paul Thompson | 1938-45 |
| John Gottselig | 1944-48 |
| Charles Conacher | 1948-50 |
| Ebbie Goodfellow | 1950-52 |
| Sid Abel | 1952-54 |
| Frank Eddolls | 1954-55 |
| Tommy Ivan | 1956-58 |
| Rudy Pilous | 1957-63 |
| Billy Reay | 1963-77 |
| Bob Pulford | 1977-00 |
| Bill White | 1976-77 |
| Eddie Johnston | 1979-80 |
| Keith Magnuson | 1980-82 |
| Orval Tessier | 1982-85 |
| Bob Murdoch | 1987-88 |
| Mike Keenan | 1988-92 |
| Darryl Sutter | 1992-95 |
| Craig Hartsburg | 1995-98 |
| Dirk Graham | 1998-99 |
| Lorne Molleken | 1998-00 |
| Alpho Suhonen | 2000-01 |
| Brian Sutter | 2001-04 |
| Trent Yawney | 2005-07 |
| Denis Savard | 2006-08 |
| Joel Quenneville | 2008-Present |

CAPTAINS

| | |
|-------------------------|------------------|
| Dick Irvin | 1926-29 |
| Duke Dutkowski | 1929-30 |
| Ty Arbour | 1930-31 |
| Cyclone Wentworth | 1931-32 |
| Helge Bostrom | 1932-33 |
| Chuck Gardiner | 1933-34 |
| John Gottselig | 1935-40 |
| Earl Seibert | 1940-42 |
| Doug Bentley | 1942-44, 1949-50 |
| Clint Smith | 1944-45 |
| John Mariucci | 1945-46 |
| Red Hamill | 1946-47 |
| John Mariucci | 1947-48 |
| Gaye Stewart | 1948-49 |
| Jack Stewart | 1950-52 |
| Bill Gadsby | 1952-54 |
| Gus Mortson | 1954-57 |
| Ed Litzemberger | 1958-61 |
| Pierre Pilote | 1961-68 |
| Pat Stapleton | 1969-70 |
| Pit Martin | 1975-77 |
| Stan Mikita | 1975-77 |
| Keith Magnuson | 1976-80 |
| Terry Ruskowski | 1979-82 |
| Darryl Sutter | 1982-87 |
| Bob Murray | 1985-86 |
| Denis Savard | 1988-89 |
| Dirk Graham | 1988-95 |
| Chris Chelios | 1995-99 |
| Doug Gilmour | 1999-00 |
| Tony Amonte | 2000-02 |
| Alex Zhamnov | 2002-04 |
| Adrian Aucoin | 2005-07 |
| Martin Lapointe | 2005-07 |
| Jonathan Toews | 2008-Present |

GENERAL MANAGERS

| | |
|---------------------------|--------------------------------------|
| Frederic McLaughlin | 1926-42 |
| Bill Tobin | 1942-54 |
| Tommy Ivan | 1954-77 |
| Bob Pulford | 1977-90; 1993-97; 1999-2000; 2003-05 |
| Mike Keenan | 1990-93 |
| Bob Murray | 1997-99 |
| Mike Smith | 2000-03 |
| Dale Tallon | 2005-09 |
| Stan Bowman | 2009-Present |

EARL SEIBERT CAPTAIN 1940-42



TRADITION



TROPHY WINNERS

ART ROSS TROPHY

LEADING SCORER - REGULAR SEASON


- 1943 Doug Bentley
- 1946 Max Bentley
- 1947 Max Bentley
- 1949 Roy Conacher
- 1960 Bobby Hull
- 1962 Bobby Hull
- 1964 Stan Mikita
- 1965 Stan Mikita
- 1966 Bobby Hull
- 1967 **Stan Mikita**
- 1968 Stan Mikita



HART MEMORIAL TROPHY

MOST VALUABLE PLAYER

- 1946 Max Bentley
- 1954 Al Rollins
- 1965 **Bobby Hull**
- 1966 Bobby Hull
- 1967 Stan Mikita
- 1968 Stan Mikita



JAMES NORRIS TROPHY

TOP DEFENSEMAN

- 1963 Pierre Pilote
- 1964 **Pierre Pilote**
- 1965 Pierre Pilote
- 1982 Doug Wilson
- 1993 Chris Chelios
- 1996 Chris Chelios




TRADITION

GATE TROPHY WINNERS

FRANK J. SELKE TROPHY

OUTSTANDING DEFENSIVE FORWARD


- 1986 Troy Murray
- 1991 Dirk Graham



VEZINA TROPHY

OUTSTANDING GOALTENDER

- 1932 Charles Gardiner
- 1934 Charles Gardiner
- 1935 Lorne Chabot
- 1963 Glenn Hall
- 1967 Glenn Hall
- Denis De Jordy
- 1970 Anthony Esposito
- 1972 Anthony Esposito
- Gary Smith
- 1974 Anthony Esposito*
- 1991 Ed Belfour
- 1993 Ed Belfour




* Shared with Philadelphia's Bernie Parent.

CALDER MEMORIAL TROPHY

OUTSTANDING ROOKIE

- 1936 Mike Karakas
- 1938 Carl Dahlstrom
- 1955 Ed Litzenberger
- 1960 William Hay
- 1970 Anthony Esposito
- 1983 Steve Larmer
- 1991 Ed Belfour
- 2008 Patrick Kane



TRADITION



TROPHY WINNERS

LADY BYNG MEMORIAL TROPHY

SPORTSMANSHIP & GENTLEMANLY PLAYER

- 1936 Elwin Romnes
- 1943 Max Bentley
- 1944 Clint Smith
- 1945 **Bill Mosienko**
- 1964 Ken Wharram
- 1965 Bobby Hull
- 1967 Stan Mikita
- 1968 Stan Mikita



BILL MASTERTON TROPHY

PERSEVERANCE, SPORTSMANSHIP & DEDICATION


- 1970 **Pit Martin**
- 2004 Bryan Berard



WILLIAM JENNINGS TROPHY

GOALTENDER ON TEAM WITH FEWEST G.A.

- 1991 **Ed Belfour**
- 1993 Ed Belfour
- Jimmy Waite
- 1995 Ed Belfour



TRADITION



LESTER PATRICK TROPHY

OUTSTANDING SERVICE TO HOCKEY IN THE USA

- 1967 James Norris
- 1969 Robert M. Hull
- 1972 James D. Norris
- 1975 **Thomas N. Ivan**
- 1976 Stanley Mikita
- 1978 William W. Wirtz
- 1985 Arthur M. Wirtz



JACK ADAMS AWARD

COACH CONTRIBUTIONS TO TEAM SUCCESS

- 1983 Orval Tessier



CAMPBELL BOWL

- 1992 Chicago Blackhawks



PRESIDENT'S TROPHY

- 1991 Chicago Blackhawks



TRADITION

STANLEY CUP CHAMPIONSHIPS

NATIONAL HOCKEY LEAGUE CHAMPIONS

1934

NATIONAL HOCKEY LEAGUE CHAMPIONS

REGULAR SEASON RECORD: 20-17-11

PLAYOFF RECORD: 13-6

QUARTERFINALS: against the Montreal Canadiens.

Chicago won total-goals series, 4-3

SEMIFINALS: against the Montreal Maroons. Chicago won total-goals series, 6-2


FINALS: against the Detroit Red Wings. Chicago won best-of-five series, 3-1

HEAD COACH: Tom Gorman

ROSTER: Charlie Gardiner in goal; Clarence "Taffy" Abel, Lionel Conacher, Art Couler, and Rojer Jenkins on defense; and Elywn "Doc" Romnes, Johnny Gottselig, Harold "Mush" March, Rosario Couture, Louis Trudel, Paul Thompson, Leroy Goldsworthy, Don McFayden, Tommy Cook, John Sheppard, Bill Kendall and Jack Leswick as forwards.

NOTES:

- Stanley Cup Winning Goal – Harold "Mush" March in 30:05 of overtime against Detroit, Score 1-0, Series Win 3-1
- Charlie Gardiner won his second Vezina Trophy with his 1.73 goals-against average. He suffered a brain hemorrhage and died at age 29, on June 13, 1934, due to brain surgery complications, just eight weeks after the team won the Stanley Cup.



CHICAGO BLACK HAWKS
NATIONAL HOCKEY LEAGUE
1933-1934

Back Row Left To Right - W. C. Cahill, Asst. Trainer; Abel, Couture, Trudel, Conacher, Thompson, Tommy Gorman, Manager; Goldsworthy, Couler, Jenkins, McFayden, Leswick
Front Row Left To Right - Starks, Cook, Romnes, Gottselig, March, Sheppard, Gardiner, E. F. Feulich, Trainer

STANLEY CUP CHAMPIONSHIPS

NATIONAL HOCKEY LEAGUE CHAMPIONS

1938

NATIONAL HOCKEY LEAGUE CHAMPIONS

REGULAR SEASON RECORD: 14-25-9

PLAYOFF RECORD: 7-3

QUARTERFINALS: against the Montreal Canadiens.

Chicago won best-of-3 series 2-1

SEMIFINALS: against The New York Americans. Chicago won best-of-3 series 2-1


FINALS: against Toronto. Chicago won best-of-5 series 3-1

HEAD COACH: Bill Stewart

ROSTER: Mike Karakas, Paul Goodman, and Alfie Moore in goal; Earl Seibert, Art Wiebe, Bill Macson, and Virgil Johnson, on defense; and as forwards, the team had called upon Johnny Gottselig, Elwyn Dahlstrom, Louis Trudel, Paul Thompson, Bert Connelly, and Pete Palangio, who had been filling in for the injured Mush March.

NOTES:

- Stanley Cup Winning Goal – Carl Voss in 16:45 of 2nd period against Toronto, Score 4-1, Series Win 3-1
- April 3, 1938 - Alfie Moore plays his one and only game as a Blackhawk against Toronto in a Stanley Cup game and helps the team beat the Maple Leafs, 3-1.



1938 STANLEY CUP CHAMPIONS

Top Row: Earl Seibert, Trainer Ed. Fraelich, Paul Thompson, Pete Palangio, Art. Wiebe, Cully Dahlstrom
Center Row: Mike Karakas, Oscar Hansen, Vic Heyliger, Bill Kendall, Alex Levinsky, Doc. Zarnes
Bottom Row: Arty Berka, Lewis Trudell, Glenn Brydson, Manager Bill Stewart, Johnny Gottselig, "Mush" March

TRADITION

STANLEY CUP CHAMPIONSHIPS

NATIONAL HOCKEY LEAGUE CHAMPIONS

1961

NATIONAL HOCKEY LEAGUE CHAMPIONS

REGULAR SEASON RECORD: 29-24-17

PLAYOFF RECORD: 8-4

SEMIFINALS: against Montreal. Chicago won best-of-seven series, 4-2

FINALS: against Detroit. Chicago won best-of-seven series, 4-2

HEAD COACH: Rudy Pilous

ROSTER: Glenn Hall in goal; Pierre Pilote, Dollard St.


Laurent, Jack Evans, Elmer Vasco, Al Arbour, and Wayne

Hillman on Defense; and Forwards Bobby Hull, Stan Mikita,

Murray Balfour, Ken Wharram, Bill Hay, Eric Nesterenko, Ab McDonald, Ed Litzenberger, Ron Murphy, Tod Sloan, Reg Fleming, Chico Maki, Wayne Hicks, and Earl Balfour.


NOTES:

- Stanley Cup Winning Goal – Ab McDonald in 18:49 of 2nd period against Detroit; score: 5-1.
- In Game 3 of the semifinals, Murray Balfour scored the game-winning-goal on a power play at 52:12 in overtime to defeat the Montreal Canadiens, 2-1. The Canadiens' coach Hector "Toe" Blake took a swing at referee Dalton McArthur due to the outcome of the game.



TRADITION

**CHICAGO BLACK HAWKS
WORLD CHAMPIONS & STANLEY CUP WINNERS
1960 - 1961**



Front row, left to right - Glenn Hall, Ed Litzenberger, Reg Fleming, Arthur M. Wirtz (Pres.), Thomas N. Ivan (Gen. Mgr.), James D. Norris (Chmn.), Rudy Pilous (Coach), Bobby Hull, Red Hay, Dennis DeJordy.
 Second row, left to right - John P. Gottsalg (Dir. of Publicity), Eric Nesterenko, Dollard St. Laurent, Earl Balfour, Elmer Vasco, Ab McDonald, Al Arbour, Jack Evans, Wayne Hillman, Michael Wirtz (V. Pres.)
 Third row, left to right - Nick Gaven (Trainer), Murray Balfour, Pierre Pilote, Chico Maki, Stan Mikita, Ron Murphy, Wayne Hicks, Tod Sloan, Kenny Wharram, Walter Humenuk (Equip. Mgr. and Spare Goalie).

HALL OF FAME INDUCTEES

HOCKEY HALL OF FAME

BCE PLACE, 30 YONGE STREET - TORONTO, ONTARIO, CANADA M5E 1X8 - PH: (416) 360-7735

| PLAYERS | YEARS | INDUCTED |
|---------------------|----------------|----------|
| SID ABEL | 1952-53 | 1969 |
| DOUG BENTLEY | 1939-52 | 1964 |
| MAX BENTLEY | 1940-48 | 1966 |
| GEORGE BOUCHER | 1931-32 | 1960 |
| FRANK BRIMSEK | 1949-50 | 1966 |
| WILLIAM BURCH | 1932-33 | 1974 |
| PAUL COFFEY | 1998-99 | 2004 |
| ART COULTER | 1931-36 | 1974 |
| CECIL "BABE" DYE | 1926-27 | 1970 |
| ANTHONY ESPOSITO | 1969-84 | 1988 |
| PHIL ESPOSITO | 1963-67 | 1984 |
| BILL GADSBY | 1946-54 | 1970 |
| CHARLES GARDINER | 1927-34 | 1945 |
| MICHEL GOULET | 1990-94 | 1998 |
| GLENN HALL | 1957-67 | 1975 |
| GEORGE HAY | 1926-27 | 1958 |
| BOBBY HULL | 1957-72 | 1983 |
| DICK IRVIN | 1926-29 | 1958 |
| GORDON "DUKE" KEATS | 1928-29 | 1958 |
| HUGH LEHMAN | 1926-28 | 1958 |
| TED LINDSAY | 1957-60 | 1966 |
| HARRY LUMLEY | 1951-52 | 1980 |
| DUNCAN MacKAY | 1926-28 | 1952 |
| STAN MIKITA | 1958-80 | 1983 |
| HOWIE MORENZ | 1934-36 | 1945 |
| BILL MOSIENKO | 1941-55 | 1965 |
| BERT OLMSTEAD | 1948-51 | 1985 |
| BOBBY ORR | 1976-78 | 1979 |
| PIERRE PILOTE | 1955-68 | 1975 |
| DENIS SAVARD | 1980-90, 95-97 | 2000 |
| EARL SEIBERT | 1936-44 | 1963 |
| ALLAN STANLEY | 1954-56 | 1981 |
| JOHN STEWART | 1950-52 | 1964 |

| VETERANS | YEARS | INDUCTED |
|-----------------|---------|----------|
| LIONEL CONACHER | 1933-34 | 1994 |
| ROY CONACHER | 1947-52 | 1998 |
| CLINT SMITH | 1943-46 | 1991 |
| HARRY WATSON | 1954-57 | 1994 |

| BUILDERS | INDUCTED |
|---------------------|----------|
| AL ARBOUR | 1996 |
| THOMAS N. IVAN | 1974 |
| JOHN MARIUCCI | 1985 |
| FREDERIC McLAUGHLIN | 1963 |
| JAMES D. NORRIS | 1962 |
| JAMES NORRIS | 1958 |
| RUDY PILOUS | 1985 |
| BUD POILE | 1990 |
| ARTHUR WIRTZ | 1971 |
| WILLIAM WIRTZ | 1976 |



UNITED STATES HOCKEY HALL OF FAME

801 HATTRICK AVENUE, P.O. BOX 657 - EVELETH, MN 55734 - PH: (218)-744-5167

| PLAYERS | YEARS | INDUCTED |
|-------------------|---------|----------|
| CLARENCE ABEL | 1929-34 | 1973 |
| TONY AMONTE | 1994-02 | 2009 |
| FRANK BRIMSEK | 1949-50 | 1973 |
| CARL DAHLSTROM | 1937-45 | 1973 |
| VICTOR DESJARDINS | 1930-31 | 1974 |
| VICTOR HEYLIGER | 1937-43 | 1974 |
| PHIL HOUSLEY | 2001-03 | 2004 |
| VIRGIL JOHNSON | 1937-45 | 1974 |
| MICHAEL KARAKAS | 1935-46 | 1973 |
| SAM LO PRESTI | 1940-42 | 1973 |
| JOHN MARIUCCI | 1940-48 | 1973 |
| FIDO PURPUR | 1941-45 | 1974 |

| COACHES | YEARS | INDUCTED |
|--------------------|---------|----------|
| WILLIAM J. STEWART | 1937-39 | 1982 |

| ADMINISTRATORS | INDUCTED |
|------------------|----------|
| WILLIAM W. WIRTZ | 1984 |

TRADITION



NHL ALL-STAR TEAMS 1930-2009

FIRST TEAM

GOALTENDERS

| | |
|------------------|------------------------------|
| Charlie Gardiner | 1931, 1932, 1934 |
| Lorne Chabot | 1935 |
| Glenn Hall | 1958, 1960, 1963, 1964, 1966 |
| Tony Esposito | 1970, 1972, 1980 |
| Ed Belfour | 1991, 1993 |

DEFENSEMAN

| | |
|-----------------|------------------------------|
| Lionel Conacher | 1934 |
| Earl Seibert | 1942, 1943, 1944 |
| Pierre Pilote | 1963, 1964, 1965, 1966, 1967 |
| Doug Wilson | 1982 |
| Chris Chelios | 1993, 1995, 1996 |

CENTER

| | |
|-------------|------------------|
| Max Bentley | 1946 |
| Stan Mikita | 1962, 1963, 1964 |
| | 1966, 1967, 1968 |

LEFT WING

| | |
|---------------|------------------------------|
| Paul Thompson | 1938 |
| Doug Bentley | 1943, 1944, 1947 |
| Roy Conacher | 1949 |
| Bobby Hull | 1960, 1962, 1964, 1965, 1966 |
| | 1967, 1968, 1969, 1970, 1972 |

RIGHT WING

| | |
|-------------|------------|
| Ken Wharram | 1964, 1967 |
|-------------|------------|

COACH*

| | |
|---------------|------|
| Paul Thompson | 1940 |
|---------------|------|

SECOND TEAM

GOALTENDERS

| | |
|------------------|------------------|
| Charlie Gardiner | 1933 |
| Mike Karakas | 1945 |
| Glenn Hall | 1961, 1962, 1967 |
| Tony Esposito | 1973, 1974 |
| Ed Belfour | 1995 |

DEFENSEMAN

| | |
|---------------|------------------------------------|
| Art Coulter | 1935 |
| Earl Seibert | 1936, 1937, 1938, 1939, 1940, 1941 |
| Bill Gadsby | 1953, 1954 |
| Pierre Pilote | 1960, 1961, 1962 |
| Elmer Vasko | 1963-64 |
| Pat Stapleton | 1966, 1971, 1972 |
| Bill White | 1972, 1973, 1974 |
| Doug Wilson | 1985, 1990 |
| Chris Chelios | 1991, 1997 |

CENTER

| | |
|-----------------|------------|
| Max Bentley | 1947 |
| Doug Bentley | 1949 |
| Ed Litzenberger | 1957 |
| Stan Mikita | 1965, 1970 |
| Denis Savard | 1983 |

LEFT WING

| | |
|----------------|------------|
| Paul Thompson | 1936 |
| John Gottselig | 1939 |
| Gaye Stewart | 1948 |
| Bobby Hull | 1963, 1971 |
| Dennis Hull | 1973 |

RIGHT WING

| | |
|---------------|------------|
| Bill Mosienko | 1945, 1946 |
| Bud Poile | 1948 |

COACH*

| | |
|----------------|------|
| Dick Irvin | 1931 |
| Paul Thompson | 1942 |
| John Gottselig | 1946 |

* 1946 was the last year that coaches were selected to the All-Star Teams.

ALL-STAR GAMES IN CHICAGO



2ND NHL ALL-STAR GAME, NOVEMBER 3, 1948

NHL ALL-STARS 3, TORONTO MAPLE LEAFS 1

The 2nd Annual NHL All-Star Game was a preseason match-up between the reigning champion Toronto Maple Leafs and the NHL All-Stars, which included three Blackhawks (Doug Bentley, Bud Poile and Gaye Stewart). 19-year-old Gordie Howe made the first of his 23 All-Star Game appearances in the game and received a major penalty for fighting.

DID YOU KNOW? Max Bentley, whom the Blackhawks traded to Toronto the year before, returned to Chicago as a member of the Maple Leafs. With the defeat, it was the first time Bentley departed Chicago with a loss as a member of the Leafs.

15TH NHL ALL-STAR GAME, OCTOBER 7, 1961

NHL ALL-STARS 3, CHICAGO BLACKHAWKS 1

Having won the 1961 Stanley Cup, Chicago was pitted against the NHL All-Stars led by Gordie Howe and Alex Delvecchio, who each registered a goal and an assist in the game. Eric Nesterenko tallied the lone Chicago goal in the loss.

DID YOU KNOW? Though he was part of the Stanley Cup championship team, Stan Mikita did not dress for the Blackhawks in the All-Star Game.

27TH NHL ALL-STAR GAME, JANUARY 29, 1974

WEST DIVISION ALL-STARS 6, EAST DIVISION ALL-STARS 4

With six players in the game, the Blackhawks led all teams in All-Star Game participants. A capacity crowd packed the old Chicago Stadium as Blackhawks goalie Tony Esposito earned the win in the West's come-from-behind victory.

DID YOU KNOW? At their request, Pit Martin, Dennis Hull and Jim Pappin – the members of the Blackhawks' famed MPH Line – were introduced as a line rather than individuals during pre-game introductions.

42ND NHL ALL-STAR GAME, JANUARY 19, 1991

CAMPBELL CONFERENCE 11, WALES CONFERENCE 5

Blackhawks defenseman Chris Chelios netted a goal, but St. Louis' Adam Oates (1 goal, 4 assists) and Toronto's Vincent Damphousse (4 goals) stole the show for the victorious Campbell Conference All-Stars.

DID YOU KNOW? The most famous National Anthem in Chicago Stadium history was sung before the contest. Anthem singer Wayne Messmer's vocals were nearly drowned out by the 18,472 cheering fans who were showing their support for the troops in Operation Desert Storm, which began three days earlier.

▼▲ From industry-defining index products to a flexible trading platform, CBOE is the marketplace for options.

www.cboe.com

ACCEPT NO SUBSTITUTE.

CBOE[®]

RECORDS

*Ken
S
18*





SEASON-BY-SEASON RECORD

| YEAR | COACH | GC | WON | LOST | TIED | OTL | DIV. | GF | GA | PTS |
|---------|---------------------|-----------|-----------|-----------|-----------|-----|----------|------------|------------|-----------|
| 1926-27 | Peter Muldoon | 44 | 19 | 22 | 3 | - | 3 | 115 | 116 | 41 |
| 1927-28 | Barney Stanley | 23 | 4 | 17 | 2 | - | - | 32 | 61 | 10 |
| | Hugh Lehman | 21 | 3 | 17 | 1 | - | - | 36 | 73 | 7 |
| | TOTALS | 44 | 7 | 34 | 3 | - | 5 | 68 | 134 | 17 |
| 1928-29 | Herb Gardiner | 44 | 7 | 29 | 8 | - | 5 | 33 | 85 | 22 |
| 1929-30 | Tom Shaughnessy | 21 | 10 | 8 | 3 | - | - | 61 | 53 | 23 |
| | Bill Tobin | 23 | 11 | 10 | 2 | - | - | 56 | 58 | 24 |
| | TOTALS | 44 | 21 | 18 | 5 | - | 2 | 117 | 111 | 47 |
| 1930-31 | Dick Irvin | 44 | 24 | 17 | 3 | - | 2 | 108 | 78 | 51 |
| 1931-32 | Dick Irvin | 5 | 3 | 1 | 1 | - | - | 9 | 6 | 7 |
| | Bill Tobin | 43 | 15 | 18 | 10 | - | - | 77 | 95 | 40 |
| | TOTALS | 48 | 18 | 19 | 11 | - | 2 | 86 | 101 | 47 |
| 1932-33 | Emil Iverson | 21 | 8 | 7 | 6 | - | - | 38 | 39 | 22 |
| | Godfrey Matheson | 2 | 0 | 2 | 0 | - | - | 3 | 7 | 0 |
| | Tom Gorman | 25 | 8 | 11 | 6 | - | - | 47 | 55 | 22 |
| | TOTALS | 48 | 16 | 20 | 12 | - | 4 | 88 | 101 | 44 |
| 1933-34 | TOM GORMAN | 48 | 20 | 17 | 11 | - | 2 | 88 | 83 | 51 |
| 1934-35 | Clem Loughlin | 48 | 26 | 17 | 5 | - | 2 | 118 | 88 | 57 |
| 1935-36 | Clem Loughlin | 48 | 21 | 19 | 8 | - | 3 | 93 | 92 | 50 |
| 1936-37 | Clem Loughlin | 48 | 14 | 27 | 7 | - | 4 | 99 | 131 | 35 |
| 1937-38 | BILL STEWART | 48 | 14 | 25 | 9 | - | 3 | 97 | 139 | 37 |
| 1938-39 | Bill Stewart | 21 | 8 | 10 | 3 | - | - | 50 | 54 | 19 |
| | Paul Thompson | 27 | 4 | 18 | 5 | - | - | 41 | 78 | 13 |
| | TOTALS | 48 | 12 | 28 | 8 | - | 7 | 91 | 132 | 32 |
| 1939-40 | Paul Thompson | 48 | 23 | 19 | 6 | - | 4 | 112 | 120 | 52 |
| 1940-41 | Paul Thompson | 48 | 16 | 25 | 7 | - | 5 | 112 | 139 | 39 |
| 1941-42 | Paul Thompson | 48 | 22 | 23 | 3 | - | 4 | 145 | 155 | 47 |
| 1942-43 | Paul Thompson | 50 | 17 | 18 | 15 | - | 5 | 179 | 180 | 49 |
| 1943-44 | Paul Thompson | 50 | 22 | 23 | 5 | - | 4 | 178 | 187 | 49 |
| 1944-45 | Paul Thompson | 1 | 0 | 1 | 0 | - | - | 5 | 11 | 0 |
| | John Gottselig | 49 | 13 | 29 | 7 | - | - | 136 | 183 | 33 |
| | TOTALS | 50 | 13 | 30 | 7 | - | 5 | 141 | 194 | 33 |
| 1945-46 | John Gottselig | 50 | 23 | 20 | 7 | - | 3 | 200 | 178 | 53 |
| 1946-47 | John Gottselig | 60 | 19 | 37 | 4 | - | 6 | 193 | 274 | 42 |
| 1947-48 | John Gottselig | 28 | 7 | 19 | 2 | - | - | 93 | 124 | 16 |
| | Charles Conacher | 32 | 13 | 15 | 4 | - | - | 102 | 101 | 30 |
| | TOTALS | 60 | 20 | 34 | 6 | - | 6 | 195 | 225 | 46 |
| 1948-49 | Charles Conacher | 60 | 21 | 31 | 8 | - | 5 | 173 | 211 | 50 |
| 1949-50 | Charles Conacher | 70 | 22 | 38 | 10 | - | 6 | 203 | 244 | 54 |
| 1950-51 | Ebbie Goodfellow | 70 | 13 | 47 | 10 | - | 6 | 171 | 280 | 36 |
| 1951-52 | Ebbie Goodfellow | 70 | 17 | 44 | 9 | - | 6 | 158 | 241 | 43 |
| 1952-53 | Sid Abel | 70 | 27 | 28 | 15 | - | 4 | 169 | 175 | 69 |
| 1953-54 | Sid Abel | 70 | 12 | 51 | 7 | - | 6 | 133 | 242 | 31 |
| 1954-55 | Frank Eddolls | 70 | 13 | 40 | 17 | - | 6 | 161 | 235 | 43 |
| 1955-56 | Dick Irvin | 70 | 19 | 39 | 12 | - | 6 | 155 | 216 | 50 |
| 1956-57 | Tom Ivan | 70 | 16 | 39 | 15 | - | 6 | 169 | 225 | 47 |
| 1957-58 | Tom Ivan | 33 | 10 | 17 | 6 | - | - | 55 | 81 | 26 |
| | Rudy Pilous | 37 | 14 | 22 | 1 | - | - | 108 | 121 | 29 |
| | TOTALS | 70 | 24 | 39 | 7 | - | 5 | 163 | 202 | 55 |
| 1958-59 | Rudy Pilous | 70 | 28 | 29 | 13 | - | 3 | 197 | 208 | 69 |
| 1959-60 | Rudy Pilous | 70 | 28 | 29 | 13 | - | 3 | 191 | 180 | 69 |
| 1960-61 | RUDY PILOUS | 70 | 29 | 24 | 17 | - | 3 | 198 | 180 | 75 |
| 1961-62 | Rudy Pilous | 70 | 31 | 26 | 13 | - | 3 | 217 | 186 | 75 |
| 1962-63 | Rudy Pilous | 70 | 32 | 21 | 17 | - | 2 | 194 | 178 | 81 |
| 1963-64 | Bill Reay | 70 | 36 | 22 | 12 | - | 2 | 218 | 169 | 84 |
| 1964-65 | Bill Reay | 70 | 34 | 28 | 8 | - | 3 | 224 | 176 | 76 |
| 1965-66 | Bill Reay | 70 | 37 | 25 | 8 | - | 2 | 240 | 187 | 82 |

ALL-TIME HOME/AWAY RECORD

HOME RECORD

ROAD RECORD

| YEAR | GP | W | L | T | OTL | GF | GA | PTS | GP | W | L | T | OTL | GF | GA | PTS |
|---------|----|----|----|----|-----|-----|-----|-----|----|----|----|----|-----|-----|-----|-----|
| 1926-27 | 22 | 12 | 8 | 2 | - | 64 | 47 | 26 | 22 | 7 | 14 | 1 | - | 51 | 69 | 15 |
| 1927-28 | 22 | 2 | 18 | 2 | - | 27 | 60 | 6 | 22 | 5 | 16 | 1 | - | 41 | 74 | 11 |
| 1928-29 | 22 | 3 | 13 | 6 | - | 14 | 36 | 12 | 22 | 4 | 16 | 2 | - | 19 | 49 | 10 |
| 1929-30 | 22 | 12 | 9 | 1 | - | 63 | 53 | 25 | 22 | 9 | 9 | 4 | - | 54 | 58 | 22 |
| 1930-31 | 22 | 13 | 8 | 1 | - | 63 | 39 | 27 | 22 | 11 | 9 | 2 | - | 45 | 39 | 24 |
| 1931-32 | 24 | 13 | 5 | 6 | - | 53 | 39 | 32 | 24 | 5 | 14 | 5 | - | 33 | 62 | 15 |
| 1932-33 | 24 | 12 | 7 | 5 | - | 52 | 43 | 29 | 24 | 4 | 13 | 7 | - | 36 | 58 | 15 |
| 1933-34 | 24 | 13 | 4 | 7 | - | 50 | 29 | 33 | 24 | 7 | 13 | 4 | - | 38 | 54 | 18 |
| 1934-35 | 24 | 12 | 9 | 3 | - | 60 | 42 | 27 | 24 | 14 | 8 | 2 | - | 58 | 46 | 30 |
| 1935-36 | 24 | 15 | 7 | 2 | - | 54 | 38 | 32 | 24 | 6 | 12 | 6 | - | 39 | 54 | 18 |
| 1936-37 | 24 | 8 | 13 | 3 | - | 44 | 51 | 19 | 24 | 6 | 14 | 4 | - | 55 | 80 | 16 |
| 1937-38 | 24 | 10 | 10 | 4 | - | 53 | 59 | 24 | 24 | 4 | 15 | 5 | - | 44 | 80 | 13 |
| 1938-39 | 24 | 5 | 13 | 6 | - | 49 | 59 | 17 | 24 | 7 | 15 | 2 | - | 42 | 73 | 15 |
| 1939-40 | 24 | 15 | 7 | 2 | - | 61 | 41 | 32 | 24 | 8 | 12 | 4 | - | 51 | 79 | 20 |
| 1940-41 | 24 | 11 | 10 | 3 | - | 58 | 58 | 25 | 24 | 5 | 15 | 4 | - | 54 | 81 | 13 |
| 1941-42 | 24 | 15 | 8 | 1 | - | 83 | 66 | 31 | 24 | 7 | 15 | 2 | - | 62 | 89 | 16 |
| 1942-43 | 25 | 14 | 3 | 8 | - | 103 | 67 | 36 | 25 | 3 | 15 | 7 | - | 76 | 113 | 13 |
| 1943-44 | 25 | 15 | 6 | 4 | - | 98 | 75 | 34 | 25 | 7 | 17 | 1 | - | 80 | 112 | 15 |
| 1944-45 | 25 | 9 | 14 | 2 | - | 80 | 87 | 20 | 25 | 4 | 16 | 5 | - | 61 | 107 | 13 |
| 1945-46 | 25 | 15 | 5 | 5 | - | 111 | 72 | 35 | 25 | 8 | 15 | 2 | - | 89 | 106 | 18 |
| 1946-47 | 30 | 10 | 17 | 3 | - | 92 | 108 | 23 | 30 | 9 | 20 | 1 | - | 101 | 166 | 19 |
| 1947-48 | 30 | 10 | 17 | 3 | - | 92 | 104 | 23 | 30 | 10 | 17 | 3 | - | 103 | 121 | 23 |
| 1948-49 | 30 | 13 | 12 | 5 | - | 93 | 89 | 31 | 30 | 8 | 19 | 3 | - | 80 | 122 | 19 |
| 1949-50 | 35 | 13 | 18 | 4 | - | 110 | 110 | 30 | 35 | 9 | 20 | 6 | - | 93 | 134 | 24 |
| 1950-51 | 35 | 8 | 22 | 5 | - | 94 | 131 | 21 | 35 | 5 | 25 | 5 | - | 77 | 149 | 15 |
| 1951-52 | 35 | 9 | 19 | 7 | - | 79 | 108 | 25 | 35 | 8 | 25 | 2 | - | 79 | 133 | 18 |
| 1952-53 | 35 | 14 | 11 | 10 | - | 83 | 66 | 38 | 35 | 13 | 17 | 5 | - | 86 | 109 | 31 |
| 1953-54 | 35 | 8 | 21 | 6 | - | 69 | 98 | 22 | 35 | 4 | 30 | 1 | - | 64 | 144 | 9 |
| 1954-55 | 35 | 6 | 21 | 8 | - | 82 | 111 | 20 | 35 | 7 | 19 | 9 | - | 79 | 124 | 23 |
| 1955-56 | 35 | 9 | 19 | 7 | - | 75 | 103 | 25 | 35 | 10 | 20 | 5 | - | 80 | 113 | 25 |
| 1956-57 | 35 | 12 | 15 | 8 | - | 91 | 91 | 32 | 35 | 4 | 24 | 7 | - | 78 | 134 | 15 |
| 1957-58 | 35 | 15 | 17 | 3 | - | 83 | 86 | 33 | 35 | 9 | 22 | 4 | - | 80 | 116 | 22 |
| 1958-59 | 35 | 14 | 12 | 9 | - | 106 | 96 | 37 | 35 | 14 | 17 | 4 | - | 91 | 112 | 32 |
| 1959-60 | 35 | 18 | 11 | 6 | - | 111 | 81 | 42 | 35 | 10 | 18 | 7 | - | 80 | 99 | 27 |
| 1960-61 | 35 | 20 | 6 | 9 | - | 120 | 76 | 49 | 35 | 9 | 18 | 8 | - | 78 | 104 | 26 |
| 1961-62 | 35 | 20 | 10 | 5 | - | 114 | 76 | 45 | 35 | 11 | 16 | 8 | - | 103 | 110 | 30 |
| 1962-63 | 35 | 17 | 9 | 9 | - | 94 | 93 | 43 | 35 | 15 | 12 | 8 | - | 100 | 85 | 38 |
| 1963-64 | 35 | 26 | 4 | 5 | - | 127 | 68 | 57 | 35 | 10 | 18 | 7 | - | 91 | 101 | 27 |
| 1964-65 | 35 | 20 | 13 | 2 | - | 122 | 83 | 52 | 35 | 14 | 15 | 6 | - | 102 | 93 | 34 |
| 1965-66 | 35 | 21 | 8 | 6 | - | 131 | 88 | 48 | 35 | 16 | 17 | 2 | - | 109 | 99 | 34 |
| 1966-67 | 35 | 24 | 5 | 6 | - | 133 | 62 | 54 | 35 | 17 | 12 | 6 | - | 131 | 108 | 40 |
| 1967-68 | 37 | 20 | 13 | 4 | - | 120 | 111 | 44 | 37 | 12 | 13 | 12 | - | 92 | 111 | 36 |
| 1968-69 | 38 | 20 | 14 | 4 | - | 158 | 121 | 44 | 38 | 14 | 19 | 5 | - | 122 | 125 | 33 |
| 1969-70 | 38 | 26 | 7 | 5 | - | 145 | 69 | 57 | 38 | 19 | 15 | 4 | - | 105 | 101 | 42 |
| 1970-71 | 39 | 30 | 6 | 3 | - | 153 | 78 | 63 | 39 | 19 | 14 | 6 | - | 124 | 106 | 44 |
| 1971-72 | 39 | 28 | 3 | 8 | - | 139 | 63 | 64 | 39 | 18 | 14 | 7 | - | 117 | 103 | 43 |
| 1972-73 | 39 | 26 | 9 | 4 | - | 161 | 94 | 56 | 39 | 16 | 18 | 5 | - | 123 | 131 | 37 |
| 1973-74 | 39 | 20 | 6 | 13 | - | 142 | 85 | 53 | 39 | 21 | 8 | 10 | - | 130 | 79 | 52 |
| 1974-75 | 40 | 24 | 12 | 4 | - | 157 | 105 | 52 | 40 | 13 | 23 | 4 | - | 111 | 136 | 30 |
| 1975-76 | 40 | 17 | 15 | 8 | - | 137 | 134 | 42 | 40 | 15 | 15 | 10 | - | 117 | 127 | 40 |
| 1976-77 | 40 | 19 | 16 | 5 | - | 142 | 130 | 43 | 40 | 7 | 27 | 6 | - | 98 | 168 | 20 |
| 1977-78 | 40 | 20 | 9 | 11 | - | 128 | 92 | 51 | 40 | 12 | 20 | 8 | - | 102 | 128 | 32 |
| 1978-79 | 40 | 18 | 12 | 10 | - | 128 | 117 | 46 | 40 | 11 | 24 | 5 | - | 116 | 160 | 27 |
| 1979-80 | 40 | 21 | 12 | 7 | - | 128 | 112 | 49 | 40 | 13 | 15 | 12 | - | 113 | 138 | 38 |



ALL-TIME HOME/AWAY RECORD

| YEAR | HOME RECORD | | | | | | | | | ROAD RECORD | | | | | | | | |
|-----------|-------------|----|----|----|-----|-----|-----|-----|------------------|-------------|----|---|-----|-----|-----|-----|--|--|
| | GP | W | L | T | OTL | GF | GA | PTS | GP | W | L | T | OTL | GF | GA | PTS | | |
| 1980-81 | 40 | 21 | 11 | 8 | - | 171 | 145 | 50 | 40 | 10 | 22 | 8 | - | 133 | 170 | 28 | | |
| 1981-82 | 40 | 20 | 13 | 7 | - | 182 | 152 | 47 | 40 | 10 | 25 | 5 | - | 150 | 211 | 25 | | |
| 1982-83 | 40 | 29 | 8 | 3 | - | 190 | 124 | 61 | 40 | 18 | 15 | 7 | - | 148 | 144 | 43 | | |
| 1983-84 | 40 | 25 | 13 | 2 | - | 157 | 135 | 52 | 40 | 5 | 29 | 6 | - | 120 | 176 | 16 | | |
| 1984-85 | 40 | 22 | 16 | 2 | - | 161 | 138 | 46 | 40 | 16 | 19 | 5 | - | 148 | 161 | 37 | | |
| 1985-86 | 40 | 23 | 12 | 5 | - | 184 | 161 | 51 | 40 | 16 | 21 | 3 | - | 167 | 189 | 35 | | |
| 1986-87 | 40 | 18 | 13 | 9 | - | 168 | 152 | 45 | 40 | 11 | 24 | 5 | - | 122 | 158 | 27 | | |
| 1987-88 | 40 | 21 | 17 | 2 | - | 164 | 158 | 44 | 40 | 9 | 24 | 7 | - | 120 | 170 | 25 | | |
| 1988-89 | 40 | 16 | 14 | 10 | - | 165 | 153 | 42 | 40 | 11 | 27 | 2 | - | 132 | 182 | 24 | | |
| 1989-90 | 40 | 25 | 13 | 2 | - | 165 | 135 | 52 | 40 | 16 | 20 | 4 | - | 151 | 159 | 36 | | |
| 1990-91 | 40 | 28 | 8 | 4 | - | 162 | 103 | 60 | 40 | 21 | 15 | 4 | - | 122 | 108 | 46 | | |
| 1991-92 | 40 | 23 | 9 | 8 | - | 156 | 110 | 54 | 40 | 13 | 20 | 7 | - | 101 | 126 | 33 | | |
| 1992-93* | 42 | 25 | 11 | 6 | - | 155 | 115 | 56 | 42 | 22 | 14 | 6 | - | 124 | 115 | 50 | | |
| 1993-94* | 42 | 21 | 16 | 5 | - | 137 | 126 | 47 | 42 | 18 | 20 | 4 | - | 117 | 114 | 40 | | |
| 1994-95† | 24 | 11 | 10 | 3 | - | 73 | 57 | 25 | 24 | 13 | 9 | 2 | - | 83 | 58 | 28 | | |
| 1995-96 | 41 | 22 | 13 | 6 | - | 139 | 108 | 50 | 41 | 18 | 15 | 8 | - | 134 | 112 | 44 | | |
| 1996-97 | 41 | 16 | 21 | 4 | - | 105 | 112 | 36 | 41 | 18 | 14 | 9 | - | 118 | 98 | 45 | | |
| 1997-98 | 41 | 14 | 19 | 8 | - | 82 | 90 | 36 | 41 | 16 | 20 | 5 | - | 110 | 109 | 37 | | |
| 1998-99 | 41 | 20 | 17 | 4 | - | 109 | 112 | 44 | 41 | 9 | 24 | 8 | - | 93 | 136 | 26 | | |
| 1999-00** | 41 | 16 | 19 | 5 | 1 | 125 | 123 | 38 | 41 | 17 | 18 | 5 | 1 | 117 | 122 | 40 | | |
| 2000-01** | 41 | 14 | 21 | 4 | 2 | 94 | 123 | 34 | 41 | 15 | 19 | 4 | 3 | 116 | 123 | 37 | | |
| 2001-02** | 41 | 28 | 7 | 5 | 1 | 114 | 81 | 62 | 41 | 13 | 20 | 8 | 0 | 102 | 126 | 34 | | |
| 2002-03** | 41 | 17 | 15 | 7 | 2 | 101 | 103 | 43 | 41 | 13 | 18 | 6 | 4 | 106 | 123 | 36 | | |
| 2003-04** | 41 | 13 | 17 | 6 | 5 | 98 | 116 | 37 | 41 | 7 | 26 | 5 | 3 | 90 | 143 | 22 | | |
| 2004-05 | - | - | - | - | - | - | - | - | SEASON CANCELLED | | | | - | - | - | - | | |
| 2005-06** | 41 | 16 | 19 | - | 6 | 109 | 127 | 38 | 41 | 10 | 24 | - | 7 | 102 | 158 | 27 | | |
| 2006-07** | 41 | 17 | 20 | - | 4 | 88 | 107 | 38 | 41 | 14 | 22 | - | 5 | 113 | 151 | 33 | | |
| 2007-08** | 41 | 23 | 16 | - | 2 | 128 | 102 | 48 | 41 | 17 | 18 | - | 6 | 111 | 133 | 40 | | |
| 2008-09** | 41 | 24 | 9 | - | 8 | 138 | 100 | 56 | 41 | 22 | 15 | - | 4 | 122 | 109 | 48 | | |

*Includes two neutral site games, one "home" and one "road".

†There were only 48 regular season games played during the 1994-95 season.

**Teams receive one point in the standings for each overtime loss and credited with an overtime loss only.



COACHING LEDGER

BILLY REAY



REGULAR SEASON

CUP

| COACH | GAMES | WON | LOST | TIED | OTL | PCT. | WINS | SEA. | YEARS |
|------------------|-------------|-------------|-------------|------------|------------|-------------|----------|-----------|---------|
| Bill Reay | 1012 | 516 | 335 | 161 | ---- | .589 | 0 | 14 | 1963-77 |
| Bob Pulford | 426 | 182 | 176 | 68 | ---- | .507 | 0 | 7 | 1977-00 |
| Rudy Pilous | 387 | 162 | 151 | 74 | ---- | .514 | 1 | 6 | 1957-63 |
| Mike Keenan | 320 | 153 | 126 | 41 | ---- | .542 | 0 | 4 | 1988-92 |
| Darryl Sutter | 216 | 110 | 80 | 26 | ---- | .569 | 0 | 3 | 1992-95 |
| Craig Hartsburg | 246 | 104 | 102 | 40 | ---- | .504 | 0 | 3 | 1995-98 |
| Paul Thompson | 272 | 104 | 127 | 41 | ---- | .458 | 0 | 7 | 1938-45 |
| Orval Tessier | 213 | 99 | 93 | 21 | ---- | .514 | 0 | 3 | 1982-85 |
| Brian Sutter | 246 | 91 | 103 | 37 | 15* | .476 | 0 | 3 | 2001-04 |
| Denis Savard | 147 | 65 | 66 | - | 16* | .497 | 0 | 3 | 2006-08 |
| John Gottselig | 187 | 62 | 105 | 20 | ---- | .388 | 0 | 4 | 1944-48 |
| Clem Loughlin | 144 | 61 | 63 | 20 | ---- | .493 | 0 | 3 | 1934-37 |
| Charles Conacher | 162 | 56 | 84 | 22 | ---- | .414 | 0 | 3 | 1948-50 |
| Keith Magnuson | 139 | 52 | 61 | 26 | ---- | .468 | 0 | 2 | 1980-82 |
| Dick Irvin | 119 | 46 | 57 | 16 | ---- | .454 | 0 | 2 | 1930-32 |
| Joel Quenneville | 78 | 45 | 22 | - | 11* | .647 | 0 | 1 | 2008- |
| Sid Abel | 140 | 39 | 79 | 22 | ---- | .357 | 0 | 2 | 1952-54 |
| Eddie Johnston | 80 | 34 | 27 | 19 | ---- | .544 | 0 | 1 | 1979-80 |
| Bob Murdoch | 80 | 30 | 41 | 9 | ---- | .413 | 0 | 1 | 1987-88 |
| Ebbie Goodfellow | 140 | 30 | 91 | 19 | ---- | .282 | 0 | 2 | 1950-52 |
| Alpo Suhonen | 82 | 29 | 40 | 8 | 5* | .433 | 0 | 1 | 2000-01 |
| Tom Gorman | 73 | 28 | 28 | 17 | ---- | .500 | 1 | 1 | 1933-34 |
| Bill Tobin | 66 | 26 | 28 | 12 | ---- | .485 | 0 | 3 | 1929-32 |
| Trent Yawney | 103 | 33 | 55 | - | 15* | .393 | 0 | 2 | 2005-07 |
| Tommy Ivan | 103 | 26 | 56 | 21 | ---- | .354 | 0 | 2 | 1956-58 |
| Bill Stewart | 69 | 22 | 35 | 12 | ---- | .406 | 1 | 2 | 1937-39 |
| Peter Muldoon | 44 | 19 | 22 | 3 | ---- | .466 | 0 | 1 | 1926-27 |
| Lorne Molleken | 47 | 18 | 19 | 8 | 2* | .489 | 0 | 2 | 1998-00 |
| Bill White | 46 | 16 | 24 | 6 | ---- | .413 | 0 | 1 | 1976-77 |
| Dirk Graham | 59 | 16 | 35 | 8 | ---- | .339 | 0 | 1 | 1998-99 |
| Frank Eddolls | 70 | 13 | 40 | 17 | ---- | .307 | 0 | 1 | 1954-55 |
| Tom Shaughnessy | 21 | 10 | 8 | 3 | ---- | .548 | 0 | 1 | 1929-30 |
| Emil Iverson | 21 | 8 | 7 | 6 | ---- | .523 | 0 | 1 | 1932-33 |
| Herb Gardiner | 44 | 7 | 29 | 8 | ---- | .250 | 0 | 1 | 1928-29 |
| Barney Stanley | 23 | 4 | 17 | 2 | ---- | .217 | 0 | 1 | 1927-28 |
| Hugh Lehman | 21 | 3 | 17 | 1 | ---- | .167 | 0 | 1 | 1927-28 |
| Godfrey Matheson | 2 | 0 | 2 | 0 | ---- | .000 | 0 | 1 | 1932-33 |
| TOTALS | 5648 | 2319 | 2451 | 814 | 63* | .488 | 3 | 83 | |

*Teams receive one point in the standings for each overtime loss/shootout loss.

RECORD VS. DEFUNCT CLUBS

| TEAM | HOME | | | | | ROAD | | | | | TOTAL | | | | | | | |
|----------|------|-------|-------|-----|-----|------|-----|-------|-------|-----|-------|-----|---------|-------|-------|-----|-----|-----|
| | GP | W-L | T-OTL | GF | GA | PTS | GP | W-L | T-OTL | GF | GA | PTS | GP | W-L | T-OTL | GF | GA | PTS |
| *BRK | 4 | 4-0 | 0 | 16 | 7 | 8 | 4 | 2-2 | 0 | 13 | 11 | 4 | 8 | 6-2 | 0 | 29 | 18 | 12 |
| *CAL | 23 | 17-4 | 2 | 89 | 48 | 36 | 24 | 10-9 | 5 | 69 | 61 | 25 | 47 | 27-13 | 7 | 158 | 109 | 61 |
| *CLE | 4 | 3-1 | 0 | 22 | 8 | 6 | 4 | 1-3 | 0 | 8 | 12 | 2 | 8 | 4-4 | 0 | 30 | 20 | 8 |
| *MTL | 31 | 15-10 | 6 | 78 | 65 | 36 | 31 | 8-20 | 3 | 60 | 97 | 19 | 62 | 23-30 | 9 | 138 | 162 | 55 |
| *NYA | 43 | 22-13 | 8 | 105 | 70 | 52 | 43 | 13-21 | 9 | 84 | 96 | 35 | 86 | 35-34 | 17 | 189 | 166 | 87 |
| *OTT | 16 | 8-6 | 2 | 44 | 36 | 18 | 16 | 7-5 | 4 | 29 | 32 | 18 | 32 | 15-11 | 6 | 73 | 68 | 36 |
| *PHI | 3 | 3-0 | 0 | 21 | 6 | 6 | 3 | 3-0 | 0 | 11 | 2 | 6 | 6 | 6-0 | 0 | 32 | 8 | 12 |
| *PIT | 12 | 5-6 | 1 | 24 | 22 | 11 | 12 | 6-6 | 0 | 34 | 32 | 12 | 24 | 11-12 | 1 | 58 | 54 | 23 |
| *STL | 3 | 2-0 | 1 | 9 | 6 | 5 | 3 | 2-1 | 0 | 8 | 3 | 4 | 6 | 4-1 | 1 | 17 | 9 | 9 |
| SUB-TOT. | 139 | 79-40 | 20 | 408 | 268 | 178 | 140 | 52-67 | 21 | 316 | 346 | 125 | 279-131 | 107 | 41 | 724 | 614 | 303 |

TOTALS 2742 1341-970 410-21 8732 7461 3113 2742 892-1423 404-23 7522 2211 5484 2233-2393 814-44 16254 16665 5324

- * BRK = BROOKLYN AMERICANS: 1941-42.
- * CAL = CALIFORNIA SEALS: 1967-68 THRU 1975-76—MOVED TO CLEVELAND.
- * CLE = CLEVELAND BARONS: 1976-77 THRU 1977-78—MERGED WITH MINNESOTA.
- * MTL = MONTREAL MAROONS: 1926-27 THRU 1937-38.
- * NYA = NEW YORK AMERICANS: 1926-27 THRU 1940-41.
- * OTT = OTTAWA SENATORS: 1926-27 THRU 1933-34.
- * PHI = PHILADELPHIA QUAKERS: 1930-31.
- * PIT = PITTSBURGH PIRATES: 1926-27 THRU 1929-30.
- * STL = ST. LOUIS EAGLES: 1934-35.

- ^ CALGARY = INCLUDES TOTALS FROM ATLANTA FLAMES (1972-73 TO 1979-80).
- ^ CAROLINA = INCLUDES TOTALS FROM HARTFORD WHALERS (1979-80 TO 1996-97).
- ^ COLORADO = INCLUDES TOTALS FROM QUEBEC NORDIQUES (1979-80 TO 1994-95).
- ^ DALLAS = INCLUDES TOTALS FROM MINNESOTA NORTH STARS (1967-68 TO 1992-93).
- ^ NEW JERSEY = INCLUDES TOTALS FROM KANSAS CITY (1974-75 TO 1975-76) AND COLORADO (1976-77 TO 1981-82).
- ^ PHOENIX = INCLUDES TOTALS FROM WINNIPEG (1979-80 TO 1995-96).


REGULAR SEASON TEAM MILESTONES

| | | | |
|-------------------------|-------|--------------------------|--------|
| GAMES PLAYED: | 5,648 | GOALS FOR: | 16,753 |
| WINS: | 2,318 | GOALS AGAINST: | 17,109 |
| LOSSES: | 2,451 | SHUTOUTS FOR: | 385 |
| TIES: | 814 | SHUTOUTS AGAINST: | 389 |
| OVERTIME LOSSES: | 63 | | |

| MILESTONE | DATE | OPPONENT | SCORE |
|---------------------|-------------------|------------------|-------|
| 1ST WIN: | November 17, 1926 | vs. Toronto | 4-1 |
| 100TH WIN: | December 8, 1932 | vs. Detroit | 3-1 |
| 250TH WIN: | January 7, 1941 | at NY Rangers | 3-2 |
| 500TH WIN: | December 20, 1953 | vs. Toronto | 4-1 |
| 750TH WIN: | January 23, 1964 | at Boston | 3-1 |
| 1,000TH WIN: | December 2, 1970 | vs. Boston | 4-3 |
| 1,250TH WIN: | January 30, 1977 | vs. Cleveland | 9-3 |
| 1,500TH WIN: | November 17, 1984 | at Hartford | 7-0 |
| 1,750TH WIN: | October 31, 1991 | vs. NY Islanders | 4-3 |
| 2,000TH WIN: | November 29, 1998 | at Edmonton | 3-2 |

DID YOU KNOW?

The **Blackhawks** were featured in the first national telecast of hockey in the United States when they hosted the New York Rangers January 5, 1957 at Chicago Stadium.



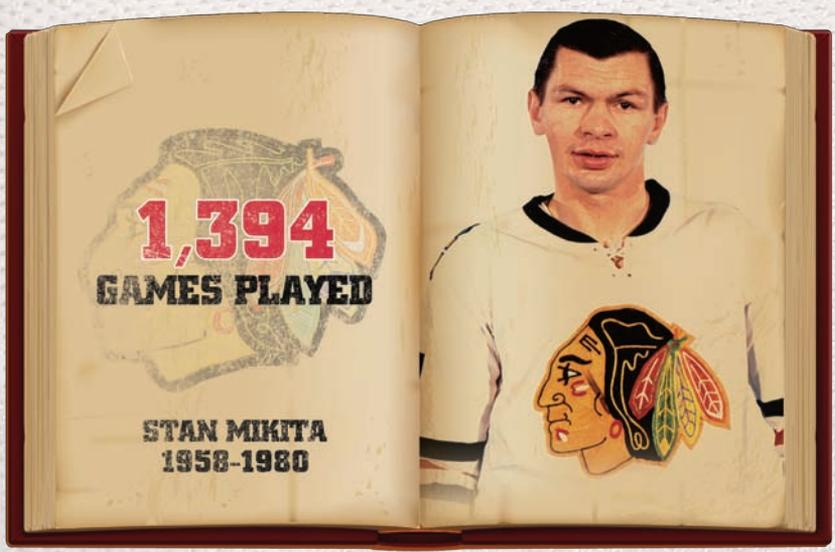


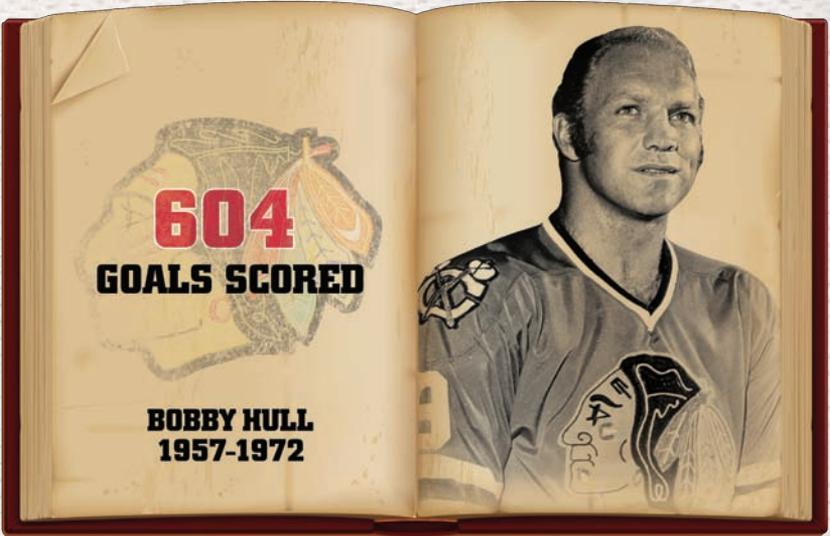
LIFETIME LEADERS

GAMES PLAYED IN A BLACKHAWKS UNIFORM

| RK. | NAME | GAMES PLAYED | SEA | RK. | NAME | GAMES PLAYED | SEA |
|-----|-----------------|--------------|-----|-----|-----------------|--------------|-----|
| 1. | STAN MIKITA | 1,394 | 22 | 28. | GRANT MULVEY | 574 | 9 |
| 2. | BOBBY HULL | 1,036 | 15 | 29. | DIRK GRAHAM | 546 | 8 |
| 3. | ERIC NESTERENKO | 1,013 | 16 | 30. | DOUG BENTLEY | 545 | 12 |
| 4. | BOB MURRAY | 1,008 | 15 | | PAT STAPLETON | 545 | 8 |
| 5. | DOUG WILSON | 938 | 14 | 32. | ALEX ZHAMNOV | 528 | 8 |
| 6. | DENNIS HULL | 904 | 13 | 33. | JEREMY ROENICK | 524 | 8 |
| 7. | STEVE LARMER | 891 | 12 | 34. | J.P. BORDELEAU | 519 | 9 |
| 8. | DENIS SAVARD | 881 | 13 | 35. | BILL HAY | 506 | 8 |
| 9. | TONY ESPOSITO | 873 | 15 | 36. | PHIL RUSSELL | 504 | 7 |
| 10. | CHICO MAKI | 841 | 15 | 37. | JIM PAPPIN | 488 | 7 |
| 11. | PIERRE PILOTE | 821 | 13 | 38. | EARL SEIBERT | 477 | 10 |
| 12. | CLIFF KOROLL | 814 | 14 | 39. | TOM LYSIAK | 474 | 8 |
| 13. | KEITH BROWN | 812 | 14 | 40. | BILL GADSBY | 468 | 9 |
| 14. | KEN WHARRAM | 766 | 14 | 41. | AL SECORD | 466 | 8 |
| 15. | HAROLD MARCH | 758 | 17 | 42. | BOB PROBERT | 461 | 8 |
| 16. | PIT MARTIN | 740 | 11 | 43. | RON MURPHY | 459 | 7 |
| 17. | DOUG JARRETT | 721 | 11 | 44. | DARCY ROTA | 448 | 6 |
| 18. | BILL MOSIENKO | 711 | 14 | 45. | ED LITZENBERGER | 438 | 7 |
| 19. | TROY MURRAY | 688 | 12 | 46. | DAVE MANSON | 431 | 7 |
| 20. | CHRIS CHELIOS | 664 | 9 | 47. | RICK PATERSON | 430 | 8 |
| 21. | JOHN MARKS | 657 | 10 | 48. | TED BULLEY | 428 | 7 |
| 22. | ELMER VASKO | 641 | 10 | 49. | BRENT SUTTER | 417 | 7 |
| 23. | TONY AMONTE | 627 | 9 | 50. | DOUG MOHNS | 415 | 7 |
| 24. | GLENN HALL | 613 | 10 | | BILL WHITE | 415 | 7 |
| 25. | ERIC DAZE | 601 | 11 | | ED BELFOUR | 415 | 8 |
| 26. | JOHN GOTTSSELIG | 589 | 16 | | | | |
| | KEITH MAGNUSON | 589 | 11 | | | | |

RECORDS





GOALS SCORED IN A BLACKHAWKS UNIFORM

| RK. | NAME | GOALS | RK. | NAME | GOALS |
|-----|---------------------|-------|-----|----------------------|-----------|
| 1. | BOBBY HULL | 604 | 28. | TOM LYSIAK | 137 |
| 2. | STAN MIKITA | 541 | 29. | BOB MURRAY | 132 |
| 3. | STEVE LARMER | 406 | 30. | PAUL THOMPSON | 118 |
| 4. | DENIS SAVARD | 377 | | STEVE SULLIVAN | 118 |
| 5. | DENNIS HULL | 298 | 32. | DARCY ROTA | 117 |
| 6. | TONY AMONTE | 268 | 33. | DOUG MOHNS | 116 |
| 7. | JEREMY ROENICK | 267 | 34. | BILL HAY | 113 |
| 8. | BILL MOSIENKO | 258 | 35. | JOHN MARKS | 112 |
| 9. | KEN WHARRAM | 252 | | RED HAMILL | 112 |
| 10. | PIT MARTIN | 243 | 37. | STEVE THOMAS | 110 |
| 11. | ERIC DAZE | 226 | 38. | MAX BENTLEY | 109 |
| 12. | DOUG WILSON | 225 | 39. | RON MURPHY | 105 |
| 13. | DOUG BENTLEY | 217 | 40. | ROY CONACHER | 102 |
| 14. | JIM PAPPIN | 216 | 41. | J.P. BORDELEAU | 97 |
| 15. | AL SECORD | 213 | 42. | TED BULLEY | 94 |
| 16. | CLIFF KOROLL | 208 | | CURT FRASER | 94 |
| 17. | ERIC NESTERENKO | 207 | | GEORGE GEE | 94 |
| 18. | TROY MURRAY | 197 | 45. | WAYNE PRESLEY | 93 |
| 19. | JOHN GOTTSSELIG | 161 | 46. | MICHEL GOULET | 92 |
| 21. | HAROLD "MUSH" MARCH | 153 | | CHRIS CHELIOS | 92 |
| 22. | DIRK GRAHAM | 152 | 48. | PATRICK SHARP | 91 |
| 23. | GRANT MULVEY | 148 | 49. | RICH PRESTON | 88 |
| 24. | ED LITZENBERGER | 145 | | CARL DAHLSTROM | 88 |
| 25. | CHICO MAKI | 143 | 51. | GUS BODNAR | 87 |
| 26. | IVAN BOLDIREV | 140 | | | |
| | ALEX ZHAMNOV | 140 | | | |

CURRENT PLAYERS IN RED

RECORDS

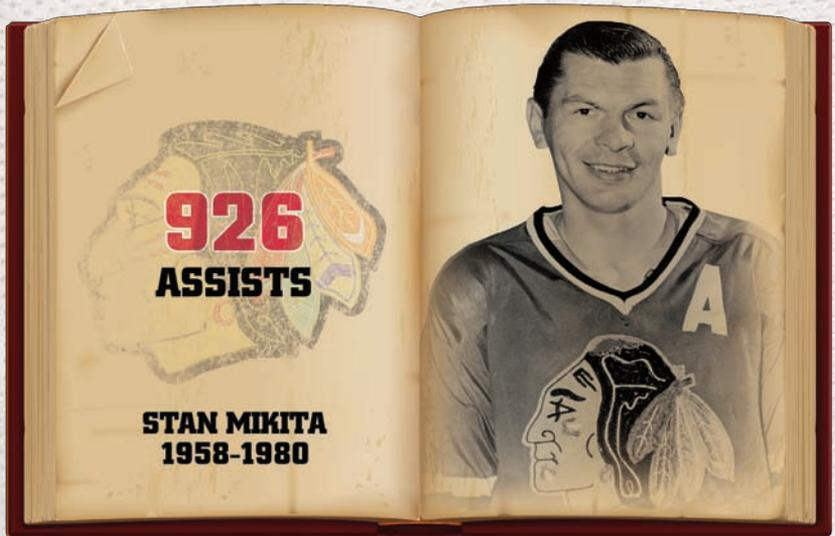


LIFETIME LEADERS

ASSISTS IN A BLACKHAWKS UNIFORM

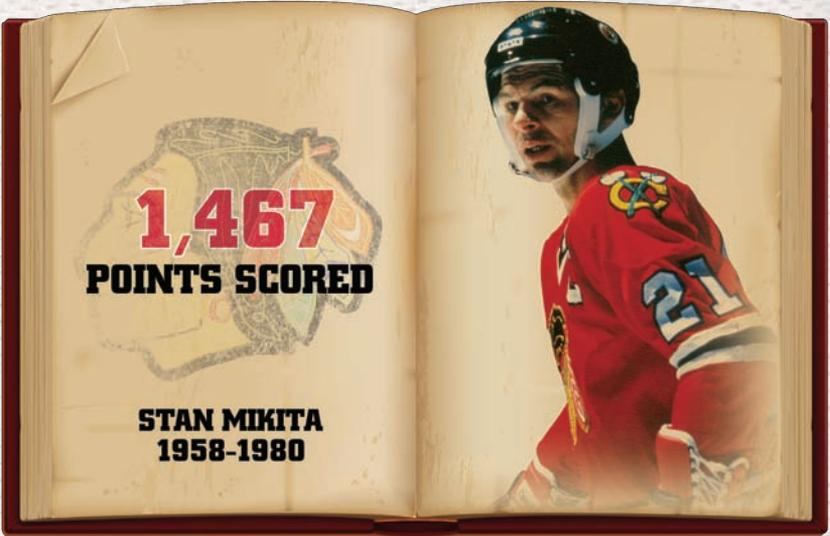
| RK. | NAME | ASSISTS | RK. | NAME | ASSISTS |
|-----|---------------------|---------|-----|-----------------|---------|
| 1. | STAN MIKITA | 926 | 26. | JIM PAPPIN | 228 |
| 2. | DENIS SAVARD | 719 | 27. | ED LITZENBERGER | 199 |
| 3. | DOUG WILSON | 554 | 28. | JOHN GOTTSSELIG | 195 |
| 4. | BOBBY HULL | 549 | | IVAN BOLDIREV | 195 |
| 5. | STEVE LARMER | 517 | 30. | DIRK GRAHAM | 191 |
| 6. | PIERRE PILOTE | 400 | 31. | STEVE SULLIVAN | 185 |
| 7. | CHRIS CHELIOS | 395 | 32. | DOUG JARRETT | 178 |
| 8. | PIT MARTIN | 384 | 33. | PHIL RUSSELL | 176 |
| 9. | BOB MURRAY | 382 | 34. | ERIC DAZE | 172 |
| 10. | DENNIS HULL | 342 | 35. | JOHN MARKS | 163 |
| 11. | JEREMY ROENICK | 329 | | DOUG MOHNS | 163 |
| 12. | DOUG BENTLEY | 314 | 37. | AL SECORD | 160 |
| 13. | CHICO MAKI | 292 | 38. | DICK REDMOND | 156 |
| 14. | TROY MURRAY | 291 | 39. | ELMER VASKO | 153 |
| 15. | ERIC NESTERENKO | 288 | 40. | BILL WHITE | 149 |
| 16. | PAT STAPLETON | 286 | 41. | MAX BENTLEY | 147 |
| 17. | ALEX ZHAMNOV | 284 | 42. | PAUL THOMPSON | 146 |
| 18. | BILL MOSIENKO | 282 | 43. | BRENT SUTTER | 143 |
| 19. | KEN WHARRAM | 281 | 44. | GUS BODNAR | 142 |
| 20. | TOM LYSIAK | 275 | 45. | TERRY RUSKOWSKI | 138 |
| 21. | BILL HAY | 273 | | GRANT MULVEY | 133 |
| | TONY AMONTE | 273 | 47. | EDDIE OLCZYK | 132 |
| 23. | KEITH BROWN | 266 | 48. | EARL SEIBERT | 131 |
| 24. | CLIFF KOROLL | 254 | 49. | GEORGE GEE | 130 |
| 25. | HAROLD 'MUSH' MARCH | 230 | | BILL GADSBY | 130 |

RECORDS





LIFETIME LEADERS



POINTS SCORED IN A BLACKHAWKS UNIFORM

| RK. | NAME | POINTS | RK. | NAME | POINTS |
|-----|---------------------|--------|-----|-----------------|--------|
| 1. | STAN MIKITA | 1,467 | 26. | AL SECORD | 372 |
| 2. | BOBBY HULL | 1,153 | 27. | JOHN GOTTSSELIG | 371 |
| 3. | DENIS SAVARD | 1,096 | 28. | ED LITZENBERGER | 344 |
| 4. | STEVE LARMER | 923 | 29. | DIRK GRAHAM | 343 |
| 5. | DOUG WILSON | 779 | 30. | IVAN BOLDIREV | 335 |
| 6. | DENNIS HULL | 640 | 31. | KEITH BROWN | 330 |
| 7. | PIT MARTIN | 627 | 32. | PAT STAPLETON | 327 |
| 8. | JEREMY ROENICK | 596 | 33. | STEVE SULLIVAN | 303 |
| 9. | TONY AMONTE | 541 | 34. | GRANT MULVEY | 281 |
| 10. | BILL MOSIENKO | 540 | 35. | DARRYL SUTTER | 279 |
| 11. | KEN WHARRAM | 533 | | DOUG MOHNS | 279 |
| 12. | DOUG BENTLEY | 531 | 37. | JOHN MARKS | 275 |
| 13. | BOB MURRAY | 514 | 38. | PAUL THOMPSON | 264 |
| 14. | ERIC NESTERENKO | 495 | 39. | MAX BENTLEY | 256 |
| 15. | TROY MURRAY | 488 | 40. | RON MURPHY | 232 |
| 16. | CHRIS CHELIOS | 487 | 41. | STEVE THOMAS | 230 |
| 17. | PIERRE PILOTE | 477 | 42. | PHIL RUSSELL | 229 |
| 18. | CLIFF KOROLL | 462 | | GUS BODNAR | 229 |
| 19. | JIM PAPPIN | 444 | 44. | DICK REDMOND | 227 |
| 20. | CHICO MAKI | 435 | | DARCY ROTA | 227 |
| 21. | ALEX ZHAMNOV | 424 | | ROY CONACHER | 227 |
| 22. | TOM LYSIAK | 412 | 47. | GEORGE GEE | 224 |
| 23. | ERIC DAZE | 398 | 48. | J.P. BORDELEAU | 223 |
| 24. | BILL HAY | 386 | 49. | BRENT SUTTER | 219 |
| 25. | HAROLD 'MUSH' MARCH | 383 | 50. | DOUG JARRETT | 216 |

RECORDS

SCORING LEADERS

| YEAR | GOALS | ASSISTS | TOTAL POINTS |
|---------|------------------------|---------|------------------------------|
| 1926-27 | Babe Dye | 25 | Dick Irvin 36 |
| 1927-28 | Mickey MacKay | 17 | Rabbit McVeigh 21 |
| 1928-29 | Vic Ripley | 11 | Ernest Ty Arbour 13 |
| 1929-30 | John Gottselig | 21 | Tommy Cook 30 |
| 1930-31 | John Gottselig | 20 | Tommy Cook 32 |
| 1931-32 | John Gottselig | 13 | John Gottselig 28 |
| 1932-33 | Paul Thompson | 13 | Paul Thompson 33 |
| 1933-34 | Paul Thompson | 20 | Paul Thompson 36 |
| 1934-35 | John Gottselig | 19 | Paul Thompson 39 |
| 1935-36 | Paul Thompson | 17 | Doc Romnes 23 |
| 1936-37 | Paul Thompson | 17 | Paul Thompson 35 |
| 1937-38 | Paul Thompson | 22 | P. Thompson/Doc Romnes 44 |
| 1938-39 | John Gottselig | 16 | John Gottselig 39 |
| 1939-40 | Cully Dahlstrom | 11 | Cully Dahlstrom 30 |
| 1940-41 | George Allen | 14 | Bill Thoms 32 |
| 1941-42 | Red Hamill | 24 | Bill Thoms 45 |
| 1942-43 | Doug Bentley | 33 | Max Bentley 73 |
| 1943-44 | Doug Bentley | 38 | Clint Smith 77 |
| 1944-45 | Bill Mosienko | 28 | Clint Smith 54 |
| 1945-46 | Max Bentley | 31 | Max Bentley/Bill Mosienko 61 |
| 1946-47 | Max Bentley | 29 | Max Bentley 72 |
| 1947-48 | Gaye Stewart | 27 | Doug Bentley 57 |
| 1948-49 | Roy Conacher | 26 | Doug Bentley 68 |
| 1949-50 | Metro Prystai | 29 | Bep Guidolin 56 |
| 1950-51 | Roy Conacher | 26 | Jim Conacher 50 |
| 1951-52 | Bill Mosienko | 31 | George Gee 53 |
| 1952-53 | Jim McFadden | 23 | Cal Gardner 44 |
| 1953-54 | Pete Conacher | 19 | Larry Wilson 42 |
| 1954-55 | Ed Litzenberger | 23 | George Sullivan 61 |
| 1955-56 | John Wilson | 24 | Ed Litzenberger 40 |
| 1956-57 | Ed Litzenberger | 32 | Ed Litzenberger 64 |
| 1957-58 | Ed Litzenberger | 32 | Bob Hull 62 |
| 1958-59 | Ed Litzenberger | 33 | Ed Litzenberger 77 |
| 1959-60 | Bobby Hull | 39 | Bobby Hull 81 |
| 1960-61 | Bobby Hull | 31 | Bill Hay 59 |
| 1961-62 | Bobby Hull | 50 | Bill Hay/Stan Mikita 84 |
| 1962-63 | Bobby Hull/Stan Mikita | 31 | Stan Mikita 76 |
| 1963-64 | Bobby Hull | 43 | Stan Mikita 89 |
| 1964-65 | Bobby Hull | 39 | Stan Mikita 87 |
| 1965-66 | Bobby Hull | 54 | Stan Mikita 97 |
| 1966-67 | Bobby Hull | 52 | Stan Mikita 97 |

RECORDS



DID YOU KNOW?

Doug Bentley was the first Blackhawks player to score 200 career goals and the first to lead the NHL in scoring (73 points; 1942-43).


SCORING LEADERS

| YEAR | GOALS | ASSISTS | TOTAL POINTS |
|---------|--------------------------|----------------------------|---------------------------------------|
| 1967-68 | Bobby Hull | 44 | Stan Mikita 47 STAN MIKITA 87 |
| 1968-69 | Bobby Hull | 58 | Stan Mikita 67 Bobby Hull 107 |
| 1969-70 | Stan Mikita | 39 | Stan Mikita 47 Stan Mikita 86 |
| 1970-71 | Bobby Hull | 44 | Bobby Hull 52 Bobby Hull 96 |
| 1971-72 | Bobby Hull | 50 | Pit Martin 51 Bobby Hull 93 |
| 1972-73 | Jim Pappin | 41 | Pit Martin 61 Jim Pappin 92 |
| 1973-74 | Jim Pappin | 32 | Stan Mikita 50 Stan Mikita 80 |
| 1974-75 | Stan Mikita/Jim Pappin | 36 | Stan Mikita 50 Stan Mikita 86 |
| 1975-76 | Pit Martin | 32 | Dale Tallon 47 Pit Martin 71 |
| 1976-77 | Ivan Boldirev/Darcy Rota | 24 | Ivan Boldirev 38 Ivan Boldirev 62 |
| 1977-78 | Ivan Boldirev | 35 | Ivan Boldirev 45 Ivan Boldirev 80 |
| 1978-79 | Ivan Boldirev | 29 | Stan Mikita 36 Ivan Boldirev 64 |
| 1979-80 | Grant Mulvey | 39 | Terry Ruskowski 55 Terry Ruskowski 70 |
| 1980-81 | Darryl Sutter | 40 | Tom Lysiak 55 Tom Lysiak 76 |
| 1981-82 | Al Secord | 44 | Denis Savard 87 Denis Savard 119 |
| 1982-83 | Al Secord | 54 | Denis Savard 86 Denis Savard 121 |
| 1983-84 | Denis Savard | 37 | Denis Savard 57 Denis Savard 94 |
| 1984-85 | Steve Larmer | 46 | Denis Savard 67 Denis Savard 105 |
| 1985-86 | Denis Savard | 47 | Denis Savard 69 Denis Savard 116 |
| 1986-87 | Denis Savard | 40 | Steve Larmer 56 Denis Savard 90 |
| 1987-88 | Denis Savard | 44 | Denis Savard 87 Denis Savard 131 |
| 1988-89 | Steve Larmer | 43 | Denis Savard 59 Steve Larmer 87 |
| 1989-90 | Steve Thomas | 40 | Steve Larmer 59 Steve Larmer 90 |
| 1990-91 | Steve Larmer | 44 | Steve Larmer 57 Steve Larmer 101 |
| 1991-92 | Jeremy Roenick | 53 | Jeremy Roenick 50 Jeremy Roenick 103 |
| 1992-93 | Jeremy Roenick | 50 | Chris Chelios 58 Jeremy Roenick 107 |
| 1993-94 | Jeremy Roenick | 46 | Jeremy Roenick 61 Jeremy Roenick 107 |
| 1994-95 | Joe Murphy | 23 | Chris Chelios 33 Bernie Nicholls 51 |
| 1995-96 | Jeremy Roenick | 32 | Chris Chelios 58 Chris Chelios 72 |
| 1996-97 | Tony Amonte | 41 | Alex Zhamnov 42 Tony Amonte 77 |
| 1997-98 | Tony Amonte/Eric Daze | 31 | Tony Amonte 42 Tony Amonte 73 |
| 1998-99 | Tony Amonte | 44 | Alex Zhamnov 41 Tony Amonte 75 |
| 1999-00 | Tony Amonte | 43 | Steve Sullivan 42 Tony Amonte 84 |
| 2000-01 | Tony Amonte | 35 | Steve Sullivan 41 Steve Sullivan 75 |
| 2001-02 | Eric Daze | 38 | Michael Nylander 46 Eric Daze 70 |
| 2002-03 | Steve Sullivan | 26 | Alex Zhamnov 43 Steve Sullivan 61 |
| 2003-04 | Tuomo Ruutu | 23 | Bryan Berard 34 Tyler Arnason 55 |
| 2004-05 | ----SEASON CANCELLED---- | -----SEASON CANCELLED----- | -----SEASON CANCELLED----- |
| 2005-06 | Kyle Calder | 26 | Kyle Calder 33 Kyle Calder 59 |
| 2006-07 | Martin Havlat | 25 | Martin Havlat 32 Martin Havlat 57 |
| 2007-08 | Patrick Sharp | 36 | Patrick Kane 51 Patrick Kane 72 |
| 2008-09 | Jonathan Toews | 34 | Martin Havlat 48 Martin Havlat 77 |

*RED TYPE INDICATES PLAYER LED LEAGUE IN SCORING.

DID YOU KNOW?


Denis Savard led the Blackhawks in points for seven-straight seasons (1981-88), the most in team history.



SINGLE SEASON LEADERS

GOALS


| RK | G | PLAYER | SEASON |
|----|----|----------------|---------|
| 1 | 58 | Bobby Hull | 1968-69 |
| 2 | 54 | Bobby Hull | 1965-66 |
| | 54 | Al Secord | 1982-83 |
| 4 | 53 | Jeremy Roenick | 1991-92 |
| 5 | 52 | Bobby Hull | 1966-67 |
| 6 | 50 | Bobby Hull | 1961-62 |
| | 50 | Bobby Hull | 1971-72 |
| | 50 | Jeremy Roenick | 1992-93 |
| 9 | 47 | Denis Savard | 1985-86 |
| 10 | 46 | Steve Larmer | 1984-85 |
| | 46 | Jeremy Roenick | 1993-94 |
| 12 | 45 | Troy Murray | 1985-86 |
| 13 | 44 | Bobby Hull | 1967-68 |
| | 44 | Bobby Hull | 1970-71 |
| | 44 | Al Secord | 1981-82 |
| | 44 | Denis Savard | 1987-88 |
| | 44 | Steve Larmer | 1990-91 |
| | 44 | Tony Amonte | 1998-99 |
| 19 | 43 | Bobby Hull | 1963-64 |
| | 43 | Steve Larmer | 1982-83 |
| | 43 | Rick Vaive | 1987-88 |
| | 43 | Steve Larmer | 1988-89 |
| | 43 | Tony Amonte | 1999-00 |
| 24 | 41 | Jim Pappin | 1972-73 |
| | 41 | Steve Larmer | 1987-88 |
| | 41 | Jeremy Roenick | 1990-91 |
| | 41 | Tony Amonte | 1996-97 |
| 28 | 40 | Stan Mikita | 1967-68 |
| | 40 | Dennis Hull | 1970-71 |
| | 40 | Darryl Sutter | 1980-81 |
| | 40 | Al Secord | 1985-86 |
| | 40 | Denis Savard | 1986-87 |
| | 40 | Steve Thomas | 1989-90 |



STEVE LARMER

POINTS


| RK | PTS | PLAYER | SEASON |
|----|-----|----------------|---------|
| 1 | 131 | Denis Savard | 1987-88 |
| 2 | 121 | Denis Savard | 1982-83 |
| 3 | 119 | Denis Savard | 1981-82 |
| 4 | 116 | Denis Savard | 1985-86 |
| 5 | 107 | Bobby Hull | 1968-69 |
| | 107 | Jeremy Roenick | 1992-93 |
| | 107 | Jeremy Roenick | 1993-94 |
| 8 | 105 | Denis Savard | 1984-85 |
| 9 | 103 | Jeremy Roenick | 1991-92 |
| 10 | 101 | Steve Larmer | 1990-91 |
| 11 | 99 | Troy Murray | 1985-86 |
| 12 | 97 | Bobby Hull | 1968-69 |
| | 97 | Stan Mikita | 1966-67 |
| | 97 | Stan Mikita | 1968-69 |
| 15 | 96 | Bobby Hull | 1970-71 |
| 16 | 94 | Denis Savard | 1983-84 |
| | 94 | Jeremy Roenick | 1990-91 |
| 18 | 93 | Bobby Hull | 1971-72 |
| 19 | 92 | Jim Pappin | 1972-73 |
| 20 | 90 | Pit Martin | 1972-73 |
| | 90 | Dennis Hull | 1972-73 |
| | 90 | Steve Larmer | 1982-83 |
| | 90 | Denis Savard | 1986-87 |
| | 90 | Steve Larmer | 1989-90 |
| 25 | 89 | Stan Mikita | 1963-64 |
| | 89 | Steve Larmer | 1987-88 |
| 27 | 87 | Bobby Hull | 1963-64 |
| | 87 | Stan Mikita | 1964-65 |
| | 87 | Stan Mikita | 1967-68 |
| | 87 | Steve Larmer | 1988-89 |



JEREMY ROENICK

RECORDS

SINGLE SEASON LEADERS



ASSISTS

| RK | A | PLAYER | SEASON |
|----|----|----------------------|---------|
| 1 | 87 | Denis Savard | 1981-82 |
| | 87 | Denis Savard | 1987-88 |
| 3 | 86 | Denis Savard | 1982-83 |
| 4 | 69 | Denis Savard | 1985-86 |
| 5 | 67 | Stan Mikita | 1968-69 |
| | 67 | Denis Savard | 1984-85 |
| 7 | 62 | Stan Mikita | 1966-67 |
| 8 | 61 | Pit Martin | 1972-73 |
| | 61 | Jeremy Roenick | 1993-94 |
| 10 | 59 | Stan Mikita | 1964-65 |
| | 59 | Denis Savard | 1988-89 |
| | 59 | Steve Larmer | 1989-90 |
| 13 | 58 | Chris Chelios | 1992-93 |
| | 58 | Chris Chelios | 1995-96 |
| 15 | 57 | Denis Savard | 1983-84 |
| | 57 | Steve Larmer | 1990-91 |
| | 57 | Jeremy Roenick | 1992-93 |
| 18 | 56 | Stan Mikita | 1972-73 |
| | 56 | Steve Larmer | 1986-87 |
| 20 | 55 | Terry Ruskowski | 1979-80 |
| | 55 | Tom Lysiak | 1980-81 |
| 22 | 54 | Doug Wilson | 1984-85 |
| | 54 | Troy Murray | 1985-86 |
| 24 | 53 | Denis Savard | 1989-90 |
| | 53 | Jeremy Roenick | 1990-91 |
| 26 | 52 | Stan Mikita | 1961-62 |
| | 52 | Bill Hay | 1961-62 |
| | 52 | Bobby Hull | 1970-71 |
| | 52 | Chris Chelios | 1990-91 |
| 30 | 51 | Six players, last in | 2007-08 |



PENALTY MINUTES

| RK | PIM | PLAYER | SEASON |
|----|-----|-----------------|---------|
| 1 | 408 | Mike Peluso | 1991-92 |
| 2 | 352 | Dave Manson | 1988-89 |
| 3 | 326 | Bob Probert | 1996-97 |
| 4 | 320 | Mike Peluso | 1990-91 |
| 5 | 313 | Bryan Marchant | 1992-93 |
| 6 | 304 | Steve Smith | 1991-92 |
| 7 | 303 | Al Secord | 1981-82 |
| | 303 | Wayne Van Dorp | 1989-90 |
| 9 | 301 | Dave Manson | 1989-90 |
| 10 | 291 | Keith Magnuson | 1970-71 |
| 11 | 282 | Chris Chelios | 1992-93 |
| 12 | 260 | Phil Russell | 1974-75 |
| 13 | 252 | Terry Ruskowski | 1979-80 |
| 14 | 246 | Dave Hutschison | 1981-82 |
| 15 | 245 | Chris Chelios | 1991-92 |
| 16 | 237 | Bob Probert | 1995-96 |
| 17 | 234 | Stu Grimson | 1991-92 |
| 18 | 233 | Enrico Ciccone | 1996-97 |
| | 233 | Phil Russell | 1976-77 |
| 20 | 225 | Terry Ruskowski | 1980-81 |
| 21 | 224 | Adam Creighton | 1989-90 |
| 22 | 214 | Duane Sutter | 1988-89 |
| | 214 | Steve Smith | 1992-93 |
| | 214 | Adam Burish | 2007-08 |
| 24 | 213 | Keith Magnuson | 1969-70 |
| 25 | 212 | Gary Nylund | 1987-88 |
| | 212 | Chris Chelios | 1993-94 |
| 27 | 206 | Al Secord | 1986-87 |
| | 206 | Bob Probert | 1998-99 |
| 29 | 204 | Glen Cochrane | 1987-88 |
| 30 | 204 | Bob McGill | 1989-90 |
| 31 | 201 | Al Secord | 1985-86 |

ALL-TIME HAT TRICK LEADERS

| NAME | 3GG | 4GG | 5GG | TOT |
|--------------------------|-----|-----|-----|-----|
| Bobby Hull | 24 | 4 | 0 | 28 |
| Stan Mikita | 14 | 2 | 0 | 16 |
| Denis Savard | 11 | 0 | 0 | 11 |
| Steve Larmer | 9 | 0 | 0 | 9 |
| Doug Bentley | 6 | 2 | 0 | 8 |
| Jim Pappin | 7 | 0 | 0 | 7 |
| Al Secord | 4 | 2 | 0 | 6 |
| Jeremy Roenick | 4 | 2 | 0 | 6 |
| Tony Amonte | 6 | 0 | 0 | 6 |
| Grant Mulvey | 4 | 0 | 1 | 5 |
| Bill Mosienko | 4 | 1 | 0 | 5 |
| Max Bentley | 4 | 1 | 0 | 5 |
| Pit Martin | 4 | 1 | 0 | 5 |
| Ken Wharram | 5 | 0 | 0 | 5 |
| Steve Thomas | 3 | 1 | 0 | 4 |
| Troy Murray | 4 | 0 | 0 | 4 |
| Bernie Nicholls | 1 | 2 | 0 | 3 |
| Brian Noonan | 2 | 1 | 0 | 3 |
| Paul Thompson | 2 | 1 | 0 | 3 |
| Darryl Sutter | 2 | 1 | 0 | 3 |
| Michel Goulet | 3 | 0 | 0 | 3 |
| Ted Bulley | 3 | 0 | 0 | 3 |
| Cliff Koroll | 3 | 0 | 0 | 3 |
| Darcy Rota | 3 | 0 | 0 | 3 |
| Ivan Boldirev | 3 | 0 | 0 | 3 |
| Roy Conacher | 3 | 0 | 0 | 3 |
| Rick Vaive | 3 | 0 | 0 | 3 |
| Eric Daze | 5 | 1 | 0 | 6 |
| John Gottselig | 1 | 1 | 0 | 2 |
| Alex Kaleta | 1 | 1 | 0 | 2 |
| Tom Lysiak | 2 | 0 | 0 | 2 |
| Ed Litzenberger | 2 | 0 | 0 | 2 |
| Doug Mohs | 2 | 0 | 0 | 2 |
| Dennis Hull | 2 | 0 | 0 | 2 |
| Reg Kerr | 2 | 0 | 0 | 2 |
| Tom Cook | 2 | 0 | 0 | 2 |
| Cully Dahlstrom | 2 | 0 | 0 | 2 |
| Jocelyn Lemieux | 2 | 0 | 0 | 2 |
| Steve Sullivan | 2 | 0 | 0 | 2 |
| Tyler Arnason | 2 | 0 | 0 | 2 |
| Jeff Hamilton | 2 | 0 | 0 | 2 |
| Players with 1 hat trick | 39 | 5 | 0 | 45 |
| TOTALS | 209 | 29 | 1 | 239 |

Regular season games since 1926.

MULTIPLE HAT TRICKS IN ONE GAME

| PLAYER | OPP | DATE |
|---------------------------|---------|----------|
| Doug Bentley/ Bill Thoms | vs. NYR | 02-07-43 |
| Doug Bentley/ Max Bentley | @ NYR | 02-26-47 |
| Bobby Hull/ Stan Mikita | @ BOS | 01-31-63 |
| Ken Wharram/ Stan Mikita | vs. DET | 02-18-68 |
| Al Secord/ Troy Murray | vs. PIT | 01-01-86 |
| Steve Sullivan/Eric Daze | vs. BOS | 03-09-03 |

BLACKHAWKS 4 OR MORE GOAL GAMES

| PLAYER | OPPONENT | DATE |
|----------------------|-----------------|----------|
| Frank Ingram (4) | vs Philadelphia | 01-01-31 |
| Paul Thompson (4) | vs Toronto | 02-03-32 |
| John Gottselig (4) | at NY Americans | 01-09-36 |
| Max Bentley (4) | vs NY Rangers | 01-28-43 |
| Doug Bentley (4) | at NY Rangers | 02-22-44 |
| Clint Smith (4) | vs Montreal | 03-04-45 |
| Alex Kaleta (4) | at Toronto | 01-26-46 |
| Doug Bentley (4) | at NY Rangers | 02-26-47 |
| Jim Conacher (4) | vs NY Rangers | 11-25-48 |
| Bill Mosienko (4) | at Detroit | 11-27-48 |
| Jack McIntyre (4) | at Toronto | 11-17-56 |
| Bobby Hull (4) | vs Toronto | 02-21-60 |
| Bobby Hull (4) | at Detroit | 02-01-62 |
| Bobby Hull (4) | vs Boston | 12-15-65 |
| Bobby Hull (4) | vs NY Rangers | 01-16-66 |
| Stan Mikita (4) | vs Pittsburgh | 12-06-67 |
| Pit Martin (4) | vs Detroit | 03-30-69 |
| Stan Mikita (4) | vs St.Louis | 12-16-70 |
| Al Secord (4) | vs Toronto | 11-01-81 |
| Grant Mulvey (5) | vs St.Louis | 02-03-82 |
| Darryl Sutter (4) | vs Quebec | 12-12-82 |
| Al Secord (4) | vs #Toronto | 01-07-87 |
| Steve Thomas (4) | vs New Jersey | 03-22-90 |
| Jeremy Roenick (4) | at NY Islanders | 12-07-91 |
| Brian Noonan (4) | vs Detroit | 12-29-91 |
| Jeremy Roenick (4) | vs Winnipeg | 02-24-94 |
| Bernie Nicholls (4) | at Vancouver | 02-05-95 |
| Bernie Nicholls (4) | at Los Angeles | 02-28-95 |
| Eric Daze (4) | at Florida | 03-15-98 |
| Michael Nylander (4) | at Boston | 12-04-99 |

BLACKHAWKS WITH 1 CAREER HAT TRICK

| | |
|-------------------|---------------------|
| Adam Brown | Harold (Mush) March |
| Dustin Byfuglien | Nick Mickoski |
| Jim Conacher | Earl Miller |
| Pete Conacher | Ab McDonald |
| Adam Creighton | Jack McIntyre |
| J.P. Dumont | Eric Nesterenko |
| Curt Fraser | Michael Nylander |
| George Gee | Rick Paterson |
| Dirk Graham | Wayne Presley |
| Red Hamill | Fido Purpur |
| George Hay | Dick Redmond |
| Ken Hodge | Doc Romnes |
| Pete Horeck | Ron Sedlbauer |
| Frank Ingram | Patrick Sharp |
| Regis (Pep) Kelly | Art Somers |
| Bill Kendall | Clint Smith |
| Hec Lalande | Gaye Stewart |
| Wilder Larochelle | Bill Thoms |
| Tony Lewick | Jonathan Toews |
| Ted Lindsay | Doug Wilson |
| Steve Ludzik | John Wilson |
| Dan Maloney | Alex Zhamnov |

GATE ALL-TIME HAT TRICKS

| NO. | NAME | DATE | TEAM | NO. | NAME | DATE | TEAM |
|-----|--------------------|----------|----------|-----|-------------------|----------|------------|
| 1 | George Hay | 02-19-27 | vs DET * | 44 | Roy Conacher | 02-05-48 | @ MTL |
| 2 | Art Somers | 11-21-29 | vs OTT | 45 | Gaye Stewart | 02-25-48 | @ NYR |
| 3 | Earl Miller | 12-08-29 | vs NYA | 46 | Jim Conacher (4) | 11-25-48 | vs NYR |
| 4 | Frank Ingram (4) | 01-01-31 | vs PHI.Q | 47 | Bill Mosienko (4) | 11-27-48 | @ DET |
| 5 | Tommy Cook | 02-05-31 | vs PHI.Q | 48 | Roy Conacher | 12-25-49 | @ BOS |
| 6 | Paul Thompson (4) | 02-03-32 | vs TOR | 49 | Roy Conacher | 03-22-50 | @ BOS |
| 7 | Tommy Cook | 03-04-32 | vs NYA | 50 | Bill Mosienko | 03-23-52 | @ NYR |
| 8 | Paul Thompson | 01-01-33 | vs MTL | 51 | Pete Conacher | 03-19-54 | vs BOS |
| 9 | Bill Kendall | 12-17-33 | vs MTL | 52 | Ed Litzenberger | 02-23-55 | vs BOS ** |
| 10 | Doc Romnes | 03-05-35 | vs NYA | 53 | Nick Mickoski | 11-18-55 | vs BOS |
| 11 | Harold March | 03-16-35 | @ BOS | 54 | Tony Leswick | 03-08-56 | vs NYR *** |
| 12 | John Gottselig (4) | 01-09-36 | @ NYA | 55 | Jack McIntyre (4) | 11-17-56 | @ TOR |
| 13 | Regis Kelly | 01-26-37 | @ NYA | 56 | Johnny Wilson | 01-30-57 | @ NYR |
| 14 | Wilder Larochelle | 01-28-37 | @ MTL | 57 | Hec Lalande | 02-27-57 | @ NYR |
| 15 | Paul Thompson | 03-18-37 | @ NYA | 58 | Eric Nesterenko | 03-02-58 | vs TOR |
| 16 | John Gottselig | 11-13-38 | vs MTL | 59 | Ed Litzenberger | 02-07-59 | @ NYR |
| 17 | Doug Bentley | 12-04-41 | vs MTL | 60 | Ted Lindsay | 02-22-59 | vs TOR |
| 18 | Red Hamill | 01-08-42 | vs MTL | 61 | Bobby Hull | 12-06-59 | @ BOS |
| 19 | Doug Bentley | 11-19-42 | vs DET | 62 | Bobby Hull | 12-20-59 | vs TOR |
| 20 | Max Bentley | 12-06-42 | vs MTL | 63 | Bobby Hull | 12-27-59 | vs BOS |
| 21 | Max Bentley (4) | 01-28-43 | vs NYR | 64 | Bobby Hull (4) | 02-21-60 | vs TOR |
| 22 | Doug Bentley | 02-07-43 | vs NYR | 65 | Bobby Hull | 10-09-60 | vs NYR |
| 23 | Bill Thoms | 02-07-43 | vs NYR | 66 | Bobby Hull | 11-29-61 | vs BOS |
| 24 | Cully Dahlstrom | 11-14-43 | vs NYR | 67 | Ab Mc Donald | 12-06-61 | @ NYR |
| 25 | Doug Bentley | 11-25-43 | vs DET | 68 | Bobby Hull (4) | 02-01-62 | @ DET |
| 26 | Fido Purpur | 12-05-43 | vs NYR | 69 | Bobby Hull | 01-31-63 | @ BOS |
| 27 | Bill Mosienko | 12-26-43 | @ NYR | 70 | Stan Mikita | 01-31-63 | @ BOS |
| 28 | Bill Mosienko | 01-13-44 | vs NYR | 71 | Bobby Hull | 02-17-63 | vs BOS |
| 29 | Doug Bentley (4) | 02-22-44 | @ NYR | 72 | Stan Mikita | 02-21-63 | @ DET |
| 30 | Cully Dahlstrom | 02-27-44 | vs NYR | 73 | Stan Mikita | 02-24-63 | vs BOS |
| 31 | Bill Mosienko | 11-26-44 | vs DET | 74 | Stan Mikita | 10-16-63 | vs BOS |
| 32 | Clint Smith (4) | 03-04-45 | vs MTL | 75 | Ken Wharram | 10-29-63 | vs DET |
| 33 | Max Bentley | 11-08-45 | @ NYR | 76 | Bobby Hull | 11-17-63 | vs TOR |
| 34 | Doug Bentley | 12-23-45 | vs DET | 77 | Stan Mikita | 12-11-63 | @ NYR |
| 35 | Max Bentley | 01-20-46 | vs NYR | 78 | Bobby Hull | 01-11-64 | vs DET |
| 36 | George Gee | 01-23-46 | vs MTL | 79 | Ken Wharram | 03-01-64 | vs MTL |
| 37 | Alex Kaleta (4) | 01-26-46 | @ TOR | 80 | Bobby Hull | 10-25-64 | @ NYR |
| 38 | Pete Horeck | 03-13-46 | vs DET | 81 | Bobby Hull | 11-15-64 | vs TOR |
| 39 | Alex Kaleta | 11-16-46 | @ NYR | 82 | Bobby Hull | 10-23-65 | @ TOR |
| 40 | Doug Bentley (4) | 02-26-47 | @ NYR | 83 | Bobby Hull | 11-07-65 | vs TOR |
| 41 | Max Bentley | 02-26-47 | @ NYR | 84 | Stan Mikita | 12-04-65 | @ BOS |
| 42 | Adam Brown | 03-03-47 | @ NYR | 85 | Stan Mikita | 12-05-65 | @ NYR |
| 43 | Doug Bentley | 12-25-47 | @ BOS | 86 | Bobby Hull (4) | 12-15-65 | vs BOS |

DID YOU KNOW?


Bill Mosienko collected an amazing three goals in 21 seconds at Madison Square Garden in a 7-6 Blackhawks victory over the Rangers (3-23-52).



ALL-TIME HAT TRICKS

| NO. | NAME | DATE | TEAM | NO. | NAME | DATE | TEAM |
|-----|-----------------|----------|----------|-----|-------------------|----------|--------|
| 87 | Ken Hodge | 01-15-66 | @ MTL | 126 | Stan Mikita | 02-10-74 | vs PIT |
| 88 | Bobby Hull (4) | 01-16-66 | vs NYR | 127 | Jim Pappin | 02-17-74 | vs TOR |
| 89 | Stan Mikita | 11-27-66 | @ BOS | 128 | Darcy Rota | 10-27-74 | vs STL |
| 90 | Doug Mohns | 12-08-66 | @ BOS | 129 | Jim Pappin | 02-12-75 | vs BOS |
| 91 | Bobby Hull | 01-11-67 | vs DET | 130 | Jim Pappin | 02-22-75 | vs WSH |
| 92 | Doug Mohns | 01-19-67 | @ BOS | 131 | Ivan Boldirev | 12-23-75 | vs STL |
| 93 | Bobby Hull | 02-11-67 | @ TOR | 132 | Cliff Koroll | 03-16-76 | @ KC |
| 94 | Bobby Hull | 03-01-67 | vs NYR | 133 | Dick Redmond | 02-12-77 | @ COL |
| 95 | Bobby Hull | 11-22-67 | @ NYR | 134 | Darcy Rota | 03-26-77 | vs MIN |
| 96 | Stan Mikita | 11-25-67 | @ MIN | 135 | Ivan Boldirev | 11-25-77 | @ COL |
| 97 | Stan Mikita (4) | 12-06-67 | vs PIT | 136 | Cliff Koroll | 01-18-78 | vs WSH |
| 98 | Ken Wharram | 02-18-68 | vs DET | 137 | Grant Mulvey | 03-22-78 | @ WSH |
| 99 | Stan Mikita | 02-18-68 | vs DET | 138 | Darcy Rota | 11-25-78 | @ MTL |
| 100 | Jim Pappin | 10-16-68 | vs MIN | 139 | Ted Bulley | 01-06-79 | @ TOR |
| 101 | Bobby Hull | 11-14-68 | @ PIT | 140 | Ivan Boldirev | 02-17-79 | @ STL |
| 102 | Bobby Hull | 12-08-68 | vs BOS | 141 | Grant Mulvey | 03-29-79 | vs NYI |
| 103 | Ken Wharram | 01-26-69 | vs LA | 142 | Ted Bulley | 10-24-79 | vs WIN |
| 104 | Jim Pappin | 01-30-69 | @ PHIL | 143 | Grant Mulvey | 12-23-79 | vs NYI |
| 105 | Bobby Hull | 02-20-69 | @ LA | 144 | Tom Lysiak | 10-19-80 | vs WSH |
| 106 | Ken Wharram | 03-26-69 | vs NYR | 145 | Reg Kerr | 10-29-80 | vs WPG |
| 107 | Pit Martin (4) | 03-30-69 | vs DET | 146 | Ron Sedlbauer | 11-23-80 | vs HFD |
| 108 | Stan Mikita | 11-09-69 | vs TOR | 147 | Reg Kerr | 12-07-80 | @ NYR |
| 109 | Cliff Koroll | 12-14-69 | vs PHIL | 148 | Rick Paterson | 01-28-81 | vs VAN |
| 110 | Jim Pappin | 02-01-70 | vs MIN | 149 | Grant Mulvey | 10-10-81 | @ TOR |
| 111 | Stan Mikita | 02-11-70 | vs PIT | 150 | Darryl Sutter | 10-18-81 | vs EDM |
| 112 | Pit Martin | 04-05-70 | vs MTL | 151 | Al Secord (4) | 11-01-81 | vs TOR |
| 113 | Bobby Hull | 11-22-70 | vs CALIF | 152 | Grant Mulvey (5) | 02-03-82 | vs STL |
| 114 | Pit Martin | 12-06-70 | vs TOR | 153 | Ted Bulley | 02-13-82 | @ TOR |
| 115 | Stan Mikita (4) | 12-16-70 | vs STL | 154 | Steve Larmer | 11-14-82 | vs MIN |
| 116 | Bobby Hull | 02-06-71 | @ MIN | 155 | Darryl Sutter (4) | 12-12-82 | vs QUE |
| 117 | Bobby Hull | 02-21-71 | vs LA | 156 | Steve Larmer | 12-18-82 | @ TOR |
| 118 | Bobby Hull | 12-22-71 | @ CALIF | 157 | Tom Lysiak | 01-12-83 | vs EDM |
| 119 | Jim Pappin | 03-01-72 | @ LA | 158 | Al Secord | 02-12-83 | @ MIN |
| 120 | Dennis Hull | 11-04-72 | @ MIN | 159 | Denis Savard | 10-15-83 | @ TOR |
| 121 | Dan Maloney | 11-08-72 | vs NYI | 160 | Denis Savard | 11-29-84 | @ PIT |
| 122 | Pit Martin | 11-29-72 | vs DET | 161 | Denis Savard | 12-09-84 | vs TOR |
| 123 | Stan Mikita | 12-05-73 | @ DET | 162 | Denis Savard | 12-16-84 | vs MIN |
| 124 | Dennis Hull | 01-06-74 | vs CALIF | 163 | Darryl Sutter | 03-02-85 | @ STL |
| 125 | Pit Martin | 01-09-74 | vs LA | 164 | Denis Savard | 12-15-85 | vs DET |

RECORDS



DID YOU KNOW?

Bobby Hull had at least one hat trick against every Original Six team except for Montreal (3 vs. DET, 5 vs. NYR, 7 vs. BOS, 7 vs. TOR).

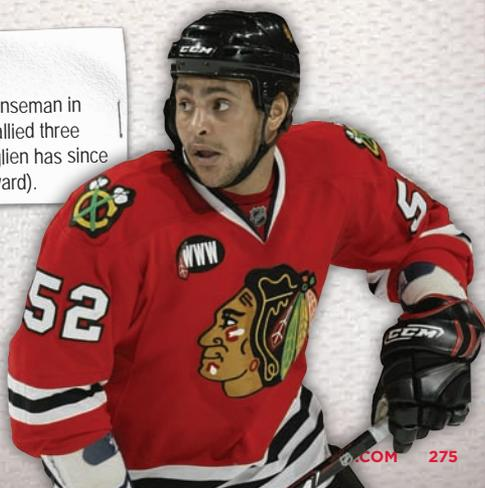
GATE ALL-TIME HAT TRICKS

| NO. | NAME | DATE | TEAM | NO. | NAME | DATE | TEAM |
|-----|--------------------|----------|--------|-----|----------------------|----------|------------|
| 165 | Steve Ludzik | 12-28-85 | @ WSH | 204 | Brian Noonan | 12-27-91 | vs WPG |
| 166 | Al Secord | 01-01-86 | vs PIT | 205 | Brian Noonan (4) | 12-29-91 | vs DET |
| 167 | Troy Murray | 01-01-86 | vs PIT | 206 | Jeremy Roenick | 11-07-92 | @ QUE |
| 168 | Curt Fraser | 02-13-86 | vs TOR | 207 | Michel Goulet | 11-08-92 | vs PIT |
| 169 | Troy Murray | 02-19-86 | vs MIN | 208 | Steve Larmer | 11-28-92 | @ CGY |
| 170 | Troy Murray | 02-27-86 | @ LA | 209 | Steve Larmer | 12-23-92 | @ OTT |
| 171 | Steve Larmer | 03-12-86 | vs BUF | 210 | Michel Goulet | 01-17-93 | vs TOR |
| 172 | Al Secord | 11-01-86 | @ MIN | 211 | Jocelyn Lemieux | 01-02-94 | vs WPG |
| 173 | Denis Savard | 11-23-86 | vs NJ | 212 | Jeremy Roenick (4) | 02-24-94 | vs WPG |
| 174 | Al Secord (4) | 01-07-87 | vs TOR | 213 | Bernie Nicholls (4) | 02-05-95 | @ VAN |
| 175 | Denis Savard | 03-18-87 | @ TOR | 214 | Bernie Nicholls (4) | 02-28-95 | @ LA |
| 176 | Denis Savard | 04-05-87 | vs TOR | 215 | Bernie Nicholls | 03-21-95 | @ SJ |
| 177 | Denis Savard | 11-08-87 | vs MIN | 216 | Tony Amonte | 02-22-96 | vs STL**** |
| 178 | Wayne Presley | 11-11-87 | vs DET | 217 | Tony Amonte | 11-30-96 | @ LA |
| 179 | Rick Vaive | 11-18-87 | vs MIN | 218 | Tony Amonte | 03-16-97 | vs. NYI |
| 180 | Steve Thomas | 01-08-88 | vs TOR | 219 | Alex Zhamnov | 04-11-97 | vs. CGY |
| 181 | Denis Savard | 01-17-88 | vs WSH | 220 | Eric Daze | 04-13-97 | @ DAL |
| 182 | Rick Vaive | 02-28-88 | vs PIT | 221 | Eric Daze (4) | 03-15-98 | @ FLA |
| 183 | Steve Larmer | 03-28-88 | @ MIN | 222 | Tony Amonte | 11-28-98 | @ CGY |
| 184 | Rick Vaive | 10-12-88 | vs WPG | 223 | Tony Amonte | 03-28-99 | vs. STL |
| 185 | Adam Creighton | 02-19-89 | vs MTL | 224 | Jean-Pierre Dumont | 04-08-99 | vs. NYR |
| 186 | Troy Murray | 10-24-89 | @ DET | 225 | Michael Nylander (4) | 12-04-99 | @ BOS |
| 187 | Jeremy Roenick | 12-23-89 | @ TOR | 226 | Tony Amonte | 03-12-00 | @ TB |
| 187 | Denis Savard | 12-30-89 | vs HFD | 227 | Steve Sullivan | 12-21-00 | vs. VAN |
| 188 | Al Secord | 01-11-90 | @ PHIL | 228 | Eric Daze | 12-07-01 | vs. NYI |
| 190 | Steve Thomas | 01-14-90 | vs CGY | 229 | Eric Daze | 12-31-01 | @ OTT |
| 191 | Dirk Graham | 02-08-90 | @ DET | 230 | Eric Daze | 12-11-02 | @ NYR |
| 192 | Jocelyn Lemieux | 02-20-90 | @ STL | 231 | Tyler Arnason | 12-28-02 | @ SJ |
| 193 | Steve Thomas (4) | 03-22-90 | vs NJ | 232 | Steve Sullivan | 03-09-03 | vs. BOS |
| 194 | Jeremy Roenick | 10-11-90 | vs PIT | 233 | Eric Daze | 03-09-03 | vs. BOS |
| 195 | Steve Larmer | 10-13-90 | @ MIN | 234 | Tyler Arnason | 03-19-04 | vs. VAN |
| 196 | Steve Thomas | 11-17-90 | @ QUE | 235 | Jeff Hamilton | 12-02-06 | @ NSH |
| 197 | Jeremy Roenick | 12-16-90 | vs MIN | 236 | Jeff Hamilton | 03-10-07 | @ PHX |
| 198 | Doug Wilson | 01-26-91 | vs TOR | 237 | Patrick Sharp | 11-17-07 | @ DET |
| 199 | Michel Goulet | 02-23-91 | @ MIN | 238 | Dustin Byfuglien | 11-30-07 | vs. PHX |
| 200 | Steve Larmer | 10-10-91 | vs VAN | 239 | Jonathan Toews | 02-27-09 | vs. PIT |
| 201 | Brian Noonan | 12-05-91 | vs LA | | | | |
| 202 | Jeremy Roenick (4) | 12-07-91 | @ NYI | | | | |
| 203 | Steve Larmer | 12-08-91 | vs MIN | | | | |

* at Windsor
 ** at St. Paul, Minnesota
 *** at St. Louis
 **** 1st hat trick at United Center

DID YOU KNOW?

Dustin Byfuglien became only the third defenseman in team history to record a hat trick when he tallied three goals against Phoenix Nov. 30, 2007. Byfuglien has since changed his number (33) and position (forward).





SHUTOUTS: FOR & AGAINST

| YEAR | HOME | | | ROAD | | | YEAR | HOME | | | ROAD | | |
|---------|------|---|---|------|---|---|---------------|------------------------|------------|-----------|------------|------------|-----------|
| | W | L | T | W | L | T | | W | L | T | W | L | T |
| 1926-27 | 2 | 2 | 0 | 3 | 3 | 0 | 1968-69 | 1 | 0 | 0 | 4 | 2 | 0 |
| 1927-28 | 1 | 5 | 1 | 2 | 6 | 0 | 1969-70 | 8 | 1 | 1 | 6 | 3 | 0 |
| 1928-29 | 1 | 9 | 1 | 2 | 9 | 1 | 1970-71 | 4 | 0 | 0 | 2 | 0 | 0 |
| 1929-30 | 2 | 1 | 0 | 1 | 2 | 0 | 1971-72 | 12 | 0 | 0 | 2 | 0 | 0 |
| 1930-31 | 5 | 1 | 0 | 6 | 1 | 1 | 1972-73 | 3 | 0 | 0 | 1 | 2 | 0 |
| 1931-32 | 3 | 3 | 0 | 1 | 6 | 0 | 1973-74 | 5 | 0 | 0 | 6 | 1 | 0 |
| 1932-33 | 2 | 2 | 2 | 0 | 5 | 1 | 1974-75 | 7 | 0 | 0 | 0 | 3 | 0 |
| 1933-34 | 5 | 1 | 2 | 2 | 4 | 1 | 1975-76 | 3 | 2 | 0 | 1 | 0 | 0 |
| 1934-35 | 5 | 1 | 0 | 3 | 5 | 0 | 1976-77 | 1 | 2 | 0 | 1 | 5 | 0 |
| 1935-36 | 5 | 1 | 0 | 3 | 2 | 1 | 1977-78 | 5 | 3 | 0 | 1 | 3 | 1 |
| 1936-37 | 1 | 3 | 0 | 2 | 2 | 2 | 1978-79 | 2 | 2 | 0 | 2 | 0 | 0 |
| 1937-38 | 1 | 3 | 0 | 0 | 2 | 0 | 1979-80 | 4 | 1 | 2 | 0 | 2 | 0 |
| 1938-39 | 3 | 5 | 0 | 2 | 2 | 0 | 1980-81 | 0 | 1 | 0 | 0 | 1 | 0 |
| 1939-40 | 2 | 1 | 0 | 2 | 3 | 0 | 1981-82 | 2 | 0 | 0 | 0 | 1 | 0 |
| 1940-41 | 2 | 3 | 0 | 1 | 0 | 0 | 1982-83 | 4 | 0 | 0 | 1 | 0 | 0 |
| 1941-42 | 2 | 2 | 0 | 1 | 2 | 0 | 1983-84 | 2 | 1 | 0 | 1 | 2 | 0 |
| 1942-43 | 1 | 0 | 0 | 0 | 2 | 0 | 1984-85 | 1 | 0 | 0 | 1 | 1 | 0 |
| 1943-44 | 1 | 1 | 1 | 1 | 0 | 0 | 1985-86 | 1 | 0 | 0 | 0 | 0 | 0 |
| 1944-45 | 2 | 0 | 1 | 0 | 1 | 1 | 1986-87 | 1 | 0 | 0 | 0 | 1 | 0 |
| 1945-46 | 0 | 0 | 0 | 1 | 0 | 0 | 1987-88 | 0 | 0 | 0 | 0 | 4 | 0 |
| 1946-47 | 0 | 0 | 1 | 0 | 2 | 0 | 1988-89 | 0 | 0 | 0 | 0 | 3 | 0 |
| 1947-48 | 0 | 1 | 0 | 1 | 1 | 0 | 1989-90 | 2 | 1 | 0 | 0 | 2 | 0 |
| 1948-49 | 0 | 2 | 0 | 0 | 0 | 0 | 1990-91 | 2 | 1 | 0 | 2 | 2 | 0 |
| 1949-50 | 3 | 2 | 1 | 1 | 6 | 0 | 1991-92 | 5 | 0 | 0 | 1 | 2 | 0 |
| 1950-51 | 1 | 2 | 0 | 1 | 2 | 1 | 1992-93 | 6 | 1 | 0 | 3 | 2 | 0 |
| 1951-52 | 1 | 4 | 1 | 0 | 5 | 0 | 1993-94 | 4 | 1 | 0 | 3 | 2 | 0 |
| 1952-53 | 5 | 4 | 1 | 0 | 5 | 0 | 1994-95 | 1 | 0 | 0 | 4 | 1 | 0 |
| 1953-54 | 2 | 5 | 2 | 1 | 7 | 0 | 1995-96 | 2 | 4 | 0 | 3 | 0 | 0 |
| 1954-55 | 0 | 3 | 0 | 0 | 4 | 0 | 1996-97 | 2 | 6 | 0 | 1 | 1 | 0 |
| 1955-56 | 2 | 4 | 0 | 2 | 4 | 0 | 1997-98 | 4 | 6 | 0 | 5 | 4 | 1 |
| 1956-57 | 2 | 4 | 1 | 0 | 6 | 0 | 1998-99 | 3 | 1 | 0 | 1 | 4 | 0 |
| 1957-58 | 4 | 5 | 1 | 2 | 1 | 0 | 1999-00 | 2 | 3 | 0 | 2 | 1 | 0 |
| 1958-59 | 0 | 0 | 0 | 1 | 3 | 0 | 2000-01 | 5 | 7 | 0 | 1 | 2 | 0 |
| 1959-60 | 4 | 3 | 0 | 2 | 3 | 0 | 2001-02 | 4 | 1 | 0 | 2 | 2 | 0 |
| 1960-61 | 4 | 1 | 0 | 2 | 2 | 0 | 2002-03 | 4 | 3 | 1 | 4 | 1 | 0 |
| 1961-62 | 6 | 2 | 0 | 2 | 1 | 1 | 2003-04 | 4 | 3 | 0 | 0 | 4 | 0 |
| 1962-63 | 1 | 1 | 1 | 3 | 1 | 0 | 2004-05 | -- SEASON CANCELLED -- | | | | | |
| 1963-64 | 6 | 1 | 0 | 1 | 5 | 0 | 2005-06 | 2 | 0 | - | 0 | 3 | - |
| 1964-65 | 5 | 1 | 0 | 1 | 2 | 1 | 2006-07 | 2 | 4 | - | 1 | 3 | - |
| 1965-66 | 1 | 1 | 0 | 3 | 3 | 0 | 2007-08 | 4 | 2 | - | 0 | 3 | - |
| 1966-67 | 4 | 2 | 0 | 2 | 2 | 0 | 2008-09 | 3 | 2 | - | 3 | 3 | - |
| 1967-68 | 3 | 2 | 0 | 3 | 5 | 0 | TOTALS | 227 | 153 | 21 | 126 | 102 | 13 |

RECORDS

DID YOU KNOW?

Tony Esposito led the Blackhawks to a perfect 14-0 record in games decided by a shutout during the 1971-72 season.

Espo Excels With Zeroes

Tony O Proves He's Blankety Blank Good Goal Tender

By Glen Ross

If you were to establish that Tony Esposito is a record with 15 shutouts during the season, some points would naturally come that he followed up mostly on the excellent soft touches in the organization division.

Well, here's the way Tony O got his 15: St. Louis (twice) 2-0 and 1-0, Toronto (twice) 2-0 and 1-0, Detroit (twice) 1-0 and 1-0, Boston (twice) 1-0 and 0-0, Los Angeles 0-0, St. Louis 0-0 and 1-0, Philadelphia 1-0, Oakland 0-0 and Pittsburgh 0-0 and 0-0.

That's right, six each from Montreal, Detroit, Boston and Toronto (for eight against the tough East teams). The other seven in the West division. Only seven that escaped the blankety blank Tony O record for shutouts.

New Wave 1-0

But more important, look at those 1-0 games. They seemed to be lost 0-0 games against St. Louis, Detroit, Montreal and Boston. They felt some big game with Boston and you have this idea that Tony O seemed for almost unexplained.

with? St. Louis, No. 1 in the West. Boston, 1st place, Montreal, Detroit: All from the West. Detroit: Best to make the playoffs.

15 Games with Goal

During the 15 shutouts, the Hawks played 15 games in which they were shut out.

That's right, six each from Montreal, Detroit, Boston and Toronto (for eight against the tough East teams). The other seven in the West division. Only seven that escaped the blankety blank Tony O record for shutouts.

Opponents not only one goal

They played in 18 of those with Denis DeJongue and Gerry Desjardins playing the others. So, it wouldn't be hard to conceive of another seven shutouts in the record books.

Tony O stopped Boston twice and the only other time the Bruins were shutout by Eddie Giacomin 2-0 back on Nov. 26.

Six of the 15 shutouts registered by Tony O were on the road. Possibly the tip off on the final of the 15 shutouts was the Oct. 20 shutout 2-0 over Montreal, his first victory of the year. He lost one before finally winning. It was a major story that they were able to shut out the great Montrealers.

As it turned out it was only one of 15 shutouts for Tony O and it was only one of the many times the famous Canadian was home.



Tony Esposito

RECORD OF TONY (8) ESPOSITO 1969-72

- Oct. 22 at Montreal—2-0
- Nov. 9 Toronto—0-0
- Nov. 16 Montreal—1-0
- Nov. 20 Los Angeles—0-0
- Dec. 19 at Oakland—0-0
- Dec. 21 St. Louis—0-0
- Dec. 27 at Pittsburgh—0-0

SHUTOUTS & SCORELESS TIES

SHUTOUTS BY HAWKS GOALTENDERS

| RK. | NAME | SHUTOUTS |
|-----|--------------------|----------|
| 1. | TONY ESPOSITO* | 74 |
| 2. | GLENN HALL | 51 |
| 3. | CHUCK GARDINER | 42 |
| 4. | ED BELFOUR | 30 |
| 5. | MIKE KARAKAS** | 28 |
| | JOCELYN THIBAUT | 28 |
| 7. | AL ROLLINS | 17 |
| 8. | JEFF HACKETT | 14 |
| 9. | DENIS DEJORDY | 13 |
| 10. | MURRAY BANNERMAN | 8 |
| | LORNE CHABOT | 8 |
| 12. | HUGH LEHMAN | 6 |
| | PAUL GOODMAN | 6 |
| | NIKOLAI KHABIBULIN | 6 |
| 15. | FRANK BRIMSEK | 5 |
| | HARRY LUMLEY | 5 |
| | GARY SMITH | 5 |
| 18. | SAM LO PRESTI | 4 |
| | DAVE DRYDEN | 4 |
| 20. | MIKE VEISOR | 3 |
| | MICHAEL LEIGHTON | 3 |
| | CRISTOBAL HUET | 3 |
| 23. | CHRIS TERRETI | 2 |
| | JIMMY WAITE | 2 |
| | WARREN SKORODENSKI | 2 |
| | JACQUES CLOUTIER | 2 |
| | CRAIG ANDERSON | 2 |
| | PATRICK LALIME | 2 |
| 29. | BERT GARDINER | 1 |
| | PAUL BIBEALUT | 1 |
| | EMILE FRANCIS | 1 |
| | HANK BASSEN | 1 |
| | JACK NORRIS | 1 |
| | BOB SAUVE | 1 |
| | DOMINIK HASEK | 1 |
| | STEVE PASSMORE | 1 |
| | ADAM MUNRO | 1 |
| | BRIAN BOUCHER | 1 |
| | COREY CRAWFORD | 1 |


BLACKHAWKS ALL-TIME SCORELESS TIES

| DATE | OPPONENT | CHI. GOALIE | OPP. GOALIE |
|----------|-----------|-------------|-------------|
| 11-26-27 | vs DET | GARDINER | HOLMES |
| 02-24-29 | vs DET | GARDINER | DOLSON |
| 02-28-29 | vs NYR | GARDINER | ROACH |
| 12-18-30 | @ MTL | GARDINER | HAINSWORTH |
| 12-18-32 | @ NYA | GARDINER | WORTERS |
| 01-05-33 | vs BOS | GARDINER | THOMPSON |
| 02-19-33 | vs MTL Ma | GARDINER | KERR |
| 12-21-33 | @ Mil. Ma | GARDINER | KERR |
| 01-11-34 | vs BOS | GARDINER | THOMPSON |
| 02-22-34 | vs NYA | GARDINER | WORTERS |
| 11-14-35 | @ DET | KARAKAS | N. SMITH |
| 11-12-36 | @ NYA | KARAKAS | WORTERS |
| 12-08-36 | @ NYR | KARAKAS | KERR |
| 02-20-44 | vs TOR | KARAKAS | BIBEALUT |
| 01-07-45 | @ NYR | KARAKAS | MCAULEY |
| 01-07-45 | vs TOR | KARAKAS | DURNAN |
| 12-04-46 | vs DET | BIBEALUT | LUMLEY |
| 11-13-49 | vs MTL | BRIMSEK | DURNAN |
| 12-02-50 | @ TOR | LUMLEY | ROLLINS |
| 01-31-52 | vs BOS | LUMLEY | HENRY |
| 03-15-53 | vs DET | ROLLINS | SAWCHUK |
| 11-01-53 | vs BOS | ROLLINS | HENRY |
| 03-05-54 | vs NYR | ROLLINS | BOWER |
| 03-03-57 | vs TOR | ROLLINS | CHADWICK |
| 12-28-57 | vs BOS | HALL | SIMMONS |
| 12-27-61 | @ TOR | HALL | BOWER |
| 10-13-62 | vs DET | HALL | SAWCHUK |
| 01-13-65 | @ TOR | DEJORDY | BOWER |
| 03-11-70 | vs BOS | ESPOSITO | JOHNSTON |
| 01-07-78 | @ STL | ESPOSITO | MYRE |
| 10-31-79 | vs BUF | ESPOSITO | SAUVE |
| 12-19-79 | vs PIT | ESPOSITO | MILLEN |
| 12-17-97 | @ EDM | HACKETT | JOSEPH |
| 01-08-03 | vs PHX | LEIGHTON | BIERK |

* Esposito and Michel Dumas shared a shutout on 2/23/75 vs. ATL.

** Karakas also played from 1935-39, but didn't record any shutouts.


GLENN HALL



ALL-TIME SHUTOUTS

| NO. | NAME | DATE | TEAM | SCORE | NO. | NAME | DATE | TEAM | SCORE |
|-----|------------------|----------|------------|--------|-----|---------------|----------|------------|--------|
| 1 | Hugh Lehman | 12-11-26 | @ MTL | 3-0 | 51 | Lorne Chabot | 12-09-34 | vs NYR | 4-0 |
| 2 | Hugh Lehman | 12-25-26 | vs DET | 2-0 | 52 | Lorne Chabot | 12-11-34 | vs DET | 4-0 |
| 3 | Hugh Lehman | 01-08-27 | @ PIT Pl. | 4-0 | 53 | Lorne Chabot | 01-05-35 | @ BOS | 6-0 |
| 4 | Hugh Lehman | 03-01-27 | vs NYR | 3-0 | 54 | Lorne Chabot | 01-22-35 | @ NYA | 2-0 |
| 5 | Hugh Lehman | 04-13-27 | @ BOS | 4-0 | 55 | Lorne Chabot | 02-14-35 | @ DET | 3-0 |
| 6 | Charles Gardiner | 11-26-27 | vs DET | 0-0 OT | 56 | Lorne Chabot | 03-03-35 | @ MTL | 3-0 |
| 7 | Charles Gardiner | 01-18-28 | vs DET | 2-0 | 57 | Mike Karakas | 11-14-35 | @ DET | 0-0 OT |
| 8 | Charles Gardiner | 02-05-28 | @ NYA | 6-0 | 58 | Mike Karakas | 11-17-35 | vs NYR | 3-0 |
| 9 | Charles Gardiner | 02-12-28 | @ NYR | 3-0 | 59 | Mike Karakas | 12-01-35 | vs MTL | 1-0 |
| 10 | Charles Gardiner | 12-27-28 | @ NYA | 2-0 | 60 | Mike Karakas | 12-08-35 | vs BOS | 1-0 |
| 11 | Charles Gardiner | 02-05-29 | @ DET | 1-0 | 61 | Mike Karakas | 12-25-35 | @ DET | 2-0 |
| 12 | Charles Gardiner | 02-24-29 | vs DET | 0-0 OT | 62 | Mike Karakas | 01-21-36 | @ NYR | 1-0 |
| 13 | Charles Gardiner | 02-28-29 | vs NYR | 0-0 OT | 63 | Mike Karakas | 02-02-36 | vs TOR | 2-0 |
| 14 | Charles Gardiner | 03-10-29 | vs PIT Pl. | 1-0 | 64 | Mike Karakas | 02-25-36 | @ MTL Ma. | 2-0 |
| 15 | Charles Gardiner | 11-24-29 | vs DET | 4-0 | 65 | Mike Karakas | 03-08-36 | vs MTL | 2-0 |
| 16 | Charles Gardiner | 02-25-30 | @ MTL Ma. | 2-0 | 66 | Mike Karakas | 11-12-36 | @ NYA | 0-0 OT |
| 17 | Charles Gardiner | 03-02-30 | vs PIT Pl. | 3-0 | 67 | Mike Karakas | 11-26-36 | @ DET | 2-0 |
| 18 | Charles Gardiner | 11-20-30 | vs BOS | 1-0 | 68 | Mike Karakas | 12-08-36 | @ NYR | 0-0 OT |
| 19 | Charles Gardiner | 11-23-30 | vs MTL | 3-0 | 69 | Mike Karakas | 01-21-37 | vs NYR | 2-0 |
| 20 | Charles Gardiner | 11-27-30 | @ NYR | 4-0 | 70 | Mike Karakas | 01-26-37 | @ NYA | 9-0 |
| 21 | Charles Gardiner | 11-29-30 | @ OTT | 3-0 | 71 | Mike Karakas | 01-09-38 | vs MTL Ma. | 1-0 |
| 22 | Charles Gardiner | 12-18-30 | @ MTL | 0-0 OT | 72 | Mike Karakas | 11-05-38 | @ TOR | 2-0 |
| 23 | Charles Gardiner | 01-08-31 | @ PHI Q. | 4-0 | 73 | Mike Karakas | 11-27-38 | @ NYR | 1-0 |
| 24 | Charles Gardiner | 01-11-31 | @ NYR | 2-0 | 74 | Mike Karakas | 12-11-38 | vs NYR | 4-0 |
| 25 | Charles Gardiner | 01-13-31 | @ NYA | 1-0 | 75 | Mike Karakas | 12-18-38 | vs NYA | 5-0 |
| 26 | Charles Gardiner | 01-15-31 | vs BOS | 2-0 | 76 | Mike Karakas | 01-08-39 | vs TOR | 1-0 |
| 27 | Charles Gardiner | 03-01-31 | vs OTT | 5-0 | 77 | Paul Goodman | 01-01-40 | vs DET | 1-0 |
| 28 | Charles Gardiner | 03-05-31 | vs NYA | 1-0 | 78 | Paul Goodman | 01-09-40 | @ MTL | 2-0 |
| 29 | Charles Gardiner | 03-17-31 | @ PHI Q. | 4-0 | 79 | Paul Goodman | 02-09-40 | @ NYR | 3-0 |
| 30 | Charles Gardiner | 12-20-31 | vs TOR | 1-0 OT | 80 | Paul Goodman | 02-11-40 | vs NYR | 3-0 |
| 31 | Charles Gardiner | 01-21-32 | @ NYA | 1-0 | 81 | Paul Goodman | 11-23-40 | @ TOR | 1-0 |
| 32 | Charles Gardiner | 02-03-32 | vs TOR | 7-0 | 82 | Paul Goodman | 12-19-40 | vs MTL | 2-0 |
| 33 | Charles Gardiner | 03-20-32 | vs BOS | 1-0 | 83 | Sam Lo Presti | 02-27-41 | vs DET | 1-0 |
| 34 | Charles Gardiner | 12-18-32 | @ NYA | 0-0 OT | 84 | Sam Lo Presti | 11-06-41 | vs BRKA | 1-0 |
| 35 | Charles Gardiner | 01-05-33 | vs BOS | 0-0 OT | 85 | Sam Lo Presti | 12-20-41 | @ TOR | 2-0 |
| 36 | Charles Gardiner | 01-19-33 | vs NYA | 6-0 | 86 | Sam Lo Presti | 02-15-42 | vs BOS | 2-0 |
| 37 | Charles Gardiner | 02-12-33 | vs MTL | 2-0 | 87 | Bert Gardiner | 02-21-43 | vs TOR | 5-0 |
| 38 | Charles Gardiner | 02-19-33 | vs MTL Ma. | 0-0 OT | 88 | Mike Karakas | 02-01-44 | @ BOS | 2-0 |
| 39 | Charles Gardiner | 11-12-33 | vs NYR | 1-0 | 89 | Mike Karakas | 02-20-44 | vs TOR | 0-0 |
| 40 | Charles Gardiner | 11-23-33 | @ NYA | 2-0 | 90 | Mike Karakas | 03-19-44 | vs DET | 2-0 |
| 41 | Charles Gardiner | 11-26-33 | vs BOS | 1-0 | 91 | Mike Karakas | 01-07-45 | @ NYR | 0-0 |
| 42 | Charles Gardiner | 12-14-33 | vs DET | 4-0 | 92 | Mike Karakas | 01-21-45 | vs TOR | 4-0 |
| 43 | Charles Gardiner | 12-21-33 | @ MTL Ma. | 0-0 OT | 93 | Mike Karakas | 02-18-45 | vs MTL | 0-0 |
| 44 | Charles Gardiner | 01-11-34 | vs BOS | 0-0 OT | 94 | Mike Karakas | 02-21-45 | vs BOS | 5-0 |
| 45 | Charles Gardiner | 01-14-34 | vs NYA | 4-0 | 95 | Mike Karakas | 01-05-46 | @ TOR | 3-0 |
| 46 | Charles Gardiner | 01-28-34 | vs TOR | 2-0 | 96 | Paul Bibeault | 12-04-46 | vs DET | 0-0 |
| 47 | Charles Gardiner | 01-30-34 | @ OTT | 2-0 | 97 | Emile Francis | 02-11-48 | @ BOS | 3-0 |
| 48 | Charles Gardiner | 02-22-34 | vs NYA | 0-0 OT | 98 | Frank Brimsek | 10-29-49 | @ NYR | 2-0 |
| 49 | Lorne Chabot | 11-22-34 | vs STL Ea. | 1-0 | 99 | Frank Brimsek | 11-13-49 | vs MTL | 0-0 |
| 50 | Lorne Chabot | 11-25-34 | vs BOS | 4-0 | 100 | Frank Brimsek | 02-01-50 | vs TOR | 3-0 |

RECORDS



AL ROLLINS



ALL-TIME SHUTOUTS

| NO. | NAME | DATE | TEAM | SCORE | NO. | NAME | DATE | TEAM | SCORE |
|-----|---------------|----------|--------|-------|-----|----------------|----------|--------|-------|
| 101 | Frank Brimsek | 02-15-50 | vs DET | 3-0 | 151 | Glenn Hall | 01-28-62 | @ NYR | 3-0 |
| 102 | Frank Brimsek | 03-15-50 | vs TOR | 4-0 | 152 | Glenn Hall | 02-18-62 | vs BOS | 6-0 |
| 103 | Harry Lumley | 11-26-50 | vs DET | 5-0 | 153 | Glenn Hall | 02-25-62 | vs BOS | 8-0 |
| 104 | Harry Lumley | 12-02-50 | @ TOR | 0-0 | 154 | Glenn Hall | 03-20-62 | vs DET | 3-0 |
| 105 | Harry Lumley | 12-09-50 | @ MTL | 5-0 | 155 | Glenn Hall | 10-13-62 | vs DET | 0-0 |
| 106 | Harry Lumley | 11-18-51 | vs TOR | 1-0 | 156 | Glenn Hall | 11-22-62 | vs TOR | 1-0 |
| 107 | Harry Lumley | 01-31-52 | vs BOS | 0-0 | 157 | Glenn Hall | 11-29-62 | @ BOS | 5-0 |
| 108 | Al Rollins | 10-12-52 | vs NYR | 2-0 | 158 | Glenn Hall | 01-26-63 | @ DET | 3-0 |
| 109 | Al Rollins | 11-23-52 | vs DET | 3-0 | 159 | Glenn Hall | 03-14-63 | @ BOS | 2-0 |
| 110 | Al Rollins | 01-18-53 | vs NYR | 2-0 | 160 | Glenn Hall | 11-02-63 | @ TOR | 2-0 |
| 111 | Al Rollins | 02-22-53 | vs BOS | 2-0 | 161 | Glenn Hall | 11-17-63 | vs TOR | 6-0 |
| 112 | Al Rollins | 02-27-53 | vs BOS | 3-0 | 162 | Glenn Hall | 11-28-63 | vs TOR | 2-0 |
| 113 | Al Rollins | 03-15-53 | vs DET | 0-0 | 163 | Glenn Hall | 12-08-63 | vs MTL | 3-0 |
| 114 | Al Rollins | 10-31-53 | vs MTL | 1-0 | 164 | Glenn Hall | 12-29-63 | vs TOR | 2-0 |
| 115 | Al Rollins | 11-01-53 | vs BOS | 0-0 | 165 | Glenn Hall | 02-23-64 | vs BOS | 2-0 |
| 116 | Al Rollins | 12-06-53 | @ DET | 5-0 | 166 | Glenn Hall | 03-17-64 | vs NYR | 4-0 |
| 117 | Al Rollins | 03-05-54 | vs NYR | 0-0 | 167 | Glenn Hall | 10-14-64 | vs BOS | 3-0 |
| 118 | Al Rollins | 03-19-54 | vs BOS | 7-0 | 168 | Denis De Jordy | 12-13-64 | vs DET | 5-0 |
| 119 | Al Rollins | 10-25-55 | vs BOS | 2-0# | 169 | Denis De Jordy | 01-13-65 | @ TOR | 0-0 |
| 120 | Al Rollins | 11-11-55 | vs TOR | 2-0 | 170 | Denis De Jordy | 01-31-65 | vs MTL | 0-0 |
| 121 | Al Rollins | 11-27-55 | @ BOS | 6-0 | 171 | Glenn Hall | 02-13-65 | @ NYR | 3-0 |
| 122 | Hank Bassen | 01-12-56 | @ BOS | 5-0 | 172 | Glenn Hall | 02-21-65 | vs BOS | 7-0 |
| 123 | Al Rollins | 10-30-56 | vs BOS | 4-0 | 173 | Glenn Hall | 03-07-65 | vs MTL | 7-0 |
| 124 | Al Rollins | 12-30-56 | vs TOR | 2-0 | 174 | Glenn Hall | 10-23-65 | @ TOR | 4-0 |
| 125 | Al Rollins | 03-03-57 | vs TOR | 0-0 | 175 | Glenn Hall | 11-07-65 | vs TOR | 9-0 |
| 126 | Glenn Hall | 10-08-57 | vs TOR | 1-0 | 176 | Glenn Hall | 11-27-65 | @ NYR | 1-0 |
| 127 | Glenn Hall | 10-27-57 | @ DET | 3-0 | 177 | Glenn Hall | 12-29-65 | @ NYR | 3-0 |
| 128 | Glenn Hall | 10-29-57 | vs DET | 1-0 | 178 | Glenn Hall | 11-24-66 | vs MTL | 5-0 |
| 129 | Glenn Hall | 11-09-57 | vs NYR | 5-0 | 179 | Denis De Jordy | 01-15-67 | vs TOR | 4-0 |
| 130 | Glenn Hall | 12-04-57 | @ NYR | 2-0 | 180 | Denis De Jordy | 02-05-67 | @ BOS | 5-0 |
| 131 | Glenn Hall | 12-28-57 | vs BOS | 0-0 | 181 | Denis De Jordy | 02-08-67 | vs MTL | 5-0 |
| 132 | Glenn Hall | 02-16-58 | vs MTL | 4-0 | 182 | Glenn Hall | 03-12-67 | vs TOR | 5-0 |
| 133 | Glenn Hall | 01-07-59 | @ NYR | 4-0 | 183 | Denis De Jordy | 04-02-67 | @ NYR | 8-0 |
| 134 | Glenn Hall | 12-16-59 | vs BOS | 4-0 | 184 | Denis De Jordy | 12-10-67 | @ PHIL | 3-0 |
| 135 | Glenn Hall | 12-23-59 | @ NYR | 3-0 | 185 | Denis De Jordy | 12-17-67 | vs TOR | 2-0 |
| 136 | Glenn Hall | 01-10-60 | vs MTL | 3-0 | 186 | Denis De Jordy | 12-31-67 | vs OAK | 3-0 |
| 137 | Glenn Hall | 02-14-60 | vs MTL | 2-0 | 187 | Dave Dryden | 02-21-68 | @ OAK | 1-0 |
| 138 | Glenn Hall | 03-03-60 | @ BOS | 2-0 | 188 | Denis De Jordy | 02-28-68 | @ TOR | 1-0 |
| 139 | Glenn Hall | 03-05-60 | vs NYR | 5-0 | 189 | Jack Norris | 03-10-68 | vs TOR | 4-0 |
| 140 | Glenn Hall | 10-12-60 | vs TOR | 3-0 | 190 | Dave Dryden | 11-20-68 | @ MIN | 2-0 |
| 141 | Glenn Hall | 11-09-60 | vs TOR | 2-0 | 191 | Dave Dryden | 11-24-68 | vs MIN | 6-0 |
| 142 | Glenn Hall | 12-14-60 | vs NYR | 4-0 | 192 | Denis De Jordy | 12-19-68 | @ DET | 2-0 |
| 143 | Glenn Hall | 12-25-60 | @ DET | 3-0 | 193 | Denis De Jordy | 01-30-69 | @ PHIL | 12-0 |
| 144 | Glenn Hall | 12-31-60 | @ DET | 3-0 | 194 | Dave Dryden | 02-15-69 | @ PHIL | 3-0 |
| 145 | Glenn Hall | 01-01-61 | vs DET | 3-0 | 195 | Tony Esposito | 10-25-69 | @ MTL | 5-0 |
| 146 | Glenn Hall | 11-07-61 | vs TOR | 6-0 | 196 | Tony Esposito | 11-09-69 | vs TOR | 9-0 |
| 147 | Glenn Hall | 11-15-61 | vs DET | 2-0 | 197 | Tony Esposito | 11-16-69 | vs MTL | 1-0 |
| 148 | Glenn Hall | 12-27-61 | @ TOR | 0-0 | 198 | Tony Esposito | 11-26-69 | vs LA | 6-0 |
| 149 | Glenn Hall | 01-01-62 | vs MTL | 2-0 | 199 | Tony Esposito | 12-19-69 | @ OAK | 4-0 |
| 150 | Glenn Hall | 01-11-62 | @ BOS | 6-0 | 200 | Tony Esposito | 12-21-69 | vs STL | 4-0 |

RECORDS

MIKE KARAKAS



ALL-TIME SHUTOUTS

| NO. | NAME | DATE | TEAM | SCORE | NO. | NAME | DATE | TEAM | SCORE |
|-----|---------------|----------|----------|-------|-----|--------------------|----------|---------|-------|
| 201 | Tony Esposito | 12-27-69 | @ PIT | 3-0 | 249 | Tony Esposito | 12-22-74 | vs TOR | 3-0 |
| 202 | Tony Esposito | 01-07-70 | vs DET | 7-0 | 250 | Tony Esposito | 02-23-75 | vs ATL | 4-0 |
| 203 | Tony Esposito | 01-14-70 | vs PIT | 5-0 | 251 | Tony Esposito | 04-06-75 | vs MIN | 3-0 |
| 204 | Tony Esposito | 01-17-70 | @ BOS | 1-0 | 252 | Tony Esposito | 10-12-75 | vs VANC | 3-0 |
| 205 | Tony Esposito | 01-31-70 | @ PHIL | 5-0 | 253 | Tony Esposito | 10-25-75 | @ KC | 4-0 |
| 206 | Tony Esposito | 03-11-70 | vs BOS | 0-0 | 254 | Tony Esposito | 11-09-75 | vs MIN | 3-0 |
| 207 | Tony Esposito | 03-22-70 | vs STL | 1-0 | 255 | Tony Esposito | 01-18-76 | vs PHIL | 2-0 |
| 208 | Tony Esposito | 03-26-70 | @ DET | 1-0 | 256 | Tony Esposito | 10-17-76 | vs MIN | 3-0 |
| 209 | Tony Esposito | 03-29-70 | vs TOR | 4-0 | 257 | Tony Esposito | 01-22-77 | @ DET | 3-0 |
| 210 | Tony Esposito | 10-24-70 | @ TOR | 1-0 | 258 | Mike Veisor | 10-16-77 | @ BUF | 2-0 |
| 211 | Tony Esposito | 10-25-70 | @ BUF | 4-0 | 259 | Tony Esposito | 10-23-77 | vs STL | 3-0 |
| 212 | Tony Esposito | 11-22-70 | vs CALIF | 9-0 | 260 | Tony Esposito | 12-18-77 | vs ATL | 3-0 |
| 213 | Tony Esposito | 01-21-71 | vs DET | 2-0 | 261 | Mike Veisor | 12-28-77 | vs TOR | 4-0 |
| 214 | Tony Esposito | 02-07-71 | vs PIT | 1-0 | 262 | Tony Esposito | 01-07-78 | @ STL | 0-0 |
| 215 | Tony Esposito | 03-21-71 | vs DET | 2-0 | 263 | Tony Esposito | 01-26-78 | vs CLE | 5-0 |
| 216 | Tony Esposito | 10-13-71 | vs STL | 1-0 | 264 | Tony Esposito | 04-01-78 | vs DET | 2-0 |
| 217 | Tony Esposito | 10-17-71 | vs LA | 4-0 | 265 | Tony Esposito | 01-10-79 | vs LA | 3-0 |
| 218 | Gary Smith | 11-03-71 | vs PHIL | 3-0 | 266 | Tony Esposito | 01-24-79 | @ VAN | 5-0 |
| 219 | Tony Esposito | 11-17-71 | vs VAN | 3-0 | 267 | Tony Esposito | 03-02-79 | @ COL | 4-0 |
| 220 | Gary Smith | 12-05-71 | vs LA | 7-0 | 268 | Tony Esposito | 03-25-79 | vs COL | 3-0 |
| 221 | Gary Smith | 12-19-71 | vs STL | 2-0 | 269 | Tony Esposito | 10-24-79 | vs WPG | 4-0 |
| 222 | Gary Smith | 01-08-72 | @ PIT | 4-0 | 270 | Tony Esposito | 10-31-79 | vs BUF | 0-0 |
| 223 | Tony Esposito | 01-19-72 | vs CALIF | 2-0 | 271 | Tony Esposito | 11-21-79 | vs WSH | 4-0 |
| 224 | Tony Esposito | 01-23-72 | vs TOR | 4-0 | 272 | Tony Esposito | 12-19-79 | vs PIT | 0-0 |
| 225 | Tony Esposito | 01-27-72 | vs VAN | 4-0 | 273 | Tony Esposito | 12-23-79 | vs NYI | 8-0 |
| 226 | Tony Esposito | 02-06-72 | vs MIN | 5-0 | 274 | Tony Esposito | 01-27-80 | vs MIN | 3-0 |
| 227 | Tony Esposito | 02-26-72 | vs CALIF | 3-0 | 275 | Murray Bannerman | 10-11-81 | vs CGY | 3-0 |
| 228 | Tony Esposito | 03-26-72 | vs STL | 4-0 | 276 | Tony Esposito | 11-15-81 | vs COL | 10-0 |
| 229 | Gary Smith | 04-01-72 | @ STL | 2-0 | 277 | Murray Bannerman | 10-20-82 | vs BUF | 4-0 |
| 230 | Tony Esposito | 12-06-72 | vs LA | 6-0 | 278 | Murray Bannerman | 11-21-82 | vs DET | 3-0 |
| 231 | Tony Esposito | 12-17-72 | vs LA | 2-0 | 279 | Murray Bannerman | 02-01-83 | @ STL | 5-0 |
| 232 | Tony Esposito | 01-06-73 | @ MIN | 2-0 | 280 | Tony Esposito | 03-27-83 | vs DET | 6-0 |
| 233 | Tony Esposito | 03-24-73 | vs ATL | 7-0 | 281 | Murray Bannerman | 03-30-83 | vs MIN | 5-0 |
| 234 | Tony Esposito | 10-10-73 | @ LA | 3-0 | 282 | Murray Bannerman | 11-30-83 | @ NYR | 4-0 |
| 235 | Tony Esposito | 10-17-73 | vs VAN | 5-0 | 283 | Murray Bannerman | 01-08-84 | vs VAN | 2-0 |
| 236 | Tony Esposito | 11-09-73 | @ VAN | 4-0 | 284 | Tony Esposito | 01-15-84 | vs PIT | 2-0 |
| 237 | Tony Esposito | 11-11-73 | @ LA | 3-0 | 285 | Warren Skorodenski | 11-17-84 | @ HFD | 7-0 |
| 238 | Tony Esposito | 12-01-73 | @ MTL | 5-0 | 286 | Warren Skorodenski | 04-03-85 | vs NJ | 5-0 |
| 239 | Tony Esposito | 02-03-74 | vs STL | 3-0 | 287 | Murray Bannerman | 11-20-85 | vs VAN | 2-0 |
| 240 | Tony Esposito | 02-08-74 | @ ATL | 3-0 | 288 | Bob Sauve | 01-28-87 | vs TOR | 5-0 |
| 241 | Tony Esposito | 02-13-74 | vs LA | 4-0 | 289 | Jacques Cloutier | 10-15-89 | vs DET | 3-0 |
| 242 | Tony Esposito | 02-16-74 | @ NYI | 4-0 | 290 | Jacques Cloutier | 10-29-89 | vs WSH | 1-0 |
| 243 | Tony Esposito | 02-20-74 | vs CALIF | 3-0 | 291 | Ed Belfour | 10-18-90 | vs TOR | 3-0 |
| 244 | Mike Veisor | 03-24-74 | vs MIN | 6-0 | 292 | Ed Belfour | 12-31-90 | @ DET | 4-0 |
| 245 | Tony Esposito | 10-16-74 | vs BOS | 6-0 | 293 | Ed Belfour | 01-28-91 | @ VAN | 1-0 |
| 246 | Tony Esposito | 10-20-74 | vs MIN | 6-0 | 294 | Ed Belfour | 03-03-91 | vs VAN | 8-0 |
| 247 | Tony Esposito | 11-23-74 | vs KC | 6-0 | 295 | Ed Belfour | 11-10-91 | vs HFD | 3-0 |
| 248 | Tony Esposito | 12-01-74 | vs MIN | 3-0 | 296 | Ed Belfour | 11-14-91 | vs TOR | 3-0 |

RECORDS

ED BELFOUR

ALL-TIME SHUTOUTS

| NO. | NAME | DATE | TEAM | SCORE | NO. | NAME | DATE | TEAM | SCORE |
|------|------------------|----------|--------|-------|-----|--------------------|----------|--------|-------|
| 297 | Dominik Hasek | 01-09-92 | vs TOR | 2-0 | 345 | Steve Passmore | 11-12-99 | vs NYI | 5-0 |
| 298 | Ed Belfour | 01-16-92 | vs TOR | 4-0 | 346 | Jocelyn Thibault | 03-21-00 | @ PHX | 3-0 |
| 299 | Ed Belfour | 01-25-92 | @ MIN | 2-0 | 347 | Jocelyn Thibault | 03-30-00 | vs TOR | 4-0 |
| 300 | Ed Belfour | 03-08-92 | vs BOS | 4-0 | 348 | Jocelyn Thibault | 12-03-00 | vs CBJ | 5-0 |
| 301 | Jimmy Waite | 10-10-92 | @ STL | 3-0 | 349 | Jocelyn Thibault | 12-16-00 | @ NSH | 3-0 |
| 302 | Ed Belfour | 11-05-92 | vs TOR | 1-0 | 350 | Jocelyn Thibault | 01-03-01 | vs VAN | 6-0 |
| 303 | Ed Belfour | 11-12-92 | vs STL | 1-0 | 351 | Jocelyn Thibault | 01-17-01 | vs FLA | 5-0 |
| 304 | Jimmy Waite | 12-06-92 | vs MTL | 2-0 | 352 | Jocelyn Thibault | 02-18-01 | vs LA | 3-0 |
| 305 | Ed Belfour | 12-12-92 | @ MIN | 3-0 | 353 | Jocelyn Thibault | 02-23-01 | vs ATL | 1-0 |
| 306 | Ed Belfour | 12-20-92 | vs MIN | 4-0 | 354 | Jocelyn Thibault | 10-11-01 | vs PHX | 3-0 |
| 307 | Ed Belfour | 12-31-92 | vs TB | 5-0 | 355 | Jocelyn Thibault | 12-17-01 | @ DET | 2-0 |
| 308 | Ed Belfour | 03-16-93 | @ CGY | 1-0 | 356 | Jocelyn Thibault | 01-04-02 | vs TB | 2-0 |
| 309 | Ed Belfour | 03-28-93 | vs HFD | 3-0 | 357 | Jocelyn Thibault | 01-06-02 | vs PIT | 2-0 |
| 310 | Ed Belfour | 11-07-93 | vs EDM | 3-0 | 358 | Jocelyn Thibault | 01-16-02 | @ FLA | 3-0 |
| 311 | Ed Belfour | 12-19-93 | vs ANA | 2-0 | 359 | Jocelyn Thibault | 04-14-02 | vs CBJ | 2-0 |
| 312 | Ed Belfour | 01-13-94 | vs TB | 1-0 | 360 | Jocelyn Thibault | 10-13-02 | vs BUF | 3-0 |
| 313 | Ed Belfour | 01-25-94 | @ DET | 5-0 | 361 | Jocelyn Thibault | 11-05-02 | @ DET | 2-0 |
| 314 | Ed Belfour | 01-31-94 | @ OTT | 1-0 | 362 | Jocelyn Thibault | 11-07-02 | vs ATL | 5-0 |
| 315 | Ed Belfour | 03-08-94 | vs ANA | 3-0 | 363 | Jocelyn Thibault | 12-04-02 | vs OTT | 1-0 |
| 316% | Ed Belfour | 03-09-94 | @ LA | 4-0 | 364 | Jocelyn Thibault | 12-30-02 | @ LA | 2-0 |
| 317 | Ed Belfour | 02-01-95 | @ EDM | 7-0 | 365 | Michael Leighton | 01-08-03 | vs PHX | 0-0 |
| 318 | Ed Belfour | 02-07-95 | @ ANA | 3-0 | 366 | Jocelyn Thibault | 01-12-03 | vs NSH | 2-0 |
| 319 | Ed Belfour | 02-09-95 | @ STL | 5-0 | 367 | Jocelyn Thibault | 02-08-03 | @ EDM | 3-0 |
| 320 | Ed Belfour | 03-05-95 | vs ANA | 3-0 | 368 | Jocelyn Thibault | 03-14-03 | @ PHX | 4-0 |
| 321 | Ed Belfour | 04-30-95 | @ DET | 4-0 | 369 | Jocelyn Thibault | 10-08-03 | vs MIN | 1-0 |
| 322 | Jeff Hackett | 12-23-95 | @ DAL | 2-0 | 370 | Michael Leighton | 12-23-03 | vs STL | 3-0 |
| 323 | Jeff Hackett | 12-31-95 | vs NJ | 5-0 | 371 | Michael Leighton | 12-28-03 | vs DET | 3-0 |
| 324 | Jeff Hackett | 01-12-96 | @ ANA | 3-0 | 372 | Craig Anderson | 01-22-04 | vs CBJ | 7-0 |
| 325 | Ed Belfour | 01-31-96 | @ EDM | 4-0 | 373 | Adam Munro | 01-26-06 | vs CGY | 2-0 |
| 326 | Jeff Hackett | 02-15-96 | vs BOS | 3-0 | 374 | Craig Anderson | 03-01-06 | vs NSH | 3-0 |
| 327 | Ed Belfour | 11-10-96 | vs OTT | 2-0 | 375 | Brian Boucher | 11-12-06 | vs CBJ | 1-0 |
| 328 | Jeff Hackett | 02-15-97 | vs NYR | 2-0 | 376 | Patrick Lalime | 02-07-07 | @ VAN | 3-0 |
| 329 | Jeff Hackett | 03-02-97 | @ PHX | 4-0 | 377 | Nikolai Khabibulin | 03-06-07 | vs LA | 3-0 |
| 330 | Chris Terreri | 10-22-97 | @ NYR | 1-0 | 378 | Nikolai Khabibulin | 02-20-08 | vs MIN | 3-0 |
| 331 | Chris Terreri | 10-29-97 | vs VAN | 3-0 | 379 | Patrick Lalime | 02-27-08 | vs PHX | 1-0 |
| 332 | Jeff Hackett | 11-19-97 | @ ANA | 4-0 | 380 | Corey Crawford | 03-05-08 | vs ANA | 3-0 |
| 333 | Jeff Hackett | 12-17-97 | @ EDM | 0-0 | 381 | Nikolai Khabibulin | 03-19-08 | vs WAS | 5-0 |
| 334 | Jeff Hackett | 12-20-97 | @ EDM | 5-0 | 382 | Nikolai Khabibulin | 10-22-08 | vs EDM | 3-0 |
| 335 | Jeff Hackett | 12-28-97 | vs ANA | 2-0 | 383 | Cristobal Huet | 12-10-08 | vs OTT | 2-0 |
| 336 | Jeff Hackett | 01-24-98 | @ S.J. | 3-0 | 384 | Cristobal Huet | 01-06-09 | @ PHX | 6-0 |
| 337 | Jeff Hackett | 02-28-98 | @ COL | 4-0 | 385 | Cristobal Huet | 02-19-09 | @ FLA | 4-0 |
| 338 | Jeff Hackett | 03-19-98 | vs MTL | 1-0 | 386 | Nikolai Khabibulin | 04-05-09 | @ CBJ | 1-0 |
| 339 | Jeff Hackett | 03-22-98 | vs BOS | 1-0 | 387 | Nikolai Khabibulin | 04-12-09 | vs DET | 3-0 |
| 340 | Jocelyn Thibault | 12-31-98 | vs NYI | 1-0 | | | | | |
| 341 | Jocelyn Thibault | 01-21-99 | vs MTL | 3-0 | | | | | |
| 342 | Jocelyn Thibault | 02-17-99 | vs VAN | 4-0 | | | | | |
| 343 | Jocelyn Thibault | 03-06-99 | @ S.J. | 4-0 | | | | | |
| 344 | Jocelyn Thibault | 10-27-99 | @ MTL | 1-0 | | | | | |

Played in St. Louis

% Neutral site game played in Phoenix

* Tony Esposito and Michel Dumas shared a shutout. Dumas replaced Esposito at 5:00 of the 2nd period before Esposito returned to the game at 6:05 of the 2nd period.

BLACKHAWKS GOALTENDER 30+ WIN SEASONS

| WINS | GOALIE | SEASON | GP | RECORD | WINS | GOALIE | SEASON | GP | RECORD |
|------|---------------|---------|----|----------|------|-----------------|---------|----|----------|
| 43 | ED BELFOUR | 1990-91 | 74 | 43-19-7 | 34 | TONY ESPOSITO | 1974-75 | 71 | 34-30-7 |
| 41 | ED BELFOUR | 1992-93 | 71 | 41-18-11 | 33 | JOCELYN THIBAUT | 2001-02 | 67 | 33-23-9 |
| 38 | TONY ESPOSITO | 1969-70 | 63 | 38-17-8 | 32 | TONY ESPOSITO | 1972-73 | 56 | 32-17-7 |
| 37 | ED BELFOUR | 1993-94 | 70 | 37-24-6 | 31 | TONY ESPOSITO | 1971-72 | 48 | 31-10-6 |
| 35 | TONY ESPOSITO | 1970-71 | 57 | 35-14-7 | 31 | TONY ESPOSITO | 1979-80 | 69 | 31-22-16 |
| 34 | GLENN HALL | 1965-66 | 63 | 34-21-7 | 31 | GLENN HALL | 1961-62 | 70 | 31-26-13 |
| 34 | GLENN HALL | 1963-64 | 65 | 34-19-11 | 30 | GLENN HALL | 1962-63 | 66 | 30-20-15 |
| 34 | TONY ESPOSITO | 1973-74 | 70 | 34-14-21 | 30 | TONY ESPOSITO | 1975-76 | 68 | 30-23-13 |

PENALTY SHOTS: FOR & AGAINST

PENALTY SHOTS: AGAINST TOTAL ATTEMPTS: 73 TOTAL GOALS: 29 (40%)

| PLAYER | DATE | OPPONENT | GOALIE | RESULT |
|-------------------|----------|----------------|--------------------|---------|
| EARL ROBINSON | 12-16-34 | MTL MAROONS | LORNE CHABOT | GOAL |
| CHARLIE CONACHER | 12-22-34 | @ Toronto | LORNE CHABOT | NO GOAL |
| BERT CONNOLLY | 01-24-35 | @ NY Rangers | LORNE CHABOT | NO GOAL |
| KING CLANCY | 11-14-36 | @ Toronto | MIKE KARAKAS | GOAL |
| ALEX SHIBICKY | 02-01-38 | @ NY Rangers | MIKE KARAKAS | GOAL |
| JOHN GALLAGHER | 03-15-38 | @ NY Americans | MIKE KARAKAS | NO GOAL |
| PAT EGAN | 03-05-42 | @ NY Americans | SAM LO PRESTI | GOAL |
| BEP GUIDOLIN | 11-31-43 | @ Boston | HEC HIGHTON | NO GOAL |
| MAURICE RICHARD | 03-17-45 | @ Montreal | DOUG STEVENSON | NO GOAL |
| SYL APPS | 03-06-46 | TORONTO | MIKE KARAKAS | GOAL |
| MAURICE RICHARD | 01-01-52 | MONTREAL | HARRY LUMLEY | GOAL* |
| LARRY LEACH | 11-08-59 | @ Boston | GLENN HALL | NO GOAL |
| BRUCE MacGREGOR | 01-31-62 | DETROIT | GLENN HALL | NO GOAL |
| J.C. TREMBLAY | 02-17-62 | @ Montreal | GLENN HALL | NO GOAL |
| JOHN BUCYK | 11-01-62 | @ Boston | GLENN HALL | NO GOAL |
| MURRAY OLIVER | 01-16-63 | BOSTON | GLENN HALL | NO GOAL |
| DOUG BARKLEY | 11-20-63 | DETROIT | GLENN HALL | GOAL |
| FORBES KENNEDY | 12-22-63 | @ Boston | GLENN HALL | NO GOAL |
| BOBBY ROUSSEAU | 01-12-64 | MONTREAL | GLENN HALL | NO GOAL |
| DEAN PRENTICE | 12-27-64 | BOSTON | DENIS DEJORDY | GOAL |
| FRANK MAHOVLICH | 11-23-66 | @ Toronto | GLENN HALL | GOAL |
| NORM ULLMAN | 01-05-67 | @ Detroit | GLENN HALL | GOAL |
| BOB DILLABOUGH | 02-25-67 | BOSTON | GLENN HALL | NO GOAL |
| MIKE WALTON | 03-10-68 | TORONTO | JACK NORRIS | NO GOAL |
| BUSTER HARVEY | 10-14-73 | MINNESOTA | TONY ESPOSITO | NO GOAL |
| GREG POLIS | 04-06-74 | @ St. Louis | MIKE VEISOR | GOAL |
| DENNIS MARUK | 01-14-76 | @ California | TONY ESPOSITO | NO GOAL |
| BOB NEVIN | 02-11-76 | LOS ANGELES | TONY ESPOSITO | GOAL |
| BERNIE FEDERKO | 02-17-79 | @ St. Louis | TONY ESPOSITO | NO GOAL |
| PERRY TURNBULL | 10-23-82 | @ St. Louis | MURRAY BANNERMAN | NO GOAL |
| GREG TERRION | 10-15-83 | @ Toronto | TONY ESPOSITO | GOAL |
| GILBERT PERREAULT | 11-25-83 | @ Buffalo | MURRAY BANNERMAN | GOAL |
| GREG TERRION | 01-14-84 | @ Toronto | MURRAY BANNERMAN | GOAL |
| ANDY BRICKLEY | 11-29-84 | @ Pittsburgh | MURRAY BANNERMAN | NO GOAL |
| ROB RAMAGE | 02-03-85 | ST. LOUIS | MURRAY BANNERMAN | NO GOAL |
| DEAN EVASON | 01-13-88 | HARTFORD | DARREN PANG | NO GOAL |
| STEVE TUTTLE | 02-05-89 | ST. LOUIS | ALAIN CHEVRIER | NO GOAL |
| GREG ADAMS | 12-10-89 | VANCOUVER | JACQUES CLOUTIER | NO GOAL |
| JOE KOCUR | 11-29-90 | DETROIT | JACQUES CLOUTIER | GOAL |
| STEVE MALTAIS | 02-25-93 | @ Tampa Bay | ED BELFOUR | NO GOAL |
| PHILIPPE BOZON | 04-03-93 | @ St. Louis | ED BELFOUR | GOAL |
| RANDY WOOD | 01-11-94 | BUFFALO | JEFF HACKETT | GOAL |
| STEVE LARMER | 01-16-94 | NY RANGERS | ED BELFOUR | GOAL |
| ROMAN OKSIUTA | 02-04-94 | @ Edmonton | ED BELFOUR | NO GOAL |
| MARK HOWE | 03-22-94 | @ Detroit | ED BELFOUR | NO GOAL |
| BRETT HULL | 01-04-96 | ST. LOUIS | JEFF HACKETT | NO GOAL |
| GEOFF COURTNALL | 12-13-96 | @ St. Louis | JEFF HACKETT | GOAL |
| ADAM DEADMARSH | 03-01-97 | @ Colorado | JEFF HACKETT | GOAL |
| ROB ZAMUNER | 10-09-97 | TAMPA BAY | CHRIS TERRORI | NO GOAL |
| MATS SUNDIN | 01-10-98 | @ Toronto | ANDREI TREFILOV | NO GOAL |
| DAVID VYBORNY | 10-15-00 | COLUMBUS | ROBBIE TALLAS | GOAL |
| SERGEI BRYLIN | 03-20-02 | NEW JERSEY | JOCELYN THIBAUT | NO GOAL |
| MARIAN GABORIK | 02-05-03 | MINNESOTA | JOCELYN THIBAUT | NO GOAL |
| MIKE KNUBLE | 03-09-03 | BOSTON | JOCELYN THIBAUT | GOAL |
| MIKE JOHNSON | 03-14-03 | PHOENIX | JOCELYN THIBAUT | NO GOAL |
| ESA PIIRNES | 10-12-03 | LOS ANGELES | JOCELYN THIBAUT | NO GOAL |
| MILAN HEJDUK | 01-11-04 | COLORADO | MICHAEL LEIGHTON | GOAL |
| ALEX ZHAMNOV | 02-24-04 | @ Philadelphia | MICHAEL LEIGHTON | NO GOAL |
| IVAN NOVOSIELTSEV | 04-03-04 | @ Phoenix | ADAM MUNRO | NO GOAL |
| JAY McCLEMENT | 10-11-05 | @ St. Louis | NIKOLAI KHABIBULIN | GOAL |
| ROBERT LANG | 11-01-05 | @ Detroit | NIKOLAI KHABIBULIN | NO GOAL |
| DOUG WEIGHT | 12-16-05 | ST. LOUIS | NIKOLAI KHABIBULIN | NO GOAL |
| JARKKO RUUTU | 01-05-06 | VANCOUVER | CRAIG ANDERSON | GOAL |
| ALEXANDRE BURROWS | 01-05-06 | VANCOUVER | CRAIG ANDERSON | NO GOAL |
| STEVE SULLIVAN | 01-08-06 | NASHVILLE | CRAIG ANDERSON | GOAL |

PENALTY SHOTS: FOR & AGAINST

PENALTY SHOTS: AGAINST

| PLAYER | DATE | OPPONENT | GOALIE | RESULT |
|---------------|----------|-------------|--------------------|---------|
| DAN FRITSCHÉ | 03-15-06 | COLUMBUS | NIKOLAI KHABIBULIN | NO GOAL |
| NIKLAS HAGMAN | 10-20-06 | @ Dallas | BRIAN BOUCHER | NO GOAL |
| JARRET STOLL | 12-10-06 | EDMONTON | NIKOLAI KHABIBULIN | GOAL |
| RICK NASH | 12-31-06 | @ Columbus | NIKOLAI KHABIBULIN | NO GOAL |
| BILL GUERIN | 03-13-07 | @ San Jose | PATRICK LALIME | GOAL |
| MARK STREIT | 01-08-08 | @ Montreal | PATRICK LALIME | NO GOAL |
| DANIEL SEDIN | 02-10-08 | @ Vancouver | NIKOLAI KHABIBULIN | NO GOAL |
| MATT STAJAN | 12-22-08 | @ Toronto | NIKOLAI KHABIBULIN | NO GOAL |

* 0:12 FROM START OF GAME.

PENALTY SHOTS: FOR **TOTAL ATTEMPTS: 50 TOTAL GOALS: 12 (24%)**

| PLAYER | DATE | OPPONENT | GOALIE | RESULT |
|------------------|----------|----------------|------------------|---------|
| PAUL THOMPSON | 01-01-36 | DETROIT | NORM SMITH | GOAL |
| PAUL THOMPSON | 02-01-38 | @ NY Rangers | DAVE KERR | NO GOAL |
| JOFFRE DESILETS | 12-25-39 | @ Boston | Frank Brimisk | NO GOAL |
| JOE COOPER | 12-04-41 | MONTREAL | BERT GARDINER | GOAL |
| ART WIEBE | 01-15-42 | @ Brooklyn | EARL ROBERTSON | GOAL |
| MAX BENTLEY | 02-01-42 | MONTREAL | PAUL BIBEAL | NO GOAL |
| JIM CONACHER | 12-04-48 | @ Toronto | TURK BRODA | NO GOAL |
| CHICO MAKI | 12-15-68 | OAKLAND | GARY SMITH | NO GOAL |
| JIM PAPPIN | 11-27-71 | @ Toronto | BERNIE PARENT | NO GOAL |
| STAN MIKITA | 03-15-72 | NY RANGERS | ED GIACOMINI | NO GOAL |
| PIT MARTIN | 11-08-72 | NY ISLANDERS | GERRY DESJARDINS | NO GOAL |
| JIM PAPPIN | 10-23-74 | WASHINGTON | MICHEL BELHUMUER | NO GOAL |
| STAN MIKITA | 10-23-74 | WASHINGTON | MICHEL BELHUMUER | NO GOAL |
| CLIFF KOROLL | 10-24-76 | ST. LOUIS | ED JOHNSTON | GOAL |
| ALAIN DAIGLE | 11-21-76 | @ Pittsburgh | DUNC WILSON | NO GOAL |
| GLENN SHARPLEY | 02-12-81 | LOS ANGELES | MARIO LESSARD | NO GOAL |
| DENIS SAVARD | 01-10-82 | VANCOUVER | RICHARD BRODEUR | NO GOAL |
| DENIS SAVARD | 01-04-83 | @ St. Louis | MIKE LIUT | GOAL |
| RICK PATERSON | 10-15-83 | @ Toronto | MIKE PALMATEER | NO GOAL |
| DENIS SAVARD | 10-23-83 | CALGARY | DON EDWARDS | NO GOAL |
| BILL GARDNER | 10-13-84 | @ NY Islanders | KELLY HRUDEY | GOAL |
| DOUG WILSON | 01-13-85 | NY ISLANDERS | BILL SMITH | NO GOAL |
| DENIS SAVARD | 03-10-85 | MINNESOTA | ROLAND MELANSON | GOAL |
| DENIS SAVARD | 12-15-85 | DETROIT | GREG STEFAN | GOAL |
| TROY MURRAY | 12-30-87 | MINNESOTA | KARI TAKKO | GOAL |
| DENIS SAVARD | 02-03-88 | DETROIT | GLEN HANLON | NO GOAL |
| STEVE LARMER | 02-22-89 | MINNESOTA | KARI TAKKO | NO GOAL |
| DAVE MANSON | 01-24-91 | BUFFALO | DARCY WAKALUK | NO GOAL |
| WAYNE PRESLEY | 02-09-91 | @ Boston | REGGIE LEMELIN | GOAL |
| MICHEL GOULET | 02-26-91 | ST. LOUIS | PAT JABLONSKI | NO GOAL |
| BRYAN MARCHMENT | 12-31-92 | TAMPA BAY | PAT JABLONSKI | NO GOAL |
| JEREMY ROENICK | 03-07-95 | CALGARY | ANDREI TREFILOV | NO GOAL |
| DIRK GRAHAM | 03-09-95 | LOS ANGELES | KELLY HRUDEY | NO GOAL |
| JIM CUMMINS | 04-07-96 | DETROIT | MIKE VERNON | NO GOAL |
| TONY AMONTE | 02-01-98 | @ Anaheim | GUY HEBERT | NO GOAL |
| TODD WHITE | 02-26-99 | LOS ANGELES | JAMIE STORR | NO GOAL |
| DOUG GILMOUR | 10-16-99 | @ Pittsburgh | PETER SKUDRA | NO GOAL |
| ALEX ZHAMNOV | 03-22-01 | NASHVILLE | TOMAS VOUKON | NO GOAL |
| KYLE CALDER | 12-01-02 | @ Toronto | CURTIS JOSEPH | NO GOAL |
| ALEX ZHAMNOV | 12-30-01 | ANAHEIM | STEVE SHIELDS | NO GOAL |
| STEVE SULLIVAN | 11-15-02 | WASHINGTON | OLAF KOLZIG | NO GOAL |
| ALEX ZHAMNOV | 12-13-02 | @ Buffalo | MARTIN BIRON | GOAL |
| STEVE SULLIVAN | 02-25-03 | PHILADELPHIA | ROMAN CECHMANEK | NO GOAL |
| DUNCAN KEITH | 03-30-07 | COLUMBUS | BRIAN BOUCHER | NO GOAL |
| PATRICK SHARP | 12-22-07 | @ Ottawa | RAY EMERY | NO GOAL |
| PATRICK KANE | 01-09-08 | DALLAS | MARTY TURCO | NO GOAL |
| RENE BOURQUE | 01-19-08 | @ Phoenix | ILJA BRYZGALOV | NO GOAL |
| ROBERT LANG | 03-11-08 | @ Detroit | CHRIS OSGOOD | NO GOAL |
| PATRICK SHARP | 03-29-09 | VANCOUVER | ROBERTO LUONGO | NO GOAL |
| DUSTIN BYFUGLIEN | 04-11-09 | @ Detroit | TY CONKLIN | GOAL |

DOUBLE FIGURE GOAL GAMES


DOUBLE FIGURE GOALS FOR

| DATE | OPPONENT | SCORE |
|----------|------------------|-------|
| 01-01-31 | PHILADELPHIA QU. | 10-3 |
| 02-22-40 | MONTREAL | 10-1 |
| 01-28-43 | NY RANGERS | 10-1 |
| 11-14-43 | NY RANGERS | 10-5 |
| 10-30-49 | BOSTON | 10-4 |
| 02-17-55 | BOSTON | 10-2 |
| 12-04-65 | @ Boston | 10-1 |
| 12-08-66 | @ Boston | 10-2 |
| 10-16-68 | MINNESOTA | 10-4 |
| 01-30-69 | @ Philadelphia | 12-0 |
| 04-05-70 | MONTREAL | 10-2 |
| 10-27-74 | ST. LOUIS | 10-3 |
| 02-22-75 | WASHINGTON | 10-3 |
| 11-23-80 | HARTFORD | 11-3 |
| 11-08-81 | CALGARY | 10-4 |
| 11-15-81 | COLORADO | 10-0 |
| 12-15-82 | WINNIPEG | 10-3 |
| 10-12-88 | WINNIPEG | 10-1 |

DOUBLE FIGURE GOALS AGAINST

| DATE | OPPONENT | SCORE |
|----------|--------------|-------|
| 01-24-28 | @ Montreal | 0-10 |
| 03-12-29 | @ Boston | 1-11 |
| 03-19-32 | @ Toronto | 3-11 |
| 10-29-44 | TORONTO | 5-11 |
| 01-06-45 | @ Montreal | 1-10 |
| 11-30-46 | @ Toronto | 0-11 |
| 01-08-47 | @ Toronto | 4-10 |
| 03-08-47 | @ Toronto | 4-12 |
| 03-16-47 | DETROIT | 6-10 |
| 12-06-47 | @ Toronto | 5-12 |
| 03-05-50 | @ Boston | 4-11 |
| 02-07-51 | @ Detroit | 3-11 |
| 03-04-51 | @ Boston | 2-10 |
| 03-10-51 | @ Montreal | 2-12 |
| 03-12-52 | @ NY Rangers | 2-10 |
| 11-22-52 | @ Detroit | 1-10 |
| 01-09-54 | @ Montreal | 1-12 |
| 01-09-58 | @ Montreal | 3-11 |
| 12-14-68 | @ Boston | 5-10 |
| 02-15-75 | @ Montreal | 3-12 |
| 02-21-76 | @ Pittsburgh | 1-10 |
| 02-20-77 | TORONTO | 8-10 |
| 11-26-80 | @ Edmonton | 3-10 |
| 01-12-83 | EDMONTON | 4-10 |
| 10-15-83 | @ Toronto | 8-10 |
| 11-05-83 | @ Minnesota | 5-10 |
| 12-11-85 | EDMONTON | 9-12 |
| 03-15-86 | @ Hartford | 4-11 |
| 12-04-87 | @ Detroit | 0-12 |
| 10-16-88 | BOSTON | 3-10 |
| 11-12-98 | TORONTO | 3-10 |

RECORDS



DID YOU KNOW?

Darcy Rota scored his first hat trick as a Blackhawk during Chicago's 10-3 win over St. Louis on October 27, 1974.

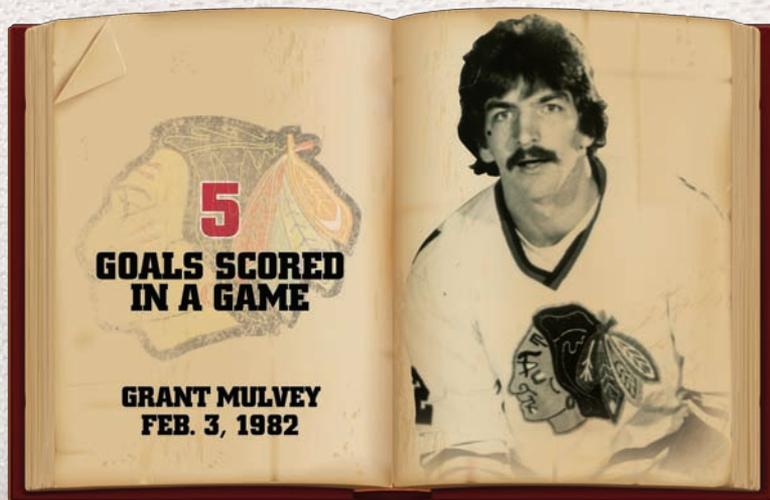
GATE INDIVIDUAL RECORDS

GAMES

| | | | |
|--|-------|--------------|----------------------|
| MOST GAMES | 1,394 | STAN MIKITA | |
| MOST GAMES (INCLUDING PLAYOFFS) | 1,549 | STAN MIKITA | |
| MOST CONSECUTIVE GAMES PLAYED | 884 | STEVE LARMER | 10/06/82 TO 04/15/93 |
| MOST CONSECUTIVE GAMES PLAYED, GOALTENDER | 363 | GLENN HALL | 10/08/57 TO 11/07/62 |
| MOST SEASONS | 22 | STAN MIKITA | |

MOST GOALS

| | | | | |
|----------------------------------|---|------------------|---------|----------------|
| PERIOD | 4 | MAX BENTLEY | vs. NYR | 01/28/43 (3RD) |
| | 4 | CLINT SMITH | vs. MTL | 03/04/45 (3RD) |
| | 4 | GRANT MULVEY | vs. STL | 02/03/82 (1ST) |
| | 4 | AL SECORD | vs. TOR | 01/07/87 (2ND) |
| GAME BY A DEFENSEMAN | 5 | GRANT MULVEY | vs. STL | 02/03/82 |
| | 3 | DICK REDMOND | vs. COL | 02/12/77 |
| | 3 | DOUG WILSON | vs. TOR | 01/26/91 |
| | 3 | DUSTIN BYFUGLIEN | vs. PHO | 11/30/07 |
| BY A ROOKIE | 3 | CLIFF KOROLL | vs. PHI | 12/14/69 |
| | 3 | RICK PATERSON | vs. VAN | 01/28/81 |
| | 3 | STEVE LARMER | vs. MIN | 11/14/82 |
| | 3 | STEVE LARMER | vs. TOR | 12/18/82 |
| | 3 | J.P. DUMONT | vs. NYR | 04/08/99 |
| | 3 | TYLER ARNASON | @ SJ | 12/28/02 |
| POWER PLAY GOALS | 3 | WAYNE PRESLEY | vs. DET | 11/07/87 |
| | 3 | JEREMY ROENICK | @ NYI | 12/07/91 |
| | 3 | BERNIE NICHOLLS | @ LAK | 02/28/95 |
| | 3 | TONY AMONTE | @ CGY | 11/28/98 |
| | 3 | ERIC DAZE | vs. NYI | 12/07/01 |
| SHORTHANDED GOALS | 2 | ERIC NESTERENKO | vs. MTL | 03/07/65 |
| | 2 | STAN MIKITA | vs. DET | 03/20/69 |
| | 2 | CHICO MAKI | vs. BUF | 12/09/70 |
| | 2 | DARRYL SUTTER | vs. EDM | 10/18/81 |
| | 2 | RICK PATERSON | vs. WIN | 01/16/85 |
| | 2 | DENIS SAVARD | vs. WIN | 10/12/88 |
| | 2 | STEVE SULLIVAN | @ COL | 01-26-01 |
| | 2 | PATRICK SHARP | @ STL | 11/03/07 |
| | 2 | RENE BORQUE | @ DET | 11/17/07 |
| POWER PLAY GOALS BY A DEFENSEMAN | 2 | DOUG WILSON | vs. VAN | 01/10/82 |
| | 2 | BOB MURRAY | vs. DET | 11/21/82 |
| | 2 | DOUG WILSON | @ STL | 10/27/85 |
| | 2 | BEHN WILSON | vs. STL | 04/06/86 |
| | 2 | DAVE MANSON | @ BOS | 11/26/88 |
| | 2 | DUSTIN BYFUGLIEN | vs. PHO | 11/30/07 |



INDIVIDUAL RECORDS

GOALS: SEASON

| | | | |
|--|-----|---|-------------------------------|
| REGULAR SEASON | 58 | BOBBY HULL | 1968-69 IN 74 GAMES |
| SEASON (including playoffs) | 65 | JEREMY ROENICK | 1991-92 (53 reg./12 playoffs) |
| POWER PLAY GOALS | 24 | JEREMY ROENICK | 1993-94 |
| SHORTHANDED GOALS | 10 | DIRK GRAHAM | 1988-89 |
| GAME WINNING GOALS | 13 | JEREMY ROENICK | 1991-92 |
| GAMES SCORING 3 OR MORE GOALS | 4 | BOBBY HULL | 1959-60 & 1965-66 |
| BY A DEFENSEMAN | 39 | DOUG WILSON | 1981-82 IN 76 GAMES |
| BY A CENTER | 53 | JEREMY ROENICK | 1991-92 IN 80 GAMES |
| BY A RIGHT WING | 46 | STEVE LARMER | 1984-85 IN 80 GAMES |
| BY A LEFT WING | 58 | BOBBY HULL | 1968-69 IN 74 GAMES |
| BY A ROOKIE | 43 | STEVE LARMER | 1982-83 IN 80 GAMES |
| BY A LINE | 132 | (LARMER 43, SECORD 54, SAVARD 35, IN 1982-83) | |
| CONSECUTIVE GAME GOAL SCORING STREAK | 10 | BOBBY HULL | 1968-69 (15 goals) |
| CONSECUTIVE GAME MULTI-GOAL SCORING STREAK | 3 | BOBBY HULL | 12/19/65-12/25/65 (6 goals) |
| | 3 | DOUG MOHNS | 01/30/69-02/02/69 (6 goals) |
| | 3 | AL SECORD | 11/01/81-11/6/81 (8 goals) |
| | 3 | STEVE LARMER | 03/10/91-03/16/91 (6 goals) |
| | 3 | STEVE SULLIVAN | 03/09/03-03/14/03 (7 goals) |

GOALS: CAREER

| | | | |
|-------------------------------------|-----|----------------|--------------------|
| CAREER | 604 | BOBBY HULL | |
| CAREER (including playoffs) | 666 | BOBBY HULL | |
| GAMES SCORING 3 OR MORE GOALS | 28 | BOBBY HULL | |
| 20 OR MORE GOAL SEASONS | 14 | STAN MIKITA | |
| CONSECUTIVE 20 OR MORE GOAL SEASONS | 14 | STAN MIKITA | 1961-62 TO 1974-75 |
| 30 OR MORE GOAL SEASONS | 13 | BOBBY HULL | |
| CONSECUTIVE 30 OR MORE GOAL SEASONS | 13 | BOBBY HULL | 1959-60 TO 1971-72 |
| 40 OR MORE GOAL SEASONS | 8 | BOBBY HULL | |
| CONSECUTIVE 40 OR MORE GOAL SEASONS | 4 | BOBBY HULL | 1965-66 TO 1968-69 |
| | 4 | JEREMY ROENICK | 1990-91 TO 1993-94 |
| 50 OR MORE GOAL SEASONS | 5 | BOBBY HULL | |
| CONSECUTIVE 50 OR MORE GOAL SEASONS | 2 | BOBBY HULL | 1965-66 TO 1966-67 |
| | 2 | JEREMY ROENICK | 1991-92 TO 1992-93 |

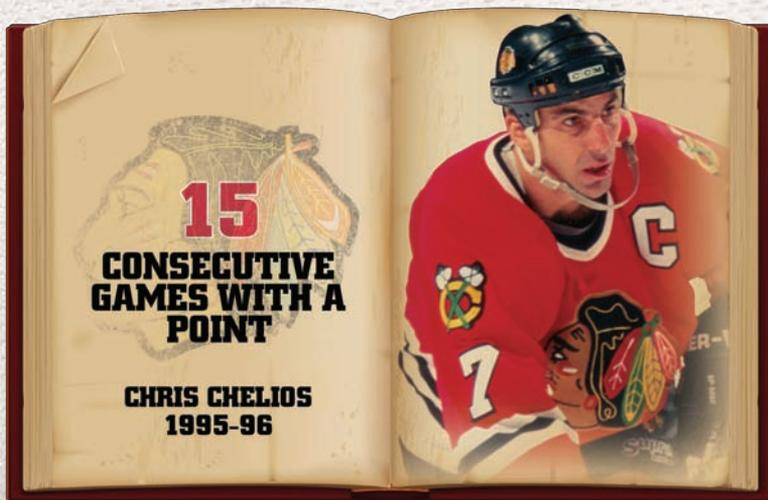
MOST ASSISTS

| | | | | |
|--|-------|--------------------|----------------------|----------------|
| PERIOD | 4 | DOUG BENTLEY | vs. NYR | 01/28/43 (3RD) |
| | 4 | BILL MOSIENKO | vs. MTL | 03/04/45 (3RD) |
| | 4 | JIM WISTE | vs. TOR | 11/09/69 (3RD) |
| | 4 | CLIFF KOROLL | vs. STL | 12/16/70 (2ND) |
| | 4 | JIM PAPPIN | vs. ATL | 03/24/73 (2ND) |
| GAME | 6 | PAT STAPLETON | vs. DET | 03/30/69 |
| GAME, OPPONENT | 7 | BILL TAYLOR | DET @ CHI | 03/16/47 |
| | 7 | WAYNE GRETZKY | EDM @ CHI | 12/11/85 |
| BY A DEFENSEMAN | 6 | PAT STAPLETON | vs. DET | 03/30/69 |
| BY A GOALIE | 2 | TONY ESPOSITO | vs. MIN | 12/11/77 |
| | 2 | NIKOLAI KHABIBULIN | vs. TB | 11/28/07 |
| BY A ROOKIE | 4 | JIM WISTE | vs. TOR | 11/09/69 |
| | 4 | MARK LA VARRE | vs. TOR | 01/07/87 |
| | 4 | BRENT SEABROOK | vs. SJ | 10/07/05 |
| SEASON | 87 | DENIS SAVARD | 1981-82 | |
| | 87 | DENIS SAVARD | 1987-88 | |
| SEASON (including playoffs) | 95 | DENIS SAVARD | 1982-83 | |
| BY A DEFENSEMAN | 58 | CHRIS CHELIOS | 1995-96 (82 GAMES) | |
| | 58 | CHRIS CHELIOS | 1992-93 (84 GAMES) | |
| BY A CENTER | 87 | DENIS SAVARD | 1981-82 (80 GAMES) | |
| | 87 | DENIS SAVARD | 1987-88 (80 GAMES) | |
| BY A RIGHT WING | 59 | STEVE LARMER | 1989-90 (80 GAMES) | |
| BY A LEFT WING | 52 | BOBBY HULL | 1969-70 (78 GAMES) | |
| BY A ROOKIE | 51 | PATRICK KANE | 2007-08 (82 GAMES) | |
| BY A GOALIE | 6 | DARREN PANG | 1987-88 (45 GAMES) | |
| CONSECUTIVE GAME ASSIST SCORING STREAK | 14 | STAN MIKITA | 1967-68 (18 ASSISTS) | |
| CAREER | 926 | STAN MIKITA | | |
| CAREER (including playoffs) | 1,017 | STAN MIKITA | | |

GATE INDIVIDUAL RECORDS

MOST POINTS

| | | | | |
|---|-------|---|--------------------|-----------------------|
| PERIOD | 5 | LES CUNNINGHAM | vs. MTL | 01/28/40 (2g-3a)(3rd) |
| | 5 | MAX BENTLEY | vs. NYR | 01/28/43 (4g-1a)(3rd) |
| | 5 | GRANT MULVEY | vs. STL | 02/03/82 (4g-1a)(1st) |
| GAME | 7 | MAX BENTLEY | vs. NYR | 01/28/43 (4g 3a) |
| | 7 | GRANT MULVEY | vs. STL | 02/03/82 (5g 2a) |
| GAME, OPPONENT BY A ROOKIE | 8 | BERT OLMSTEAD | @ MTL | 01/09/54 (4g-4a) |
| | 4 | BILL MOSIENKO | vs. DET | 02/12/42 (2g-2a) |
| | 4 | JIM WISTE | vs. TOR | 11/09/69 (4a) |
| | 4 | STEVE LARMER | @ EDM | 12/29/82 (1g-3a) |
| | 4 | ED OLCZYK | @ VAN | 03/17/85 (1g-3a) |
| | 4 | MARK LA VARRÉ | @ TOR | 01/07/87 (4a) |
| | 4 | JEREMY ROENICK | vs. WSH | 02/15/89 (1g-3a) |
| | 4 | J.P. DUMONT | vs. NYR | 04/08/99 (3g-1a) |
| | 4 | MARK BELL | vs. LA | 10/30/01 (1g-3a) |
| | 4 | BRENT SEABROOK | vs. SJ | 10/07/05 (4a) |
| | 4 | PATRICK KANE | vs. TB | 11/28/07 (2g-2a) |
| SEASON | 131 | DENIS SAVARD | 1987-88 | (80 GAMES) |
| SEASON (including playoffs) | 138 | DENIS SAVARD | 1982-83 | (121/17) |
| | 138 | DENIS SAVARD | 1987-88 | (131/7) |
| BY A DEFENSEMAN | 85 | DOUG WILSON | 1981-82 | (76 GAMES) |
| BY A CENTER | 131 | DENIS SAVARD | 1987-88 | (80 GAMES) |
| BY A RIGHT WING | 101 | STEVE LARMER | 1990-91 | (80 GAMES) |
| BY A LEFT WING | 107 | BOBBY HULL | 1968-69 | (74 GAMES) |
| BY A ROOKIE | 90 | STEVE LARMER | 1982-83 | (80 GAMES) |
| BY A LINE | 297 | (LARMER 90, SAVARD 121, SECORD 86 IN 1982-83) | | |
| CONSECUTIVE GAMES SCORING A POINT | 21 | BOBBY HULL | 1971-72 | (23g-12a) |
| CONSECUTIVE GAMES SCORING A POINT, DEFENSEMAN | 15 | CHRIS CHELIOS | 1995-96 | (4g-16a) |
| 100 POINT OR MORE SCORERS, SEASON | 131 | DENIS SAVARD | 1987-88 | |
| | 121 | DENIS SAVARD | 1982-83 | |
| | 119 | DENIS SAVARD | 1981-82 | |
| | 116 | DENIS SAVARD | 1985-86 | |
| | 107 | BOBBY HULL | 1968-69 | |
| | 107 | JEREMY ROENICK | 1992-93 | |
| | 107 | JEREMY ROENICK | 1993-94 | |
| | 105 | DENIS SAVARD | 1984-85 | |
| | 103 | JEREMY ROENICK | 1991-92 | |
| | 101 | STEVE LARMER | 1990-91 | |
| CAREER | 1,467 | STAN MIKITA | | |
| CAREER (including playoffs) | 1,617 | STAN MIKITA | | |
| MOST 100 POINT SEASONS | 5 | DENIS SAVARD | | |
| MOST CONSECUTIVE 100 POINT SEASONS | 3 | JEREMY ROENICK | 1991-92 TO 1993-94 | |



INDIVIDUAL RECORDS

SHOTS ON GOAL BY A SINGLE PLAYER

| | | | | |
|-----------------------|-----|----------------|------------|----------------|
| PERIOD | 8 | JEREMY ROENICK | @ S.J. | 02/11/94 (2ND) |
| GAME | 12 | DOUG WILSON | @ NJD | 11/06/83 |
| | 12 | GRANT MULVEY | vs. PHI | 12/10/80 |
| GAME, OPPONENT | 12 | RAY BOURQUE | BOS at CHI | 12/29/85 |
| SHOTS ON GOAL, SEASON | 414 | BOBBY HULL | 1968-69 | (78 GAMES) |

PENALTY RECORDS BY A SINGLE PLAYER

| | | | | |
|-------------------------|-------|---------------|--|--|
| PERIOD | | | | |
| MINUTES | 37 | CHRIS CHELIOS | vs. HART 10/14/93 (MINOR, MAJOR, MISCONDUCT, 2 GAME MISCONDUCTS (3RD)) | |
| GAME | | | | |
| PENALTIES | 8 | PHIL RUSSELL | vs. MIN 3/26/77 (6 MINORS, MISCONDUCT, AND GAME MISCONDUCT) | |
| | 8 | CHRIS CHELIOS | vs. HART 10/14/93 (3 MINORS, 1 MAJOR, 2 MISCONDUCTS, 2 GAME MISCONDUCTS (3RD)) | |
| MINUTES | 51 | CHRIS CHELIOS | vs. HART 10/14/93 | |
| SEASON | | | | |
| MINUTES | 408 | MIKE PELUSO | 1991-92 | |
| MINUTES, GOALIE | 61 | ED BELFOUR | 1993-94 | |
| CAREER | | | | |
| MINUTES | 1,495 | CHRIS CHELIOS | (1990-91 TO 1998-99) | |
| MINUTES BY A GOALTENDER | 242 | ED BELFOUR | (1988-89 TO 1996-97) | |

FASTEST-INDIVIDUAL RECORDS

| | | | | |
|------------------------------------|-------|---------------------------------|-----------|----------------|
| GOAL FROM START OF GAME | 0:08 | BRENT SUTTER | @ VAN | 02/05/95 |
| GOAL FROM START OF A PERIOD | 0:04 | DENIS SAVARD | vs. HFD | 01/12/86 (3RD) |
| TWO GOALS FROM START OF GAME | 0:33 | JOHN MARKS | @ PHI | 11/13/75 |
| | | (0:14 and 0:33) | | |
| TWO GOALS | 0:06 | JIM PAPPIN | vs. PHI | 02/16/72 |
| | | (2:57 and 3:03 of 3rd) | | |
| TWO GOALS, OPPONENT | 0:05 | PETE MAHOVLICH | CHI @ MON | 02/20/71 |
| | | (12:16 and 12:21 of 3rd) | | |
| TWO SHORTHANDED GOALS | 0:51 | STEVE SULLIVAN | @ COL | 01/26/01 |
| | | (16:43 and 17:34 of 2nd) | | |
| THREE GOALS | 0:21 | BILL MOSIENKO | @ NYR | 03/23/52 |
| | | (6:09, 6:20, 6:30 of 3rd) | | |
| THREE GOALS, OPPONENT | 1:52 | CARL LISCOMBE | CHI @ DET | 03/13/38 |
| | | (16:02, 17:31, 17:54 of 1st) | | |
| FOUR GOALS | 8:24 | AL SECORD | vs. TOR | 01/07/87 |
| | | (0:31, 3:36, 3:46, 8:55 of 2nd) | | |
| THREE ASSISTS | 0:21 | GUS BODNAR | @ NYR | 03/23/52 |
| | | (6:09, 6:20, 6:30 of 3rd) | | |
| GOAL BY A ROOKIE IN FIRST NHL GAME | 13:43 | JONATHAN TOEWS | vs. SJ | 10/10/07 |
| OVERTIME GOAL | 0:08 | STEVE LARMER | vs. WAS | 10/25/90 |

DID YOU KNOW?

Jonathan Toews was the fastest Blackhawks rookie to score his first-career goal, scoring 13:43 into his first game (10/10/07 vs. SJ) on his first-career shot.



GATE INDIVIDUAL RECORDS

GOALTENDER RECORDS

PERIOD

| | | | | |
|-----------------|----|---------------|-----------|----------------|
| SHOTS AGAINST | 33 | SAM LO PRESTI | @ BOS | 03/04/41 (2ND) |
| SAVES | 31 | SAM LO PRESTI | @ BOS | 03/04/41 (2ND) |
| SAVES, OPPONENT | 24 | JOHN BOWER | TOR @ CHI | 12/11/60 (2ND) |
| | 24 | GUMP WORSLEY | NYR @ CHI | 01/17/60 (1ST) |

GAME

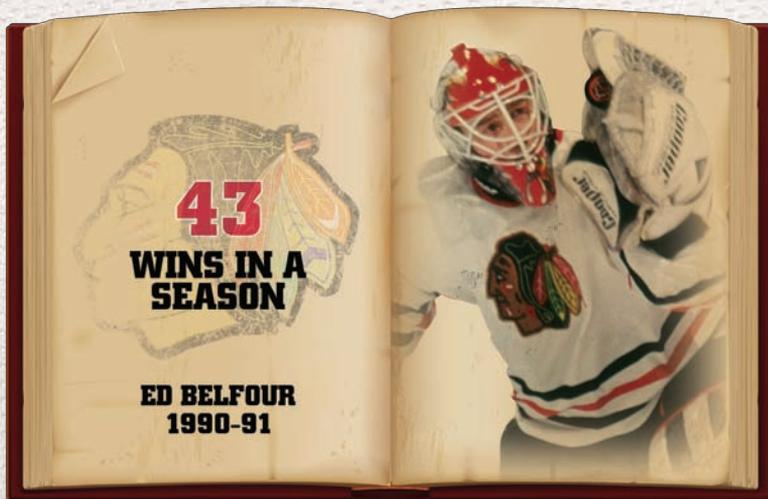
| | | | | |
|-----------------|----|--------------------------------|-----------|----------|
| SHOTS AGAINST | 83 | SAM LO PRESTI (27-33-23-83) | @ BOS | 03/04/41 |
| SAVES | 80 | SAM LO PRESTI (27-31-22-80) | @ BOS | 03/04/41 |
| SAVES, OPPONENT | 57 | TOM BARRASSO | PIT @ CHI | 03/12/89 |

SINGLE SEASON

| | | | |
|-------------------------------|--------|---|------------------------------|
| WINS | 43 | ED BELFOUR | 1990-91 |
| WINS, ROOKIE | 43 | ED BELFOUR | 1990-91 |
| CONSECUTIVE WINS | 8 | TONY ESPOSITO | 01/04/81 TO 01/21/81 |
| | 8 | JEFF HACKETT | 11/29/95 TO 12/13/95 |
| CONSECUTIVE WINS, ROOKIE | 7 | DARREN PANG | 01/08/88 TO 01/26/88 |
| UNDEFEATED STREAK | 12 | DENIS DEJORBY | 01/14/67 TO 02/16/67 (9-0-3) |
| GAMES PLAYED | 74 | ED BELFOUR | 1990-91 |
| GAMES PLAYED, ROOKIE | 74 | ED BELFOUR | 1990-91 |
| MINUTES PLAYED | 4219 | TONY ESPOSITO | 1974-75 (71 GAMES) |
| MINUTES PLAYED, ROOKIE | 4127 | ED BELFOUR | 1990-91 (74 GAMES) |
| SHUTOUTS | 15 | TONY ESPOSITO | 1969-70 |
| SHUTOUTS, ROOKIE | 15 | TONY ESPOSITO | 1969-70 |
| CONSECUTIVE SHUTOUTS | 4 | CHARLIE GARDINER | 1930-31 |
| CONSECUTIVE SCORELESS MINUTES | 290:12 | CHARLIE GARDINER | 1930-31 |
| | 192:29 | TONY ESPOSITO | 1971-72 |
| MOST GOALIES | 6 | LEIGHTON, ANDERSON, THIBAUT, PASSMORE, MUNRO, UNDERHILL | (2003-04) |

CAREER

| | | | |
|-----------------------------|-----|---------------|--------------------|
| SHUTOUTS | 74 | TONY ESPOSITO | (16 SEASONS) |
| WINS | 413 | TONY ESPOSITO | 1969-70 TO 1983-84 |
| CONSECUTIVE 20+ WIN SEASONS | 12 | TONY ESPOSITO | 1699-70 TO 1980-81 |
| | 7 | GLENN HALL | 1957-58 TO 1963-64 |
| | 6 | ED BELFOUR | 1990-91 TO 1995-96 |
| MOST 40+ WIN SEASONS | 2 | ED BELFOUR | |
| MOST 30+ WIN SEASONS | 8 | TONY ESPOSITO | |
| MOST 20+ WIN SEASONS | 13 | TONY ESPOSITO | |





TEAM RECORDS

WINNING IN ONE SEASON

| | | |
|------------------------|-----|---------------------|
| POINTS | 107 | 1970-71 IN 78 GAMES |
| | 107 | 1971-72 IN 78 GAMES |
| GAMES WON | 49 | 1970-71 IN 78 GAMES |
| | 49 | 1990-91 IN 80 GAMES |
| GAME WON, HOME | 30 | 1970-71 IN 78 GAMES |
| GAMES WON, ROAD | 22 | 2008-09 IN 82 GAMES |
| FEWEST GAMES WON | 7 | 1927-28 IN 44 GAMES |
| | 7 | 1928-29 IN 44 GAMES |
| | 12 | 1953-54 IN 70 GAMES |
| FEWEST GAMES WON, HOME | 6 | 1954-55 IN 35 GAMES |
| FEWEST GAMES WON, ROAD | 5 | 1983-84 IN 40 GAMES |

LOSING IN ONE SEASON

| | | |
|-------------------|-----|--------------------------------|
| FEWEST POINTS | 17 | 1927-28 IN 44 GAMES |
| | 31 | 1953-54 IN 70 GAMES |
| MOST GAMES LOST | 51 | 1953-54 IN 70 GAMES (12-51-7) |
| | 56* | 2005-06 IN 82 GAMES (26-43-13) |
| FEWEST GAMES LOST | 14 | 1973-74 IN 78 GAMES |

* Combined losses, overtime losses and shootout losses.

GAMES TIED IN ONE SEASON

| | | |
|------------|----|---------------------|
| MOST | 23 | 1973-74 IN 78 GAMES |
| FEWEST | 3 | 1926-27 IN 44 GAMES |
| | 3 | 1927-28 IN 44 GAMES |
| | 3 | 1930-31 IN 44 GAMES |
| | 3 | 1941-42 IN 48 GAMES |
| MOST, HOME | 13 | 1973-74 IN 39 GAMES |
| MOST, ROAD | 12 | 1967-68 IN 37 GAMES |
| | 12 | 1979-80 IN 39 GAMES |

CONSECUTIVE WINNING STREAKS

| | | |
|--------------------------------|----|----------------------|
| GAMES WON | 9 | 12/7/08 TO 12/28/08 |
| WON, HOME | 13 | 11/11/70 TO 12/20/70 |
| WON, HOME (TWO SEASONS) | 14 | 03/02/83 TO 10/25/83 |
| WON, ROAD | 7 | 12/09/64 TO 12/29/64 |
| WON FROM START OF SEASON | 5 | 10/09/71 TO 10/17/71 |
| WON FROM START OF SEASON, HOME | 11 | 1963-64 |

UNDEFEATED STREAKS

| | | |
|---|----|-------------------------------|
| GAMES WITHOUT A LOSS | 15 | 01/14/67 TO 02/16/67 (12-0-3) |
| | | 10/29/75 TO 13/03/75 (6-0-9) |
| GAMES WITHOUT A LOSS, HOME | 18 | 10/11/70 TO 12/20/70 (16-0-2) |
| GAMES WITHOUT A LOSS, ROAD | 12 | 11/02/67 TO 12/16/67 (6-0-6) |
| GAMES WITHOUT A LOSS FROM START OF SEASON | 7 | 10/23/65 TO 11/10/65 (7-0-0) |
| GAMES W/O A LOSS FROM START OF SEASON, HOME | 18 | 10/11/70 TO 12/20/70 (16-0-2) |
| GAMES W/O A LOSS FROM START OF SEASON, ROAD | 5 | 10/23/65 TO 11/17/65 (5-0-0) |
| | | 10/05/96 TO 10/29/96 (3-0-2) |

CONSECUTIVE LOSING STREAKS

| | | |
|-----------------------------|----|----------------------|
| GAMES LOST | 12 | 02/25/51 TO 03/25/51 |
| GAMES LOST (TWO SEASONS) | 13 | 02/25/51 TO 10/11/51 |
| LOST, HOME | 10 | 01/29/28 TO 03/21/28 |
| LOST, HOME (TWO SEASONS) | 12 | 01/29/28 TO 11/22/28 |
| LOST, ROAD | 19 | 11/10/03 TO 01/29/04 |
| LOSSES FROM START OF SEASON | 7 | 10/15/47 TO 11/05/47 |
| | 7 | 10/01/97 TO 10/17/97 |

GATE TEAM RECORDS

WINLESS STREAKS

| | | | |
|--|----|----------------------|----------|
| GAMES WITHOUT A WIN | 21 | 12/17/50 TO 01/28/51 | (0-18-3) |
| GAMES WITHOUT A WIN, HOME | 15 | 12/16/28 TO 02/28/29 | (0-11-4) |
| GAMES WITHOUT A WIN, ROAD | 22 | 12/19/50 TO 03/25/51 | (0-20-2) |
| GAMES WITHOUT A WIN, ROAD (TWO SEASONS) | 23 | 12/19/50 TO 10/11/51 | (0-21-2) |
| GAMES WITHOUT A WIN FROM START OF SEASON | 8 | 10/08/53 TO 10/25/53 | (0-7-1) |
| | 8 | 10/04/99 TO 10/23/99 | (0-4-4) |

CONSECUTIVE TYING STREAKS

| | | |
|----------------------------|---|----------------------|
| GAMES TIED | 5 | 11/22/75 TO 12/03/75 |
| GAMES TIED AT HOME, SEASON | 4 | 11/26/75 TO 12/03/75 |
| GAMES TIED ON ROAD, SEASON | 4 | 12/21/61 TO 01/04/62 |

MOST GOALS SCORED BY BLACKHAWKS TEAMS

| | | | |
|----------------------------------|-----|-----------|---|
| PERIOD | 7 | vs. NYR | 01/28/43 (3RD) |
| | 7 | vs. TOR | 12/20/59 (2ND) |
| | 7 | vs. MTL | 04/05/70 (3RD) |
| | 7 | vs. DET | 11/29/72 (3RD) |
| <hr/> | | | |
| GAME | 12 | @ PHI | 01/30/69 (12-0) |
| GAME, BOTH TEAMS | 21 | vs. EDM | 12/11/85 (9-12) |
| HOME GAME | 11 | vs. HFD | 11/23/80 (11-3) |
| ROAD GAME | 12 | @ PHI | 01/30/69 (12-0) |
| HIGHEST TIE SCORE | 7 | @ COL | 01/18/77 (7-7) |
| | 7 | @ STL | 03/15/88 (7-7) |
| | 7 | @ MIN | 03/28/88 (7-7) |
| POWER PLAY GOALS, GAME | 5 | vs. NYI | 12/23/79 |
| | 5 | vs. MIN | 11/08/87 |
| | 5 | vs. DET | 11/11/87 |
| | 5 | vs. TOR | 01/10/91 |
| | 5 | @ BUF | 12/29/95 |
| POWER PLAY GOALS, GAME, OPPONENT | 5 | CHI @ EDM | 11/26/80 |
| | 5 | BOS @ CHI | 10/16/88 |
| | 5 | CHI @ BUF | 01/12/89 |
| | 5 | CHI @ NYR | 12/06/95 |
| SHORTHANDED GOALS, GAME | 3 | vs. WIN | 10/12/88 (SAVARD 2, HUDSON 1) |
| | 3 | @ EDM | 01/25/89 (LARMER, GRAHAM, T.MURRAY) |
| | 3 | @ L.A. | 03/14/91 (LARMER, GRAHAM, CREIGHTON) |
| EMPTY NET GOALS, PERIOD/GAME | 5 | vs. MTL | 04/05/70 (3RD) (NESTERENKO, B. HULL, D. HULL, KOROLL, PINDER) |
| <hr/> | | | |
| SEASON | 351 | 1985-86 | 80 GAMES |
| FEWEST GOALS, SEASON | 33 | 1928-29 | 44 GAMES |
| | 133 | 1953-54 | 70 GAMES |
| POWER PLAY GOALS, SEASON | 98 | 1987-88 | |
| SHORTHANDED GOALS, SEASON | 25 | 1988-89 # | |

The shorthanded goal scorers in 1988-89 were: Dirk Graham (10), Denis Savard (5), Wayne Prestley (3), Troy Murray (2), Doug Wilson (1), Trent Yawney (1), Mike Hudson (1), Dave Manson (1) and Steve Larmer (1).

TEAM RECORDS FOR INDIVIDUAL GOAL SCORERS

| | | | |
|---------------------------------------|---|---------------|-----------------|
| MOST 20 OR MORE GOALS SCORERS, SEASON | 7 | IN 1968-69# | |
| | 7 | IN 1981-82 | |
| | 7 | IN 1984-85 | |
| MOST 30 OR MORE GOAL SCORERS, SEASON | 5 | IN 1968-69## | |
| | 3 | IN 1985-86### | |
| MOST 40 OR MORE GOAL SCORERS, SEASON | 3 | IN 1987-88 | |
| | 1 | IN 1961-62 | (B.HULL 50) |
| MOST 50 OR MORE GOAL SCORERS, SEASON | 1 | IN 1965-66 | (B.HULL 54) |
| | 1 | IN 1966-67 | (B.HULL 52) |
| | 1 | IN 1968-69 | (B.HULL 58) |
| | 1 | IN 1971-72 | (B.HULL 50) |
| | 1 | IN 1982-83 | (SECORD 54) |
| | 1 | IN 1991-92 | (J. ROENICK 53) |
| | 1 | IN 1992-93 | (J. ROENICK 50) |

CONTINUED ON NEXT PAGE ▶

TEAM RECORDS

MOST THREE GOAL GAMES, SEASON

8 IN 1968-69###
8 IN 1985-86
8 IN 1989-90

The seven 20 goal scorers in 1968-69 were as follows: B.Hull 58, Mikita 30, Wharram 30, Pappin 30, D.Hull 30, Martin 23, Mohns 22. In 1981-82, they were Secord 44, D.Wilson 39, Savard 32, Lysiak 32, Mulvey 30, Sutter 23, Higgins 20. In 1984-85, S.Larmer 46, Savard 38, T.Murray 26, Fraser 25, D.Wilson 22, Olczyk 20, Sutter 20.

The five 30 goal scorers in 1968-69 were as follows: B.Hull 58, Mikita 30, Pappin 30, Wharram 30, D.Hull 30.

The three 40 goal scorers in 1985-86 were as follows: Savard 47, T.Murray 45, Secord 40. In 1987-88, they were Savard 44, Vaive 43, Larmer 41.

In 1968-69, the eight three goal games were accomplished by B. Hull (3), Wharram (2), Pappin (2), Martin (1). In 1985-86, it was accomplished by T. Murray (3), S. Larmer (1), D. Savard (1), Secord (1), Ludzik (1), Fraser (1). In 1989-90 it was accomplished by Thomas (2), Savard (1), T.Murray (1), Secord (1), Lemieux (1), Roenick (1), Graham (1).

MOST GOALS SCORED AGAINST BLACKHAWKS TEAMS

| | | | |
|------------------------------|-----|-----------|-----------------|
| PERIOD | 7 | CHI @ MON | 03/10/51 (1ST) |
| | 7 | CHI @ NYR | 03/12/52 (3RD) |
| GAME | 12 | CHI @ TOR | 03/08/47 (12-4) |
| | 12 | CHI @ TOR | 12/06/47 (12-5) |
| | 12 | CHI @ MTL | 03/10/51 (12-2) |
| | 12 | CHI @ MTL | 01/09/54 (12-1) |
| | 12 | CHI @ MTL | 02/15/75 (12-3) |
| | 12 | EDM @ CHI | 02/11/85 (12-9) |
| | 12 | CHI @ DET | 12/04/87 (12-0) |
| HOME GAME | 12 | EDM @ CHI | 12/11/85 (12-9) |
| ROAD GAME | 12 | CHI @ TOR | 03/08/47 (12-4) |
| | 12 | CHI @ TOR | 12/06/47 (12-5) |
| | 12 | CHI @ MTL | 03/10/51 (12-2) |
| | 12 | CHI @ MTL | 01/09/54 (12-1) |
| | 12 | CHI @ MTL | 02/15/75 (12-3) |
| | 12 | CHI @ DET | 12/04/87 (12-0) |
| SEASON | 363 | 1981-82 | 80 GAMES |
| FEWEST GOALS ALLOWED, SEASON | 78 | 1930-31 | 44 GAMES |
| | 164 | 1973-74 | 78 GAMES |
| | 192 | 1997-98 | 82 GAMES |
| POWER PLAY GOALS, SEASON | 122 | 1988-89 | 80 GAMES |

MOST POINTS BY A BLACKHAWKS TEAM

| | | | |
|--------|-----|---------|------------------------|
| PERIOD | 20 | vs. DET | 11/29/72 (7g-13a)(3rd) |
| GAME | 31 | @ PHIL | 01/30/69 (12g-19a) |
| | 31 | vs HFD | 11/23/80 (11g-20a) |
| SEASON | 920 | 1985-86 | 80 GAMES |

SHOTS ON GOAL BY A BLACKHAWKS TEAM

| | | | |
|--------------|----|----------|---------------------|
| PERIOD | | | |
| MOST SHOTS | 27 | vs. TOR | 12/20/59 (2ND) |
| FEWEST SHOTS | 0 | vs. N.J. | 10/10/98 (1ST) |
| | | @ MIN | 10/29/00 (3RD) |
| GAME | | | |
| MOST SHOTS | 62 | vs. PIT | 03/12/89 (19-21-22) |
| FEWEST SHOTS | 11 | @ DAL | 04/18/98 (1-6-4) |
| | | vs. STL | 01/21/00 (3-3-5) |
| | | vs. STL | 03/26/00 (3-4-3-1) |
| | | @ EDM | 10/09/01 (1-9-1) |
| | | @ LA | 03/11/02 (2-3-6) |

OVERTIME PERIOD

| | | | |
|------------|----|--------|----------|
| MOST SHOTS | 10 | vs TOR | 12/20/31 |
| | 10 | @ CGY | 02/06/03 |

GATE TEAM RECORDS

SHOTS AGAINST A BLACKHAWKS TEAM

| | | | |
|--------------|----|-----------|---------------------|
| PERIOD | | | |
| MOST SHOTS | 33 | CHI @ BOS | 03/04/41 |
| FEWEST SHOTS | 0 | DET @ CHI | 12/04/46 (1ST) |
| GAME | | | |
| MOST SHOTS | 83 | CHI @ BOS | 03/04/41 (27-33-23) |
| FEWEST SHOTS | 12 | VAN @ CHI | 12/26/70 |
| | 12 | DET @ CHI | 03/25/90 |
| | 12 | MIN @ CHI | 12/08/91 |

OVERTIME PERIOD

| | | | |
|------------|----|-----------|----------|
| MOST SHOTS | 10 | CHI @ OTT | 12/06/31 |
|------------|----|-----------|----------|

BLACKHAWKS PENALTY RECORDS

| | | | |
|-------------------------|-------|----------------|-----------------------------|
| PERIOD | | | |
| PENALTIES | 18 | @ MIN 03/21/83 | (3RD) |
| MINUTES | 102 | @ MIN 03/21/83 | (3RD) |
| PENALTIES, BOTH TEAMS | 38 | @ MIN 03/21/83 | (18-CHI, 20-MIN IN 3RD) |
| MINUTES, BOTH TEAMS | 197 | @ MIN 03/21/83 | (102-CHI, 95-MIN IN 3RD) |
| GAME | | | |
| PENALTIES | 32 | vs. DET | 12/23/88 |
| MINUTES | 158 | vs. STL | 03/17/91 |
| PENALTIES, BOTH TEAMS | 72 | vs. DET | 12/23/88 (32-CHI, 40-DET) |
| MINUTES, BOTH TEAMS | 308 | vs. DET | 12/23/88 (150-CHI, 158-DET) |
| PENALTY MINUTES, SEASON | 2,663 | 1991-92 | |

FASTEST-TEAM RECORDS

| | | | |
|--|------|---|--|
| GOAL FROM START OF GAME | 0:08 | BRENT SUTTER @ VANCOUVER 2/5/95 | |
| GOAL FROM START OF A PERIOD | 0:04 | DENIS SAVARD vs HFD 1/12/86 (3RD) | |
| TWO GOALS FROM START OF GAME | 0:33 | JOHN MARKS at PHI 11/13/75 (0:14 & 0:33) | |
| TWO GOALS | 0:05 | vs PHI 1/1/31 (3RD) (VICTOR DESJARDINS 1:15 & FRANK INGRAM 1:20) | |
| TWO GOALS FROM START OF PERIOD | 0:21 | at MIN 11/5/83 (2ND) (KEN YAREMCHUK 0:12 AND DARRYL SUTTER 0:21) | |
| THREE GOALS | 0:21 | BILL MOSIENKO at NYR 03/23/52 (2nd) (6:09, 6:20, & 6:30) | |
| FOUR GOALS | 1:56 | vs STL 12/20/89 (3RD) (GRAHAM 11:53, ROENICK 12:16, MANSON 12:52 & CREIGHTON 13:49) | |
| FIVE GOALS | 5:38 | at LA 2/1/90 (2ND) (DUANE SUTTER 2:12, GRAHAM 3:09, | |
| WILSON 5:43, HUDSON 6:23 & LEMIEUX 7:50) | | | |
| SIX GOALS | 9:13 | vs MTL 4/5/70 (3RD) (MARTIN 10:44, NESTERENKO 12:27, KOROLL 13:57, B.HULL 14:44, D.HULL 17:08 & PINDER 19:57) | |
| TWO POWER PLAY GOALS, GAME | 0:15 | vs CGY 3/26/89 (2ND) (SAVARD 7:11 & CREIGHTON 7:26) | |
| TWO SHORTHANDED GOALS, GAME | 0:12 | at TOR 10/31/87 (3RD) (TMURRAY 1:36 & SAVARD 1:48) | |
| | 0:12 | vs SJS 10/13/91 (2ND) (HUDSON 16:49 & ROENICK 17:01) | |

FASTEST-OPPONENTS

| | | | |
|----------------------------------|------|--|--|
| GOAL FROM START OF GAME, OPP | 0:09 | H. RICHARD vs MTL 11/28/65 | |
| | 0:09 | STEVE ATKINSON at BUF 2/24/72 | |
| GOAL FROM START OF A PERIOD, OPP | 0:06 | M.BERGERON vs DET (3RD) (03/21/76) | |
| TWO GOALS, START OF GAME, OPP | 0:29 | at PIT 12/6/80 (FERGUSON 0:17 & MALONE 0:29) | |
| TWO GOALS, OPPONENT | 0:03 | at MIN 01/21/04 (3RD)(DOWD 19:44 & PARK 19:47) | |
| TWO SHORTHANDED GOALS, OPPONENT | 0:27 | TOR at CHI 11/16/86 (2ND) (SALMING 18:40 & TERRION 19:07) | |
| THREE GOALS, OPPONENT | 0:39 | vs BUFFALO 3/22/92 (2ND) (LAFONTAINE 7:57, PRESLEY 8:35 & AUDETTE 8:36) | |
| FOUR GOALS, OPPONENTS | 1:41 | at NYI (3RD) 10/27/79 (TROTIER 3:16, TROTIER 4:13, GILLIES 4:51 & BOSSY 4:57) | |
| FIVE GOALS, OPPONENTS | 4:31 | at NYR 3/12/52 (3RD) (RALLEIGH 12:10, SLOWINSKI 13:01, HERGESHEIMER 13:15, HERGESHEIMER 14:20 & KULLMAN 16:41) | |

RECORDS



TEAM RECORDS

FASTEST: BOTH TEAMS

| | | |
|--------------------------------------|------|--|
| FASTEST TWO GOALS, BOTH TEAMS..... | 0:04 | BOS AT CHI 12/30/79 (3RD) (PETER MC NAB 19:55 & GRANT MULVEY 19:59) |
| | | CHI AT HFD 1/19/80 (3RD) (BOB MURRAY 19:50 & J. DOUGLAS 19:54) |
| | | CHI AT NYR 2/24/82 (3RD) (SAVARD 19:23 & PAVELICH 19:27) |
| FASTEST THREE GOALS, BOTH TEAMS..... | 0:38 | CHI AT TOR 10/15/83 (2ND) (GINGRAS 16:49, SAVARD 17:12 & LARMER 17:27) |
| | | CGY AT CHI 01/29/06 (1ST) (MCCARTY :40, VRBATA 1:09, BOURQUE 1:18) |
| | | CHI AT TOR 10/15/83 (2ND) (GINGRAS 16:49, SAVARD 17:12, LARMER 17:27 & SAVARD 17:42) |
| FASTEST FOUR GOALS, BOTH TEAMS..... | 0:53 | CHI AT TOR 10/15/83 (2ND) (GINGRAS 16:49, SAVARD 17:12, LARMER 17:27, SAVARD 17:42 & ANDERSON 18:13) |
| FASTEST FIVE GOALS, BOTH TEAMS..... | 1:24 | |

BLACKHAWKS ALL-TIME OVERTIME RECORD

| | | |
|------------------------------|------------|----------------------------------|
| TOTAL GAMES PLAYED..... | 544 | (HOME 48-56-159, ROAD 36-64-169) |
| OVERALL OVERTIME RECORD..... | 89-127-328 | |

SINGLE SEASON OVERTIME RECORD

| | | |
|--------------------------------|----|--|
| GAMES IN ONE SEASON..... | 23 | IN 2002-03 (10 HOME & 13 ROAD) |
| | | IN 2003-04 (15 HOME & 8 ROAD) |
| HOME GAMES..... | 15 | IN 2003-04 |
| ROAD GAMES..... | 13 | IN 1995-96 |
| | | IN 2002-03 |
| WINS AT HOME..... | 4 | IN 1931-32, 1940-41, 2003-04 & 2005-06 |
| WINS ON ROAD..... | 6 | IN 2006-07 |
| LOSSES AT HOME..... | 6 | IN 2005-06 |
| LOSSES ON ROAD..... | 7 | IN 2005-06 |
| TIES AT HOME..... | 10 | IN 1988-89 |
| TIES ON ROAD..... | 10 | IN 1995-96 |
| CONSECUTIVE IN ONE SEASON..... | 4 | 02/05/88 TO 2/14/88 |
| | | 12/02/05 TO 12/11/05 |
| | | 03/24/06 TO 03/31/06 |
| | | 12/02/06 TO 12/09/06 |
| | | 02/19/89 TO 2/26/89 |
| | | 02/13/92 TO 2/20/92 |
| | | 12/30/37 TO 1/15/38 |
| CONSECUTIVE AT HOME..... | 3 | |
| CONSECUTIVE ON ROAD..... | 4 | |

SHUTOUTS BY A BLACKHAWKS TEAM

| | | |
|---|------|---|
| TOTAL..... | 381 | (245 HOME & 136 ROAD) |
| MOST ONE SEASON..... | 15 | 1969-70 (IN 76 GAMES) |
| FEWEST ONE SEASON..... | 0 | 1948-49, 1954-55, 1980-81, 1987-88, 1988-89 |
| MOST CONSECUTIVE..... | 4 | 01/08/31 TO 01/15/31 |
| MOST CONSECUTIVE, HOME..... | 3 | 10/13/71 TO 11/03/71 |
| | | 01/19/71 TO 01/27/72 |
| | | 01/08/31 TO 01/13/31 |
| | | 01/31/87 TO 10/14/89 |
| | | @ PHI 01/30/69 |
| MOST CONSECUTIVE, ROAD..... | 3 | |
| MOST CONSECUTIVE GAMES WITHOUT SHUTOUT..... | 194 | |
| LARGEST SHUTOUT FOR..... | 12-0 | |

SHUTOUTS AGAINST A BLACKHAWKS TEAM

| | | |
|---|--------|---|
| TOTAL..... | 384 | (172 HOME & 212 ROAD) |
| MOST ONE SEASON..... | 20 | 1928-29 (IN 44 GAMES) |
| FEWEST ONE SEASON..... | 0 | 1945-46, 1970-71, 1971-72, 1982-83, 1985-86 |
| MOST CONSECUTIVE AGAINST..... | 8 | 02/07/29 TO 02/28/29 |
| MOST CONSECUTIVE WITHOUT BEING SHUTOUT..... | 228 | 03/14/70 TO 02/21/73 |
| " " " (including playoffs)..... | 262 | 03/14/70 TO 02/21/73 |
| MOST CONSECUTIVE AGAINST, HOME..... | 6 | 02/10/29 TO 02/28/29 |
| MOST CONSECUTIVE MINUTES BEING SHUTOUT..... | 621:42 | 02/05/29 TO 03/02/29 |
| LARGEST SHUTOUT AGAINST..... | 0-12 | @ DET 12/04/87 |

PLAYOFFS

*Steve Dill
N.O.H. 75 #3*



2009 PLAYOFF NOTES



2009 PLAYOFF POST-ITS

- The Blackhawks' appearance in the 2009 Stanley Cup Playoffs marked their first in the postseason since 2002 when the club was defeated by the St. Louis Blues, 4-games-to-1, in the Western Conference Quarterfinals.
- 2,548 days went between Chicago's last appearance in the Stanley Cup Playoffs (April 25, 2002) and April 16, 2009, when the puck dropped on Game 1 of the Western Conference Quarterfinal.
- The fourth-seeded Blackhawks hosted the fifth-seeded Calgary Flames in the Western Conference Quarterfinal, the first time Chicago held home-ice advantage in a postseason series since 1996. The Blackhawks earned a 4-games-to-2 series win, the club's first playoff series victory in 13 years.
- Despite losing Game 1 and trailing the Western Conference Semifinal, 2-games-to-1, the Blackhawks rallied for a 4-2 series win over the Vancouver Canucks in the second round.
- Chicago's 2009 Stanley Cup Playoffs culminated with a five-game loss to the Detroit Red Wings in the Western Conference Final, the franchise's first appearance in the NHL's semifinals in 14 years.
- The spring of 2009 marked Chicago's 55th all-time Stanley Cup Playoff appearance and the 28th time the club was among the final four teams.
- Twelve Blackhawks players made their Stanley Cup Playoff debuts in 2009, 11 of whom recorded at least one point.
- Including regular-season and playoffs, the Blackhawks played 99 games (82 regular-season, 17 postseason), one shy of the most in the 82-year history of the franchise (set in 1989-90).

2009 PLAYOFF STATISTICS

| PLAYER | POS | GP | G | A | P | +/- | PIM | PP | SH | GW | OT | S | S% | TOI/G |
|--------------------|-----|----|---|----|----|-----|-----|----|----|----|----|----|------|-------|
| MARTIN HAVLAT | R | 16 | 5 | 10 | 15 | 0 | 8 | 0 | 0 | 1 | 1 | 35 | 14.3 | 15:34 |
| PATRICK KANE | R | 16 | 9 | 5 | 14 | -9 | 12 | 2 | 0 | 0 | 0 | 34 | 26.5 | 16:35 |
| JONATHAN TOEWS | C | 17 | 7 | 6 | 13 | -1 | 26 | 5 | 0 | 2 | 0 | 43 | 16.3 | 16:13 |
| DAVE BOLLAND | C | 17 | 4 | 8 | 12 | -1 | 24 | 1 | 1 | 1 | 0 | 30 | 13.3 | 18:43 |
| KRIS VERSTEEG | R | 17 | 4 | 8 | 12 | -5 | 22 | 3 | 0 | 0 | 0 | 27 | 14.8 | 16:13 |
| BRENT SEABROOK | D | 17 | 1 | 11 | 12 | 0 | 14 | 1 | 0 | 0 | 0 | 36 | 2.8 | 26:00 |
| PATRICK SHARP | R | 17 | 7 | 4 | 11 | -1 | 6 | 3 | 0 | 2 | 1 | 42 | 16.7 | 16:16 |
| BRIAN CAMPBELL | D | 17 | 2 | 8 | 10 | 0 | 0 | 2 | 0 | 0 | 0 | 27 | 7.4 | 20:28 |
| DUSTIN BYFUGLIEN | R | 17 | 3 | 6 | 9 | -2 | 26 | 1 | 0 | 0 | 0 | 40 | 7.5 | 17:10 |
| CAM BARKER | D | 17 | 3 | 6 | 9 | -3 | 2 | 0 | 0 | 0 | 0 | 32 | 9.4 | 16:38 |
| DUNCAN KEITH | D | 17 | 0 | 6 | 6 | 1 | 10 | 0 | 0 | 0 | 0 | 23 | 0.0 | 24:38 |
| ADAM BURISH | R | 17 | 3 | 2 | 5 | 3 | 30 | 0 | 0 | 1 | 0 | 23 | 13.0 | 11:02 |
| SAMMY PAHLSSON | C | 17 | 2 | 3 | 5 | -4 | 4 | 1 | 0 | 0 | 0 | 11 | 18.2 | 16:38 |
| ANDREW LADD | L | 17 | 3 | 1 | 4 | 3 | 12 | 0 | 0 | 1 | 1 | 35 | 8.6 | 12:54 |
| BEN EAGER | L | 17 | 1 | 1 | 2 | -1 | 61 | 0 | 0 | 1 | 0 | 15 | 6.7 | 8:32 |
| TROY BROUWER | R | 17 | 0 | 2 | 2 | -1 | 12 | 0 | 0 | 0 | 0 | 24 | 0.0 | 11:50 |
| MATT WALKER | D | 17 | 0 | 2 | 2 | -4 | 14 | 0 | 0 | 0 | 0 | 15 | 0.0 | 15:21 |
| NIKLAS HJALMARSSON | D | 17 | 0 | 1 | 1 | -2 | 6 | 0 | 0 | 0 | 0 | 10 | 0.0 | 16:37 |
| COLIN FRASER | C | 2 | 0 | 0 | 0 | 0 | 2 | 0 | 0 | 0 | 0 | 5 | 0.0 | 11:30 |

| GOALTENDER | GP | GS | TOI | W | L | OT | SA | GA | GAA | SV | SV % | G | A | PIM |
|--------------------|----|----|--------|---|---|----|-----|----|------|-----|------|---|---|-----|
| NIKOLAI KHABIBULIN | 15 | 15 | 880:58 | 8 | 6 | 0 | 421 | 43 | 2.93 | 378 | .898 | 0 | 0 | 0 |
| CRISTOBAL HUET | 3 | 2 | 129:50 | 1 | 2 | 0 | 78 | 7 | 3.23 | 71 | .910 | 0 | 0 | 0 |
| COREY CRAWFORD | 1 | 0 | 15:55 | 0 | 0 | 0 | 7 | 1 | 3.75 | 6 | .857 | 0 | 0 | 0 |



PLAYOFFS

STATISTICAL BREAKDOWN

CATEGORY

| | W | L | OTL |
|--------------------------|---|---|-----|
| Overall Record | 9 | 8 | - |
| Home Record | 6 | 2 | - |
| Road Record | 3 | 6 | - |
| One-Goal Games | 4 | 2 | - |
| Two-Goal Games | 2 | 4 | - |
| Three-Goal Games | 3 | 2 | - |
| Scoring First | 4 | 4 | - |
| Opponent Scores First | 5 | 4 | - |
| Leading After 1 Period | 3 | 0 | - |
| Trailing After 1 Period | 3 | 3 | - |
| Leading After 2 Periods | 4 | 0 | - |
| Trailing After 2 Periods | 1 | 6 | - |
| Overtime Record | 3 | 2 | - |
| Outshooting Opponent | 6 | 5 | - |
| Outshot by Opponent | 3 | 3 | - |
| Even Shots | 0 | 0 | - |
| vs. Central | 1 | 4 | - |
| vs. Pacific | 0 | 0 | - |
| vs. Northwest | 8 | 4 | - |
| vs. WESTERN CONFERENCE | 9 | 8 | - |

GOALS BY PERIOD

| | 1 | 2 | 3 | P/OT | T |
|------------|----|----|----|------|----|
| Blackhawks | 13 | 19 | 19 | 3 | 54 |
| Opponents | 15 | 21 | 16 | 2 | 54 |

POWER PLAY

| | GP | ATT | PCT |
|---------|----|-----|------|
| Overall | 17 | 68 | 27.9 |
| Home | 8 | 30 | 26.7 |
| Road | 9 | 38 | 29.0 |

PENALTY KILLING

| | GP | ATT | PCT |
|---------|----|-----|------|
| Overall | 17 | 65 | 78.5 |
| Home | 8 | 32 | 78.1 |
| Road | 9 | 33 | 78.8 |

PENALTIES

| | GP | MIN | AVG |
|--|----|-----|------|
| | 17 | 84 | 17.5 |


MONTHLY

| | W | L | OTL |
|-------|---|---|-----|
| April | 4 | 3 | 0 |
| May | 5 | 5 | 0 |

SITUATIONAL

| | GF | GA |
|-----------|----|----|
| 5 on 5 | 31 | 34 |
| 5 on 4 | 18 | 1 |
| 5 on 3 | 1 | 0 |
| 4 on 4 | 0 | 2 |
| 4 on 3 | 0 | 0 |
| 3 on 3 | 0 | 0 |
| 3 on 4 | 0 | 0 |
| 3 on 5 | 0 | 2 |
| 4 on 5 | 1 | 12 |
| Empty Net | 3 | 3 |
| Pen. Shot | 0 | 0 |
| Totals | 54 | 54 |

**JONATHAN
TOEWS**



2009 FIRST ROUND RECAP

WESTERN CONFERENCE QUARTERFINAL CHICAGO BLACKHAWKS (4) VS. CALGARY FLAMES (2)



VS.



Game 1 • 4/16/09 • (at) Chicago 3, Calgary 2 (OT)

Chicago erased two deficits including one with 5:33 remaining in regulation before putting away the Calgary Flames, 3-2, 12 seconds into overtime in Game 1 of the Western Conference Quarterfinal at the United Center. Right wing MARTIN HAVLAT potted two goals, including the game-tying marker and the overtime-winner while CAM BARKER (G, A) also collected two points. Goaltender NIKOLAI KHABIBULIN registered 23 saves on 25 shots.

Shots: Chicago 28, Calgary 25; **Power Play:** Chicago 0-3, Calgary 0-3; **Attendance:** 22,473

Game 2 • 4/18/09 • (at) Chicago 3, Calgary 2

Trailing 2-0 after 20 minutes of play, the Blackhawks stormed back with three second-period goals to grab a 2-games-to-0 series lead with a 3-2 victory over the Calgary Flames in Game 2. Captain JONATHAN TOEWS scored the first two Stanley Cup Playoff goals of his career, which includes the go-ahead marker with 24 seconds remaining in the second frame, while right wing PATRICK SHARP netted a goal and an assist. Netminder NIKOLAI KHABIBULIN accrued 30 saves on 32 shots, which includes thwarting all 18 shots he faced in the second and third periods.

Shots: Chicago 33, Calgary 32; **Power Play:** Chicago 1-3, Calgary 3-4; **Attendance:** 22,514

Game 3 • 4/20/09 • (at) Calgary 4, Chicago 2

Chicago tallied on the power-play 2:03 into the contest before surrendering four straight goals in a 4-2 loss against the Calgary Flames at the Pengrowth Saddledome in Game 3. The squads were deadlocked at one for the majority of the first and second periods before Calgary pulled ahead for good late in the middle stanza. Forwards PATRICK SHARP (G, A), MARTIN HAVLAT (G, A) and JONATHAN TOEWS (2A) accounted for all of the Blackhawks' scoring while netminder NIKOLAI KHABIBULIN notched 24 saves on 28 shots.

Shots: Chicago 38, Calgary 28; **Power Play:** Chicago 1-7, Calgary 0-3; **Attendance:** 19,289

Game 4 • 4/22/09 • (at) Calgary 6, Chicago 4

Chicago erased a 4-1 second-period deficit and entered the final 20 minutes tied at four before allowing the go-ahead tally with 6:56 remaining in regulation in an eventual 6-4 loss to the Calgary Flames in Game 4. Rookie KRIS VERSTEEG tallied three points (G, 2A), while defenseman CAM BARKER (G, A) and BRIAN CAMPBELL (2) and center SAMMY PAHLSSON (G, A) each tallied two points, all of which were recorded in the second period. Goaltender NIKOLAI KHABIBULIN accrued 21 saves on 26 shots

Shots: Chicago 32, Calgary 27; **Power Play:** Chicago 2-4, Calgary 1-1; **Attendance:** 19,289

Game 5 • 4/25/09 • (at) Chicago 5, Calgary 1

The Blackhawks netted three goals in a span of 109 seconds midway through the first period and never looked back, grabbing a 3-games-to-2 series lead with a 5-1 win over the Calgary Flames in Game 5. Five different Blackhawks netted goals, including defenseman BRENT SEABROOK, who posted three points (G, 2A); forwards MARTIN HAVLAT (2A) and KRIS VERSTEEG (G, A) also tallied multiple points. Netminder NIKOLAI KHABIBULIN turned aside 19 of the 20 shots he faced.

Shots: Chicago 28, Calgary 20; **Power Play:** Chicago 1-5, Calgary 0-4; **Attendance:** 22,563

Game 6 • 4/27/09 • Chicago 4, (at) Calgary 1

Despite being outshot 44-16, the Blackhawks used a 43-save performance from goaltender NIKOLAI KHABIBULIN to earn their first postseason series victory in 13 years with a 4-1 win over the Calgary Flames at the Pengrowth Saddledome in Game 6. Chicago jumped out to a 2-0 lead 10:11 into the contest, before extending it to 3-0 late in the second period. Right wing DUSTIN BYFUGLIEN led the offense with three points (ENG, 2A), while PATRICK KANE (PPG, A) and KRIS VERSTEEG also collected multiple points (2A). The Blackhawks also received goals from ADAM BURISH (GW) and BRIAN CAMPBELL (PP) to help lift the club to its first postseason road win since 2002.

Shots: Chicago 16, Calgary 44; **Power Play:** Chicago 2-2, Calgary 0-3; **Attendance:** 19,289

2009 SECOND ROUND RECAP

WESTERN CONFERENCE SEMIFINAL

CHICAGO BLACKHAWKS (4) VS. VANCOUVER CANUCKS (2)



VS.



Game 1 • 4/30/09 • (at) Vancouver 5, Chicago 3

Chicago rallied from a 3-0 third-period deficit to tie the contest with 5:19 remaining in regulation before dropping a 5-3 decision to the Vancouver Canucks at General Motors Place in Game 1 of the Western Conference Semifinal. Right wing PATRICK KANE notched two third-period goals before center DAVE BOLLAND tied the contest at three apiece; Vancouver re-gained the lead with 73 seconds remaining in regulation before tacking on an empty-net marker. Netminder NIKOLAI KHABIBULIN posted 22 saves on 26 shots

SF: 31; **SA:** 27; **PP:** 1-3; **PK:** 6-7; **Attendance:** 18,630

Game 2 • 5/2/09 • Chicago 6, (at) Vancouver 3

Down 2-0 midway through the contest, the Blackhawks stormed back with five unanswered goals on the way to posting 6-3 victory in Game 2 against the Vancouver Canucks at General Motors Place to even the series at one win apiece. Right wing PATRICK SHARP netted two second-period goals 3:06 apart before center DAVE BOLLAND tallied a short-handed marker with 3:10 remaining in the frame to give Chicago its first lead of the series. Four Blackhawks finished with two points (BOLLAND: 2G; SHARP: 2G; KANE: G, A; BURISH: 2A), while goaltender NIKOLAI KHABIBULIN notched 18 saves on 21 shots.

SF: 32; **SA:** 21; **PP:** 1-8; **PK:** 4-7; **Attendance:** 18,630

Game 3: Tue., May 5: Vancouver 3, (at) Chicago 1

The Blackhawks fell behind 1-0 with 4:26 remaining in the first period and 2-0 60 seconds into the second period on the way to being defeated, 3-1, in Game 3. Defenseman BRIAN CAMPBELL netted Chicago's only goal, a power-play marker at the 11:09 mark of the second period. Goaltender NIKOLAI KHABIBULIN recorded 18 saves on 21 shots.

SF: 24; **SA:** 21; **PP:** 1-5; **PK:** 3-4; **Attendance:** 22,659

Game 4 • 5/7/09 • (at) Chicago 2, Van 1 (OT)

After being held without a goal for over 57 minutes, right wing MARTIN HAVLAT tied the game for Chicago with 2:44 remaining in regulation before left wing ANDREW LADD tallied 2:52 into overtime to lift the team to a 2-1 win over the Vancouver Canucks in Game 4. Center DAVE BOLLAND collected two assists in the victory, while HAVLAT and LADD also added helpers for Chicago, which allowed its only goal 8:32 into the second period. Goaltender NIKOLAI KHABIBULIN accrued 14 saves on 15 shots.

SF: 28; **SA:** 15; **PP:** 0-2; **PK:** 1-1; **Attendance:** 22,682

Game 5 • 5/9/09 • Chicago 4, (at) Van 2

Chicago tallied late in the second period to overcome a 2-1 deficit before using a power-play goal from center DAVE BOLLAND to grab the lead, en route to a 4-2 win over the Vancouver Canucks in Game 5. Left wing DUSTIN BYFUGLIEN potted two goals, including the game-tying marker, while right wing MARTIN HAVLAT posted an empty-net goal; blueliner BRIAN CAMPBELL dished out two assists. Goaltender NIKOLAI KHABIBULIN notched 19 saves on 21 shots.

SF: 30; **SA:** 21; **PP:** 1-5; **PK:** 1-2; **Attendance:** 18,630

Game 6 • 5/11/09 • (at) Chicago 7, Van 5

The Blackhawks' postseason-high seven goals included a hat trick from right wing PATRICK KANE and three points from captain JONATHAN TOEWS (2G, A) as the franchise earned its first berth in the conference finals in 14 years with a 7-5 victory over the Vancouver Canucks in Game 6. Chicago opened up a 3-1 second period lead before falling behind 4-3 and 5-4; the Blackhawks earned the 4-games-to-2 series win with three goals in a span of 3:17 late in the final frame. Right wing MARTIN HAVLAT and defenseman BRIAN CAMPBELL each collected two assists, while goaltender NIKOLAI KHABIBULIN posted 33 saves; ADAM BURISH and KRIS VERSTEEG also lit the lamp in the win.

SF: 30; **SA:** 38; **PP:** 3-4; **PK:** 4-5; **Attendance:** 22,687

2009 THIRD ROUND RECAP

WESTERN CONFERENCE FINAL

DETROIT RED WINGS (4) vs. CHICAGO BLACKHAWKS (1)



VS.



Game 1 • 5/17/09 • (at) Detroit 5, Chicago 2

Trailing 2-1 entering the third period, Chicago tied things up 3:12 into the frame before allowing three straight goals in a 5-2 loss against the Detroit Red Wings in Game 1 of the Western Conference Final at Joe Louis Arena. Right wing ADAM BURISH opened the scoring 5:25 into the matchup before rookie KRIS VERSTEEG's marker early in the third period evened the score at two apiece. Netminder NIKOLAI KHABIBULIN posted 38 saves on 42 shots.

SF: 32, **SA:** 43; **PP:** 1-1; **PK:** 3-3; **Attendance:** 20,066

Game 2 • 5/19/09 • (at) Detroit 3, Chicago 2 (OT)

Captain JONATHAN TOEWS tallied twice, which includes tying the game at two apiece with 7:40 remaining in regulation before the Blackhawks dropped a 3-2 overtime decision to the Detroit Red Wings at Joe Louis Arena in Game 2. TOEWS opened the scoring with a power-play strike 12:49 into the contest before Detroit countered with two consecutive goals to take a 2-1 lead into the third period. Goaltender NIKOLAI KHABIBULIN recorded 35 saves on 38 shots

SF: 39, **SA:** 38; **PP:** 1-5; **PK:** 3-4; **Attendance:** 20,066

Game 3 • 5/22/09 • (at) Chicago 4, Detroit 3 (OT)

Right wing PATRICK SHARP netted two goals, including the game-winner 1:52 into overtime to lift the Blackhawks to a 4-3 victory over the Detroit Red Wings at the United Center in Game 3. First-period goals by SHARP and left wing ANDREW LADD and a tally by SAMMY PAHLSSON 45 seconds into the second period gave Chicago a 3-0 lead before Detroit stormed back with three middle-frame unanswered tallies; center DAVE BOLLAND dished out two assists for Chicago, while PAHLSSON also added a helper. Goaltender CRISTOBAL HUET earned the win in his playoff debut, recording six saves on six shots in 21:52 of relief work; NIKOLAI KHABIBULIN started the matchup, accruing 21 saves on 24 shots.

SF: 27, **SA:** 30; **PP:** 1-4; **PK:** 2-3; **Attendance:** 22,678

Game 4 • 5/24/09 • Detroit 6, (at) Chicago 1

The Blackhawks trailed the Red Wings 2-0 after 20 minutes and 3-0, 73 seconds into the second period on the way to a 6-1 loss at the United Center in Game 5. Captain JONATHAN TOEWS netted Chicago's only goal, a power-play strike at the 3:53 mark of the second period. Goaltenders CRISTOBAL HUET (21 saves on 26 shots) and COREY CRAWFORD (six saves on seven shots) split time in the net.

SF: 28, **SA:** 33; **PP:** 1-4; **PK:** 5-8; **Attendance:** 22,663

Game 5 • 5/27/09 • (at) Detroit 2, Chicago 1 (OT)

The Blackhawks' first playoff appearance in seven years ended after the club dropped a 2-1 overtime decision against the Detroit Red Wings in Game 5 of the Western Conference Final at Joe Louis Arena. Netminder CRISTOBAL HUET posted 44 saves on 46 shots, which includes turning aside all 21 he faced in the first period. Right wing PATRICK KANE bagged the Blackhawks lone tally, a strike with 7:07 remaining in regulation, after the team fell behind just over six minutes into the third period.

SF: 31, **SA:** 46; **PP:** 0-3; **PK:** 3-3; **Attendance:** 22,066

STANLEY CUP PLAYOFFS RECORD

BLACKHAWKS VS. NHL TEAMS: SINCE 1927

| TEAM | SERIES | | | | HOME | | | | | ROAD | | | | | TOTAL | | | | | | |
|---------------|-----------|-----------|-----------|------------|------------|-----------|----------|------------|------------|------------|-----------|------------|----------|------------|------------|------------|------------|------------|----------|-------------|-------------|
| | NO | W | L | GP | W | L | T | GF | GA | GP | W | L | T | GF | GA | GP | W | L | T | GF | GA |
| BOSTON | 6 | 1 | 5 | 11 | 3 | 8 | 0 | 29 | 46 | 11 | 2 | 8 | 1 | 34 | 51 | 22 | 5 | 16 | 1 | 63 | 97 |
| BUFFALO | 2 | 0 | 2 | 4 | 1 | 3 | 0 | 10 | 15 | 5 | 0 | 5 | 0 | 7 | 21 | 9 | 1 | 8 | 0 | 17 | 36 |
| CALGARY | 5 | 3 | 2 | 8 | 5 | 3 | 0 | 25 | 18 | 10 | 4 | 6 | 0 | 29 | 32 | 18 | 9 | 9 | 0 | 54 | 50 |
| COLORADO | 2 | 0 | 2 | 6 | 3 | 3 | 0 | 22 | 22 | 6 | 1 | 5 | 0 | 6 | 27 | 12 | 4 | 8 | 0 | 28 | 49 |
| *DALLAS | 6 | 4 | 2 | 17 | 10 | 7 | 0 | 67 | 59 | 16 | 9 | 7 | 0 | 53 | 59 | 33 | 19 | 14 | 0 | 120 | 118 |
| DETROIT | 15 | 8 | 7 | 36 | 25 | 11 | 0 | 126 | 93 | 38 | 14 | 24 | 0 | 94 | 116 | 74 | 39 | 35 | 0 | 220 | 209 |
| EDMONTON | 4 | 1 | 3 | 10 | 5 | 5 | 0 | 43 | 42 | 10 | 3 | 7 | 0 | 34 | 60 | 20 | 8 | 12 | 0 | 77 | 102 |
| LOS ANGELES | 1 | 1 | 0 | 3 | 3 | 0 | 0 | 8 | 2 | 2 | 1 | 1 | 0 | 2 | 5 | 5 | 4 | 1 | 0 | 10 | 7 |
| MONTREAL | 17 | 5 | 12 | 39 | 22 | 17 | 0 | 94 | 94 | 42 | 7 | 33 | 2 | 91 | 167 | 81 | 29 | 50 | 2 | 185 | 261 |
| NY ISLANDERS | 2 | 0 | 2 | 3 | 0 | 3 | 0 | 2 | 9 | 3 | 0 | 3 | 0 | 4 | 12 | 6 | 0 | 6 | 0 | 6 | 21 |
| NY RANGERS | 5 | 4 | 1 | 13 | 9 | 4 | 0 | 42 | 29 | 11 | 5 | 6 | 0 | 24 | 25 | 24 | 14 | 10 | 0 | 66 | 54 |
| PHILADELPHIA | 1 | 1 | 0 | 2 | 2 | 0 | 0 | 11 | 4 | 2 | 2 | 0 | 0 | 9 | 4 | 4 | 4 | 0 | 0 | 20 | 8 |
| PITTSBURGH | 2 | 1 | 1 | 4 | 2 | 2 | 0 | 11 | 10 | 4 | 2 | 2 | 0 | 13 | 13 | 8 | 4 | 4 | 0 | 24 | 23 |
| ST. LOUIS | 10 | 7 | 3 | 25 | 17 | 8 | 0 | 99 | 65 | 25 | 11 | 14 | 0 | 72 | 77 | 50 | 28 | 22 | 0 | 171 | 142 |
| TORONTO | 9 | 3 | 6 | 20 | 11 | 9 | 0 | 54 | 48 | 18 | 4 | 13 | 1 | 35 | 63 | 38 | 15 | 22 | 1 | 89 | 111 |
| VANCOUVER | 3 | 2 | 1 | 8 | 5 | 3 | 0 | 21 | 19 | 7 | 4 | 3 | 0 | 26 | 27 | 15 | 9 | 6 | 0 | 47 | 48 |
| DEFUNCT CLUBS | 4 | 2 | 2 | 4 | 3 | 1 | 0 | 9 | 7 | 5 | 2 | 2 | 1 | 7 | 8 | 9 | 5 | 3 | 1 | 16 | 15 |
| TOTALS | 94 | 43 | 51 | 213 | 126 | 87 | 0 | 671 | 582 | 216 | 72 | 139 | 5 | 540 | 767 | 428 | 197 | 226 | 5 | 5121 | 1349 |

* INCLUDES SERIES WITH MINNESOTA

BLACKHAWKS PLAYOFF SERIES RESULTS VS. OPPONENTS

VS. BOSTON BRUINS

- 1927 - QF - Boston won two-game, total-goals series 10-5.
- 1942 - QF - Boston won best-of-three series 2-1, Chicago outscoring Boston 7-5.
- 1970 - SF - Boston won best-of-seven series 4-0, outscoring Chicago 20-10.
- 1974 - SF - Boston won best-of-seven series 4-2, outscoring Chicago 28-20.
- 1975 - Prelim. - Chicago won best-of-three series 2-1, Boston outscoring Chicago 15-12.
- 1978 - QF - Boston won best-of-seven series 4-0, outscoring Chicago 19-9.



VS. BUFFALO SABRES

- 1975 - QF - Buffalo won best-of-seven series 4-1, outscoring Chicago 20-10.
- 1980 - QF - Buffalo won best-of-seven series 4-0, outscoring Chicago 16-7.



VS. CALGARY FLAMES

- 1981 - Prelim. - Calgary won best-of-five series 3-0, outscoring Chicago 15-9.
- 1989 - CF - Calgary won best-of-seven series 4-1, outscoring Chicago 15-8.
- 1996 - WCQF - Chicago won best-of-seven series 4-0, outscoring Calgary 16-7.
- 2009 - WCQF - Chicago won best-of-seven series 4-2, outscoring Calgary 21-16.



VS. COLORADO AVALANCHE

- 1996 - WCSF - Colorado won best-of-seven series 4-2, outscoring Chicago 21-14.
- 1997 - WCQF - Colorado won best-of-seven series 4-2, outscoring Chicago 28-14.



VS. DALLAS (MINNESOTA) STARS

- 1982 - DIV.SF - Chicago won best-of-five series 3-1, each team scoring 14 goals.
- 1983 - DIV. F - Chicago won best-of-seven series 4-1, outscoring Minnesota 22-16.
- 1984 - DIV.SF - Minnesota won best-of-five series 3-2, outscoring Chicago 18-14.
- 1985 - DIV. F - Chicago won best-of-seven series 4-2, outscoring Minnesota 33-29.
- 1990 - DIV.SF - Chicago won best-of-seven series, 4-3, outscoring Minnesota 21-18.
- 1991 - DIV.SF - Minnesota won best-of-seven series, 4-2, outscoring Chicago 23-16.



PLAYOFF RESULTS VS. OPPONENT

VS. DETROIT RED WINGS

1934 - F - Chicago won best-of-five series 3-1, outscoring Detroit 9-7.
1941 - SF - Detroit won best-of-three series 2-0, outscoring Chicago 5-2.
1944 - SF - Chicago won best-of-seven series 4-1, outscoring Detroit 17-8.
1961 - F - Chicago won best-of-seven series 4-2, outscoring Detroit 19-12.
1963 - SF - Detroit won best-of-seven series 4-2, outscoring Chicago 25-19.
1964 - SF - Detroit won best-of-seven series 4-3, outscoring Chicago 24-18.
1965 - SF - Chicago won best-of-seven series 4-3, outscoring Detroit 23-19.
1966 - SF - Detroit won best-of-seven series 4-2, outscoring Chicago 22-10.
1970 - QF - Chicago won best-of-seven series 4-0, outscoring Detroit 16-8.
1985 - DSF - Chicago won best-of-five series 3-0, outscoring Detroit 23-8.
1987 - DSF - Detroit won best-of-seven series 4-0, outscoring Chicago 15-6.
1989 - DSF - Chicago won best-of-seven series 4-2, outscoring Detroit 25-1#8.
1992 - DF - Chicago won best-of-seven series 4-0, outscoring Detroit 11-6.
1995 - WCF - Detroit won best-of-seven series 4-1, outscoring Chicago 13-12.
2009 - WCF - Detroit won best-of-seven series 4-1, outscoring Chicago 19-10.



VS. EDMONTON OILERS

1983 - SF - Edmonton won best-of-seven series 4-0, outscoring Chicago 25-11.
1985 - SF - Edmonton won best-of-seven series 4-2, outscoring Chicago 44-25.
1990 - SF - Edmonton won best-of-seven series 4-2, outscoring Chicago 25-20.
1992 - SF - Chicago won best-of-seven series 4-0, outscoring Edmonton 21-8.



VS. LOS ANGELES KINGS

1974 - QF - Chicago won best-of-seven series 4-1, outscoring Los Angeles 10-7.



VS. MONTREAL CANADIENS

1930 - QF - Montreal won two-game, total-goals series 3-2.
1931 - F - Montreal won best-of-five-series 3-2, outscoring Chicago 11-8.
1934 - QF - Chicago won two-game, total-goals series 4-3.
1938 - QF - Chicago won best-of-three series 2-1, outscoring Montreal 11-8.
1941 - QF - Chicago won best-of-three series 2-1, outscoring Montreal 8-7.
1944 - F - Montreal won best-of-seven series 4-0, outscoring Chicago 16-8.
1946 - SF - Montreal won best-of-seven series 4-0, outscoring Chicago 26-7.
1953 - SF - Montreal won best-of-seven series 4-3, outscoring Chicago 18-14.
1959 - SF - Montreal won best-of-seven series 4-2, outscoring Chicago 21-16.
1960 - SF - Montreal won best-of-seven series 4-0, outscoring Chicago 14-6.
1961 - SF - Chicago won best-of-seven series 4-2, outscoring Montreal 16-15.
1962 - SF - Chicago won best-of-seven series 4-2, outscoring Montreal 19-13.
1965 - F - #Montreal won best-of-seven series 4-3, outscoring Chicago 18-12.
1968 - SF - Montreal won best-of-seven series 4-1, outscoring Chicago 22-10.
1971 - F - Montreal won best-of-seven series 4-3, outscoring Chicago 20-18.
1973 - F - Montreal won best-of-seven series 4-2, outscoring Chicago 33-23.
1976 - QF - Montreal won best-of-seven series 4-0, outscoring Chicago 13-3.



VS. NEW YORK ISLANDERS

1977 - Prelim. - Islanders won best-of-three series 2-0, outscoring Chicago 7-3.
1979 - QF - Islanders won best-of-seven series 4-0, outscoring Chicago 14-3.



VS. NEW YORK RANGERS

1931 - SF - Chicago won two-game, total-goals series 3-0.
1968 - QF - Chicago won best-of-seven series 4-2, outscoring New York 18-12.
1971 - SF - Chicago won best-of-seven series 4-3, outscoring New York 21-14.
1972 - SF - Rangers won best-of-seven series 4-0, outscoring Chicago 17-9.
1973 - SF - Chicago won best-of-seven series 4-1, outscoring New York 15-11.



VS. PHILADELPHIA FLYERS

1971 - QF - Chicago won best-of-seven series 4-0, outscoring Philadelphia 20-8.



PLAYOFF RESULTS VS. OPPONENT

VS. PITTSBURGH PENGUINS

1972 - QF - Chicago won best-of-seven series 4-0, outscoring Pittsburgh 14-8.
1992 - F - Pittsburgh won best-of-seven series 4-0, outscoring Chicago 15-10.



VS. ST. LOUIS BLUES

1973 - QF - Chicago won best-of-seven series 4-1, outscoring St. Louis 22-9.
1980 - Prelim. - Chicago won best-of-five series 3-0, outscoring St. Louis 12-4.
1982 - DF - Chicago won best-of-seven series 4-2, outscoring St. Louis 23-19.
1983 - DSF - Chicago won best-of-five series 3-1, outscoring St. Louis 16-10.
1988 - DSF - St. Louis won best-of-seven series 4-1, outscoring Chicago 21-17.
1989 - DF - Chicago won best-of-seven series 4-1, outscoring St. Louis 19-12.
1990 - DF - Chicago won best-of-seven series 4-3, outscoring St. Louis 28-22.
1992 - DSF - Chicago won best-of-seven series 4-2, outscoring St. Louis 23-19.
1993 - DSF - St. Louis won best-of-seven series 4-0, outscoring Chicago 13-6.
2002 - WCQF - St. Louis won best-of-seven series 4-1, outscoring Chicago 13-5.



VS. TORONTO MAPLE LEAFS

1931 - QF - Chicago won two-game, total-goals series 4-3.
1932 - QF - Toronto won two-game, total-goals series 6-2.
1938 - F - Chicago won best-of-five series 3-1, outscoring Toronto 10-8.
1940 - QF - Toronto won best-of-three series 2-0, outscoring Chicago 5-3.
1962 - F - Toronto won best-of-seven series 4-2, outscoring Chicago 18-15.
1967 - SF - Toronto won best-of-seven series 4-2, outscoring Chicago 18-14.
1986 - DIV.SF - Toronto won best-of-five series 3-0, outscoring Chicago 18-9.
1994 - WCQF - Toronto won best-of-seven series 4-2, outscoring Chicago 15-10.
1995 - WCQF - Chicago won best-of-seven series 4-3, outscoring Toronto 22-20.



VS. VANCOUVER CANUCKS

1982 - SF - Vancouver won best-of-seven series 4-1, outscoring Chicago 18-13.
1995 - WCSF - Chicago won best-of-seven series 4-0, outscoring Vancouver 11-6.
2009 - WCSF - Chicago won best-of-seven series 4-2, outscoring Vancouver 23-19.



VS. DEFUNCT CLUBS

1934 - SF - Chicago defeated Montreal Maroons in two-game, total-goals series 6-2
1935 - QF - Montreal Maroons defeated Chicago in two-game, total-goals series 1-0
1936 - QF - New York Americans defeated Chicago in two-game, total-goals series 7-5.
1938 - Chicago defeated New York Americans in best-of-three series 2-1, each team scoring 5 goals.

YEAR-BY-YEAR RESULTS

1927 QUARTERFINALS

| GAME | DATE | SCORE | RESULT |
|------|----------|-------|--------|
| 3/29 | BOSTON | 1-6 | L |
| 3/31 | @ Boston | 4-4 | T |

Boston won total-goals series 10-5

1930 QUARTERFINALS

| GAME | DATE | SCORE | RESULT |
|------|------------|-------|--------|
| 3/23 | MONTREAL | 0-1 | L |
| 3/26 | @ Montreal | 2-2* | T |

Montreal won total-goals series 3-2

1931 QUARTERFINALS

| GAME | DATE | SCORE | RESULT |
|------|-----------|-------|--------|
| 3/24 | @ Toronto | 2-2 | T |
| 3/26 | TORONTO | 2-1* | W |

Chicago won total-goals series 4-3

1931 SEMIFINALS

| GAME | DATE | SCORE | RESULT |
|------|--------------|-------|--------|
| 3/29 | NY RANGERS | 2-0 | W |
| 3/31 | @ NY Rangers | 1-0 | W |

Chicago won total-goals series 3-0

1931 FINALS

| GAME | DATE | SCORE | RESULT |
|------|------------|-------|--------|
| 4/3 | MONTREAL | 1-2 | L |
| 4/5 | MONTREAL | 2-1* | W |
| 4/9 | @ Montreal | 3-2* | W |
| 4/11 | @ Montreal | 2-4 | L |
| 4/14 | @ Montreal | 0-2 | L |

Montreal won best-of-5 series 3-2

1932 QUARTERFINALS

| GAME | DATE | SCORE | RESULT |
|------|-----------|-------|--------|
| 3/27 | TORONTO | 1-0 | W |
| 3/29 | @ Toronto | 1-6 | L |

Toronto won total-goals series 6-2

1934 QUARTERFINALS

| GAME | DATE | SCORE | RESULT |
|------|------------|-------|--------|
| 3/22 | @ Montreal | 3-2 | W |
| 3/25 | MONTREAL | 1-1* | T |

Chicago won total-goals series 4-3

1934 SEMIFINALS

| GAME | DATE | SCORE | RESULT |
|------|----------------|-------|--------|
| 3/28 | @ Mtl. Maroons | 3-0 | W |
| 4/1 | MTL. MAROONS | 3-2 | W |

Chicago won total-goals series 6-2

1934 FINALS

| GAME | DATE | SCORE | RESULT |
|------|-----------|-------|--------|
| 4/3 | @ Detroit | 2-1* | W |
| 4/5 | @ Detroit | 4-1 | W |
| 4/8 | DETROIT | 2-5 | L |
| 4/10 | DETROIT | 1-0* | W |

Chicago won best-of-5 series 3-1

1935 QUARTERFINALS

| GAME | DATE | SCORE | RESULT |
|------|----------------|-------|--------|
| 3/23 | @ Mtl. Maroons | 0-0 | T |
| 3/26 | MTL. MAROONS | 0-1* | L |

Maroons won total-goals series 1-0

1936 QUARTERFINALS

| GAME | DATE | SCORE | RESULT |
|------|----------------|-------|--------|
| 3/24 | @ NY Americans | 0-3 | L |
| 3/26 | NY AMERICANS | 5-4 | W |

Americans won total-goals series 7-5

1938 QUARTERFINALS

| GAME | DATE | SCORE | RESULT |
|------|------------|-------|--------|
| 3/22 | @ Montreal | 4-6 | L |
| 3/24 | MONTREAL | 4-0 | W |
| 3/26 | @ Montreal | 3-2* | W |

Chicago won best-of-3 series 2-1

1938 SEMIFINALS

| GAME | DATE | SCORE | RESULT |
|------|----------------|-------|--------|
| 3/29 | @ NY Americans | 1-3 | L |
| 3/31 | NY AMERICANS | 1-0* | W |
| 4/3 | @ NY Americans | 3-2 | W |

Chicago won best-of-3 series 2-1

1938 FINALS

| GAME | DATE | SCORE | RESULT |
|------|-----------|-------|--------|
| 4/5 | @ Toronto | 3-1 | W |
| 4/7 | @ Toronto | 1-5 | L |
| 4/10 | TORONTO | 2-1 | W |
| 4/12 | TORONTO | 4-1 | W |

Chicago won best-of-5 series 3-1

1940 QUARTERFINALS

| GAME | DATE | SCORE | RESULT |
|------|-----------|-------|--------|
| 3/19 | @ Toronto | 2-3* | L |
| 3/21 | TORONTO | 1-2 | L |

Toronto won best-of-3 series 2-0

1941 QUARTERFINALS

| GAME | DATE | SCORE | RESULT |
|------|------------|-------|--------|
| 3/20 | MONTREAL | 2-1 | W |
| 3/22 | @ Montreal | 3-4* | L |
| 3/25 | MONTREAL | 3-2 | W |

Chicago won best-of-3 series 2-1

1941 SEMIFINALS

| GAME | DATE | SCORE | RESULT |
|------|-----------|-------|--------|
| 3/27 | @ Detroit | 1-3 | L |
| 3/30 | DETROIT | 1-2* | L |

Detroit won best-of-3 series 2-0

1942 QUARTERFINALS

| GAME | DATE | SCORE | RESULT |
|------|----------|-------|--------|
| 3/22 | BOSTON | 1-2* | L |
| 3/24 | @ Boston | 4-0 | W |
| 3/26 | @ Boston | 2-3 | L |

Boston won best-of-3 series 2-1

1944 SEMI-FINALS

| GAME | DATE | SCORE | RESULT |
|------|-----------|-------|--------|
| 3/21 | @ Detroit | 2-1 | W |
| 3/23 | @ Detroit | 1-4 | L |
| 3/26 | DETROIT | 2-0 | W |
| 3/28 | DETROIT | 7-1 | W |
| 3/30 | @ Detroit | 5-2 | W |

Chicago won best-of-7 series 4-1

1944 FINALS

| GAME | DATE | SCORE | RESULT |
|------|------------|-------|--------|
| 4/4 | @ Montreal | 1-5 | L |
| 4/7 | MONTREAL | 1-3 | L |
| 4/9 | MONTREAL | 2-3 | L |
| 4/13 | @ Montreal | 4-5* | L |

Montreal won best-of-7 series 4-0

1946 SEMIFINALS

| GAME | DATE | SCORE | RESULT |
|------|------------|-------|--------|
| 3/19 | @ Montreal | 2-6 | L |
| 3/21 | @ Montreal | 1-5 | L |
| 3/24 | MONTREAL | 2-8 | L |
| 3/26 | MONTREAL | 2-7 | L |

Montreal won best-of-7 series 4-0

1953 SEMIFINALS

| GAME | DATE | SCORE | RESULT |
|------|------------|-------|--------|
| 3/24 | @ Montreal | 1-3 | L |
| 3/26 | @ Montreal | 3-4 | L |
| 3/29 | MONTREAL | 2-1* | W |
| 3/31 | MONTREAL | 3-1 | W |
| 4/2 | @ Montreal | 4-2 | W |
| 4/4 | MONTREAL | 0-3 | L |
| 4/7 | @ Montreal | 1-4 | L |

Montreal won best-of-7 series 4-3

1959 SEMIFINALS

| GAME | DATE | SCORE | RESULT |
|------|------------|-------|--------|
| 3/24 | @ Montreal | 2-4 | L |
| 3/26 | @ Montreal | 1-5 | L |
| 3/28 | MONTREAL | 4-2 | W |
| 3/31 | MONTREAL | 3-1 | W |
| 4/2 | @ Montreal | 2-4 | L |
| 4/4 | MONTREAL | 4-5 | L |

Montreal won best-of-7 series 4-2

1960 SEMIFINALS

| GAME | DATE | SCORE | RESULT |
|------|------------|-------|--------|
| 3/24 | @ Montreal | 3-4 | L |
| 3/26 | @ Montreal | 3-4* | L |
| 3/29 | MONTREAL | 0-4 | L |
| 3/31 | MONTREAL | 0-2 | L |

Montreal won best-of-7 series 4-0

1961 SEMIFINALS

| GAME | DATE | SCORE | RESULT |
|------|------------|-------|--------|
| 3/21 | @ Montreal | 2-6 | L |
| 3/23 | @ Montreal | 4-3 | W |
| 3/26 | MONTREAL | 2-1* | W |
| 3/28 | MONTREAL | 2-5 | L |
| 4/1 | @ Montreal | 3-0 | W |
| 4/4 | MONTREAL | 3-0 | W |

Chicago won best-of-7 series 4-2

1961 FINALS

| GAME | DATE | SCORE | RESULT |
|------|-----------|-------|--------|
| 4/6 | DETROIT | 3-2 | W |
| 4/8 | @ Detroit | 1-3 | L |
| 4/10 | DETROIT | 3-1 | W |
| 4/12 | @ Detroit | 1-2 | L |
| 4/14 | DETROIT | 6-3 | W |
| 4/16 | @ Detroit | 5-1 | W |

Chicago won best-of-7 series 4-2

1962 SEMIFINALS

| GAME | DATE | SCORE | RESULT |
|------|------------|-------|--------|
| 3/27 | @ Montreal | 1-2 | L |
| 3/29 | @ Montreal | 3-4 | L |
| 4/1 | MONTREAL | 4-1 | W |
| 4/3 | MONTREAL | 5-3 | W |
| 4/5 | @ MONTREAL | 4-3 | W |
| 4/8 | MONTREAL | 2-0 | W |

Chicago won best-of-7 series 4-2



YEAR-BY-YEAR RESULTS

1962 FINALS

| GAME | DATE | SCORE | RESULT |
|------|-----------|-------|--------|
| 4/10 | @ Toronto | 1-4 | L |
| 4/12 | @ Toronto | 2-3 | L |
| 4/15 | TORONTO | 3-0 | W |
| 4/17 | TORONTO | 4-1 | W |
| 4/19 | @ Toronto | 4-8 | L |
| 4/22 | TORONTO | 1-2 | L |

Toronto won best-of-7 series 4-2

1963 SEMIFINALS

| GAME | DATE | SCORE | RESULT |
|------|-----------|-------|--------|
| 3/26 | DETROIT | 5-4 | W |
| 3/28 | DETROIT | 5-2 | W |
| 3/31 | @ Detroit | 2-4 | L |
| 4/2 | @ Detroit | 1-4 | L |
| 4/4 | DETROIT | 2-4 | L |
| 4/7 | @ Detroit | 4-7 | L |

Detroit won best-of-7 series 4-2

1964 SEMIFINALS

| GAME | DATE | SCORE | RESULT |
|------|-----------|-------|--------|
| 3/26 | DETROIT | 4-1 | W |
| 3/29 | DETROIT | 4-5 | L |
| 3/31 | @ Detroit | 0-3 | L |
| 4/2 | @ Detroit | 3-2* | W |
| 4/5 | DETROIT | 3-2 | W |
| 4/7 | @ Detroit | 2-7 | L |
| 4/9 | DETROIT | 2-4 | L |

Detroit won best-of-7 series 4-3

1965 SEMIFINALS

| GAME | DATE | SCORE | RESULT |
|------|-----------|-------|--------|
| 4/1 | @ Detroit | 3-4 | L |
| 4/4 | @ Detroit | 3-6 | L |
| 4/6 | DETROIT | 5-2 | W |
| 4/8 | DETROIT | 2-1 | W |
| 4/11 | @ Detroit | 2-4 | L |
| 4/13 | DETROIT | 4-0 | W |
| 4/15 | @ Detroit | 4-2 | W |

Chicago won best-of-7 series 4-3

1965 FINALS

| GAME | DATE | SCORE | RESULT |
|------|------------|-------|--------|
| 4/17 | @ Montreal | 2-3 | L |
| 4/20 | @ Montreal | 0-2 | L |
| 4/22 | MONTREAL | 3-1 | W |
| 4/25 | MONTREAL | 5-1 | W |
| 4/27 | @ Montreal | 0-6 | L |
| 4/29 | MONTREAL | 2-1 | W |
| 5/1 | @ Montreal | 0-4 | L |

Montreal won best-of-7 series 4-3

1966 SEMIFINALS

| GAME | DATE | SCORE | RESULT |
|------|-----------|-------|--------|
| 4/7 | DETROIT | 2-1 | W |
| 4/10 | DETROIT | 0-7 | L |
| 4/12 | @ Detroit | 2-1 | W |
| 4/14 | @ Detroit | 1-5 | L |
| 4/17 | DETROIT | 3-5 | L |
| 4/19 | @ Detroit | 2-3 | L |

Detroit won best-of-7 series 4-2

1967 SEMIFINALS

| GAME | DATE | SCORE | RESULT |
|------|-----------|-------|--------|
| 4/6 | TORONTO | 5-2 | W |
| 4/9 | TORONTO | 1-3 | L |
| 4/11 | @ Toronto | 1-3 | L |
| 4/13 | @ Toronto | 4-3 | W |
| 4/15 | TORONTO | 2-4 | L |
| 4/18 | @ Toronto | 1-3 | L |

Toronto won best-of-7 series 4-2

1968 QUARTERFINALS

| GAME | DATE | SCORE | RESULT |
|------|--------------|-------|--------|
| 4/4 | @ NY Rangers | 1-3 | L |
| 4/9 | @ NY Rangers | 1-2 | L |
| 4/11 | NY RANGERS | 7-4 | W |
| 4/13 | NY RANGERS | 3-1 | W |
| 4/14 | @ NY Rangers | 2-1 | W |
| 4/16 | NY RANGERS | 4-1 | W |

Chicago won best-of-7 series 4-2

1968 SEMIFINALS

| GAME | DATE | SCORE | RESULT |
|------|------------|-------|--------|
| 4/18 | @ Montreal | 2-9 | L |
| 4/20 | @ Montreal | 1-4 | L |
| 4/23 | MONTREAL | 2-4 | L |
| 4/25 | MONTREAL | 2-1 | W |
| 4/28 | @ Montreal | 3-4* | L |

Montreal won best-of-7 series 4-1

1970 QUARTERFINALS

| GAME | DATE | SCORE | RESULT |
|------|-----------|-------|--------|
| 4/8 | DETROIT | 4-2 | W |
| 4/9 | DETROIT | 4-2 | W |
| 4/11 | @ Detroit | 4-2 | W |
| 4/12 | @ Detroit | 4-2 | W |

Chicago won best-of-7 series 4-0

1970 SEMIFINALS

| GAME | DATE | SCORE | RESULT |
|------|----------|-------|--------|
| 4/19 | BOSTON | 3-6 | L |
| 4/21 | BOSTON | 1-4 | L |
| 4/23 | @ Boston | 2-5 | L |
| 4/26 | @ Boston | 4-5 | L |

Boston won best-of-7 series 4-0

1971 QUARTERFINALS

| GAME | DATE | SCORE | RESULT |
|------|----------------|-------|--------|
| 4/7 | PHILADELPHIA | 5-2 | W |
| 4/8 | PHILADELPHIA | 6-2 | W |
| 4/10 | @ Philadelphia | 3-2 | W |
| 4/11 | @ Philadelphia | 6-2 | W |

Chicago won best-of-7 series 4-0

1971 SEMIFINALS

| GAME | DATE | SCORE | RESULT |
|------|--------------|-------|--------|
| 4/18 | NY RANGERS | 1-2* | L |
| 4/20 | NY RANGERS | 3-0 | W |
| 4/22 | @ NY Rangers | 1-4 | L |
| 4/25 | @ NY Rangers | 7-1 | W |
| 4/27 | NY RANGERS | 3-2* | W |
| 4/29 | @ NY Rangers | 2-3* | L |
| 5/2 | NY RANGERS | 4-2 | W |

Chicago won best-of-7 series 4-3

1971 FINALS

| GAME | DATE | SCORE | RESULT |
|------|------------|-------|--------|
| 5/4 | MONTREAL | 2-1* | W |
| 5/6 | MONTREAL | 5-3 | W |
| 5/9 | @ Montreal | 2-4 | L |
| 5/11 | @ Montreal | 2-5 | L |
| 5/13 | MONTREAL | 2-0 | W |
| 5/16 | @ Montreal | 3-4 | L |
| 5/18 | MONTREAL | 2-3 | L |

Montreal won best-of-7 series 4-3

1972 QUARTERFINALS

| GAME | DATE | SCORE | RESULT |
|------|--------------|-------|--------|
| 4/5 | PITTSBURGH | 3-1 | W |
| 4/6 | PITTSBURGH | 3-2 | W |
| 4/8 | @ Pittsburgh | 2-0 | W |
| 4/9 | @ Pittsburgh | 6-5* | W |

Chicago won best-of-7 series 4-0

1972 SEMIFINALS

| GAME | DATE | SCORE | RESULT |
|------|--------------|-------|--------|
| 4/16 | NY RANGERS | 2-3 | L |
| 4/18 | NY RANGERS | 3-5 | L |
| 4/20 | @ NY Rangers | 2-3 | L |
| 4/23 | @ NY Rangers | 2-6 | L |

NY Rangers won best-of-7 series 4-0

1973 QUARTERFINALS

| GAME | DATE | SCORE | RESULT |
|------|-------------|-------|--------|
| 4/4 | ST. LOUIS | 7-1 | W |
| 4/5 | ST. LOUIS | 1-0 | W |
| 4/7 | @ St. Louis | 5-2 | W |
| 4/8 | @ St. Louis | 3-5 | L |
| 4/10 | ST. LOUIS | 6-1 | W |

Chicago won best-of-7 series 4-1

1973 SEMIFINALS

| GAME | DATE | SCORE | RESULT |
|------|--------------|-------|--------|
| 4/12 | NY RANGERS | 1-4 | L |
| 4/15 | NY RANGERS | 5-4 | W |
| 4/17 | @ NY Rangers | 2-1 | W |
| 4/19 | @ NY Rangers | 3-1 | W |
| 4/24 | NY RANGERS | 4-1 | W |

Chicago won best-of-7 series 4-1

1973 FINALS

| GAME | DATE | SCORE | RESULT |
|------|------------|-------|--------|
| 4/29 | @ Montreal | 3-8 | L |
| 5/1 | @ Montreal | 1-4 | L |
| 5/3 | MONTREAL | 7-4 | W |
| 5/6 | MONTREAL | 0-4 | L |
| 5/8 | @ Montreal | 8-7 | W |
| 5/10 | MONTREAL | 4-6 | L |

Montreal won best-of-7 series 4-2

1974 QUARTERFINALS

| GAME | DATE | SCORE | RESULT |
|------|---------------|-------|--------|
| 4/10 | LOS ANGELES | 3-1 | W |
| 4/11 | LOS ANGELES | 4-1 | W |
| 4/13 | @ Los Angeles | 1-0 | W |
| 4/14 | @ Los Angeles | 1-5 | L |
| 4/16 | LOS ANGELES | 1-0 | W |

Chicago won best-of-7 series 4-1

YEAR-BY-YEAR RESULTS

1974 SEMIFINALS

| GAME | DATE | SCORE | RESULT |
|------|----------|-------|--------|
| 4/18 | @ Boston | 4-2 | W |
| 4/21 | @ Boston | 6-8 | L |
| 4/23 | BOSTON | 4-3* | W |
| 4/25 | BOSTON | 2-5 | L |
| 4/28 | @ Boston | 2-6 | L |
| 4/30 | BOSTON | 2-4 | L |

Boston won best-of-7 series 4-2

1975 PRELIMINARY ROUND

| GAME | DATE | SCORE | RESULT |
|------|----------|-------|--------|
| 4/8 | @ Boston | 2-8 | L |
| 4/10 | BOSTON | 4-3* | W |
| 4/11 | @ Boston | 6-4 | W |

Chicago won best-of-3 series 2-1

1975 QUARTERFINALS

| GAME | DATE | SCORE | RESULT |
|------|-----------|-------|--------|
| 4/13 | @ Buffalo | 1-4 | L |
| 4/15 | @ Buffalo | 1-3 | L |
| 4/17 | BUFFALO | 5-4* | W |
| 4/20 | BUFFALO | 2-6 | L |
| 4/22 | @ Buffalo | 1-3 | L |

Buffalo won best-of-7 series 4-1

1976 QUARTERFINALS

| GAME | DATE | SCORE | RESULT |
|------|------------|-------|--------|
| 4/11 | @ Montreal | 0-4 | L |
| 4/13 | @ Montreal | 1-3 | L |
| 4/15 | MONTREAL | 1-2 | L |
| 4/18 | MONTREAL | 1-4 | L |

Montreal won best-of-7 series 4-0

1977 PRELIMINARY ROUND

| GAME | DATE | SCORE | RESULT |
|------|----------------|-------|--------|
| 4/5 | @ NY Islanders | 2-5 | L |
| 4/7 | NY ISLANDERS | 1-2 | L |

NY Islanders won best-of-3 series 2-0

1978 QUARTERFINALS

| GAME | DATE | SCORE | RESULT |
|------|----------|-------|--------|
| 4/17 | @ Boston | 1-6 | L |
| 4/19 | @ Boston | 3-4* | L |
| 4/21 | BOSTON | 3-4* | L |
| 4/23 | BOSTON | 2-5 | L |

Boston won best-of-7 series 4-0

1979 QUARTERFINALS

| GAME | DATE | SCORE | RESULT |
|------|----------------|-------|--------|
| 4/16 | @ NY Islanders | 2-6 | L |
| 4/18 | @ NY Islanders | 0-1* | L |
| 4/20 | NY ISLANDERS | 0-4 | L |
| 4/22 | NY ISLANDERS | 1-3 | L |

NY Islanders won best-of-7 series 4-0

1980 PRELIMINARY ROUND

| GAME | DATE | SCORE | RESULT |
|------|-------------|-------|--------|
| 4/8 | ST. LOUIS | 3-2* | W |
| 4/9 | ST. LOUIS | 5-1 | W |
| 4/11 | @ St. Louis | 4-1 | W |

Chicago won best-of-5 series 3-0

1980 QUARTERFINALS

| GAME | DATE | SCORE | RESULT |
|------|-----------|-------|--------|
| 4/16 | @ Buffalo | 0-5 | L |
| 4/17 | @ Buffalo | 4-6 | L |
| 4/19 | BUFFALO | 1-2 | L |
| 4/20 | BUFFALO | 2-3 | L |

Buffalo won best-of-7 series 4-0

1981 PRELIMINARY ROUND

| GAME | DATE | SCORE | RESULT |
|------|-----------|-------|--------|
| 4/8 | @ Calgary | 3-4 | L |
| 4/9 | @ Calgary | 2-6 | L |
| 4/11 | CALGARY | 4-5* | L |

Calgary won best-of-5 series 3-0

1982 DIVISION SEMIFINALS

| GAME | DATE | SCORE | RESULT |
|------|-------------|-------|--------|
| 4/7 | @ Minnesota | 3-2* | W |
| 4/8 | @ Minnesota | 5-3 | W |
| 4/10 | MINNESOTA | 1-7 | L |
| 4/11 | MINNESOTA | 5-2 | W |

Chicago won best-of-5 series 3-1

1982 DIVISION FINALS

| GAME | DATE | SCORE | RESULT |
|------|-------------|-------|--------|
| 4/15 | @ St. Louis | 5-4 | W |
| 4/16 | @ St. Louis | 1-3 | L |
| 4/18 | ST. LOUIS | 6-5 | W |
| 4/19 | ST. LOUIS | 7-4 | W |
| 4/21 | @ St. Louis | 2-3* | L |
| 4/23 | ST. LOUIS | 2-0 | W |

Chicago won best-of-7 series 4-2

1982 CONFERENCE FINALS

| GAME | DATE | SCORE | RESULT |
|------|-------------|-------|--------|
| 4/27 | VANCOUVER | 1-2* | L |
| 4/29 | VANCOUVER | 4-1 | W |
| 5/1 | @ Vancouver | 3-4 | L |
| 5/4 | @ Vancouver | 3-5 | L |
| 5/6 | VANCOUVER | 2-6 | L |

Vancouver won best-of-7 series 4-1

1983 DIVISION SEMIFINALS

| GAME | DATE | SCORE | RESULT |
|------|-------------|-------|--------|
| 4/6 | ST. LOUIS | 2-4 | L |
| 4/7 | ST. LOUIS | 7-2 | W |
| 4/9 | @ St. Louis | 2-1 | W |
| 4/10 | @ St. Louis | 5-3 | W |

Chicago won best-of-5 series 3-1

1983 DIVISION FINALS

| GAME | DATE | SCORE | RESULT |
|------|-------------|-------|--------|
| 4/14 | MINNESOTA | 5-2 | W |
| 4/15 | MINNESOTA | 7-4 | W |
| 4/17 | @ Minnesota | 1-5 | L |
| 4/18 | @ Minnesota | 4-3* | W |
| 4/20 | MINNESOTA | 5-2 | W |

Chicago won best-of-7 series 4-1

1983 CONFERENCE FINALS

| GAME | DATE | SCORE | RESULT |
|------|------------|-------|--------|
| 4/24 | @ Edmonton | 4-8 | L |
| 4/26 | @ Edmonton | 2-8 | L |
| 5/1 | EDMONTON | 2-3 | L |
| 5/3 | EDMONTON | 3-6 | L |

Edmonton won best-of-7 series 4-0

1984 DIVISION SEMIFINALS

| GAME | DATE | SCORE | RESULT |
|------|-------------|-------|--------|
| 4/4 | @ Minnesota | 3-1 | W |
| 4/5 | @ Minnesota | 5-6 | L |
| 4/7 | MINNESOTA | 1-4 | L |
| 4/8 | MINNESOTA | 4-3 | W |
| 4/10 | @ Minnesota | 1-4 | L |

Minnesota won best-of-5 series 3-2

1985 DIVISION SEMIFINALS

| GAME | DATE | SCORE | RESULT |
|------|-----------|-------|--------|
| 4/10 | DETROIT | 9-5 | W |
| 4/11 | DETROIT | 6-1 | W |
| 4/13 | @ Detroit | 8-2 | W |

Chicago won best-of-5 series 3-0

1985 DIVISION FINALS

| GAME | DATE | SCORE | RESULT |
|------|-------------|-------|--------|
| 4/18 | MINNESOTA | 5-8 | L |
| 4/21 | MINNESOTA | 6-2 | W |
| 4/23 | @ Minnesota | 5-3 | W |
| 4/25 | @ Minnesota | 7-6* | W |
| 4/28 | MINNESOTA | 4-5* | L |
| 4/30 | @ Minnesota | 6-5* | W |

Chicago won best-of-7 series 4-2

1985 CONFERENCE FINALS

| GAME | DATE | SCORE | RESULT |
|------|------------|-------|--------|
| 5/4 | @ Edmonton | 2-11 | L |
| 5/7 | @ Edmonton | 3-7 | L |
| 5/9 | EDMONTON | 5-2 | W |
| 5/12 | EDMONTON | 8-6 | W |
| 5/14 | @ Edmonton | 5-10 | L |
| 5/16 | EDMONTON | 2-8 | L |

Edmonton won best-of-7 series 4-2

1986 DIVISION SEMIFINALS

| GAME | DATE | SCORE | RESULT |
|------|-----------|-------|--------|
| 4/9 | TORONTO | 3-5 | L |
| 4/10 | TORONTO | 4-6 | L |
| 4/12 | @ Toronto | 2-7 | L |

Toronto won best-of-5 series 3-0

1987 DIVISION SEMIFINALS

| GAME | DATE | SCORE | RESULT |
|------|-----------|-------|--------|
| 4/8 | @ Detroit | 1-3 | L |
| 4/9 | @ Detroit | 1-5 | L |
| 4/11 | DETROIT | 3-4* | L |
| 4/12 | DETROIT | 1-3 | L |

Detroit won best-of-7 series 4-0

1988 DIVISION SEMIFINALS

| GAME | DATE | SCORE | RESULT |
|------|-------------|-------|--------|
| 4/6 | @ St. Louis | 1-4 | L |
| 4/7 | @ St. Louis | 2-3 | L |
| 4/9 | ST. LOUIS | 6-3 | W |
| 4/10 | ST. LOUIS | 5-6 | L |
| 4/12 | @ St. Louis | 3-5 | L |

St. Louis won best-of-7 series 4-1

1989 DIVISION SEMIFINALS

| GAME | DATE | SCORE | RESULT |
|------|-----------|-------|--------|
| 4/5 | @ Detroit | 2-3 | L |
| 4/6 | @ Detroit | 5-4* | W |
| 4/8 | DETROIT | 4-2 | W |
| 4/9 | DETROIT | 3-2 | W |
| 4/11 | @ Detroit | 4-6 | L |
| 4/13 | DETROIT | 7-1 | W |

Chicago won best-of-7 series 4-2

1989 DIVISION FINALS

| GAME | DATE | SCORE | RESULT |
|------|-------------|-------|--------|
| 4/18 | @ St. Louis | 3-1 | W |
| 4/20 | @ St. Louis | 4-5* | L |
| 4/22 | ST. LOUIS | 5-2 | W |
| 4/24 | ST. LOUIS | 3-2 | W |
| 4/26 | @ St. Louis | 4-2 | W |

Chicago won best-of-7 series 4-1



YEAR-BY-YEAR RESULTS

1989 CONFERENCE FINALS

| GAME | DATE | SCORE | RESULT |
|------|-----------|-------|--------|
| 5/2 | @ Calgary | 0-3 | L |
| 5/4 | @ Calgary | 4-2 | W |
| 5/6 | CALGARY | 2-5 | L |
| 5/8 | CALGARY | 1-2* | L |
| 5/10 | @ Calgary | 1-3 | L |

Calgary won best-of-7 series 4-1

1990 DIVISION SEMIFINALS

| GAME | DATE | SCORE | RESULT |
|------|-------------|-------|--------|
| 4/4 | MINNESOTA | 1-2 | L |
| 4/6 | MINNESOTA | 5-3 | W |
| 4/8 | @ Minnesota | 2-1 | W |
| 4/10 | @ Minnesota | 0-4 | L |
| 4/12 | MINNESOTA | 5-1 | W |
| 4/14 | @ Minnesota | 3-5 | L |
| 4/16 | MINNESOTA | 5-2 | W |

Chicago won best-of-7 series 4-3

1990 DIVISION FINALS

| GAME | DATE | SCORE | RESULT |
|------|-------------|-------|--------|
| 4/18 | ST. LOUIS | 3-4 | L |
| 4/20 | ST. LOUIS | 5-3 | W |
| 4/22 | @ St. Louis | 4-5 | L |
| 4/24 | @ St. Louis | 3-2 | W |
| 4/26 | ST. LOUIS | 3-2 | W |
| 4/28 | @ St. Louis | 2-4 | L |
| 4/30 | ST. LOUIS | 8-2 | W |

Chicago won best-of-7 series 4-3

1990 CONFERENCE FINALS

| GAME | DATE | SCORE | RESULT |
|------|------------|-------|--------|
| 5/2 | @ Edmonton | 2-5 | L |
| 5/4 | @ Edmonton | 4-3 | W |
| 5/6 | EDMONTON | 5-1 | W |
| 5/8 | EDMONTON | 2-4 | L |
| 5/10 | @ Edmonton | 3-4 | L |
| 5/12 | EDMONTON | 4-8 | L |

Edmonton won best-of-7 series 4-2

1991 DIVISION SEMIFINALS

| GAME | DATE | SCORE | RESULT |
|------|-------------|-------|--------|
| 4/4 | MINNESOTA | 3-4* | L |
| 4/6 | MINNESOTA | 5-2 | W |
| 4/8 | @ Minnesota | 6-5 | W |
| 4/10 | @ Minnesota | 1-3 | L |
| 4/12 | MINNESOTA | 0-6 | L |
| 4/14 | @ Minnesota | 1-3 | L |

Minnesota won best-of-7 series 4-2

1992 DIVISION SEMIFINALS

| GAME | DATE | SCORE | RESULT |
|------|-------------|-------|--------|
| 4/18 | ST. LOUIS | 3-1 | W |
| 4/20 | ST. LOUIS | 3-5 | L |
| 4/22 | @ St. Louis | 4-5* | L |
| 4/24 | @ St. Louis | 5-3 | W |
| 4/26 | ST. LOUIS | 6-4 | W |
| 4/28 | @ St. Louis | 2-1 | W |

Chicago won best-of-7 series 4-2

1992 DIVISION FINALS

| GAME | DATE | SCORE | RESULT |
|------|-----------|-------|--------|
| 5/2 | @ Detroit | 2-1 | W |
| 5/4 | @ Detroit | 3-1 | W |
| 5/6 | DETROIT | 5-4 | W |
| 5/8 | DETROIT | 1-0 | W |

Chicago won best-of-7 series 4-0

1992 CONFERENCE FINALS

| GAME | DATE | SCORE | RESULT |
|------|------------|-------|--------|
| 5/16 | EDMONTON | 8-2 | W |
| 5/18 | EDMONTON | 4-2 | W |
| 5/20 | @ Edmonton | 4-3* | W |
| 5/22 | @ Edmonton | 5-1 | W |

Chicago won best-of-7 series 4-0

1992 STANLEY CUP FINAL

| GAME | DATE | SCORE | RESULT |
|------|--------------|-------|--------|
| 5/26 | @ Pittsburgh | 4-5 | L |
| 5/28 | @ Pittsburgh | 1-3 | L |
| 5/30 | PITTSBURGH | 0-1 | L |
| 6/1 | PITTSBURGH | 5-6 | L |

Pittsburgh won best-of-7 series 4-0

1993 DIVISION SEMIFINALS

| GAME | DATE | SCORE | RESULT |
|------|-------------|-------|--------|
| 4/18 | ST. LOUIS | 3-4 | L |
| 4/21 | ST. LOUIS | 0-2 | L |
| 4/23 | @ St. Louis | 0-3 | L |
| 4/25 | @ St. Louis | 3-4* | L |

St. Louis won best-of-7 series 4-0

1994 CONFERENCE QUARTERFINALS

| GAME | DATE | SCORE | RESULT |
|------|-----------|-------|--------|
| 4/18 | @ Toronto | 1-5 | L |
| 4/20 | @ Toronto | 0-1* | L |
| 4/23 | TORONTO | 5-4 | W |
| 4/24 | TORONTO | 4-3* | W |
| 4/26 | @ Toronto | 0-1 | L |
| 4/28 | TORONTO | 0-1 | L |

Toronto won best-of-7 series 4-2

1995 CONFERENCE QUARTERFINALS

| GAME | DATE | SCORE | RESULT |
|------|-----------|-------|--------|
| 5/7 | TORONTO | 3-5 | L |
| 5/9 | TORONTO | 0-3 | L |
| 5/11 | @ Toronto | 3-2 | W |
| 5/13 | @ Toronto | 3-1 | W |
| 5/15 | TORONTO | 4-2 | W |
| 5/17 | @ Toronto | 4-5* | L |
| 5/19 | TORONTO | 5-2 | W |

Chicago won best-of-7 series 4-3

1995 CONFERENCE SEMIFINALS

| GAME | DATE | SCORE | RESULT |
|------|-------------|-------|--------|
| 5/21 | VANCOUVER | 2-1* | W |
| 5/23 | VANCOUVER | 2-0 | W |
| 5/25 | @ Vancouver | 3-2* | W |
| 5/27 | @ Vancouver | 4-3* | W |

Chicago won best-of-7 series 4-0

1995 CONFERENCE FINALS

| GAME | DATE | SCORE | RESULT |
|------|-----------|-------|--------|
| 6/1 | @ Detroit | 1-2* | L |
| 6/4 | @ Detroit | 2-3 | L |
| 6/6 | DETROIT | 3-4* | L |
| 6/8 | DETROIT | 5-2 | W |
| 6/11 | @ Detroit | 1-2* | L |

Detroit won best-of-7 series 4-1

1996 CONFERENCE QUARTERFINALS

| GAME | DATE | SCORE | RESULT |
|------|-----------|-------|--------|
| 4/17 | CALGARY | 4-1 | W |
| 4/19 | CALGARY | 3-0 | W |
| 4/21 | @ Calgary | 7-5 | W |
| 4/23 | @ Calgary | 2-1* | W |

Chicago won best-of-7 series 4-0

1996 CONFERENCE SEMIFINALS

| GAME | DATE | SCORE | RESULT |
|------|------------|-------|--------|
| 5/2 | @ Colorado | 3-2* | W |
| 5/4 | @ Colorado | 1-5 | L |
| 5/6 | COLORADO | 4-3* | W |
| 5/8 | COLORADO | 2-3* | L |
| 5/11 | @ Colorado | 1-4 | L |
| 5/13 | COLORADO | 3-4* | L |

Colorado won best-of-7 series 4-2

1997 CONFERENCE QUARTERFINALS

| GAME | DATE | SCORE | RESULT |
|------|------------|-------|--------|
| 4/16 | @ Colorado | 0-6 | L |
| 4/18 | @ Colorado | 1-3 | L |
| 4/20 | COLORADO | 4-3* | W |
| 4/22 | COLORADO | 6-3 | W |
| 4/24 | @ Colorado | 0-7 | L |
| 4/26 | COLORADO | 3-6 | L |

Colorado won best-of-7 series 4-2

2002 CONFERENCE QUARTERFINALS

| GAME | DATE | SCORE | RESULT |
|------|-------------|-------|--------|
| 4/18 | @ St. Louis | 2-1 | W |
| 4/20 | @ St. Louis | 0-2 | L |
| 4/21 | ST. LOUIS | 0-4 | L |
| 4/23 | ST. LOUIS | 0-1 | L |
| 4/25 | @ St. Louis | 3-5 | L |

St. Louis won best-of-7 series 4-1

2009 CONFERENCE QUARTERFINALS

| GAME | DATE | SCORE | RESULT |
|------|-----------|-------|--------|
| 4/16 | CALGARY | 3-2* | W |
| 4/18 | CALGARY | 3-2 | W |
| 4/20 | @ Calgary | 2-4 | L |
| 4/22 | @ Calgary | 4-6 | L |
| 4/25 | CALGARY | 5-1 | W |
| 4/27 | @ Calgary | 4-1 | W |

Chicago won best-of-7 series 4-2

2009 CONFERENCE SEMIFINALS

| GAME | DATE | SCORE | RESULT |
|------|-------------|-------|--------|
| 4/30 | @ Vancouver | 3-5 | L |
| 5/2 | @ Vancouver | 6-3 | W |
| 5/5 | VANCOUVER | 1-3 | L |
| 5/7 | VANCOUVER | 2-1* | W |
| 5/9 | @ Vancouver | 4-2 | W |
| 5/11 | VANCOUVER | 7-5 | W |

Chicago won best-of-7 series 4-2

2009 CONFERENCE FINALS

| GAME | DATE | SCORE | RESULT |
|------|-----------|-------|--------|
| 5/17 | @ Detroit | 2-5 | L |
| 5/19 | @ Detroit | 2-3* | L |
| 5/22 | DETROIT | 4-3* | W |
| 5/24 | DETROIT | 1-6 | L |
| 5/27 | @ Detroit | 1-2* | L |

Detroit won best-of-7 series 4-1

* Indicates overtime game.
Blackhawks series victory in red.

PLAYOFFS

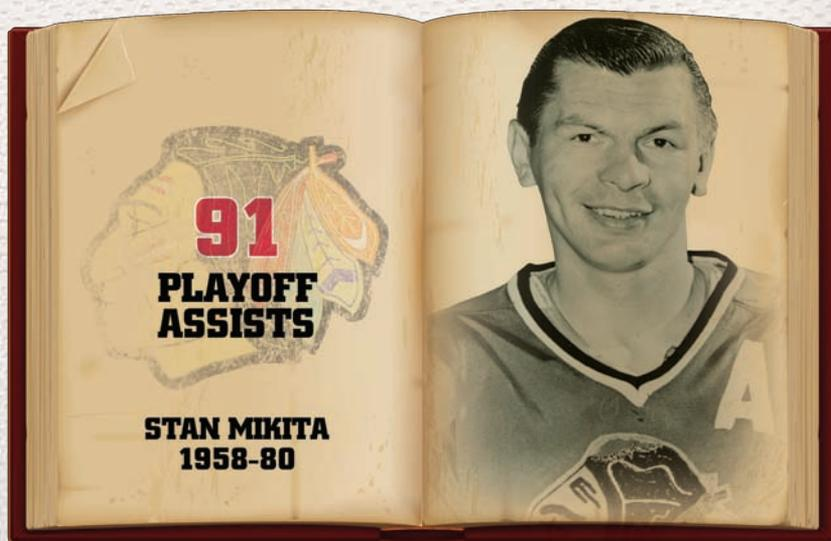
CAREER PLAYOFF LEADERS

GAMES PLAYED

| RK. | NAME | PLAYOFF GAMES PLAYED |
|-----|-----------------|----------------------|
| 1. | STAN MIKITA | 155 |
| 2. | DENIS SAVARD | 131 |
| 3. | BOBBY HULL | 116 |
| 4. | ERIC NESTERENKO | 115 |
| 5. | CHICO MAKI | 113 |
| 6. | BOB MURRAY | 112 |
| 7. | STEVE LARMER | 107 |
| 8. | KEITH BROWN | 103 |
| 9. | TONY ESPOSITO | 99 |
| | DOUG JARRETT | 99 |
| 11. | DENNIS HULL | 97 |
| 12. | DOUG WILSON | 95 |
| 13. | TROY MURRAY | 86 |
| 14. | CLIFF KOROLL | 85 |
| 15. | JEREMY ROENICK | 82 |
| | PIERRE PILOTE | 82 |
| 17. | PIT MARTIN | 80 |
| | KEN WHARRAM | 80 |
| 19. | DIRK GRAHAM | 75 |
| 20. | BILL WHITE | 73 |
| 21. | GLENN HALL | 69 |
| | JIM PAPPIN | 69 |
| 23. | ED BELFOUR | 68 |
| | KEITH MAGNUSON | 68 |
| | AL SECORD | 68 |

ASSISTS

| RK. | NAME | PLAYOFF ASSISTS |
|-----|-----------------|-----------------|
| 1. | STAN MIKITA | 91 |
| 2. | DENIS SAVARD | 84 |
| 3. | BOBBY HULL | 67 |
| 4. | STEVE LARMER | 66 |
| 5. | DOUG WILSON | 61 |
| 6. | PIERRE PILOTE | 52 |
| 7. | JEREMY ROENICK | 42 |
| 8. | PAT STAPLETON | 39 |
| 9. | BOB MURRAY | 37 |
| 10. | CHRIS CHELIOS | 36 |
| | CHICO MAKI | 36 |
| 12. | DENNIS HULL | 33 |
| | TOM LYSIAK | 33 |
| 14. | KEITH BROWN | 32 |
| 15. | CLIFF KOROLL | 28 |
| 16. | AL SECORD | 27 |
| | KEN WHARRAM | 27 |
| 18. | JIM PAPPIN | 26 |
| | BILL WHITE | 26 |
| 20. | PIT MARTIN | 25 |
| | TROY MURRAY | 25 |
| 22. | DIRK GRAHAM | 22 |
| 23. | BILL HAY | 21 |
| 24. | DARRYL SUTTER | 19 |
| 25. | BERNIE NICHOLLS | 18 |



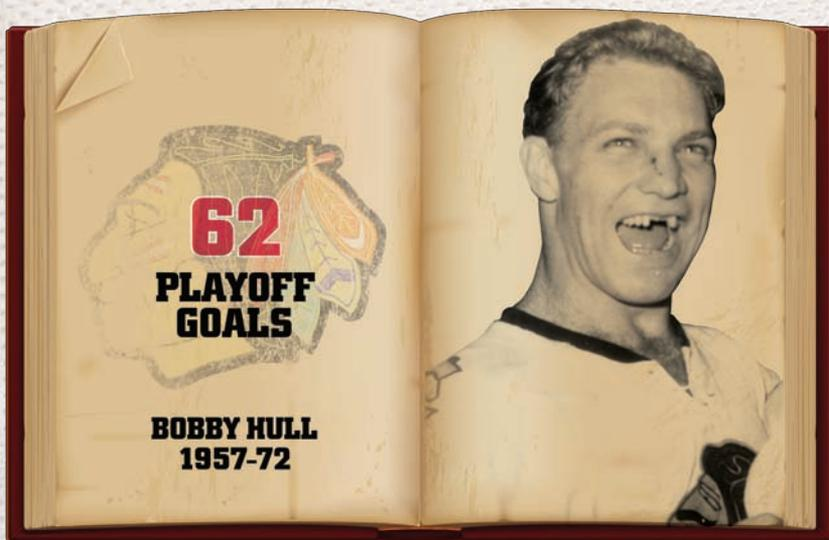
CAREER PLAYOFF LEADERS

GOALS

| RK. | NAME | PLAYOFF GOALS |
|-----|-------------------|---------------|
| 1. | BOBBY HULL | 62 |
| 2. | DENIS SAVARD | 61 |
| 3. | STAN MIKITA | 59 |
| 4. | STEVE LARMER | 45 |
| 5. | JEREMY ROENICK | 35 |
| 6. | DENNIS HULL | 33 |
| 7. | PIT MARTIN | 26 |
| | JIM PAPPIN | 26 |
| 9. | DARRYL SUTTER | 24 |
| 10. | TOM LYSIAK | 23 |
| 11. | AL SECORD | 20 |
| 12. | BOB MURRAY | 19 |
| | DOUG WILSON | 19 |
| | CLIFF KOROLL | 19 |
| 15. | CHICO MAKI | 17 |
| | WAYNE PRESLEY | 17 |
| 17. | JOE MURPHY | 16 |
| | KEN WHARRAM | 16 |
| 19. | TROY MURRAY | 15 |
| | BILL HAY | 15 |
| 21. | DIRK GRAHAM | 14 |
| 22. | TONY AMONTE | 13 |
| | JOHNNY GOTTSSELIG | 13 |
| | ERIC NESTERENKO | 13 |
| | STEVE THOMAS | 13 |

POINTS

| RK. | NAME | PLAYOFF POINTS |
|-----|-----------------|----------------|
| 1. | STAN MIKITA | 150 |
| 2. | DENIS SAVARD | 145 |
| 3. | BOBBY HULL | 129 |
| 4. | STEVE LARMER | 111 |
| 5. | DOUG WILSON | 80 |
| 6. | JEREMY ROENICK | 77 |
| 7. | DENNIS HULL | 67 |
| 8. | PIERRE PILOTE | 60 |
| 9. | TOM LYSIAK | 56 |
| | BOB MURRAY | 56 |
| | CHICO MAKI | 53 |
| 12. | JIM PAPPIN | 52 |
| 13. | PIT MARTIN | 51 |
| 14. | PAT STAPLETON | 49 |
| 15. | CHRIS CHELIOS | 48 |
| 16. | AL SECORD | 47 |
| | CLIFF KOROLL | 47 |
| 18. | DARRYL SUTTER | 43 |
| | KEN WHARRAM | 43 |
| 20. | TROY MURRAY | 40 |
| 21. | BILL HAY | 36 |
| | DIRK GRAHAM | 36 |
| | KEITH BROWN | 36 |
| 24. | ERIC NESTERENKO | 30 |
| | BILL WHITE | 30 |



GATE 3½

HAT TRICKS

BLACKHAWKS HAT TRICKS

| NO. | NAME | DATE | TEAM |
|-----|------------------|----------|---------|
| 1 | Doug Bentley | 03-28-44 | vs. DET |
| 2 | Doug Bentley | 03-30-44 | @ DET |
| 3 | Bobby Hull | 04-07-63 | @ DET |
| 4 | Jim Pappin | 04-11-71 | @ PHIL |
| 5 | Bobby Hull | 04-09-72 | @ PIT |
| 6 | Pit Martin | 04-04-73 | vs. STL |
| 7 | Dick Redmond | 04-04-73 | vs. STL |
| 8 | Pit Martin | 05-10-73 | vs. MTL |
| 9 | Denis Savard | 04-19-82 | vs. STL |
| 10 | Denis Savard (4) | 04-10-86 | vs. TOR |
| 11 | Denis Savard | 04-09-88 | @ STL |
| 12 | Wayne Presley | 04-13-89 | vs. DET |
| 13 | Dirk Graham | 06-01-92 | vs. PIT |
| 14 | Brian Noonan | 04-18-93 | vs. STL |
| 15 | Tony Amonte (4) | 04-23-94 | vs. TOR |
| 16 | Gary Suter | 04-24-94 | vs. TOR |
| 17 | Patrick Kane | 05-11-09 | vs. VAN |

Red type indicates hat trick scored in Stanley Cup Finals.

PLAYOFF HAT TRICK LEADERS

| NAME | 3GG | 4GG | TOT |
|---------------|-----------|----------|-----------|
| Denis Savard | 2 | 1 | 3 |
| Doug Bentley | 2 | 0 | 2 |
| Bobby Hull | 2 | 0 | 2 |
| Pit Martin | 2 | 0 | 2 |
| Tony Amonte | 0 | 1 | 1 |
| Jim Pappin | 1 | 0 | 1 |
| Dick Redmond | 1 | 0 | 1 |
| Wayne Presley | 1 | 0 | 1 |
| Dirk Graham | 1 | 0 | 1 |
| Brian Noonan | 1 | 0 | 1 |
| Gary Suter | 1 | 0 | 1 |
| Patrick Kane | 1 | 0 | 1 |
| TOTALS | 15 | 2 | 17 |

A NIGHT TO REMEMBER



Blackhawks right wing Patrick Kane picked a perfect time to record his first career hat trick, as his effort pushed the Blackhawks into the Western Conference Final with a series-clinching 7-5 win over Vancouver May 11, 2009 at the United Center.

"It's about time I got the first hat trick. I've been waiting two years. I guess it can't come in a better game than this," the 20-year-old Kane said.

In the thunderous United Center, the Blackhawks rallied from a one-goal deficit twice in the third period and put up four scores against Vancouver goalie Roberto Luongo to win the series 4-2.

OVERTIME GOALS

OVERTIME GOALS: FOR

| DATE | VS. | SCORER | TIME | SCORE |
|---------|-------|--------------------|-------|-------|
| 3/26/31 | TOR | Stewart Adams | 19:20 | 2-1* |
| 4/05/31 | MTL | John Gottselig | 24:50 | 2-1 |
| 4/09/31 | @ Mtl | Cy Wentworth | 53:50 | 3-2 |
| 3/25/34 | MTL | Harold March | 11:05 | 1-1* |
| 4/03/34 | @ Det | Paul Thompson | 21:10 | 2-1* |
| 4/10/34 | DET | Harold March | 30:05 | 1-0* |
| 3/26/38 | @ Mtl | Paul Thompson | 11:49 | 3-2* |
| 3/31/38 | NYA | Cully Dahlstrom | 33:01 | 1-0* |
| 3/29/53 | MTL | Al Dewsbury | 5:18 | 2-1 |
| 3/26/61 | MTL | Murray Balfour | 52:12 | 2-1* |
| 4/02/64 | @ Det | Murray Balfour | 3:21 | 3-2 |
| 4/27/71 | NYR | Bobby Hull | 6:35 | 3-2* |
| 5/04/71 | MTL | Jim Pappin | 21:11 | 2-1 |
| 4/09/72 | @ Pit | Pit Martin | 0:12 | 6-5* |
| 4/23/74 | BOS | Jim Pappin | 3:48 | 4-3 |
| 4/10/75 | BOS | Ivan Boldirev | 7:33 | 4-3* |
| 4/17/75 | BUF | Stan Mikita | 2:31 | 5-4 |
| 4/08/80 | STL | Doug Lecuyer | 12:34 | 3-2* |
| 4/07/82 | @ Mi | Greg Fox | 3:34 | 3-2* |
| 4/18/83 | @ Min | Rich Preston | 10:34 | 4-3* |
| 4/25/85 | @ Min | Darryl Sutter | 21:57 | 7-6* |
| 4/30/85 | @ Min | Darryl Sutter | 15:41 | 6-5* |
| 4/06/89 | @ Det | Duane Sutter | 14:36 | 5-4* |
| 5/20/92 | @ Edm | Jeremy Roenick | 2:45 | 4-3* |
| 4/24/94 | TOR | Jeremy Roenick | 1:23 | 4-3 |
| 5/21/95 | VAN | Joe Murphy | 9:04 | 2-1* |
| 5/25/95 | @ Van | Chris Chelios | 6:22 | 3-2* |
| 5/27/95 | @ Van | Chris Chelios | 5:35 | 4-3* |
| 4/23/96 | @ Cgy | Joe Murphy | 50:02 | 2-1* |
| 5/02/96 | @ Col | Jeremy Roenick | 6:29 | 3-2 |
| 5/06/96 | COL | Sergei Krivokrasov | 0:46 | 4-3 |
| 4/20/97 | COL | Sergei Krivokrasov | 31:03 | 4-3 |
| 4/16/09 | CGY | Martin Havlat | 0:12 | 3-2* |
| 5/07/09 | VAN | Andrew Ladd | 2:52 | 2-1* |
| 5/22/09 | DET | Patrick Sharp | 1:52 | 4-3 |

OVERTIME GOALS: AGAINST

| DATE | VS. | SCORER | TIME | SCORE |
|---------|--------|--------------------|-------|-------|
| 3/26/30 | @ Mtl | Howie Morenz | 51:43 | 2-2 |
| 3/26/35 | MTL MA | Baldy Northcott | 4:02 | 0-1 |
| 3/19/40 | @ Tor | Syl Apps | 6:35 | 2-3 |
| 3/22/41 | @ Mtl | Charlie Sands | 34:04 | 3-4* |
| 3/30/41 | DET | Gus Giesebrecht | 9:15 | 1-2 |
| 3/22/44 | BOS | Des Smith | 6:51 | 1-2 |
| 4/13/44 | @ Mtl | Toe Blake | 9:12 | 4-5 |
| 3/26/60 | @ Mtl | Doug Harvey | 8:38 | 3-4 |
| 4/28/68 | @ Mtl | Jacques Lemaire | 2:14 | 3-4 |
| 4/18/71 | NYR | Pete Stelmowski | 1:37 | 1-2* |
| 4/29/71 | @ NYR | Pete Stelmowski | 41:29 | 2-3* |
| 4/19/78 | @ Bos | Terry O'Reilly | 1:50 | 3-4 |
| 4/21/78 | BOS | Peter McNab | 10:17 | 3-4 |
| 4/18/79 | @ NYI | Mike Bossy | 2:31 | 0-1 |
| 4/11/81 | CGY | Willi Plett | 35:17 | 4-5 |
| 4/21/82 | @ Stl | Bernie Federko | 3:28 | 2-3* |
| 4/27/82 | VAN | Jim Nill | 28:58 | 1-2 |
| 4/28/85 | MIN | Dennis Maruk | 1:14 | 4-5* |
| 4/11/87 | DET | Shawn Burr | 4:51 | 3-4 |
| 4/20/89 | @ Stl | Tony Hrkac | 33:49 | 4-5* |
| 5/08/89 | CGY | Al MacInnis | 15:05 | 1-2 |
| 4/04/91 | MIN | Brian Propp | 4:14 | 3-4 |
| 4/22/92 | @ Stl | Brett Hull | 23:33 | 4-5* |
| 4/25/93 | @ Stl | Craig Janney | 10:43 | 3-4 |
| 4/20/94 | @ Tor | Todd Gill | 2:15 | 0-1 |
| 5/17/95 | @ Tor | Randy Wood | 10:00 | 4-5* |
| 6/01/95 | @ Det | Nicklas Lidstrom | 1:01 | 1-2 |
| 6/06/95 | DET | Vlad. Konstantinov | 29:25 | 3-4 |
| 6/11/95 | @ Det | Vyacheslav Kozlov | 22:25 | 1-2 |
| 5/08/96 | COL | Joe Sakic | 44:33 | 2-3 |
| 5/13/96 | COL | Sandis Ozolinsh | 25:18 | 3-4 |
| 5/19/09 | @ Det | Mikael Samuelsson | 5:14 | 2-3 |
| 5/27/09 | @ Det | Darren Helm | 3:58 | 1-2 |

* Indicates Blackhawks won playoff series.

PLAYOFFS

CARDIAC KIDS

As if the thrill of a Stanley Cup Playoff run wasn't exciting enough, the Blackhawks added plenty of overtime drama on their way to the 2009 Western Conference Final. Chicago emerged victorious in three of the five overtime contests, including a 4-3 win against the Detroit Red Wings in Game 3 of the conference final.

2009 OVERTIME RESULTS

| | |
|------|--------------------------------|
| 4/16 | (at) Blackhawks 3, Calgary 2 |
| 5/7 | (at) Blackhawks 2, Vancouver 1 |
| 5/19 | (at) Detroit 3, Blackhawks 2 |
| 5/22 | (at) Blackhawks 4, Detroit 3 |
| 5/27 | (at) Detroit 2, Blackhawks 1 |



GOALTENDERS YEAR-BY-YEAR

| YEAR | PLAYER | GP | W | L | T | MINS | GA | SO | AVG. |
|------|--------------------|----|----|---|---|------|----|----|-------|
| 1927 | Hugh Lehman | 2 | 0 | 1 | 1 | 120 | 10 | 0 | 5.00 |
| 1930 | Charles Gardiner | 2 | 0 | 1 | 1 | 172 | 3 | 0 | 1.05 |
| 1931 | Charles Gardiner | 9 | 5 | 3 | 1 | 638 | 14 | 2 | 1.32 |
| 1932 | Charles Gardiner | 2 | 1 | 1 | 0 | 120 | 6 | 1 | 3.00 |
| 1934 | Charles Gardiner | 8 | 6 | 1 | 1 | 542 | 12 | 2 | 1.33 |
| 1935 | Lorne Chabot | 2 | 0 | 1 | 1 | 124 | 1 | 1 | 0.48 |
| 1936 | Mike Karakas | 2 | 1 | 1 | - | 120 | 7 | 0 | 3.50 |
| 1938 | Mike Karakas | 8 | 6 | 2 | - | 525 | 15 | 2 | 1.71 |
| | Alfred Moore | 1 | 1 | 0 | - | 60 | 1 | 0 | 1.00 |
| | Paul Goodman | 1 | 0 | 1 | - | 60 | 5 | 0 | 5.00 |
| 1940 | Paul Goodman | 2 | 0 | 2 | - | 127 | 5 | 0 | 2.36 |
| 1941 | Sam LoPresti | 5 | 2 | 3 | - | 343 | 12 | 0 | 2.10 |
| 1942 | Sam LoPresti | 3 | 1 | 2 | - | 187 | 5 | 1 | 1.60 |
| 1944 | Mike Karakas | 9 | 4 | 5 | - | 549 | 24 | 1 | 2.62 |
| 1946 | Mike Karakas | 4 | 0 | 4 | - | 240 | 26 | 0 | 6.50 |
| 1953 | Al Rollins | 7 | 3 | 4 | - | 425 | 18 | 0 | 2.54 |
| 1959 | Glenn Hall | 6 | 2 | 4 | - | 360 | 21 | 0 | 3.50 |
| 1960 | Glenn Hall | 4 | 0 | 4 | - | 249 | 14 | 0 | 3.37 |
| 1961 | Glenn Hall | 12 | 8 | 4 | - | 772 | 27 | 2 | 2.10 |
| 1962 | Glenn Hall | 12 | 6 | 6 | - | 720 | 31 | 2 | 2.58 |
| 1963 | Glenn Hall | 6 | 2 | 4 | - | 360 | 25 | 0 | 4.17 |
| 1964 | Glenn Hall | 7 | 3 | 4 | - | 408 | 22 | 0 | 3.24 |
| | Denis DeJordy | 1 | 0 | 0 | - | 20 | 2 | 0 | 6.00 |
| 1965 | Glenn Hall | 13 | 7 | 6 | - | 760 | 28 | 1 | 2.21 |
| | Denis DeJordy | 2 | 0 | 1 | - | 80 | 9 | 0 | 6.75 |
| 1966 | Glenn Hall | 6 | 2 | 4 | - | 347 | 22 | 0 | 3.80 |
| | Dave Dryden | 1 | 0 | 0 | - | 13 | 0 | 0 | 0.00 |
| 1967 | Denis DeJordy | 4 | 1 | 2 | - | 184 | 10 | 0 | 3.26 |
| | Glenn Hall | 3 | 1 | 2 | - | 176 | 8 | 0 | 2.73 |
| 1968 | Denis DeJordy | 11 | 5 | 6 | - | 662 | 34 | 0 | 3.08 |
| 1970 | Tony Esposito | 8 | 4 | 4 | - | 480 | 27 | 0 | 3.38 |
| 1971 | Tony Esposito | 18 | 11 | 7 | - | 1151 | 42 | 2 | 2.19 |
| 1972 | Tony Esposito | 5 | 2 | 3 | - | 300 | 16 | 0 | 3.20 |
| | Gary Smith | 2 | 1 | 1 | - | 120 | 3 | 1 | 1.50 |
| | Gerry Desjardins | 1 | 1 | 0 | - | 60 | 5 | 0 | 5.00 |
| 1973 | Tony Esposito | 15 | 10 | 5 | - | 895 | 46 | 1 | 3.08 |
| | Gary Smith | 2 | 0 | 1 | - | 65 | 5 | 0 | 4.62 |
| 1974 | Tony Esposito | 10 | 6 | 4 | - | 584 | 28 | 2 | 2.88 |
| | Mike Veisor | 2 | 0 | 1 | - | 80 | 5 | 0 | 3.75 |
| 1975 | Tony Esposito | 8 | 3 | 5 | - | 472 | 34 | 0 | 4.32 |
| | Michel Dumas | 1 | 0 | 0 | - | 19 | 1 | 0 | 3.16 |
| 1976 | Tony Esposito | 4 | 0 | 4 | - | 240 | 13 | 0 | 3.25 |
| 1977 | Tony Esposito | 2 | 0 | 2 | - | 120 | 6 | 0 | 3.00 |
| 1978 | Tony Esposito | 4 | 0 | 4 | - | 252 | 19 | 0 | 4.52 |
| 1979 | Tony Esposito | 4 | 0 | 4 | - | 243 | 14 | 0 | 3.46 |
| 1980 | Tony Esposito | 6 | 3 | 3 | - | 373 | 14 | 0 | 2.25 |
| | Mike Veisor | 1 | 0 | 1 | - | 60 | 6 | 0 | 6.00 |
| 1981 | Tony Esposito | 3 | 0 | 3 | - | 215 | 15 | 0 | 4.19 |
| 1982 | Tony Esposito | 7 | 3 | 3 | - | 381 | 16 | 1 | 2.52 |
| | Murray Bannerman | 10 | 5 | 4 | - | 555 | 35 | 0 | 3.78 |
| 1983 | Tony Esposito | 5 | 3 | 2 | - | 311 | 18 | 0 | 3.47 |
| | Murray Bannerman | 8 | 4 | 4 | - | 480 | 32 | 0 | 4.00 |
| 1984 | Murray Bannerman | 5 | 2 | 3 | - | 300 | 17 | 0 | 3.40 |
| 1985 | Murray Bannerman | 15 | 9 | 6 | - | 906 | 72 | 0 | 4.77 |
| | Warren Skorodenski | 2 | 0 | 0 | - | 33 | 6 | 0 | 10.91 |
| 1986 | Murray Bannerman | 2 | 0 | 1 | - | 81 | 9 | 0 | 6.67 |
| | Bob Sauve | 2 | 0 | 2 | - | 99 | 8 | 0 | 4.85 |
| 1987 | Bob Sauve | 4 | 0 | 4 | - | 245 | 15 | 0 | 3.67 |
| 1988 | Darren Pang | 4 | 1 | 3 | - | 240 | 18 | 0 | 4.50 |
| | Bob Mason | 1 | 0 | 1 | - | 60 | 3 | 0 | 3.00 |

PLAYOFFS

GOALTENDERS YEAR-BY-YEAR

| YEAR | PLAYER | GP | W | L | T | MINS | GA | SO | AVG. |
|------|--------------------|----|----|---|---|------|----|----|------|
| 1989 | Alain Chevrier | 16 | 9 | 7 | - | 1013 | 44 | 0 | 2.61 |
| | Darren Pang | 2 | 0 | 0 | - | 10 | 0 | 0 | 0.00 |
| 1990 | Ed Belfour | 9 | 4 | 2 | - | 409 | 17 | 0 | 2.49 |
| | Jacques Cloutier | 4 | 0 | 2 | - | 175 | 8 | 0 | 2.74 |
| | Greg Millen | 14 | 6 | 6 | - | 613 | 40 | 0 | 3.92 |
| 1991 | Ed Belfour | 6 | 2 | 4 | - | 295 | 20 | 0 | 4.07 |
| | Dominic Hasek | 3 | 0 | 0 | - | 69 | 3 | 0 | 2.61 |
| 1992 | Ed Belfour | 18 | 12 | 4 | - | 949 | 39 | 1 | 2.47 |
| | Dominic Hasek | 3 | 0 | 2 | - | 158 | 8 | 0 | 3.04 |
| 1993 | Ed Belfour | 4 | 0 | 4 | - | 249 | 13 | 0 | 3.13 |
| 1994 | Ed Belfour | 6 | 2 | 4 | - | 360 | 15 | 0 | 2.50 |
| 1995 | Ed Belfour | 16 | 9 | 7 | - | 1014 | 37 | 1 | 2.19 |
| | Jeff Hackett | 2 | 0 | 0 | - | 26 | 1 | 0 | 2.31 |
| 1996 | Ed Belfour | 9 | 6 | 3 | - | 666 | 23 | 1 | 2.07 |
| | Jeff Hackett | 1 | 0 | 1 | - | 60 | 5 | 0 | 5.00 |
| 1997 | Jeff Hackett | 6 | 2 | 4 | - | 345 | 25 | 0 | 4.35 |
| | Chris Terreri | 2 | 0 | 0 | - | 44 | 3 | 0 | 4.09 |
| 2002 | Steve Passmore | 3 | 0 | 2 | - | 138 | 7 | 0 | 2.61 |
| | Jocelyn Thibault | 3 | 1 | 2 | - | 159 | 6 | 0 | 2.64 |
| 2009 | Nikolai Khabibulin | 15 | 8 | 6 | - | 881 | 43 | 0 | 2.93 |
| | Cristobal Huet | 3 | 1 | 2 | - | 130 | 7 | 0 | 3.23 |
| | Corey Crawford | 1 | 0 | 0 | - | 16 | 1 | 0 | 3.75 |

ALL-TIME BLACKHAWK GOALIES PLAYOFF STATISTICS

| NAME | GP | MINS | GA | SO | AVG. | W | L | T | A | PIM |
|--------------------|-----|-------|------|----|-------|-----|-----|---|---|-----|
| TONY ESPOSITO | 99 | 6018 | 308 | 6 | 3.07 | 45 | 53 | - | 0 | 0 |
| ED BELFOUR | 68 | 3942 | 164 | 3 | 2.50 | 35 | 29 | - | 0 | 20 |
| GLENN HALL | 69 | 4152 | 198 | 5 | 2.86 | 31 | 38 | - | 0 | 2 |
| MURRAY BANNERMAN | 40 | 2322 | 165 | 0 | 4.26 | 20 | 18 | - | 5 | 19 |
| CHARLES GARDINER | 21 | 1472 | 35 | 5 | 1.43 | 12 | 6 | 3 | 0 | 0 |
| MIKE KARAKAS | 23 | 1434 | 72 | 3 | 3.01 | 11 | 12 | - | 0 | 0 |
| ALAIN CHEVRIER | 16 | 1013 | 44 | 0 | 2.61 | 9 | 7 | - | 1 | 0 |
| NIKOLAI KHABIBULIN | 15 | 881 | 43 | 0 | 2.93 | 8 | 6 | - | 0 | 0 |
| GREG MILLEN | 14 | 613 | 40 | 0 | 3.92 | 6 | 6 | - | 0 | 4 |
| DENIS DEJORDY | 18 | 946 | 55 | 0 | 3.49 | 6 | 9 | - | 0 | 0 |
| AL ROLLINS | 7 | 425 | 18 | 0 | 2.54 | 3 | 4 | - | 0 | 0 |
| SAM LO PRESTI | 8 | 533 | 17 | 1 | 1.91 | 3 | 5 | - | 0 | 0 |
| JEFF HACKETT | 9 | 431 | 31 | 0 | 4.31 | 2 | 4 | - | 0 | 0 |
| ALFIE MOORE | 1 | 60 | 1 | 0 | 1.00 | 1 | 0 | - | 0 | 0 |
| GERRY DESJARDINS | 1 | 60 | 5 | 0 | 5.00 | 1 | 0 | - | 0 | 4 |
| GARY SMITH | 4 | 185 | 8 | 1 | 2.59 | 1 | 2 | - | 0 | 0 |
| CRISTOBAL HUET | 3 | 130 | 7 | 0 | 3.23 | 1 | 2 | - | 0 | 0 |
| JOCELYN THIBAUT | 3 | 159 | 7 | 0 | 2.64 | 1 | 2 | - | 0 | 0 |
| DARREN PANG | 6 | 250 | 18 | 0 | 4.32 | 1 | 3 | - | 0 | 2 |
| DAVE DRYDEN | 1 | 13 | 0 | 0 | 0.00 | 0 | 0 | - | 0 | 0 |
| MICHEL DUMAS | 1 | 19 | 1 | 0 | 3.16 | 0 | 0 | - | 0 | 0 |
| COREY CRAWFORD | 1 | 7 | 1 | 0 | 3.75 | 0 | 0 | - | 0 | 0 |
| CHRIS TERRERI | 2 | 44 | 3 | 0 | 4.09 | 0 | 0 | - | 0 | 2 |
| WARREN SKORODENSKI | 2 | 33 | 6 | 0 | 10.91 | 0 | 0 | - | 0 | 0 |
| LORNE CHABOT | 2 | 124 | 1 | 1 | 0.48 | 0 | 1 | 1 | 0 | 0 |
| BOB MASON | 1 | 60 | 3 | 0 | 3.00 | 0 | 1 | - | 0 | 0 |
| HUGH LEHMAN | 2 | 120 | 10 | 0 | 5.00 | 0 | 1 | 1 | 0 | 0 |
| STEVE PASSMORE | 3 | 138 | 6 | 0 | 2.61 | 0 | 2 | - | 0 | 0 |
| JACQUES CLOUTIER | 4 | 175 | 8 | 0 | 2.74 | 0 | 2 | - | 0 | 0 |
| DOMINIK HASEK | 6 | 226 | 11 | 0 | 2.92 | 0 | 2 | - | 1 | 0 |
| MIKE VEISOR | 3 | 140 | 11 | 0 | 4.71 | 0 | 2 | - | 0 | 0 |
| PAUL GOODMAN | 3 | 187 | 10 | 0 | 3.21 | 0 | 3 | - | 0 | 0 |
| BOB SAUVE | 6 | 344 | 23 | 0 | 4.01 | 0 | 6 | - | 0 | 0 |
| EMPTY NET GOALS | | | 15 | | | | | | | |
| TOTALS | 428 | 26672 | 1347 | 25 | 3.03 | 197 | 226 | 5 | 8 | 59 |

SHUTOUTS & PENALTY SHOTS

SHUTOUTS BY BLACKHAWKS

| NO. | NAME | DATE | TEAM | SCORE |
|-----|------------------|----------|------------|-------|
| 1 | Charles Gardiner | 03-29-31 | @ NYR | 2-0 |
| 2 | Charles Gardiner | 03-31-31 | @ NYR | 1-0 |
| 3 | Charles Gardiner | 03-27-32 | vs. TOR | 1-0 |
| 4 | Charles Gardiner | 03-28-34 | @ Mtl Ma. | 3-0 |
| 5 | Charles Gardiner | 04-10-34 | vs. DET | 1-0* |
| 6 | Lorne Chabot | 03-23-35 | @ Mtl. Ma. | 0-0 |
| 7 | Mike Karakas | 03-24-38 | vs. MTL | 4-0 |
| 8 | Mike Karakas | 03-31-38 | vs. NYA | 1-0* |
| 9 | Sam Lo Presti | 03-24-42 | @ BOS | 4-0 |
| 10 | Mike Karakas | 03-26-44 | vs. DET | 2-0 |
| 11 | Glenn Hall | 04-01-61 | @ MTL | 3-0 |
| 12 | Glenn Hall | 04-04-61 | vs. MTL | 3-0 |
| 13 | Glenn Hall | 04-08-62 | vs. MTL | 2-0 |
| 14 | Glenn Hall | 04-15-62 | vs. TOR | 3-0 |
| 15 | Glenn Hall | 04-13-65 | vs. DET | 4-0 |
| 16 | Tony Esposito | 04-20-71 | vs. NYR | 3-0 |
| 17 | Tony Esposito | 05-13-71 | vs. MTL | 2-0 |
| 18 | Gary Smith | 04-08-72 | @ PIT | 2-0 |
| 19 | Tony Esposito | 04-05-73 | vs. STL | 1-0 |
| 20 | Tony Esposito | 04-13-74 | @ LA | 1-0 |
| 21 | Tony Esposito | 04-16-74 | vs. LA | 1-0 |
| 22 | Tony Esposito | 04-23-82 | vs. STL | 2-0 |
| 23 | Ed Belfour | 05-08-92 | vs. DET | 1-0 |
| 24 | Ed Belfour | 05-23-95 | vs. VAN | 2-0 |
| 25 | Ed Belfour | 04-19-96 | vs. CGY | 3-0 |

* Indicates Overtime game.

Red type indicates shutout occurred in Stanley Cup Finals.

CAREER PLAYOFF SHUTOUT LEADERS

| NAME | SHUTOUTS |
|------------------|----------|
| 1. TONY ESPOSITO | 6 |
| 2. GLENN HALL | 5 |
| CHARLES GARDINER | 5 |
| 4. ED BELFOUR | 3 |
| MIKE KARAKAS | 3 |
| 6. LORNE CHABOT | 1 |
| GARY SMITH | 1 |
| SAM LO PRESTI | 1 |

SHUTOUTS AGAINST BLACKHAWKS

| NO. | NAME | DATE | TEAM | SCORE |
|-----|-------------------|----------|-------------|-------|
| 1 | George Hainsworth | 03-23-30 | vs. MTL | 0-1 |
| 2 | George Hainsworth | 04-14-31 | @ MTL | 0-2 |
| 3 | Alex Connell | 03-23-35 | @ Mtl Ma. | 0-0 |
| 4 | Alex Connell | 03-26-35 | vs. Mtl Ma. | 0-1* |
| 5 | Roy Worters | 03-24-36 | @ NYA | 0-3 |
| 6 | Jacques Plante | 04-04-53 | vs. MTL | 0-3 |
| 7 | Jacques Plante | 03-29-60 | vs. MTL | 0-4 |
| 8 | Jacques Plante | 03-31-60 | vs. MTL | 0-2 |
| 9 | Terry Sawchuk | 03-31-64 | @ DET | 0-3 |
| 10 | Lorne Worsley | 04-20-65 | @ MTL | 0-2 |
| 11 | Charlie Hodge | 04-27-65 | @ MTL | 0-6 |
| 12 | Lorne Worsley | 05-01-65 | @ MTL | 0-4 |
| 13 | Roger Crossier | 04-10-66 | vs. DET | 0-7 |
| 14 | Ken Dryden | 05-06-73 | vs. MTL | 0-4 |
| 15 | Ken Dryden | 04-11-76 | @ MTL | 0-4 |
| 16 | Billy Smith | 04-18-79 | @ NYI | 0-1* |
| 17 | Glenn Resch | 04-20-79 | vs. NYI | 0-4 |
| 18 | Don Edwards | 04-16-80 | @ BUF | 0-5 |
| 19 | Mike Vernon | 05-02-89 | @ CGY | 0-3 |
| 20 | Jon Casey | 04-10-90 | @ MIN | 0-4 |
| 21 | Jon Casey | 04-12-91 | vs. MIN | 0-6 |
| 22 | Tom Barrasso | 05-30-92 | vs. PIT | 0-1 |
| 23 | Curtis Joseph | 04-21-93 | vs. STL | 0-2 |
| 24 | Curtis Joseph | 04-23-93 | @ STL | 0-3 |
| 25 | Felix Potvin | 04-20-94 | @ TOR | 0-1 |
| 26 | Felix Potvin | 04-26-94 | @ TOR | 0-1* |
| 27 | Felix Potvin | 04-28-94 | vs. TOR | 0-1 |
| 28 | Felix Potvin | 05-09-95 | vs. TOR | 0-3 |
| 29 | Patrick Roy | 04-16-97 | @ COL | 0-6 |
| 30 | Patrick Roy | 04-24-97 | @ COL | 0-7 |
| 31 | Brent Johnson | 04-20-02 | @ STL | 0-2 |
| 32 | Brent Johnson | 04-21-02 | vs. STL | 0-4 |
| 33 | Brent Johnson | 04-23-02 | vs. STL | 0-1 |

BLACKHAWK PENALTY SHOTS IN STANLEY CUP PLAYOFFS

PENALTY SHOTS BY BLACKHAWKS

| NAME | DATE | OPP | GOALIE | G/NG |
|----------------|----------|---------|--------------|------|
| Virgil Johnson | 04-13-44 | @ MTL | Bill Durman | NG |
| Mike Walton | 04-20-79 | vs. NYI | Glenn Resch | NG |
| Patrick Poulin | 05-09-95 | vs. TOR | Felix Potvin | NG |

PENALTY SHOTS AGAINST BLACKHAWKS

| NAME | DATE | OPP | GOALIE | G/NG |
|-----------------|----------|---------|---------------|------|
| Frank Mahovlich | 05-16-71 | @ MTL | Tony Esposito | NG |
| Basil McCrae | 04-06-91 | vs. MIN | Ed Belfour | G |

Red type indicates penalty shot occurred in Stanley Cup Finals.

PLAYOFFS SUMMARY & STATS

BLACKHAWKS STANLEY CUP PLAYOFF SERIES SUMMARY

| | | |
|--|----|---|
| STANLEY CUP CHAMPIONSHIPS: | 3 | 1934, vs. Detroit 1938, vs. Toronto 1961, vs. Detroit |
| FINAL SERIES: | 10 | WON 3, LOST 7 |
| SEMIFINALS/CONFERENCE CHAMPIONSHIP: | 29 | WON 10, LOST 19 |
| QUARTERFINALS/DIV. FINALS/CONF. SEMIFINALS: | 32 | WON 18, LOST 14 |
| PRELIMINARY SERIES/DIV. SEMI-FINALS/CONF. QUARTERFINALS: | 22 | WON 11, LOST 11 |
| TWO-GAME SERIES | 12 | WON 4, LOST 8 |
| THREE-GAME SERIES | 9 | WON 6, LOST 3 |
| FOUR-GAME SERIES | 24 | WON 11, LOST 13 |
| FIVE-GAME SERIES | 16 | WON 6, LOST 10 |
| SIX-GAME SERIES | 23 | WON 10, LOST 13 |
| SEVEN-GAME SERIES | 9 | WON 5, LOST 4 |
| YEARS IN THE PLAYOFFS | 54 | |
| CONSECUTIVE FINAL SERIES APPEARANCES | 2 | (1960-61 & 1961-62) |
| MOST CONSECUTIVE PLAYOFF APPEARANCES | 28 | (1969-70 TO 1996-97) |
| MOST CONSECUTIVE WINS IN ONE PLAYOFF YEAR | 11 | (1991-92) |
| LONGEST PLAYOFF LOSING STREAK | 16 | (4-20-75 TO 4-22-79) |

BLACKHAWKS PLAYOFF SERIES SITUATIONAL STATS

| | RECORD | LAST IN... |
|--|--------|--------------|
| WHEN WINNING THE FIRST GAME OF A PLAYOFF SERIES | 25-10 | 2009 vs. CGY |
| WHEN LOSING THE FIRST GAME OF A PLAYOFF SERIES | 16-39 | 2009 vs. DET |
| WHEN WINNING THE FIRST TWO GAMES OF A PLAYOFF SERIES | 17-2 | 2009 vs. CGY |
| WHEN LOSING THE FIRST TWO GAMES OF A PLAYOFF SERIES | 4-31 | 2009 vs. DET |
| WHEN SPLITTING THE FIRST TWO GAMES OF A PLAYOFF SERIES | 19-14 | 2009 vs. VAN |
| WHEN WINNING THE FIRST THREE GAMES OF A PLAYOFF SERIES | 11-0 | 1996 vs. CGY |
| WHEN LOSING THE FIRST THREE GAMES OF A PLAYOFF SERIES | 0-17 | 1995 vs. DET |
| WHEN WINNING TWO OF THE FIRST THREE GAMES OF A PLAYOFF SERIES | 19-8 | 2009 vs. CGY |
| WHEN LOSING TWO OF THE FIRST THREE GAMES OF A PLAYOFF SERIES | 8-18 | 2009 vs. DET |
| WHEN WINNING THREE OF THE FIRST FOUR GAMES OF A PLAYOFF SERIES | 13-0 | 1989 vs. STL |
| WHEN LOSING THREE OF THE FIRST FOUR GAMES OF A PLAYOFF SERIES | 0-9 | 2009 vs. DET |
| WHEN SPLITTING THE FIRST FOUR GAMES OF A PLAYOFF SERIES | 12-18 | 2009 vs. VAN |
| WHEN WINNING THREE OF THE FIRST FIVE GAMES OF A PLAYOFF SERIES | 14-3 | 2009 vs. VAN |
| WHEN LOSING THREE OF THE FIRST FIVE GAMES OF A PLAYOFF SERIES | 1-17 | 2009 vs. DET |
| WHEN FACING ELIMINATION OF A PLAYOFF SERIES | 19-46 | 2009 vs. DET |
| BLACKHAWK SERIES SWEEPS | 11 | 1996 vs. CGY |
| SERIES SWEEPS AGAINST BLACKHAWKS | 18 | 1993 vs. STL |

BLACKHAWKS STANLEY CUP PLAYOFF GAME 7 RESULTS

| DATE | RESULT | SERIES | LOCATION |
|----------------|-------------------------|--------------------------|-------------|
| April 7, 1953 | Montreal 4, Chicago 1 | Semifinals | at Montreal |
| April 9, 1964 | Detroit 4, Chicago 2 | Semifinals | at Chicago |
| April 15, 1965 | Chicago 4, Detroit 2 | Semifinals | at Detroit |
| May 1, 1965 | Montreal 4, Chicago 0 | Finals | at Montreal |
| May 2, 1971 | Chicago 4, NY Rangers 2 | Semifinals | at Chicago |
| May 18, 1971 | Montreal 3, Chicago 2 | Finals | at Chicago |
| April 16, 1990 | Chicago 5, Minnesota 2 | Division Semifinals | at Chicago |
| April 30, 1990 | Chicago 8, St. Louis 2 | Finals | at Chicago |
| May 19, 1995 | Chicago 5, Toronto 2 | Conference Quarterfinals | at Chicago |

INDIVIDUAL PLAYOFF RECORDS

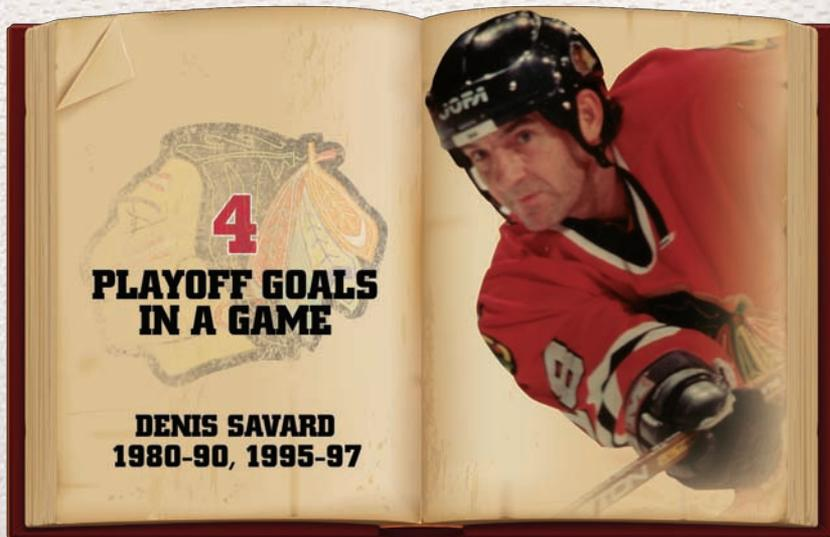
GAMES

MOST GAMES

156 STAN MIKITA

MOST PLAYOFF GOALS

| | | | | |
|--|----|----------------|------------|----------------------|
| PERIOD | 3 | DIRK GRAHAM | vs PIT | 6/01/92 |
| POWER PLAY GOALS IN ONE PERIOD | 2 | BOBBY HULL | @ PHI | 4/10/71 (3RD) |
| | 2 | PIT MARTIN | vs STL | 4/04/73 (3RD) |
| | 2 | DENIS SAVARD | vs STL | 4/19/82 (1ST) |
| | 2 | CHRIS CHELIOS | vs STL | 4/20/92 (1ST) |
| GAME | 4 | DENIS SAVARD | vs TOR | 4-10-86 |
| | 4 | TONY AMONTE | vs TOR | 4-23-94 |
| BY A DEFENSEMAN | 3 | GARY SUTER | vs TOR | 4-24-94 |
| ONE PLAYOFF YEAR | 12 | DARRYL SUTTER | 1984-85 | 15 GAMES |
| | 12 | JEREMY ROENICK | 1991-92 | 18 GAMES |
| ONE PLAYOFF YEAR, ROOKIE | 11 | JEREMY ROENICK | 1989-90 | 20 GAMES |
| ONE PLAYOFF YEAR BY A DEFENSEMAN | 6 | CHRIS CHELIOS | 1991-92 | 18 GAMES |
| POWER PLAY GOALS IN ONE PLAYOFF YEAR | 6 | BOBBY HULL | 1970-71 | 18 GAMES |
| SHORTHANDED GOALS IN ONE PLAYOFF YEAR | 3 | WAYNE PRESLEY | 1988-89 | |
| OVERTIME GOALS IN ONE PLAYOFF YEAR | 2 | HAROLD MARCH | 1933-34 | |
| | 2 | DARRYL SUTTER | 1984-85 | |
| | 2 | CHRIS CHELIOS | 1994-95 | |
| THREE GOAL GAMES IN PLAYOFF YEAR | 2 | DOUG BENTLEY | 1943-44 | |
| | 2 | PIT MARTIN | 1972-73 | |
| CAREER | 62 | BOBBY HULL | | |
| POWER PLAY GOALS IN CAREER | 22 | BOBBY HULL | | |
| OVERTIME GOALS IN CAREER | 3 | JEREMY ROENICK | | |
| IN QUARTER-FINAL OR SEMI-FINAL SERIES | 8 | BOBBY HULL | vs. DET | 1962-63 5 GAMES |
| | 8 | BOBBY HULL | vs. DET | 1964-65 7 GAMES |
| OVERTIME GOALS IN ONE PLAYOFF SERIES | 2 | DARRYL SUTTER | vs. MIN | 1984-85 |
| | 2 | CHRIS CHELIOS | vs. VAN | 1994-95 |
| SHORTHANDED GOALS IN ONE PLAYOFF SERIES | 3 | WAYNE PRESLEY | vs. DET | 1988-89 |
| MOST THREE GOAL GAMES IN ONE PLAYOFF SERIES | 2 | DOUG BENTLEY | vs. DET | 1944 |
| LONGEST CONSECUTIVE GAME GOAL SCORING STREAK | 6 | BOBBY HULL | vs DET | (4/9/64 to 4/11/65) |
| | 6 | STEVE LARMER | vs DET/STL | (4/11/89 to 4/24/89) |



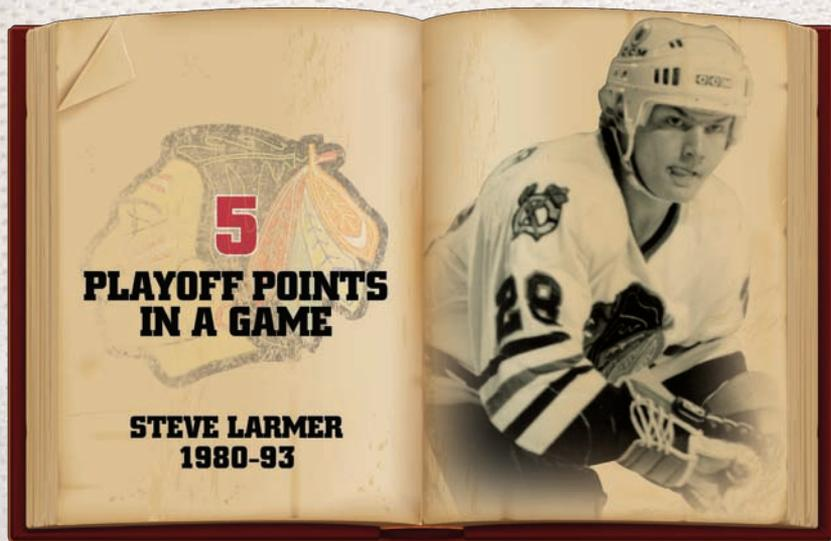
INDIVIDUAL PLAYOFF RECORDS

MOST PLAYOFF ASSISTS

| | | | | |
|---|----|---------------|---------------------|-----------------|
| PERIOD | 3 | PAT STAPLETON | @ MTL | 4/29/73 (1ST) |
| | 3 | CHRIS CHELIOS | vs EDM | 5/18/92 (3RD) |
| GAME | 5 | STAN MIKITA | vs STL | 4/4/73 |
| PLAYOFF YEAR | 20 | DENIS SAVARD | 1984-85 | 15 GAMES |
| BY A DEFENSEMAN | 15 | PAT STAPLETON | 1972-73 | 16 GAMES |
| | 15 | CHRIS CHELIOS | 1991-92 | 18 GAMES |
| CAREER | 91 | STAN MIKITA | | |
| IN QUARTER-FINAL OR SEMI-FINAL SERIES | 10 | STAN MIKITA | vs MTL | 1961-62 6 GAMES |
| CONSEC. PLAYOFF GAMES WITH AN ASSIST IN ONE YR. | 7 | DENIS SAVARD | (4-6-89 TO 4-20-89) | |
| MOST CONSEC. PLAYOFF GAMES WITH 1+ ASSISTS | 8 | DOUG WILSON | (5-4-82 TO 4-15-83) | |
| MOST ASSISTS BY A GOALIE IN ONE PLAYOFF YEAR | 2 | M. BANNERMAN | 1984-85 | |

MOST PLAYOFF POINTS

| | | | | |
|--|-----|------------------------|-------------------------------|-----------------|
| PERIOD | 3 | (HELD BY MANY PLAYERS) | | |
| GAME | 5 | STAN MIKITA | vs STL | 4/4/73 (0-5=5) |
| | 5 | STEVE LARMER | vs STL | 4/30/90 (1-4=5) |
| ONE PLAYOFF YEAR | 29 | DENIS SAVARD | 1984-85 | (9-20=29) |
| BY A DEFENSEMAN | 21 | CHRIS CHELIOS | 1991-92 | (6-15=21) |
| BY A ROOKIE | 18 | JEREMY ROENICK | 1989-90 | (11-7=18) |
| CAREER | 150 | STAN MIKITA | (59g-91a) | |
| CONSECUTIVE GAMES SCORING ONE POINT | 13 | STAN MIKITA | (7g-17a) (4-14-61 TO 4-19-62) | |
| CONSECUTIVE GAMES SCORING POINT IN ONE PLAYOFF YEAR | 11 | STAN MIKITA (6g-15a) | (3-27-62 TO 4-19-62) | |
| BY A LINE IN ONE PLAYOFF YEAR | 55 | 1973 D.HULL (9g-15a) | | |
| | | J.PAPPIN (8g-7a) | | |
| | | P.MARTIN (10g-6a) | | |
| POINTS IN A QUARTER FINAL OR SEMI FINAL SERIES | 13 | STAN MIKITA vs MTL | 1961-62 (3g-10a) | 6 GAMES |
| | 13 | BOBBY HULL vs DET | 1964-65 (8g-5a) | 7 GAMES |
| | 13 | D.SAVARD vs DET | 1988-89 (4g 9a) | 6 GAMES |



INDIVIDUAL PLAYOFF RECORDS

PLAYOFF PENALTY RECORDS

| | | |
|-----------------------------|----|--|
| MINUTES ONE PLAYOFF PERIOD | 35 | AL SECORD at STL 4-9-83 (2ND) (MAJOR, MISCONDUCT, 2 GAME MISCONDUCTS) |
| MINUTES ONE PLAYOFF GAME | 37 | AL SECORD at STL 4-9-83 (MAJOR, MINOR, MISCONDUCT, 2 GAME MISCONDUCTS) |
| MINUTES IN ONE PLAYOFF YEAR | 84 | DAVE MANSON IN 1988-89 |

FASTEST

| | | |
|---|------|--|
| GOAL FROM START OF PLAYOFF GAME | 0:09 | KEN WHARRAM at TOR 4-13-67 |
| TWO GOALS BY ONE PLAYER IN A PLAYOFF GAME | 0:18 | DICK REDMOND vs STL 4-4-73 (15:02 & 15:20) |
| THREE GOALS BY ONE PLAYER IN A PLAYOFF GAME | 7:11 | DICK REDMOND vs STL 4-4-73 (15:02, 15:20 OF 1ST & 2:13 OF 2ND) |

GOALTENDER RECORDS IN PLAYOFFS

| | | |
|---|--------|--|
| CONSECUTIVE WINS IN ONE PLAYOFF YEAR | 11 | ED BELFOUR 1991-92 |
| MOST MINUTES PLAYED IN ONE PLAYOFF YEAR | 1,151 | TONY ESPOSITO 1970-71 18 GAMES |
| LONGEST SHUTOUT SEQUENCE | 171:50 | GLENN HALL 3-28-61 (15:36) 4-1-61 (60:00) 4-4-61 (60:00) 4-6-61 (36:14) |





TEAM PLAYOFF RECORDS

BLACKHAWKS STANLEY CUP OVERTIME PLAYOFF RECORD

| | OVERALL | | | | HOME | | | | ROAD | | | |
|--------------|---------|----|----|---|------|----|----|---|------|----|----|---|
| | GP | W | L | T | GP | W | L | T | GP | W | L | T |
| 1ST OVERTIME | 42 | 21 | 20 | 1 | 19 | 10 | 8 | 1 | 23 | 11 | 12 | 0 |
| 2ND OVERTIME | 15 | 7 | 8 | 0 | 9 | 5 | 4 | 0 | 6 | 2 | 4 | 0 |
| 3RD OVERTIME | 6 | 3 | 2 | 1 | 2 | 1 | 1 | 0 | 4 | 2 | 1 | 1 |
| ALL OT GAMES | 63 | 31 | 30 | 2 | 30 | 16 | 13 | 1 | 33 | 15 | 17 | 1 |

MOST GOALS SCORED BY HAWKS TEAMS IN THE PLAYOFFS

| | | |
|-------------------|---|---|
| PERIOD | 5 | vs NYR 4/11/68 (3RD) |
| | 5 | at MTL 5/8/73 (2ND) |
| | 5 | vs MIN 4/21/85 (2ND) |
| | 5 | vs EDM 5/12/85 (1ST) |
| SHORTHANDED | 2 | vs MTL 5/3/73 (WHITE & MIKITA 1ST PERIOD) |
| GAME | 9 | vs DET 4/10/85 |
| SHORTHANDED GOALS | 2 | vs MTL 5/3/73 (WHITE & MIKITA) |
| | 2 | vs MIN 4/20/83 (D. WILSON & PATERSON) |
| | 2 | at DET 4/11/89 (PRESLEY & KONROYD) |
| POWER PLAY GOALS | 5 | at EDM 5/14/85 |

MOST GOALS AGAINST HAWKS TEAMS IN THE PLAYOFFS

| | | |
|-------------------|----|---|
| PERIOD | 5 | CHI at MTL 4/18/68 (3RD) |
| | 5 | CHI at BOS 4/28/74 (2ND) |
| | 5 | BUF at CHI 4/20/75 (3RD) |
| | 5 | MIN at CHI 4/8/91 (1ST) |
| SHORTHANDED | 2 | CHI at EDM 4/24/83 (KURRI 2 3RD PERIOD) |
| POWER PLAY | 3 | CHI at MIN 4/8/91 |
| GAME | 11 | CHI at EDM 5/4/85 |
| POWER PLAY GOALS | 5 | MIN at CHI 4/12/91 |
| | 5 | CHI at COL 4/24/97 |
| SHORTHANDED GOALS | 2 | CHI at EDM 4/24/83 |
| | 2 | MIN AT CHI 4/12/91 (3RD) |

TWO-TEAM TOTAL GOAL RECORDS FOR PLAYOFF GAMES

| | | |
|--------------------|----|---|
| PERIOD | 8 | vs MTL 5/8/73 (CHI 5 MTL 3 2ND PERIOD) |
| POWER PLAY, PERIOD | 4 | at DET 4/4/65 (3RD) |
| | 4 | at EDM 5/14/85 (1ST) |
| | 4 | vs MIN 4/16/90 (2ND) |
| | 4 | at MIN 4-8-91 (1ST) |
| GAME | 15 | CHI 8 at MTL 7 5/8/73 CHI 5 at EDM 10 5/14/85 |
| SHORTHANDED, GAME | 2 | vs MTL 5/3/73 |
| | 2 | vs MIN 4/20/83 |
| | 2 | at DET 4/11/89 |
| POWER PLAY, GAME | 7 | CHI 5 EDM 2 5/14/85 |

MOST ASSISTS FOR AND AGAINST IN THE PLAYOFFS

| | | |
|------------------|----|----------------------|
| PERIOD | 9 | vs EDM 5/12/85 (1ST) |
| OPPONENT, PERIOD | 10 | at MIN 4/8/91 (1ST) |
| GAME | 16 | vs DET 4/13/85 |
| OPPONENT, GAME | 19 | at EDM 5/4/85 |

MOST POINTS FOR AND AGAINST IN THE PLAYOFFS

| | | |
|----------------------------|----|-------------------------|
| POINTS IN A GAME | 24 | vs DET 4/13/85 (8g-16a) |
| OPPONENT, POINTS IN A GAME | 30 | at EDM 5/4/85 (11g-19a) |

TEAM PLAYOFF RECORDS

BLACKHAWK PLAYOFF SERIES RECORDS

TWO GAME SERIES

| | | |
|--------------------------|----|------------------------------------|
| MOST GOALS | 6 | vs MONTREAL MAROONS 1933-34 |
| FEWEST GOALS | 0 | vs MONTREAL MAROONS 1934-35 |
| MOST GOALS, BOTH TEAMS | 15 | (BOS 10 CHI 5 1926-27) |
| FEWEST GOALS, BOTH TEAMS | 1 | (MONT MAROONS 1 CHICAGO 0 1926-27) |

THREE GAME SERIES

| | | |
|--------------------------|----|----------------------------------|
| MOST GOALS | 23 | vs DET 1984-85 |
| FEWEST GOALS | 5 | vs NY AMERICANS 1937-38 |
| MOST GOALS, BOTH TEAMS | 31 | CHI 23 - DET 8 1984-85 |
| FEWEST GOALS, BOTH TEAMS | 10 | NY AMERICANS 5 CHICAGO 5 1937-38 |

FOUR GAME SERIES

| | | |
|--------------------------|----|-------------------------|
| MOST GOALS | 21 | vs EDM 1991-92 |
| FEWEST GOALS | 3 | vs MONT 1975-76 |
| | 3 | vs ISLANDERS 1978-79 |
| MOST GOALS, BOTH TEAMS | 36 | EDM 25 - CHI 11 1982-83 |
| FEWEST GOALS, BOTH TEAMS | 16 | CHI 9 - DET 7 1933-34 |
| | 16 | MONT 13 - CHI 3 1975-76 |

FIVE GAME SERIES

| | | |
|--------------------------|----|--------------------------|
| MOST GOALS | 22 | vs STL 1972-73 |
| | 22 | vs MIN 1982-83 |
| FEWEST GOALS | 5 | vs STL 2001-02 |
| MOST GOALS, BOTH TEAMS | 38 | CHI 22 - MINN 16 1982-83 |
| | 38 | CHI 17 - STL 21 1987-88 |
| FEWEST GOALS, BOTH TEAMS | 17 | CHI 10 - LA 7 1973-74 |

SIX GAME SERIES

| | | |
|--------------------------|----|-------------------------|
| MOST GOALS | 33 | vs MINN 1984-85 |
| FEWEST GOALS | 10 | vs DET 1965-66 |
| | 10 | vs TOR 1993-94 |
| MOST GOALS, BOTH TEAMS | 69 | EDM 44 - CHI 25 1984-85 |
| FEWEST GOALS, BOTH TEAMS | 25 | CHI 10 - NYR 15 1993-94 |

SEVEN GAME SERIES

| | | |
|---|----|--------------------------------|
| MOST GOALS | 28 | vs STL 1989-90 |
| FEWEST GOALS | 12 | vs MONT 1964-65 |
| MOST GOALS, BOTH TEAMS | 50 | 1989-90 |
| CHI 28 - STL 22 | | |
| FEWEST GOALS, BOTH TEAMS | 30 | 1964-65 |
| (MONTREAL 18, CHICAGO 12) | | |
| MOST SHORTHANDED GOALS IN ONE PLAYOFF YR. | 7 | 1988-89 |
| MOST SHORTHANDED GOALS, SERIES | 4 | 1988-89 vs DETROIT |
| MOST SHORTHANDED GOALS BOTH TEAMS, SERIES | 4 | 1988-89 (CHICAGO 4, DETROIT 0) |



TEAM PLAYOFF RECORDS

SHOTS BY A BLACKHAWK TEAM

| | | | | |
|-----------------------------------|----|---------------|---------|--------------------|
| MOST SHOTS, PERIOD | 24 | vs. DETROIT | 4/14/61 | (3RD) |
| | 24 | vs. BUFFALO | 4/20/80 | (2ND) |
| FEWEST SHOTS, PERIOD | 1 | @ LOS ANGELES | 4/13/74 | (1ST) |
| | 1 | @ BOSTON | 4/19/78 | (3RD) |
| | 1 | @ BUFFALO | 4/16/80 | (1ST) |
| | 1 | @ DETROIT | 6/01/95 | (3RD) |
| | 1 | vs. ST. LOUIS | 4/21/02 | (3RD) |
| MOST SHOTS, GAME | 49 | vs. TORONTO | 4/15/67 | (12-15-22=49) |
| FEWEST SHOTS, GAME | 10 | @ LOS ANGELES | 4/13/74 | |
| MOST SHOTS, OVERTIME PERIOD | 14 | vs. Calgary | 4/11/81 | |
| | 14 | vs. COLORADO | 4/20/97 | |
| MOST SHOTS, OVERTIME PLAYOFF GAME | 65 | vs CALGARY | 4/11/81 | (14-19-15-14-3=65) |

SHOTS AGAINST A BLACKHAWK TEAM

| | | | | |
|----------------------------------|----|---------------|---------|---------------|
| MOST SHOTS, PERIOD | 26 | vs. MONTREAL | 3/28/61 | (1ST) |
| FEWEST SHOTS, PERIOD | 1 | vs. ST. LOUIS | 4/23/02 | (1ST) |
| MOST SHOTS PLAYOFF GAME | 56 | @ BOSTON | 4/11/75 | (19-21-16=56) |
| FEWEST SHOTS PLAYOFF GAME | 13 | vs. ST. LOUIS | 4/10/73 | |
| MOST SHOTS IN AN OVERTIME PERIOD | 16 | vs. DETROIT | 6/06/91 | |
| | 16 | vs. COLORADO | 4/20/97 | |

PENALTY RECORDS IN THE PLAYOFFS

| | | | | |
|--|-----|---------------|---------|--------------------|
| PENALTIES, PERIOD | 15 | vs. VANCOUVER | 5/06/82 | (1ST) |
| PENALTY MINUTES, PERIOD | 83 | vs. VANCOUVER | 5/06/82 | (1ST) |
| PENALTIES, BOTH TEAMS, PERIOD | 28 | vs. VAN. (13) | 5/06/82 | (1ST) |
| PENALTY MINUTES, BOTH TEAMS, PERIOD | 164 | vs. VAN. (81) | 5/06/82 | (1ST) |
| PENALTY MINUTES, GAME | 104 | vs. CALGARY | 5/06/89 | |
| MOST PENALTIES, GAME | 22 | vs. MINNESOTA | 4/10/91 | |
| PENALTY MINUTES, BOTH TEAMS, GAME | 188 | vs. VANCOUVER | 4/29/82 | (VAN 106, CHI 82) |
| PENALTIES IN ONE PLAYOFF SERIES | 91 | vs. MINNESOTA | 1990-91 | |
| PENALTY MINUTES IN ONE PLAYOFF SERIES | 280 | vs. MINNESOTA | 1990-91 | |
| PENALTY MINUTES BOTH TEAMS, ONE SERIES | 560 | vs. VANCOUVER | 1981-82 | (VAN 285, CHI 275) |

FASTEST

| | | | | |
|-----------------------------|------|---------------|---|--------------|
| GOAL FROM START OF GAME | 0:09 | @ TORONTO | 4/13/67 | (K. WHARRAM) |
| TWO GOALS, GAME | 0:10 | vs. ST. LOUIS | 4/20/90 | (3RD) |
| | | | T.MURRAY (8:37), S. THOMAS (8:47) | |
| TWO GOALS, GAME, OPPONENT | 0:05 | @ DETROIT | 4/11/65 | (2ND) |
| | | | NORM ULLMAN (17:35 AND 17:40) | |
| THREE GOALS, GAME | 1:25 | vs. CALGARY | 4/21/96 | (2ND) |
| | | | AMONTE (1:52), WEINRICH (2:29), SUTTER (3:17) | |
| THREE GOALS, GAME, OPPONENT | 1:29 | @ TORONTO | 4/7/38 | (3RD) |
| | | | DRILLON (9:40), PARSONS (10:29 AND 11:09) | |

OVERTIME GAMES

| | | | | |
|---|-------|--------------|---------|-----------------|
| LONGEST | 53:50 | @ MONTREAL | 4/9/31 | (CY WENTWORTH) |
| LONGEST, HOME | 52:12 | vs. MONTREAL | 3/26/61 | (BALFOUR) |
| LONGEST, ROAD | 53:50 | @ MONTREAL | 4/9/31 | (CY WENTWORTH) |
| SHORTEST | 0:12 | vs. CALGARY | 4/16/09 | (MARTIN HAVLAT) |
| | 0:12 | @ PITTSBURGH | 4/9/72 | (PIT MARTIN) |
| SHORTEST, HOME | 0:12 | vs. CALGARY | 4/16/09 | (MARTIN HAVLAT) |
| SHORTEST, ROAD | 0:12 | @ PITTSBURGH | 4/9/72 | (PIT MARTIN) |
| MOST OVERTIME GAMES IN ONE PLAYOFF YEAR | 7 | 1994-95 | | |

GATE TEAM PLAYOFF RECORDS

SHUTOUTS FOR AND AGAINST IN THE PLAYOFFS

| | | |
|----------------------------------|----|---|
| TOTAL FOR | 25 | 17 AT HOME, 8 ON ROAD |
| TOTAL AGAINST | 33 | 15 AT HOME, 18 ON ROAD |
| MOST FOR IN ONE PLAYOFF YEAR | 2 | 1930-31, 1933-34, 1934-35, 1937-38, 1960-61, 1961-62, 1970-71, 1973-74 |
| MOST AGAINST IN ONE PLAYOFF YEAR | 3 | 1964-65, 1993-94, 2001-02 |

SHUTOUTS IN THE PLAYOFFS

| | | | |
|-------------------------------------|--------|---------------|---------|
| BLACKHAWKS LONGEST SHUTOUT SEQUENCE | 171:50 | GLENN HALL | 1960-61 |
| OPPONENTS LONGEST SHUTOUT SEQUENCE | 207:44 | vs. ST. LOUIS | 2001-02 |
| LARGEST SHUTOUT AT HOME | 4-0 | vs. MONTREAL | 3/24/38 |
| | 4-0 | vs. DETROIT | 4/13/65 |
| LARGEST SHUTOUT ON ROAD | 4-0 | @ BOSTON | 3/24/42 |
| LARGEST SHUTOUT AGAINST AT HOME | 7-0 | vs. DETROIT | 4/10/66 |
| LARGEST SHUTOUT AGAINST ON ROAD | 7-0 | @ COLORADO | 4/24/97 |

BLACKHAWK STANLEY CUP WINNING GOALS

| YEAR | PLAYER | OPPONENT | TIME | SCORE | SERIES WIN |
|------|--------------|-------------|---------------------|-------|------------|
| 1934 | HAROLD MARCH | VS. DETROIT | 30:05 OF OVERTIME | 1-0 | 3-1 |
| 1938 | CARL VOSS | VS. TORONTO | 16:45 OF 2ND PERIOD | 4-1 | 3-1 |
| 1961 | AB MCDONALD | VS. DETROIT | 18:49 OF 2ND PERIOD | 5-1 | 4-2 |



PLAYOFF COACHING LEDGER




BILLY REAY

PLAYOFFS

| COACH | PLAYOFFS | | | | | SERIES CUP | | YEARS |
|------------------|------------|------------|------------|----------|-------------|--------------|----------|---------|
| | GAMES | WON | LOST | TIED | PCT. | RECORD | WINS | |
| Bill Reay | 117 | 57 | 60 | - | .487 | 10-12 | | 1963-77 |
| Mike Keenan | 60 | 33 | 27 | - | .550 | 7-4 | | 1988-92 |
| Rudy Pilous | 40 | 18 | 22 | - | .450 | 3-4 | 1 | 1957-63 |
| Bob Pulford | 45 | 17 | 28 | - | .378 | 4-6 | | 1977-85 |
| Darryl Sutter | 26 | 11 | 15 | - | .423 | 2-3 | | 1992-95 |
| Orval Tessier | 18 | 9 | 9 | - | .500 | 2-2 | | 1982-85 |
| Joel Quenneville | 17 | 9 | 8 | - | .529 | 2-1 | | 2009- |
| Craig Hartsburg | 16 | 8 | 8 | - | .500 | 1-2 | | 1996-98 |
| Bill Stewart | 10 | 7 | 3 | - | .700 | 3-0 | 1 | 1937-39 |
| Paul Thompson | 19 | 7 | 12 | - | .368 | 2-4 | | 1938-45 |
| Tom Gorman | 8 | 6 | 1 | 1 | .812 | 3-0 | 1 | 1933-34 |
| Dick Irvin | 9 | 5 | 3 | 1 | .611 | 2-1 | | 1930-32 |
| Sid Abel | 7 | 3 | 4 | - | .428 | 0-1 | | 1952-54 |
| Eddie Johnston | 7 | 3 | 4 | - | .428 | 1-1 | | 1979-80 |
| Bill Tobin | 4 | 1 | 2 | 1 | .375 | 0-2 | | 1929-32 |
| Clem Loughlin | 4 | 1 | 2 | 1 | .375 | 0-2 | | 1934-37 |
| Brian Sutter | 5 | 1 | 4 | - | .200 | 0-1 | | 2001-02 |
| Bob Murdoch | 5 | 1 | 4 | - | .200 | 0-1 | | 1987-88 |
| Peter Muldoon | 2 | 0 | 1 | 1 | .250 | 0-1 | | 1926-27 |
| Bill White | 2 | 0 | 2 | - | .000 | 0-1 | | 1976-77 |
| Keith Magnuson | 3 | 0 | 3 | - | .000 | 0-1 | | 1980-82 |
| John Gottselig | 4 | 0 | 4 | - | .000 | 0-1 | | 1944-48 |
| TOTALS | 428 | 197 | 226 | 5 | .457 | 42-51 | 3 | |

HISTORY

St. Louis



DATES TO REMEMBER



Chicago "Black Hawks" --- Stanley Cup Winners, Year 1934

Emblematic of World's Professional Championship

LEFT TO RIGHT --- THE LATE CHUCK GARDNER, TOMMY COOK, ROGER JENKINS, LOLA COULTURE, PAUL THOMPSON, JOHNNY GOTTFELD, LIONEL CONACHER, ART COULTER, TOMMY GORMAN, TARTY ABEL, DOC KOPPEN, LOUIS TRUBELL, JACK LESWICK, BRUCE MARSH, JOHNNY McFADDEN, BILL KENDALL, JOE STARK.

C.C.M. SKATES --- "CHAMPIONS EVERYWHERE"



November 22, 1917 — The National Hockey League is organized in Montreal.

September 25, 1926 — The city of Chicago receives NHL franchise. The team owner is Major Frederic McLaughlin, a coffee baron.

November 17, 1926 — The newly formed Chicago Blackhawk Hockey Team plays its first game ever at the Chicago Coliseum vs. the Toronto St. Pats, winning 4-1.

March 28, 1929 — Chicago Stadium opens to the public with a boxing match. The Stadium is the enterprise of Paddy Harmon, a sports promoter, built at the cost of \$6,000,000.

December 15, 1929 — The Chicago Blackhawks play their first game at Chicago Stadium. They win 3-1 over the Pittsburgh Pirates.

December 18, 1932 — The Chicago Bears defeat Portsmouth 9-0 for the NFL's first title game played at Chicago Stadium.

March 14, 1933 — Only forfeit in Blackhawk history. Score read 3-2 when the players refuse to return to the ice after their Coach, Tom Gorman, is ejected by Referee Bill Stewart. Boston was awarded a 1-0 forfeit victory by Stewart.

March 19, 1933 — First afternoon game

ever in NHL is played in Chicago. Detroit defeats Chicago 4-3.

April 10, 1934 — Blackhawks win their first Stanley Cup, defeating Detroit 1-0 in the 2nd overtime period. Harold "Mush" March gets the game-winner.

June 13, 1934 — Outstanding Blackhawk goaltender Charlie Gardiner dies of a brain tumor at age 29, just eight weeks after the team wins the Stanley Cup.

March 8, 1937 — Howie Morenz dies of a heart attack in a Montreal hospital 39 days after suffering a broken leg in a game vs. Blackhawks.

April 3, 1938 — Alfie Moore plays his one and only game as a Blackhawk against Toronto in a Stanley Cup game and helps the team beat the Leafs 3-1.

April 12, 1938 — Blackhawks win 2nd Stanley Cup defeating the Toronto Maple Leafs 4-1.

March 18, 1940 — The first chartered flight in NHL history occurs as the Chicago Blackhawks fly to Toronto for the first round of the Stanley Cup Finals.

March 4, 1941 — Sam Lo Presti makes 80 saves on 83 shots against Boston; however, the Blackhawks lose to the Bruins 3-2.

March 16, 1941 — Blackhawk coach Paul Thompson, pulls goaltender Sam Lo Presti for an extra attacker, in the season's final regular season game. This is the first time the tactic is used in an NHL game.

January 28, 1943 — Max Bentley scores 7 points (4-3=7) vs NY Rangers.

February 20, 1944 — A "perfect game" is played at the Chicago Stadium between the Blackhawks and the Toronto Maple Leafs. The game ended in a scoreless tie (0-0) and there were no penalties called.

December 17, 1944 — Major F. McLaughlin, first owner of the Blackhawks, dies.

February 23, 1947 — 20,004 fans see goaltender Emile Francis debut against Boston at the Stadium.

November 4, 1947 — The Blackhawks trade Max Bentley to Toronto for Gus Bodnar, Gaye Stewart, Bob Goldham, Bud Poile, and Ernie Dickens.

November 3, 1948 — Chicago hosts its first All-Star game as the All-Stars defeat Toronto 3-1.

January 17, 1952 — Bill Mosenko scores his 200th career goal.

DATES TO REMEMBER

March 23, 1952 — Bill Mosienko scores three goals in 21 seconds—an NHL record.

September 11, 1952 — Bill Tobin sells his controlling interest in the Blackhawks to the owners of Chicago Stadium: James Norris, James D. Norris, and Arthur M. Wirtz.

December 4, 1952 — James Norris dies of a heart attack.

July 8, 1954 — Tommy Ivan is named General Manager of the Blackhawks.

December 18, 1954 — Rocket Richard scores his 400th goal in Chicago Stadium.

January 5, 1957— CBS televises the first network hockey game and introduced "Peter Puck" to audiences. The NY Rangers defeated Chicago 4-1.

November 7, 1959 — Jacques Plante wears a face mask for the first time in an NHL game at Montreal Forum as the Blackhawks battle the Montreal Canadiens to a 2-2 tie.

January 19, 1960 — Blackhawk Captain Ed Litzenberger and his wife are involved in an auto accident. Litzenberger is seriously injured and his wife is killed.

March 26, 1961 — Murray Balfour scores at 52:12 of a Stanley Cup overtime game to beat Montreal 2-1.

April 16, 1961 — Blackhawks win their 3rd Stanley Cup defeating the Detroit Red Wings 5-1.

October 7, 1961 — The All-Stars defeat the Blackhawks 3-1 in the 2nd All-Star Game played in Chicago.

January 17, 1962 — Glenn Hall plays his 500th consecutive game (including playoffs) in goal. He is honored before the game.

November 7, 1962 — Glenn Hall's regular season NHL record streak of 502 consecutive games ends after he leaves the game with a pinched nerve.

February 25, 1966 — James D. Norris, co-owner of the Chicago Blackhawks, dies at age 59. William Wirtz assumes the position of President.

March 12, 1966 — Bobby Hull becomes the first player to score more than 50 goals in a season when he notches his 51st in the 3rd period vs. the NY Rangers and goaltender Cesare Maniago.

March 12, 1967 — Blackhawks clinch first place as regular season NHL champions and receive Prince of Wales Trophy for the first time in team history.

May 15, 1967 — Chicago trades Phil Esposito, Ken Hodge, and Fred Stanfield to Boston for Gilles Marotte, Pit Martin, and Jack Norris in one of the biggest trades in franchise history.

January 30, 1969 — Blackhawks win their biggest shutout ever: 12-0 at Philadelphia.

June 15, 1969 — Blackhawks claim rookie goaltender Tony Esposito from the Montreal Canadiens for \$25,000.

February 21, 1970 — Bobby Hull scores his 500th career goal against the New York Rangers' goaltender Ed Giacomin.

March 29, 1970 — Tony Esposito records his 15th shutout of the season setting a modern day shutout record.

April 5, 1970 — Chicago defeats Montreal 10-2 in the final game of the regular season to take first place after a last place finish the previous season.

January 19, 1971 — Eleven Blackhawks on West All-Star squad beat East 2-1 in Minnesota.

March 25, 1972 — Bobby Hull scores his 600th career goal against the Boston Bruins' goaltender Gerry Cheevers.

April 2, 1972 — Bobby Hull scores his last goal as a Blackhawk, (No. 604) against Detroit and goaltender Andy Brown.

January 29, 1974 — The third All-Star Game held at Chicago Stadium pits the West Division versus the East Division. The West All-Stars prevailed 6-4.

April 6, 1975 — Blackhawks win their 1200th game with a 5-0 victory over Minnesota. It's also the 500th NHL victory for Coach Billy Reay.

February 26, 1976 — Coach Billy Reay wins his 500th game as Blackhawk coach.

February 27, 1977 — Stan Mikita scores his 500th career goal against the Vancouver Canucks' goaltender Cesare Maniago.

March 13, 1979 — Blackhawks and Atlanta Flames complete an eight player trade. The Blackhawks acquired Tom Lysiak, Harold Phillipoff, Pat Ribble, Greg Fox and Miles Zaharko, in exchange for Ivan Boldirev, Phil Russell and Darcy

Rota.

October 19, 1980 — The Blackhawks retire the first jersey in team history, honoring hockey great, Stan Mikita, No. 21.

February 3, 1982 — Grant Mulvey records a 5-2=7 point game against St. Louis. The 5 goals set a new team record and the 7 points ties Max Bentley's team record 4-3=7 point game of January 28, 1943.

March 22, 1982 — Denis Savard breaks Bobby Hull's single season point record of 107 points. Savard finishes the season with 32-87=119 points.

April 4, 1982 — Doug Wilson scores his 39th goal — a record for Blackhawk defensemen.

May 10, 1982 — The Blackhawk farm team, the Moncton (New Brunswick) Hawks, captures the AHL Calder Cup. Coach Orval Tessier is chosen as the top AHL coach for 1981-82.

March 20, 1983 — Al Secord became the second Blackhawk in team history to score 50 goals in a season. Al scored his 50th goal against Mike Palmateer and the Toronto Maple Leafs at Chicago Stadium.

July 21, 1983 — Arthur Wirtz, owner and Chairman of the Board of the Chicago Blackhawks, dies.

October 30, 1983 — Blackhawk forward Tom Lysiak receives a 20-game suspension, the second longest suspension in NHL history.

December 18, 1983 — The Chicago Blackhawks retire the second jersey in team history: No. 9, honoring the "Golden Jet" Bobby Hull.



DATES TO REMEMBER

June 18, 1988 — Blackhawks sign free agent goalies Bob Mason and Ed Belfour.

November 20, 1988 — The Blackhawks retire Glenn Hall's No. 1 jersey and Tony Esposito's No. 35 jersey in a ceremony honoring both goaltenders.

March 4, 1990 — Bob Murray plays his 1,000th NHL game, all in a Blackhawk uniform.

May 25, 1990 — The Blackhawk farm team, the Indianapolis Ice, captures the IHL Turner Cup. Coach Darryl Sutter is chosen as the IHL Coach of the Year.

January 19, 1991 — Chicago Stadium hosted the NHL All-Star game just days after the beginning of the Persian Gulf War. Thousands of flag-waving fans cheer during a stirring National Anthem.

February 23, 1991 — Michel Goulet reaches the 1,000 point mark in the NHL while wearing a Blackhawk uniform. He gains his 1,000th point at Minnesota with his third goal of the night. He becomes the 30th player in NHL history to reach this milestone.

March 14, 1991 — Ed Belfour sets the Blackhawk record for wins in a single season as he records his 39th win in a 6-3 victory over Los Angeles. Belfour surpasses Tony Esposito's old mark of 38 set in 1969-70.

March 31, 1991 — The Blackhawks beat

the Detroit Red Wings 5-1 to win their first President's Trophy as regular season champions.

February 16, 1992 — Michel Goulet scores his 500th career goal while wearing a Blackhawk uniform vs Calgary at Chicago Stadium. He becomes only the 17th player in NHL history to reach the milestone.

March 7, 1992 — Jeremy Roenick becomes the third Blackhawk to score 50 goals in a season, netting the game-winner in a 2-1 victory against the Bruins. Roenick, who is the first American born Blackhawk to reach the milestone, does so in his hometown of Boston.

May 22, 1992 — The Blackhawks win their eleventh straight playoff game, a team record with a 5-1 victory at Edmonton. The victory gives the Blackhawks a berth in the Stanley Cup Finals.

October 6, 1993 — The Florida Panthers play their first NHL game, meeting the Blackhawks at Chicago Stadium. The game ends in a 4-4 tie.

April 14, 1994 — The Blackhawks played their final regular season game at Chicago Stadium against Toronto. The Maple Leafs spoiled the Hawks' evening with a 6-4 victory. The game was preceded by a half-hour ceremony in which the four banners commemorating the Blackhawks' retired jerseys were lowered and presented to

each player.

April 28, 1994 — Game 6 of the Western Conference Quarterfinals against Toronto marks the final hockey game played in the Chicago Stadium. The Maple Leafs win the game 1-0 and the series 4-games-to-2.

January 25, 1995 — The Blackhawks play the first hockey game at the United Center and they defeat the Edmonton Oilers 5-1. Joe Murphy scores the first goal in the United Center.

May 3, 1995 — Blackhawks finish the 48-game regular season allowing 115 goals for a 2.37 GAA, capturing the Jennings Trophy (lowest GAA) for the third time in 5 years.

February 22, 1996 — Blackhawk winger Tony Amonte records the first hat trick in the United Center against the St. Louis Blues in the 53rd game played at the UC.

August 16, 1996 — Blackhawks trade Jeremy Roenick to Phoenix for Alex Zhamnov, Craig Mills and a 1997 first-round draft pick.

November 5, 1996 — Blackhawk Executive Vice President Arthur Michael Wirtz Jr. dies at the age of 62.

February 15, 1997 — Blackhawks set a franchise single-game attendance record by drawing 22,819 to the United Center for a matinee against the N.Y. Rangers.

OUR BLACK HAWKS ARE WORLD CHAMPS!

Dodgers Wallop Pirates, 13-6;
Tangles with Concan

Rally to Rout Red Wings, 5-1

ALL AGREE!

Chicago Bulls

HALL'S WINDY IN NETS

17,204 See Black Hawks Win Stanley Cup

CHICAGO AMERICAN

Hawks Flying High!

RECORD SETTING CHICAGO, WEDNESDAY, APRIL 18, 1992



CHICAGO SUN-TIMES

MONDAY, MARCH 25, 1993

Hawks Nail 2d Place

TRIP BRUINS 4-3; VEZINA TO HALL

THEY HAVE A RIGHT TO SMILE



DATE TO REMEMBER

March 19, 1998 — The Blackhawks retire Denis Savard's No. 18 sweater at the United Center prior to the game against Montreal — Savard's hometown team and the team he won the Stanley Cup with in 1993. Savard becomes the fifth Blackhawk to have his number retired.

April 18, 1998 — The NHL's regular season ends and the Blackhawks fail to qualify for the Stanley Cup Playoffs for the first time since 1969, ending a 28-year streak of qualifying for the playoffs.

June 24, 1999 — Blackhawk Vice President Thomas N. Ivan dies at the age of 88.

October 5, 2000 — Blackhawks open their 75th season at Buffalo.

October 12, 2000 — Blackhawks unveil 75th Anniversary Statue "Badge of Honor" and announce 75th Anniversary All-Star Team as selected by the fans: Left Wing: Bobby Hull, Dennis Hull, Al Secord; Center: Stan Mikita, Jeremy Roenick, Denis Savard; Right Wing: Tony Amonte, Steve Larmer, Harold "Mush" March; Defense: Chris Chelios, Keith Magnuson, Pierre Pilote, Pat Stapleton, Bill White, Doug Wilson; Goaltenders: Ed Belfour, Tony Esposito, Glenn Hall; Coaches: Mike Keenan, Bob Pulford, Billy Reay. Players and Coaches for the 75th Anniversary All-Star Team are listed in alphabetical order by position.

October 21, 2000 — Blackhawks play 5,000th game in franchise history at St. Louis.

December 15, 2003 — Keith Magnuson, former Blackhawk defenseman and President of the Blackhawk Alumni Association, dies in a tragic automobile accident in suburban Toronto.

August 5, 2005 — The Blackhawks sign free agent goaltender Nikolai Khabibulin to a 4-year, \$27 million deal, the largest contract in Blackhawk history.

Nov. 27, 2006 — Hall of Famer and former Blackhawk center Denis Savard is named the 36th Head Coach in team history after Trent Yawney is relieved of his duties. Savard, who originally joined the coaching staff as an assistant in December 1997, wins his first three games in his new role, becoming the third head coach in franchise history to accomplish that feat.

June 22, 2007 — The Blackhawks selected Patrick Kane first overall in the

2007 NHL Entry Draft, the first time the franchise has held the top pick.

Sept. 26, 2007 — Team President William W. Wirtz passes away at the age of 77 after a short battle with cancer; the organization honors Wirtz with a pre-game ceremony before the regular-season home opener on Oct. 6 and by wearing shoulder patches with his initials (W.W.W.) during the entire campaign.

Oct. 5, 2007 — W. Rockwell "Rocky" Wirtz assumes the role of Chairman of the Blackhawks while Peter Wirtz resigns his position as Vice President of the team while retaining his role as President of Bismarck Enterprises.

Nov. 20, 2007 — John F. McDonough is named President of the Chicago Blackhawks, departing the Chicago Cubs, where he most recently served as Team President after a 24-year tenure.

Dec. 19, 2007 — The Blackhawks announce that Bobby Hull and Stan Mikita are rejoining the team as official team ambassadors; Tony Esposito joins them later in the season.

Jan. 3, 2008 — Jay Blunk is named Senior Vice President of Business Operations, departing the Chicago Cubs, where he served in the marketing department for the previous 22 years.

April 1, 2008 — For the first time in team history, the Blackhawks announce that they will televise the entire 82-game regular-season schedule and playoffs. In conjunction with Comcast Sportsnet Chicago and WGN Channel 9 Television and NHL broadcast rightsholders (Versus and NBC), every contest will air in high definition.

April 30, 2008 — The Blackhawks sign a landmark three-year partnership that makes News/Talk 720 WGN Radio the flagship station for Blackhawks hockey through the 2010-2011 season.

June 12, 2008 — Patrick Kane is awarded the Calder Memorial Trophy and the NHL's top rookie for the 2007-08 season, marking the eighth time in franchise history a Blackhawks player accepts the honor. Jonathan Toews finished as a finalist for the award and joined Kane on the 2007-08 NHL All-Rookie Team.

June 16, 2008 — The Blackhawks announce the return of veteran Play-By-Play Announcer Pat Foley to the broadcast booth after a two-year hiatus.

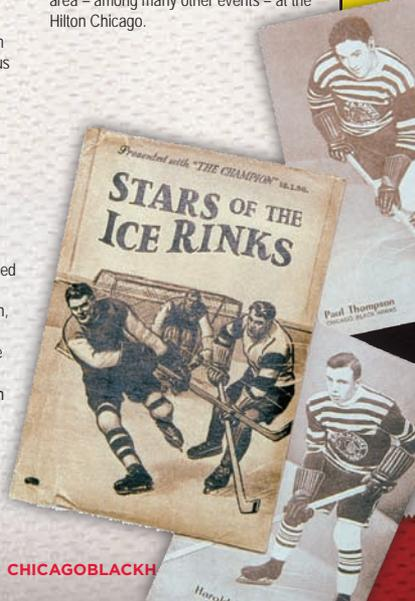
Foley, a member of the Chicago Sports Hall of Fame, previously had served as the voice of the Blackhawks for 25 years from 1981 to 2006.

July 1, 2008 — On the first day of NHL free agency, the Blackhawks scoop up two of the top players on the market when they sign defenseman Brian Campbell to an eight-year contract and goaltender Cristobal Huet to a four-year agreement.

July 7, 2008 — The Blackhawks and Chicago Board Options Exchange (CBOE) announce a multi-year agreement establishing CBOE as the "presenting sponsor" of the Chicago Blackhawks. As part of the sponsorship, two premier-location "CBOE seats," which will be situated on the glass at center ice, between the Blackhawks and visiting team player benches, will be auctioned for each home game.

July 16, 2008 — In conjunction with the National Hockey League, the Chicago Blackhawks announce the team will host the defending Stanley Cup Champion Detroit Red Wings in an outdoor regular-season game, the NHL Winter Classic 2009, to be played at Wrigley Field on January 1, 2009.

July 18 - 20, 2008 — The First Annual Chicago Blackhawks Convention takes place, the first of its kind in NHL history. The event, which sold out in less than two weeks and entertained over 10,000 fans, featured current and former Blackhawks players, Q&A sessions, an interactive area — among many other events — at the Hilton Chicago.



DATES TO REMEMBER



July 31, 2008 — The Blackhawks name Hockey Hall of Famer Scotty Bowman as a senior advisor to the hockey operations department. Bowman has been a part of a record 11 Stanley Cup winning teams and is the NHL's all-time leader with 1,226 regular-season wins and 223 postseason victories.

Sept. 2, 2008 — The Blackhawks and Chicago Cubs join forces for "Blackhawks Night at Wrigley Field." Defenseman Brian Campbell throws out the first pitch and is joined by several teammates and alumni in a pre-game ceremony honoring the team. During the game several in-game promotions and broadcast features are dedicated to the Blackhawks.

Sept. 9, 2008 — The Blackhawks and Chicago White Sox team up for "Blackhawks Night at U.S Cellular Field," in a unique cross-promotion collaborated by both team's marketing departments. The night features special promotions before, during and after the game, including a pre-game party and parade for Blackhawks season ticket holders and visits by Blackhawks players and legends. More than 1,000 Blackhawks season ticket holders purchased tickets to the contest, which featured a first-pitch "shot" by Patrick Sharp.

Sept. 20, 2008 — The Blackhawks host their first-ever Training Camp Festival at the United Center. The day included a 5K run/walk/skate, a 3-on-3 street hockey tournament, live music, interactive games and a public Blackhawks practice.

Sept. 23, 2008 — On the day of their preseason opener, the Blackhawks announce that for the 2008-09 season the organization has surpassed its previous franchise record of 13,425 season ticketholders established in 1994-95, during the inaugural campaign at the United Center. 18,752 fans attend the game against the Columbus Blue Jackets, marking the most tickets sold for a home preseason contest in franchise history.

Oct. 5, 2008 — The Blackhawks host their fourth and final preseason home contest, all of which drew at least 18,000 fans.

Oct. 16, 2008 — The Blackhawks name Joel Quenneville the 37th head coach in franchise history after Denis Savard is relieved of his duties. Quenneville enters the Blackhawks post fifth among active coaches — and 18th in NHL history — with 438 wins (438-283-118). The 50-year-old Quenneville has guided nine of his 10 teams to the postseason, which includes time with the St. Louis Blues (1996-2004) and Colorado.

Oct. 25, 2008 — The Blackhawks host 22,690 fans during a 6-5 shootout loss against the Detroit Red Wings at the United Center, marking the team's first crowd of over 22,000 fans in 2008-09; 13,754 season ticketholders are currently on board, representing a 304% increase from the start of the 2007-08 regular season.

Nov. 12, 2008 — The Blackhawks retire jersey No. 3 in honor of Pierre Pilote and

the late Keith Magnuson in a pre-game ceremony at the United Center in front of 22,092 fans, the team's ninth straight sell-out crowd to start the regular season. Pilote and Magnuson join Glenn Hall (1), Bobby Hull (9), Denis Savard (18), Stan Mikita (21) and Tony Esposito (35) as the only Blackhawks players to have their jersey numbers retired.

Dec. 7, 2008 — The Blackhawks defeat the Phoenix Coyotes, 7-1, at the United Center in front of their 13th straight sellout crowd to start the regular season, surpassing the 12 sellout crowds the team hosted in 41 home dates during the 2007-08 season.

Dec. 13, 2008 — Over 2,000 fans brave freezing temperatures to meet Brian Campbell and Kris Versteeg when the Blackhawks unveil the new "Blackhawks Store," on 333 N. Michigan Ave in Chicago.

Dec. 26, 2008 — The Blackhawks host their final home game of 2008 and set a regular-season franchise record at the United Center by entertaining 22,712 fans in a 5-1 win over the Philadelphia Flyers; the victory is Chicago's eighth straight, matching a franchise record.

Dec. 28, 2008: Backed by a four-point night from Dustin Byfuglien and a 19-save performance by Cristobal Huet, the Blackhawks establish a franchise record with their ninth straight win, a 4-1 victory over the Minnesota Wild at Excel Energy Center. Chicago's streak would hold at nine, the longest in the 82-year history of the franchise.



DATES TO REMEMBER

Jan. 1, 2009 — 40,818 fans jam into Wrigley Field to watch the Blackhawks and Red Wings battle in NHL Winter Classic 2009, in the first outdoor professional hockey game in Chicago and second overall in the United States. Chicago is defeated by Detroit, 4-1, in front of the franchise record crowd. The game draws an 11.8 overnight rating and a 21 share (12:00 to 3:15 CT) on NBC in Chicago and over 4.4 million U.S. viewers overall, making it the most-watched NHL game in almost 34 years, according to Nielsen Media Research.

Jan. 3, 2009 — Patrick Kane, Jonathan Toews and Brian Campbell are all voted onto the Western Conference's starting lineup for the NHL All-Star Game in Montreal on Jan. 25, marking the first time since fan voting began deciding All-Star starters in 1985-86 that the Blackhawks will have three starters in the mid-season classic. Kane and Toews finished first and second among Western Conference forwards while Campbell paced defencemen.

Feb. 19, 2009 — The Blackhawks are selected as one of four teams that will open the 2009-10 NHL regular season in Europe as part of "NHL Premiere 2009." Chicago will face off against the Florida Panthers in Helsinki, Finland in a home-and-home set on Oct. 2 and 3, 2009.

March 12, 2009 — The Blackhawks announce that season ticket prices for the 2009-10 season will not increase from 2008-09 season ticket package prices. The night before the announcement, Chicago hosts its 30th capacity crowd in 30 home dates this season, and 33rd consecutive dating back to the end of last season. The Blackhawks enter the final month the NHL's regular-season leading the league with an average of 22,395 fans per game.

April 3, 2009 — The Blackhawks defeat the Nashville Predators, 3-1, at the United Center, clinching a spot in the 2009 Stanley Cup Playoffs, marking the franchise's first postseason berth since 2002 and just its second in the last 11 years. A week later, Chicago locks up the fourth seed in the Western Conference, marking the first time the franchise will have home-ice advantage in the first round of the postseason since 1996.

April 8, 2009 — The Blackhawks shatter an all-time single-season attendance record when Laura Fontana-Vena of Elmhurst becomes the 835,972nd fan to pass through the turnstile before the

team's 39th of 40 home dates at the United Center during the 2008-09 season, surpassing the previous mark of 835,971 set in 1995-96. Chicago earns a point a 4-3 shootout loss against the Columbus Blue Jackets later that night, giving the team 100 on the season, marking the seventh time in franchise history a Blackhawks club has reached the century mark in points and first since the 1992-93 squad racked up 106.

April 12, 2009 — The Blackhawks close out their regular-season slate with a 3-0 shutout win over the defending Stanley Cup Champion Detroit Red Wings in front of 22,376 fans at the United Center; the Blackhawks finish the regular season establishing an NHL club record by attracting an average of 21,783 to their 40 home dates at United Center (not including the 40,818 who filled Wrigley Field for the Winter Classic on New Year's Day).

April 27, 2009 — Backed by a 43-save effort from goaltender Nikolai Khabibulin, the Blackhawks post a 4-1 road win over the Calgary Flames in Game 6 of the Western Conference Quarterfinals to clinch the series, 4-games-to-2, and earn a trip to the second round of the Stanley Cup Playoffs for the first time in 13 years. Comcast SportsNet delivers its highest Blackhawks rating ever that night, posting a 5.28 household rating, capping a six-game series that garnered close to one million Chicago TV households tuning in (946,576).

May 11, 2009 — The Blackhawks eliminate the Vancouver Canucks in Game 6 of the Western Conference Semifinals with a 7-5 victory in front of 22,687 fans at the United Center, lifting the franchise to its first berth in the conference finals in 14 years. Before the game the 1,000,000th fan, including regular season and playoffs, passes through the United Center's turnstiles for a Blackhawks game in 2008-09. The United Center's 46th capacity crowd in 46 home dates of the campaign witnesses Patrick Kane's first professional hat trick and a four-goal third period in the come from behind victory.

May 28, 2009 — Five years removed from being named the worst professional franchise by ESPN, the Blackhawks organization (Professional Sports Team of the Year) and Chairman Rocky Wirtz (Sports Executive of the Year) finish as finalists at the 2009 Sports Business Awards Gala, presented by Street & Smith's SportsBusiness Journal and

SportsBusiness Daily. The Blackhawks organization finishes in the top four of all professional sports teams in the major and minor leagues, in leagues whose central offices are located in North America. Wirtz, meanwhile, emerges from all executives who have a primary involvement in sports business and whose principal office is located in the United States to finish in the final four.

July 1, 2009 — For the second consecutive year, the Blackhawks make a major splash on the first day of NHL free agency when they sign right wing Marian Hossa, a four-time All-Star, to a 12-year contract and center John Madden, a two-time Stanley Cup Champion, to a four-year agreement.

July 2, 2009 — The Blackhawks finish first among Chicago professional sports organizations, and 21st overall, in ESPN The Magazine's 2009 Ultimate Standings. The seventh annual list measures how much MLB, NBA, NFL and NHL franchises give back to the fans in exchange for all the time, money and emotion the fans invest in them. The Blackhawks made the largest jump of any team from 2008 to 2009, rising from #88 last year after placing 118th in 2007.

July 14, 2009 — The Blackhawks promote Stan Bowman to the position of General Manager after Dale Tallon is reassigned to Senior Advisor, Hockey Operations. Bowman becomes the youngest General Manager in the National Hockey League and the ninth person in franchise history to hold the title. He and his father Scotty, currently a Blackhawks Senior Advisory, Hockey Operations, become the seventh father/son General Manager tandem in NHL history.

July 17-19, 2009 — The Blackhawks host their second annual Blackhawks Convention at the Hilton Chicago, still the first and only of its kind in the National Hockey League. For the second consecutive year, over 10,000 fans take part in the weekend's events, which include over 20 Q&A panels, numerous autograph and photo opportunities, an interactive area, live broadcasts on News/Talk 720 WGN Radio and Comcast SportsNet and many more exclusive events.



HISTORY OF THE BLACKHAWKS

1926-27 CHICAGO BLACKHAWKS 19-22-3, 41 POINTS, 3RD AMERICAN DIVISION

| GM | DATE | OPPONENT | RESULT | RECORD | GM | DATE | OPPONENT | RESULT | RECORD |
|----|-------|----------------|--------|---------|----|-------|----------------|--------|---------|
| 1 | 11/17 | TORONTO | W 4-1 | 1-0-0 | 40 | 03/15 | BOSTON | L 1-2 | 18-20-2 |
| 2 | 11/20 | BOSTON | W 5-1 | 2-0-0 | 41 | 03/17 | @ Pit. Pirates | L 2-6 | 18-21-2 |
| 3 | 11/24 | DETROIT | L 0-1 | 2-1-0 | 42 | 03/19 | PIT. PIRATES | W 3-2 | 19-21-2 |
| 4 | 11/27 | PIT. PIRATES | L 3-5 | 2-2-0 | 43 | 03/22 | DETROIT | T 3-3 | 19-21-3 |
| 5 | 11/30 | @ NY Rangers | L 3-4 | 2-3-0 | 44 | 03/25 | @ NY Rangers | L 0-4 | 19-22-3 |
| 6 | 12/01 | @ NY Americans | T 2-2 | 2-3-1 | | | | | |
| 7 | 12/04 | @ Mtl. Maroons | W 5-3 | 3-3-1 | | | | | |
| 8 | 12/07 | OTTAWA | L 2-3 | 3-4-1 | | | | | |
| 9 | 12/09 | @ Toronto | L 2-5 | 3-5-1 | | | | | |
| 10 | 12/11 | @ Montreal | W 3-0 | 4-5-1 | | | | | |
| 11 | 12/15 | NY RANGERS | W 6-2 | 5-5-1 | | | | | |
| 12 | 12/18 | NY AMERICANS | W 4-2 | 6-5-1 | | | | | |
| 13 | 12/22 | MONTREAL | L 1-3 | 6-6-1 | | | | | |
| 14 | 12/25 | DETROIT | W 2-0 | 7-6-1 | | | | | |
| 15 | 12/29 | MTL MAROONS | W 5-4 | 8-6-1 | | | | | |
| 16 | 01/01 | NY RANGERS | L 0-4 | 8-7-1 | | | | | |
| 17 | 01/04 | PIT. PIRATES | L 1-2 | 8-8-1 | | | | | |
| 18 | 01/08 | @ Pit. Pirates | W 4-0 | 9-8-1 | | | | | |
| 19 | 01/11 | @ Boston | L 3-6 | 9-9-1 | | | | | |
| 20 | 01/16 | @ NY Rangers | L 4-5 | 9-10-1 | | | | | |
| 21 | 01/19 | TORONTO | W 4-3 | 10-10-1 | | | | | |
| 22 | 01/22 | BOSTON | T 2-2 | 10-10-2 | | | | | |
| 23 | 01/27 | @ Pit. Pirates | L 2-4 | 10-11-2 | | | | | |
| 24 | 01/29 | @ Toronto | L 1-6 | 10-12-2 | | | | | |
| 25 | 02/01 | @ Detroit | L 3-4 | 10-13-2 | | | | | |
| 26 | 02/03 | @ Mtl. Maroons | L 0-3 | 10-14-2 | | | | | |
| 27 | 02/05 | @ Ottawa | L 1-2 | 10-15-2 | | | | | |
| 28 | 02/09 | OTTAWA | W 5-3 | 11-15-2 | | | | | |
| 29 | 02/11 | MONTREAL | W 6-1 | 12-15-2 | | | | | |
| 30 | 02/13 | @ NY Americans | L 1-2 | 12-16-2 | | | | | |
| 31 | 02/15 | @ Boston | L 0-3 | 12-17-2 | | | | | |
| 32 | 02/19 | @ Detroit | W 4-1 | 13-17-2 | | | | | |
| 33 | 02/23 | NY AMERICANS | W 3-1 | 14-17-2 | | | | | |
| 34 | 02/26 | MTL MAROONS | L 1-2 | 14-18-2 | | | | | |
| 35 | 03/01 | NY RANGERS | W 3-0 | 15-18-2 | | | | | |
| 36 | 03/03 | @ Montreal | L 1-7 | 15-19-2 | | | | | |
| 37 | 03/05 | @ Ottawa | W 2-1 | 16-19-2 | | | | | |
| 38 | 03/08 | @ Detroit | W 4-1 | 17-19-2 | | | | | |
| 39 | 03/13 | @ Boston | W 4-0 | 18-19-2 | | | | | |



| PLAYER | GP | G | A | PTS | PIM | PLAYER | GP | G | A | PTS | PIM |
|--------------------|----|----|----|-----|-----|--------------|----|---|---|-----|-----|
| IRVIN, DICK | 43 | 18 | 18 | 36 | 34 | DORATY, KEN | 20 | 0 | 0 | 0 | 0 |
| DYE, CECIL | 41 | 25 | 5 | 30 | 14 | LEHMAN, HUGH | 44 | 0 | 0 | 0 | 0 |
| MAC KAY, MICKEY | 34 | 14 | 8 | 22 | 23 | | | | | | |
| HAY, GEORGE | 35 | 14 | 8 | 22 | 12 | | | | | | |
| FRASER, GORDON | 44 | 14 | 6 | 20 | 89 | | | | | | |
| MC VEIGH, CHARLES | 43 | 12 | 4 | 16 | 23 | | | | | | |
| WILSON, CULLY | 39 | 8 | 4 | 12 | 40 | | | | | | |
| TRAPP, BOB | 44 | 4 | 2 | 6 | 92 | | | | | | |
| RODDEN, EDDIE | 19 | 3 | 3 | 6 | 0 | | | | | | |
| DUKOWSKI, DUKE | 34 | 3 | 2 | 5 | 22 | | | | | | |
| TRAUB, PERCY | 37 | 0 | 2 | 2 | 93 | | | | | | |
| RILEY, JIM | 15 | 0 | 2 | 2 | 14 | | | | | | |
| TOWNSEND, ART | 4 | 0 | 0 | 0 | 0 | | | | | | |
| MC FARLANE, GORDON | 1 | 0 | 0 | 0 | 0 | | | | | | |

| GOALIES | GP | W | L | T | MINS | GA | SO | AVG |
|--------------|----|----|----|---|------|-----|----|------|
| LEHMAN, HUGH | 44 | 19 | 22 | 3 | 2797 | 116 | 5 | 2.49 |

HISTORY OF THE BLACKHAWKS

1927-28 CHICAGO BLACKHAWKS

7-34-3, 17 POINTS, 5TH AMERICAN DIVISION

| GM | DATE | OPPONENT | RESULT | RECORD | GM | DATE | OPPONENT | RESULT | RECORD | | |
|----|-------|----------------|--------|--------|--------|------|----------|----------------|--------|-----|--------|
| 1 | 11/15 | @ Boston | T | 1-1 | 0-0-1 | 38 | 03/01 | @ Mil. Maroons | L | 3-6 | 7-28-3 |
| 2 | 11/17 | @ Mil. Maroons | W | 3-2 | 1-0-1 | 39 | 03/03 | @ Ottawa | L | 1-3 | 7-29-3 |
| 3 | 11/19 | @ Toronto | L | 2-4 | 1-1-1 | 40 | 03/10 | @ Pit. Pirates | L | 2-5 | 7-30-3 |
| 4 | 11/23 | OTTAWA | L | 0-2 | 1-2-1 | 41 | 03/12 | PIT. PIRATES | L | 1-2 | 7-31-3 |
| 5 | 11/26 | DETROIT | T | 0-0 | 1-2-2 | 42 | 03/15 | BOSTON | L | 1-3 | 7-32-3 |
| 6 | 11/30 | MONTREAL | L | 2-5 | 1-3-2 | 43 | 03/17 | DETROIT | L | 0-7 | 7-33-3 |
| 7 | 12/01 | @ Detroit | L | 1-3 | 1-4-2 | 44 | 03/21 | NY RANGERS | L | 1-6 | 7-34-3 |
| 8 | 12/03 | NY RANGERS | W | 4-2 | 2-4-2 | | | | | | |
| 9 | 12/07 | NY AMERICANS | L | 1-2 | 2-5-2 | | | | | | |
| 10 | 12/10 | BOSTON | L | 0-2 | 2-6-2 | | | | | | |
| 11 | 12/14 | TORONTO | L | 2-4 | 2-7-2 | | | | | | |
| 12 | 12/17 | @ Pit. Pirates | W | 5-2 | 3-7-2 | | | | | | |
| 13 | 12/18 | @ NY Americans | L | 0-2 | 3-8-2 | | | | | | |
| 14 | 12/22 | @ Montreal | L | 2-5 | 3-9-2 | | | | | | |
| 15 | 12/25 | @ NY Rangers | L | 0-2 | 3-10-2 | | | | | | |
| 16 | 12/28 | MTL. MAROONS | L | 3-4 | 3-11-2 | | | | | | |
| 17 | 01/02 | TORONTO | L | 1-4 | 3-12-2 | | | | | | |
| 18 | 01/04 | MONTREAL | L | 1-3 | 3-13-2 | | | | | | |
| 19 | 01/08 | @ NY Rangers | L | 0-5 | 3-14-2 | | | | | | |
| 20 | 01/10 | @ Boston | L | 1-3 | 3-15-2 | | | | | | |
| 21 | 01/12 | @ Pit. Pirates | L | 0-2 | 3-16-2 | | | | | | |
| 22 | 01/16 | PIT. PIRATES | L | 1-2 | 3-17-2 | | | | | | |
| 23 | 01/18 | DETROIT | W | 2-0 | 4-17-2 | | | | | | |
| 24 | 01/21 | BOSTON | T | 1-1 | 4-17-3 | | | | | | |
| 25 | 01/24 | @ Montreal | L | 0-10 | 4-18-3 | | | | | | |
| 26 | 01/26 | @ Ottawa | L | 6-9 | 4-19-3 | | | | | | |
| 27 | 01/28 | @ Toronto | L | 1-4 | 4-20-3 | | | | | | |
| 28 | 01/29 | DETROIT | L | 2-4 | 4-21-3 | | | | | | |
| 29 | 02/05 | @ NY Americans | W | 6-0 | 5-21-3 | | | | | | |
| 30 | 02/08 | PIT. PIRATES | L | 1-2 | 5-22-3 | | | | | | |
| 31 | 02/10 | MTL. MAROONS | L | 2-3 | 5-23-3 | | | | | | |
| 32 | 02/12 | @ NY Rangers | W | 3-0 | 6-23-3 | | | | | | |
| 33 | 02/14 | @ Boston | L | 0-1 | 6-24-3 | | | | | | |
| 34 | 02/19 | @ Detroit | W | 2-1 | 7-24-3 | | | | | | |
| 35 | 02/22 | OTTAWA | L | 2-3 | 7-25-3 | | | | | | |
| 36 | 02/25 | NY RANGERS | L | 0-1 | 7-26-3 | | | | | | |
| 37 | 02/28 | NY AMERICANS | L | 1-2 | 7-27-3 | | | | | | |

| PLAYER | GP | G | A | PTS | PIM | PLAYER | GP | G | A | PTS | PIM |
|------------------|----|----|---|-----|-----|-------------------|----|---|---|-----|-----|
| KEATS, DUKE | 32 | 14 | 8 | 22 | 55 | HOFFINGER, VIC | 15 | 0 | 1 | 1 | 18 |
| MAC KAY, MICKEY | 36 | 17 | 4 | 21 | 23 | STANLEY, BARNEY | 2 | 0 | 0 | 0 | 0 |
| MCVEIGH, CHARLES | 39 | 6 | 7 | 13 | 10 | DYE, CECIL | 10 | 0 | 0 | 0 | 0 |
| ARBOUR, TY | 32 | 5 | 5 | 10 | 32 | GARDINER, CHARLES | 40 | 0 | 0 | 0 | 0 |
| WENTWORTH, CY | 43 | 5 | 5 | 10 | 31 | LEHMAN, HUGH | 4 | 0 | 0 | 0 | 0 |
| IRVIN, DICK | 12 | 5 | 4 | 9 | 14 | | | | | | |
| DENNENY, CORBETT | 18 | 5 | 0 | 5 | 12 | | | | | | |
| BROWNE, CECIL | 12 | 2 | 0 | 2 | 4 | | | | | | |
| MC CALMON, EDDIE | 21 | 2 | 0 | 2 | 8 | | | | | | |
| MILLER, EARL | 21 | 1 | 1 | 2 | 32 | | | | | | |
| TAYLOR, RALPH | 22 | 1 | 1 | 2 | 39 | | | | | | |
| MORAN, AMBY | 21 | 1 | 1 | 2 | 14 | | | | | | |
| FRASER, GORDON | 11 | 1 | 1 | 2 | 10 | | | | | | |
| TRAPP, BOB | 34 | 0 | 2 | 2 | 37 | | | | | | |
| RODDEN, EDDIE | 9 | 0 | 2 | 2 | 6 | | | | | | |
| GRAHAM, TED | 19 | 1 | 0 | 1 | 8 | | | | | | |
| WASNIE, NICK | 15 | 1 | 0 | 1 | 22 | | | | | | |
| LA FRANCE, LEO | 14 | 1 | 0 | 1 | 4 | | | | | | |

| GOALIES | GP | W | L | T | MINS | GA | SO | AVG |
|-------------------|----|---|----|---|------|-----|----|------|
| GARDINER, CHARLES | 40 | 6 | 32 | 2 | 2420 | 114 | 3 | 2.83 |
| LEHMAN, HUGH | 4 | 1 | 2 | 1 | 250 | 20 | 1 | 4.8 |

HISTORY



HISTORY OF THE BLACKHAWKS

1928-29 CHICAGO BLACKHAWKS 7-29-8, 22 POINTS, 5TH AMERICAN DIVISION

| GM | DATE | OPPONENT | RESULT | RECORD | GM | DATE | OPPONENT | RESULT | RECORD |
|----|-------|----------------|--------|--------|----|-------|----------------|--------|--------|
| 1 | 11/15 | @ Toronto | L 0-2 | 0-1-0 | 40 | 03/05 | @ Pit. Pirates | L 2-3 | 6-28-6 |
| 2 | 11/17 | @ Mil. Maroons | L 2-4 | 0-2-0 | 41 | 03/07 | TORONTO* | T 1-1 | 6-28-7 |
| 3 | 11/20 | PIT. PIRATES | L 0-2 | 0-3-0 | 42 | 03/10 | PIT. PIRATES* | W 1-0 | 7-28-7 |
| 4 | 11/22 | NY RANGERS | L 1-2 | 0-4-0 | 43 | 03/12 | @ Boston | L 1-11 | 7-29-7 |
| 5 | 11/25 | BOSTON | T 1-1 | 0-4-1 | 44 | 03/14 | @ NY Rangers | T 1-1 | 7-29-8 |
| 6 | 11/29 | @ NY Rangers | L 1-2 | 0-5-1 | | | | | |
| 7 | 12/01 | @ Pit. Pirates | W 3-2 | 1-5-1 | | | | | |
| 8 | 12/06 | @ Ottawa | L 0-2 | 1-6-1 | | | | | |
| 9 | 12/08 | @ Montreal | L 1-2 | 1-7-1 | | | | | |
| 10 | 12/11 | OTTAWA | W 2-1 | 2-7-1 | | | | | |
| 11 | 12/16 | NY AMERICANS | L 0-1 | 2-8-1 | | | | | |
| 12 | 12/18 | MONTREAL | L 0-5 | 2-9-1 | | | | | |
| 13 | 12/25 | @ Boston | W 2-1 | 3-9-1 | | | | | |
| 14 | 12/27 | @ NY Americans | W 2-0 | 4-9-1 | | | | | |
| 15 | 12/30 | @ Detroit | L 1-3 | 4-10-1 | | | | | |
| 16 | 01/01 | DETROIT | L 1-2 | 4-11-1 | | | | | |
| 17 | 01/03 | TORONTO | L 0-2 | 4-12-1 | | | | | |
| 18 | 01/06 | DETROIT | L 1-3 | 4-13-1 | | | | | |
| 19 | 01/08 | @ Pit. Pirates | L 0-1 | 4-14-1 | | | | | |
| 20 | 01/10 | MTL. MAROONS | T 1-1 | 4-14-2 | | | | | |
| 21 | 01/13 | PIT. PIRATES | T 1-1 | 4-14-3 | | | | | |
| 22 | 01/15 | @ Montreal | L 0-1 | 4-15-3 | | | | | |
| 23 | 01/17 | @ NY Rangers | L 0-1 | 4-16-3 | | | | | |
| 24 | 01/20 | BOSTON | L 0-2 | 4-17-3 | | | | | |
| 25 | 01/22 | @ Ottawa | T 1-1 | 4-17-4 | | | | | |
| 26 | 01/26 | @ Toronto | L 0-2 | 4-18-4 | | | | | |
| 27 | 01/29 | @ Boston | L 1-4 | 4-19-4 | | | | | |
| 28 | 01/31 | @ Mil. Maroons | L 0-2 | 4-20-4 | | | | | |
| 29 | 02/03 | NY RANGERS# | L 2-3 | 4-21-4 | | | | | |
| 30 | 02/05 | @ Detroit | W 1-0 | 5-21-4 | | | | | |
| 31 | 02/07 | @ NY Americans | L 0-1 | 5-22-4 | | | | | |
| 32 | 02/10 | NY AMERICANS* | L 0-1 | 5-23-4 | | | | | |
| 33 | 02/14 | MONTREAL* | L 0-1 | 5-24-4 | | | | | |
| 34 | 02/17 | BOSTON* | L 0-3 | 5-25-4 | | | | | |
| 35 | 02/21 | OTTAWA# | L 0-3 | 5-26-4 | | | | | |
| 36 | 02/23 | DETROIT## | T 0-0 | 5-26-5 | | | | | |
| 37 | 02/26 | @ Detroit | L 0-3 | 5-27-5 | | | | | |
| 38 | 02/28 | NY RANGERS# | L 0-0 | 5-27-6 | | | | | |
| 39 | 03/02 | MTL. MAROONS** | W 2-1 | 6-27-6 | | | | | |

Games moved to Detroit due to building conflicts.
 ## Bad ice in Chicago on 2/24, game moved to Detroit on 2/23.
 * Games moved to Fort Erie, Ontario due to building conflicts.
 ** Games moved to Windsor, Ontario due to building conflicts.

| PLAYER | GP | G | A | PTS | PIM | PLAYER | GP | G | A | PTS | PIM |
|-----------------|----|----|---|-----|-----|-------------------|----|---|---|-----|-----|
| RIPLEY, VIC | 39 | 11 | 2 | 13 | 31 | GARDINER, HERB | 5 | 0 | 0 | 0 | 0 |
| GOTTSELIG, JOHN | 44 | 5 | 3 | 8 | 26 | GARDINER, CHARLES | 44 | 0 | 0 | 0 | 2 |
| IRVIN, DICK | 39 | 6 | 1 | 7 | 30 | | | | | | |
| ARBOUR, TY | 44 | 3 | 4 | 7 | 32 | | | | | | |
| MARCH, HAROLD | 35 | 3 | 3 | 6 | 6 | | | | | | |
| COUTURE, ROSIE | 43 | 1 | 3 | 4 | 22 | | | | | | |
| WENTWORTH, CY | 44 | 2 | 1 | 3 | 44 | | | | | | |
| MC KINNON, ALEX | 44 | 1 | 1 | 2 | 56 | | | | | | |
| MILLER, EARL | 17 | 1 | 1 | 2 | 24 | | | | | | |
| LOUGHLIN, CLEM | 24 | 0 | 1 | 1 | 16 | | | | | | |
| KEATS, DUKE | 3 | 0 | 1 | 1 | 0 | | | | | | |
| TAYLOR, RALPH | 38 | 0 | 0 | 0 | 56 | | | | | | |
| BURNS, BOBBY | 6 | 0 | 0 | 0 | 6 | | | | | | |
| HOFFINGER, VIC | 10 | 0 | 0 | 0 | 12 | | | | | | |
| LESIEUR, ART | 2 | 0 | 0 | 0 | 0 | | | | | | |

| GOALIES | GP | W | L | T | MINS | GA | SO | AVG |
|-------------------|----|---|----|---|------|----|----|------|
| GARDINER, CHARLES | 44 | 7 | 29 | 8 | 2758 | 85 | 5 | 1.85 |

HISTORY OF THE BLACKHAWKS

1929-30 CHICAGO BLACKHAWKS

21-18-5, 47 POINTS, 2ND AMERICAN DIVISION

| GM | DATE | OPPONENT | RESULT | RECORD | GM | DATE | OPPONENT | RESULT | RECORD |
|----|-------|--------------------|--------|--------|----|------------------------|--------------------|--------|--------|
| 1 | 11/14 | @ Toronto | T | 2-2 | 38 | 03/02 | PIT. PIRATES | W | 3-0 |
| 2 | 11/16 | Montreal | T | 4-4 | 39 | 03/04 | NY RANGERS | T | 2-2 |
| 3 | 11/19 | @ NY Americans | W | 5-1 | 40 | 03/08 | @ Pit. Pirates (B) | W | 4-3 |
| 4 | 11/21 | OTTAWA | L | 5-6 | 41 | 03/09 | @ NY Americans | L | 2-5 |
| 5 | 11/24 | DETROIT | W | 4-0 | 42 | 03/11 | @ Boston | L | 3-4 |
| 6 | 11/28 | NY RANGERS | L | 2-3 | 43 | 03/13 | BOSTON | W | 3-2 |
| 7 | 12/01 | BOSTON | W | 3-1 | 44 | 03/18 | TORONTO | W | 4-1 |
| 8 | 12/05 | @ Pit. Pirates | W | 5-2 | | | | | |
| 9 | 12/08 | NY Americans | W | 4-2 | A | at Atlantic City. | | | |
| 10 | 12/12 | MTL. MAROONS | W | 4-3 | B | at Fort Erie, Ontario. | | | |
| 11 | 12/15 | PIT. PIRATES | W | 3-1 | | | | | |
| 12 | 12/19 | @ Detroit | L | 3-4 | | | | | |
| 13 | 12/21 | @ Boston | L | 1-4 | | | | | |
| 14 | 12/22 | @ NY Rangers | L | 1-3 | | | | | |
| 15 | 12/24 | @ Ottawa | W | 3-1 | | | | | |
| 16 | 12/26 | @ Mtl. Maroons | W | 4-3 | | | | | |
| 17 | 12/29 | TORONTO | L | 3-4 | | | | | |
| 18 | 01/01 | MONTREAL | L | 2-3 | | | | | |
| 19 | 01/05 | DETROIT | L | 0-4 | | | | | |
| 20 | 01/09 | @ Detroit | T | 1-1 | | | | | |
| 21 | 01/12 | NY RANGERS | W | 2-1 | | | | | |
| 22 | 01/14 | PIT. PIRATES | W | 6-2 | | | | | |
| 23 | 01/16 | BOSTON | W | 2-1 | | | | | |
| 24 | 01/19 | @ NY Rangers | L | 1-4 | | | | | |
| 25 | 01/21 | @ Boston | L | 1-5 | | | | | |
| 26 | 01/25 | @ Pit. Pirates (A) | W | 5-2 | | | | | |
| 27 | 01/28 | @ Ottawa | W | 2-1 | | | | | |
| 28 | 01/30 | @ Montreal | L | 0-1 | | | | | |
| 29 | 02/01 | @ Toronto | L | 0-6 | | | | | |
| 30 | 02/02 | @ Detroit | W | 4-1 | | | | | |
| 31 | 02/06 | MTL. MAROONS | W | 3-2 | | | | | |
| 32 | 02/16 | MONTREAL | L | 1-2 | | | | | |
| 33 | 02/18 | NY AMERICANS | L | 4-6 | | | | | |
| 34 | 02/20 | OTTAWA | L | 2-5 | | | | | |
| 35 | 02/23 | DETROIT | L | 1-2 | | | | | |
| 36 | 02/25 | @ Mtl. Maroons | W | 2-0 | | | | | |
| 37 | 02/27 | @ NY Rangers | T | 1-1 | | | | | |



| PLAYER | GP | G | A | PTS | PIM | PLAYER | GP | G | A | PTS | PIM |
|-----------------|----|----|----|-----|-----|-------------------|----|---|---|-----|-----|
| COOK, TOM | 41 | 14 | 16 | 30 | 16 | BOSTRUM, HELGE | 21 | 0 | 1 | 1 | 8 |
| GOTTSELIG, JOHN | 39 | 21 | 4 | 25 | 28 | GARDINER, CHARLES | 44 | 0 | 0 | 0 | 0 |
| SOMERS, ART | 44 | 11 | 13 | 24 | 74 | | | | | | |
| ARBOUR, TY | 42 | 10 | 8 | 18 | 26 | | | | | | |
| DUKOWSKI, DUKE | 44 | 7 | 10 | 17 | 42 | | | | | | |
| MILLER, EARL | 28 | 11 | 5 | 16 | 50 | | | | | | |
| RIPLEY, VIC | 38 | 8 | 8 | 16 | 33 | | | | | | |
| COUTURE, ROSIE | 43 | 8 | 8 | 16 | 63 | | | | | | |
| INGRAM, FRANK | 35 | 6 | 10 | 16 | 28 | | | | | | |
| MARCH, HAROLD | 43 | 8 | 7 | 15 | 48 | | | | | | |
| ADAMS, STEWART | 26 | 4 | 6 | 10 | 16 | | | | | | |
| WENTWORTH, CY | 37 | 3 | 4 | 7 | 28 | | | | | | |
| ABEL, CLARENCE | 38 | 3 | 3 | 6 | 42 | | | | | | |
| GRAHAM, TED | 26 | 1 | 2 | 3 | 23 | | | | | | |
| TAYLOR, RALPH | 17 | 1 | 0 | 1 | 42 | | | | | | |
| BURNS, BOBBY | 11 | 1 | 0 | 1 | 2 | | | | | | |

| GOALIES | GP | W | L | T | MINS | GA | SO | AVG |
|-------------------|----|----|----|---|------|-----|----|------|
| GARDINER, CHARLES | 44 | 21 | 18 | 5 | 2750 | 111 | 3 | 2.42 |



HISTORY OF THE BLACKHAWKS

1930-31 CHICAGO BLACKHAWKS 24-17-3, 51 POINTS, 2ND AMERICAN DIVISION

| GM | DATE | OPPONENT | RESULT | RECORD | GM | DATE | OPPONENT | RESULT | RECORD |
|----|-------|-----------------|--------|---------|----|-------|-----------------|--------|---------|
| 1 | 11/16 | NY RANGERS | T 1-1 | 0-0-1 | 40 | 03/12 | BOSTON | W 3-2 | 22-15-3 |
| 2 | 11/20 | BOSTON | W 1-0 | 1-0-1 | 41 | 03/15 | TORONTO | L 1-2 | 22-16-3 |
| 3 | 11/23 | MONTREAL | W 3-0 | 2-0-1 | 42 | 03/17 | @ Phil. Quakers | W 4-0 | 23-16-3 |
| 4 | 11/25 | @ Boston | W 4-3 | 3-0-1 | 43 | 03/19 | @ Toronto | L 2-8 | 23-17-3 |
| 5 | 11/27 | @ NY Rangers | W 4-0 | 4-0-1 | 44 | 03/22 | @ Detroit | W 2-1 | 24-17-3 |
| 6 | 11/29 | @ Ottawa | W 3-0 | 5-0-1 | | | | | |
| 7 | 12/02 | @ Mtl. Maroons | L 1-2 | 5-1-1 | | | | | |
| 8 | 12/04 | NY AMERICANS | W 4-2 | 6-1-1 | | | | | |
| 9 | 12/07 | DETROIT | W 3-2 | 7-1-1 | | | | | |
| 10 | 12/09 | @ Detroit | L 0-1 | 7-2-1 | | | | | |
| 11 | 12/14 | MTL. MAROONS | L 0-2 | 7-3-1 | | | | | |
| 12 | 12/16 | OTTAWA | W 4-2 | 8-3-1 | | | | | |
| 13 | 12/18 | @ Montreal | T 0-0 | 8-3-2 | | | | | |
| 14 | 12/20 | @ Toronto | L 1-3 | 8-4-2 | | | | | |
| 15 | 12/23 | @ Phil. Quakers | W 3-2 | 9-4-2 | | | | | |
| 16 | 12/28 | TORONTO | L 2-3 | 9-5-2 | | | | | |
| 17 | 01/01 | PHIL. QUAKERS | W 10-3 | 10-5-2 | | | | | |
| 18 | 01/04 | DETROIT | L 1-2 | 10-6-2 | | | | | |
| 19 | 01/06 | @ Boston | L 2-5 | 10-7-2 | | | | | |
| 20 | 01/08 | @ Phil. Quakers | W 4-0 | 11-7-2 | | | | | |
| 21 | 01/11 | @ NY Rangers | W 2-0 | 12-7-2 | | | | | |
| 22 | 01/13 | @ NY Americans | W 1-0 | 13-7-2 | | | | | |
| 23 | 01/15 | BOSTON | W 2-0 | 14-7-2 | | | | | |
| 24 | 01/18 | NY RANGERS | W 2-1 | 15-7-2 | | | | | |
| 25 | 01/22 | PHIL. QUAKERS | W 5-2 | 16-7-2 | | | | | |
| 26 | 01/25 | MTL. MAROONS | L 2-3 | 16-8-2 | | | | | |
| 27 | 02/01 | MONTREAL | L 2-4 | 16-9-2 | | | | | |
| 28 | 02/05 | PHIL. QUAKERS | W 6-1 | 17-9-2 | | | | | |
| 29 | 02/08 | @ NY Rangers | W 3-2 | 18-9-2 | | | | | |
| 30 | 02/10 | @ Boston | L 1-2 | 18-10-2 | | | | | |
| 31 | 02/12 | @ Ottawa | W 3-2 | 19-10-2 | | | | | |
| 32 | 02/15 | NY RANGERS | L 1-2 | 19-11-2 | | | | | |
| 33 | 02/20 | DETROIT | L 4-5 | 19-12-2 | | | | | |
| 34 | 02/22 | @ Detroit | T 1-1 | 19-12-3 | | | | | |
| 35 | 02/24 | @ Mtl. Maroons | L 2-3 | 19-13-3 | | | | | |
| 36 | 03/01 | OTTAWA | W 5-0 | 20-13-3 | | | | | |
| 37 | 03/05 | NY AMERICANS | W 1-0 | 21-13-3 | | | | | |
| 38 | 03/08 | @ NY Americans | L 1-2 | 21-14-3 | | | | | |
| 39 | 03/10 | @ Montreal | L 1-2 | 21-15-3 | | | | | |



| PLAYER | GP | G | A | PTS | PIM | PLAYER | GP | G | A | PTS | PIM |
|--------------------|----|----|----|-----|-----|-------------------|----|---|---|-----|-----|
| GOTTSELIG, JOHN | 42 | 20 | 12 | 32 | 14 | JENKINS, ROGER | 10 | 0 | 1 | 1 | 2 |
| COOK, TOM | 44 | 15 | 14 | 29 | 34 | VOKES, ED | 5 | 0 | 0 | 0 | 0 |
| INGRAM, FRANK | 44 | 17 | 4 | 21 | 37 | GARDINER, CHARLES | 44 | 0 | 0 | 0 | 0 |
| COUTURE, ROSIE | 44 | 8 | 11 | 19 | 30 | | | | | | |
| ADAMS, STEWART | 36 | 5 | 13 | 18 | 18 | | | | | | |
| MARCH, HAROLD | 44 | 11 | 6 | 17 | 36 | | | | | | |
| DESJARDINS, VICTOR | 38 | 3 | 12 | 15 | 11 | | | | | | |
| RIPLEY, VIC | 39 | 8 | 4 | 12 | 9 | | | | | | |
| ROMNES, ELWYN | 30 | 5 | 7 | 12 | 8 | | | | | | |
| SOMERS, ART | 33 | 3 | 6 | 9 | 33 | | | | | | |
| WENTWORTH, CY | 44 | 4 | 4 | 8 | 12 | | | | | | |
| MILLER, EARL | 19 | 3 | 4 | 7 | 8 | | | | | | |
| GRAHAM, TED | 44 | 0 | 7 | 7 | 38 | | | | | | |
| ARBOUR, TY | 41 | 3 | 3 | 6 | 12 | | | | | | |
| BOSTRUM, HELGE | 38 | 2 | 2 | 4 | 32 | | | | | | |
| DUKOWSKI, DUKE | 25 | 1 | 3 | 4 | 28 | | | | | | |
| ABEL, CLARENCE | 43 | 0 | 1 | 1 | 45 | | | | | | |

| GOALIES | GP | W | L | T | MINS | GA | SO | AVG |
|-------------------|----|----|----|---|------|----|----|------|
| GARDINER, CHARLES | 44 | 24 | 17 | 3 | 2710 | 78 | 12 | 1.72 |

HISTORY OF THE BLACKHAWKS

1931-32 CHICAGO BLACKHAWKS 18-19-11, 47 POINTS, 2ND AMERICAN DIVISION

| GM | DATE | OPPONENT | RESULT | RECORD | GM | DATE | OPPONENT | RESULT | RECORD |
|----|-------|----------------|--------|----------|----|-------|----------------|--------|----------|
| 1 | 11/12 | @ Toronto | W 2-1 | 1-0-0 | 38 | 02/24 | MTL. MAROONS | W 3-1 | 14-14-10 |
| 2 | 11/15 | NY AMERICANS | T 1-1 | 1-0-1 | 39 | 02/27 | @ Toronto | L 2-4 | 14-15-10 |
| 3 | 11/18 | TORONTO | T 1-1 | 1-0-2 | 40 | 03/01 | @ Mtl. Maroons | L 0-1 | 14-16-10 |
| 4 | 11/22 | MTL. MAROONS | W 4-2 | 2-0-2 | 41 | 03/04 | NY AMERICANS | W 6-1 | 15-16-10 |
| 5 | 11/24 | @ NY Rangers | T 1-1 | 2-0-3 | 42 | 03/06 | NY RANGERS | W 4-3 | 16-16-10 |
| 6 | 11/26 | @ Boston | L 0-1 | 2-1-3 | 43 | 03/08 | @ NY Rangers | L 1-6 | 16-17-10 |
| 7 | 11/29 | NY RANGERS | L 0-5 | 2-2-3 | 44 | 03/10 | @ Boston | W 3-2 | 17-17-10 |
| 8 | 12/02 | MONTREAL | W 2-1 | 3-2-3 | 45 | 03/12 | @ Montreal | L 0-1 | 17-18-10 |
| 9 | 12/06 | @ NY Americans | L 0-2 | 3-3-3 | 46 | 03/16 | DETROIT | T 1-1 | 17-18-11 |
| 10 | 12/08 | @ Montreal | T 1-1 | 3-3-4 | 47 | 03/19 | @ Toronto | L 3-11 | 17-19-11 |
| 11 | 12/13 | BOSTON | L 0-3 | 3-4-4 | 48 | 03/20 | BOSTON | W 1-0 | 18-19-11 |
| 12 | 12/16 | DETROIT | W 4-1 | 4-4-4 | | | | | |
| 13 | 12/17 | @ Detroit | L 1-4 | 4-5-4 | | | | | |
| 14 | 12/20 | TORONTO | W 1-0 | 5-5-4 | | | | | |
| 15 | 12/22 | @ Mtl. Maroons | T 1-1 | 5-5-5 | | | | | |
| 16 | 12/27 | @ NY Rangers | L 1-3 | 5-5-5 | | | | | |
| 17 | 12/29 | @ Boston | T 3-3 | 5-6-6 | | | | | |
| 18 | 01/01 | NY AMERICANS | W 3-2 | 6-6-6 | | | | | |
| 19 | 01/03 | NY RANGERS | T 1-1 | 6-6-7 | | | | | |
| 20 | 01/06 | DETROIT | W 4-2 | 7-6-7 | | | | | |
| 21 | 01/10 | BOSTON | T 1-1 | 7-6-8 | | | | | |
| 22 | 01/13 | MONTREAL | L 1-2 | 7-7-8 | | | | | |
| 23 | 01/14 | @ Detroit | T 0-2 | 7-8-8 | | | | | |
| 24 | 01/17 | MTL. MAROONS | T 3-3 | 7-8-9 | | | | | |
| 25 | 01/19 | @ Boston | W 3-2 | 8-8-9 | | | | | |
| 26 | 01/21 | @ NY Americans | W 1-0 | 9-8-9 | | | | | |
| 27 | 01/23 | @ Mtl. Maroons | T 3-3 | 9-8-10 | | | | | |
| 28 | 01/27 | DETROIT | W 2-1 | 10-8-10 | | | | | |
| 29 | 01/28 | @ Detroit | T 2-4 | 10-9-10 | | | | | |
| 30 | 01/31 | NY RANGERS | L 0-3 | 10-10-10 | | | | | |
| 31 | 02/03 | TORONTO | W 7-0 | 11-10-10 | | | | | |
| 32 | 02/07 | @ NY Rangers | L 0-1 | 11-11-10 | | | | | |
| 33 | 02/09 | @ NY Americans | W 3-1 | 12-11-10 | | | | | |
| 34 | 02/11 | @ Montreal | L 1-4 | 12-12-10 | | | | | |
| 35 | 02/14 | @ Detroit | L 1-3 | 12-13-10 | | | | | |
| 36 | 02/17 | MONTREAL | L 1-3 | 12-14-10 | | | | | |
| 37 | 02/20 | BOSTON | W 2-1 | 13-14-10 | | | | | |



| PLAYER | GP | G | A | PTS | PIM | PLAYER | GP | G | A | PTS | PIM |
|-----------------|----|----|----|-----|-----|-------------------|----|---|---|-----|-----|
| GOTTSELIG, JOHN | 44 | 13 | 15 | 28 | 28 | MILLER, EARL | 9 | 0 | 0 | 0 | 0 |
| COOK, TOM | 48 | 12 | 13 | 25 | 36 | GARDINER, CHARLES | 48 | 0 | 0 | 0 | 0 |
| MARCH, HAROLD | 48 | 12 | 10 | 22 | 59 | CUDE, WILF | 1 | 0 | 0 | 0 | 0 |
| THOMPSON, PAUL | 48 | 8 | 14 | 22 | 34 | | | | | | |
| RIPLEY, VIC | 46 | 12 | 6 | 18 | 47 | | | | | | |
| COUTURE, ROSIE | 48 | 9 | 9 | 18 | 8 | | | | | | |
| WENTWORTH, CY | 48 | 3 | 10 | 13 | 30 | | | | | | |
| LOWREY, GERRY | 48 | 8 | 3 | 11 | 32 | | | | | | |
| ABEL, CLARENCE | 48 | 3 | 3 | 6 | 34 | | | | | | |
| HOLMES, LOUIS | 41 | 2 | 4 | 6 | 6 | | | | | | |
| BOUCHER, GEORGE | 43 | 1 | 5 | 6 | 50 | | | | | | |
| ADAMS, STEWART | 26 | 0 | 5 | 5 | 26 | | | | | | |
| INGRAM, FRANK | 19 | 1 | 2 | 3 | 4 | | | | | | |
| GRAHAM, TED | 48 | 0 | 3 | 3 | 40 | | | | | | |
| ROMNES, ELWYN | 18 | 1 | 0 | 1 | 6 | | | | | | |
| SHEA, PAT | 10 | 1 | 0 | 1 | 0 | | | | | | |
| COULTER, ART | 14 | 0 | 1 | 1 | 23 | | | | | | |
| BOSTRUM, HELGE | 13 | 0 | 0 | 0 | 4 | | | | | | |

| GOALIES | GP | W | L | T | MINS | GA | SO | AVG |
|-------------------|----|----|----|----|------|----|----|-------|
| GARDINER, CHARLES | 48 | 18 | 19 | 11 | 2989 | 92 | 4 | 1.85 |
| CUDE, WILF | 1 | 0 | 1 | 0 | 41 | 9 | 0 | 13.17 |

HISTORY



HISTORY OF THE BLACKHAWKS

1932-33 CHICAGO BLACKHAWKS 16-20-12, 44 POINTS, 4TH AMERICAN DIVISION

| GM | DATE | OPPONENT | RESULT | RECORD | GM | DATE | OPPONENT | RESULT | RECORD |
|----|-------|----------------|--------|----------|----|-------|----------------|--------|----------|
| 1 | 11/10 | @ Detroit | L 1-3 | 0-1-0 | 40 | 02/26 | NY RANGERS | L 1-4 | 14-16-10 |
| 2 | 11/13 | NY AMERICANS | T 1-1 | 0-1-1 | 41 | 03/02 | NY AMERICANS | W 3-2 | 15-16-10 |
| 3 | 11/17 | TORONTO | W 3-1 | 1-1-1 | 42 | 03/05 | TORONTO | L 1-2 | 15-17-10 |
| 4 | 11/20 | MONTREAL | W 2-1 | 2-1-1 | 43 | 03/07 | OTTAWA | W 5-1 | 16-17-10 |
| 5 | 11/22 | @ Boston | L 1-5 | 2-2-1 | 44 | 03/09 | @ Ottawa | T 3-3 | 16-17-11 |
| 6 | 11/24 | @ NY Rangers | T 1-1 | 2-2-2 | 45 | 03/11 | @ Mil. Maroons | L 2-6 | 16-18-11 |
| 7 | 11/26 | @ Montreal | L 1-2 | 2-3-2 | 46 | 03/14 | @ Boston (A) | L 0-1 | 16-19-11 |
| 8 | 11/29 | @ Ottawa | L 1-3 | 2-4-2 | 47 | 03/19 | DETROIT | L 2-4 | 16-20-11 |
| 9 | 12/04 | NY RANGERS | W 4-3 | 3-4-2 | 48 | 03/23 | @ Toronto | T 2-2 | 16-20-12 |
| 10 | 12/06 | OTTAWA | T 1-1 | 3-4-3 | | | | | |
| 11 | 12/08 | DETROIT | W 3-1 | 4-4-3 | | | | | |
| 12 | 12/11 | MTL. MAROONS | T 2-2 | 4-4-4 | | | | | |
| 13 | 12/15 | BOSTON | L 0-1 | 4-5-4 | | | | | |
| 14 | 12/18 | @ NY Americans | T 0-0 | 4-5-5 | | | | | |
| 15 | 12/22 | @ Mil. Maroons | W 4-1 | 5-5-5 | | | | | |
| 16 | 12/24 | @ Toronto | W 2-1 | 6-5-5 | | | | | |
| 17 | 12/25 | @ Detroit | L 0-4 | 6-6-5 | | | | | |
| 18 | 12/27 | TORONTO | L 3-4 | 6-7-5 | | | | | |
| 19 | 01/01 | MONTREAL | W 4-1 | 7-7-5 | | | | | |
| 20 | 01/05 | BOSTON | T 0-0 | 7-7-6 | | | | | |
| 21 | 01/08 | MTL. MAROONS | W 4-3 | 8-7-6 | | | | | |
| 22 | 01/10 | @ NY Americans | L 1-3 | 8-8-6 | | | | | |
| 23 | 01/12 | @ Montreal | L 2-4 | 8-9-6 | | | | | |
| 24 | 01/15 | NY RANGERS | L 0-5 | 8-10-6 | | | | | |
| 25 | 01/19 | NY AMERICANS | W 6-0 | 9-10-6 | | | | | |
| 26 | 01/22 | OTTAWA | W 2-1 | 10-10-6 | | | | | |
| 27 | 01/24 | @ Mil. Maroons | L 0-3 | 10-11-6 | | | | | |
| 28 | 01/26 | @ NY Rangers | W 3-1 | 11-11-6 | | | | | |
| 29 | 01/29 | @ NY Americans | L 0-4 | 11-12-6 | | | | | |
| 30 | 01/31 | @ Boston | W 5-1 | 12-12-6 | | | | | |
| 31 | 02/02 | @ Ottawa | T 1-1 | 12-12-7 | | | | | |
| 32 | 02/04 | @ Toronto | T 2-2 | 12-12-8 | | | | | |
| 33 | 02/05 | @ Detroit | L 0-1 | 12-13-8 | | | | | |
| 34 | 02/09 | DETROIT | L 1-4 | 12-14-8 | | | | | |
| 35 | 02/12 | MONTREAL | W 2-0 | 13-14-8 | | | | | |
| 36 | 02/16 | BOSTON | W 2-1 | 14-14-8 | | | | | |
| 37 | 02/19 | MTL. MAROONS | T 0-0 | 14-14-9 | | | | | |
| 38 | 02/21 | @ NY Rangers | T 2-2 | 14-14-10 | | | | | |
| 39 | 02/23 | @ Montreal | L 0-2 | 14-15-10 | | | | | |

A Only forfeit in Blackhawk history. With the Blackhawks trailing 2-3, the players refused to return to the ice after their coach, Tom Gorman, was ejected by referee Bill Stewart. Boston was awarded a 1-0 forfeit victory by Stewart.

| PLAYER | GP | G | A | PTS | PIM | PLAYER | GP | G | A | PTS | PIM |
|------------------|----|----|----|-----|-----|-------------------|----|---|---|-----|-----|
| THOMPSON, PAUL | 48 | 13 | 20 | 33 | 27 | WEIBE, ART | 4 | 0 | 0 | 0 | 0 |
| COOK, TOM | 48 | 12 | 14 | 26 | 30 | GARDINER, CHARLES | 48 | 0 | 0 | 0 | 0 |
| GOTTSELIG, JOHN | 41 | 11 | 11 | 22 | 6 | | | | | | |
| ROMNES, ELWYN | 47 | 10 | 12 | 22 | 2 | | | | | | |
| MARCH, HAROLD | 48 | 9 | 11 | 20 | 38 | | | | | | |
| COUTURE, ROSIE | 46 | 10 | 7 | 17 | 26 | | | | | | |
| MC FAYDEN, DON | 47 | 5 | 9 | 14 | 20 | | | | | | |
| JENKINS, ROGER | 46 | 3 | 10 | 13 | 42 | | | | | | |
| GRAHAM, TED | 48 | 3 | 8 | 11 | 57 | | | | | | |
| MAC KENZIE, BILL | 36 | 4 | 4 | 8 | 13 | | | | | | |
| RIPLEY, VIC | 15 | 2 | 4 | 6 | 6 | | | | | | |
| COULTER, ART | 46 | 3 | 2 | 5 | 53 | | | | | | |
| ABEL, CLARENCE | 47 | 0 | 4 | 4 | 63 | | | | | | |
| BURCH, BILL | 24 | 2 | 0 | 2 | 2 | | | | | | |
| BOSTRUM, HELGE | 18 | 1 | 0 | 1 | 14 | | | | | | |
| HOLMES, LOUIS | 15 | 0 | 0 | 0 | 2 | | | | | | |

| GOALIES | GP | W | L | T | MINS | GA | SO | AVG |
|-------------------|----|----|----|----|------|-----|----|------|
| GARDINER, CHARLES | 48 | 16 | 20 | 12 | 3010 | 101 | 5 | 2.01 |

HISTORY OF THE BLACKHAWKS

1933-34 CHICAGO BLACKHAWKS 20-17-11, 51 POINTS, 2ND AMERICAN DIVISION

| GM | DATE | OPPONENT | RESULT | RECORD | GM | DATE | OPPONENT | RESULT | RECORD |
|----|-------|----------------|--------|----------|----|-------|----------------|--------|----------|
| 1 | 11/09 | NY AMERICANS | T 2-2 | 0-0-1 | 38 | 02/20 | @ NY AMERICANS | L 1-3 | 17-11-10 |
| 2 | 11/12 | NY RANGERS | W 1-0 | 1-0-1 | 39 | 02/22 | NY AMERICANS | T 0-0 | 17-11-11 |
| 3 | 11/14 | @ Montreal | L 1-3 | 1-1-1 | 40 | 02/24 | @ Montreal | L 2-3 | 17-12-11 |
| 4 | 11/16 | @ Ottawa | W 2-1 | 2-1-1 | 41 | 02/27 | @ Boston | L 1-3 | 17-13-11 |
| 5 | 11/19 | OTTAWA | W 2-1 | 3-1-1 | 42 | 03/01 | NY RANGERS | L 1-3 | 17-14-11 |
| 6 | 11/21 | @ Boston | L 0-2 | 3-2-1 | 43 | 03/04 | MTL. MAROONS | W 4-2 | 18-14-11 |
| 7 | 11/23 | @ NY AMERICANS | W 2-0 | 4-2-1 | 44 | 03/08 | DETROIT | L 0-3 | 18-15-11 |
| 8 | 11/26 | BOSTON | W 1-0 | 5-2-1 | 45 | 03/11 | @ Detroit | L 2-3 | 18-16-11 |
| 9 | 11/30 | @ Detroit | L 1-2 | 5-3-1 | 46 | 03/13 | @ Mtl. Maroons | L 2-6 | 18-17-11 |
| 10 | 12/03 | @ NY Rangers | L 0-1 | 5-4-1 | 47 | 03/15 | @ Toronto | W 2-1 | 19-17-11 |
| 11 | 12/07 | MTL. MAROONS | W 3-1 | 6-4-1 | 48 | 03/18 | TORONTO | W 3-2 | 20-17-11 |
| 12 | 12/09 | @ Toronto | L 0-1 | 6-5-1 | | | | | |
| 13 | 12/12 | @ Detroit | L 1-4 | 6-6-1 | | | | | |
| 14 | 12/14 | DETROIT | W 4-0 | 7-6-1 | | | | | |
| 15 | 12/17 | MONTREAL | W 4-1 | 8-6-1 | | | | | |
| 16 | 12/19 | @ Ottawa | T 2-2 | 8-6-2 | | | | | |
| 17 | 12/21 | @ Mtl. Maroons | T 0-0 | 8-6-3 | | | | | |
| 18 | 12/23 | @ Boston | W 3-1 | 9-6-3 | | | | | |
| 19 | 12/26 | @ NY AMERICANS | W 2-1 | 10-6-3 | | | | | |
| 20 | 12/28 | OTTAWA | T 2-2 | 10-6-4 | | | | | |
| 21 | 01/01 | TORONTO | L 1-2 | 10-7-4 | | | | | |
| 22 | 01/07 | NY RANGERS | T 1-1 | 10-7-5 | | | | | |
| 23 | 01/11 | BOSTON | T 0-0 | 10-7-6 | | | | | |
| 24 | 01/14 | NY AMERICANS | W 4-0 | 11-7-6 | | | | | |
| 25 | 01/16 | @ Mtl. Maroons | L 5-6 | 11-8-6 | | | | | |
| 26 | 01/18 | @ NY Rangers | L 0-5 | 11-9-6 | | | | | |
| 27 | 01/20 | @ Toronto | T 2-2 | 11-9-7 | | | | | |
| 28 | 01/21 | MTL. MAROONS | T 2-2 | 11-9-8 | | | | | |
| 29 | 01/25 | MONTREAL | W 2-1 | 12-9-8 | | | | | |
| 30 | 01/28 | TORONTO | W 2-0 | 13-9-8 | | | | | |
| 31 | 01/30 | @ Ottawa | W 2-0 | 14-9-8 | | | | | |
| 32 | 02/01 | @ Montreal | T 3-3 | 14-9-9 | | | | | |
| 33 | 02/04 | BOSTON | L 1-2 | 14-10-9 | | | | | |
| 34 | 02/08 | DETROIT | T 1-1 | 14-10-10 | | | | | |
| 35 | 02/11 | MONTREAL | W 4-1 | 15-10-10 | | | | | |
| 36 | 02/15 | OTTAWA | W 5-2 | 16-10-10 | | | | | |
| 37 | 02/18 | @ NY Rangers | W 2-1 | 17-10-10 | | | | | |



| PLAYER | GP | G | A | PTS | PIM | PLAYER | GP | G | A | PTS | PIM |
|--------------------|----|----|----|-----|-----|-------------------|----|---|---|-----|-----|
| THOMPSON, PAUL | 48 | 20 | 16 | 36 | 17 | STARKE, JOE | 2 | 0 | 0 | 0 | 0 |
| GOTTSELIG, JOHN | 48 | 16 | 14 | 30 | 4 | DUKOWSKI, DUKE | 5 | 0 | 0 | 0 | 2 |
| ROMNES, ELWYN | 47 | 8 | 21 | 29 | 6 | GARDINER, CHARLES | 48 | 0 | 0 | 0 | 0 |
| CONACHER, LIONEL | 48 | 10 | 13 | 23 | 87 | | | | | | |
| MARCH, HAROLD | 48 | 4 | 13 | 17 | 26 | | | | | | |
| COOK, TOM | 37 | 5 | 9 | 14 | 15 | | | | | | |
| COUTURE, ROSIE | 48 | 5 | 8 | 13 | 21 | | | | | | |
| LESWICK, JACK | 37 | 1 | 7 | 8 | 16 | | | | | | |
| COULTER, ART | 41 | 5 | 2 | 7 | 39 | | | | | | |
| SHEPPARD, JOHN | 38 | 3 | 4 | 7 | 4 | | | | | | |
| GOLDSWORTHY, LEROY | 27 | 3 | 3 | 6 | 0 | | | | | | |
| JENKINS, ROGER | 48 | 2 | 2 | 4 | 37 | | | | | | |
| TRUDEL, LOUIS | 34 | 1 | 3 | 4 | 13 | | | | | | |
| MC FAYDEN, DON | 34 | 1 | 3 | 4 | 20 | | | | | | |
| KENDALL, BILL | 21 | 3 | 0 | 3 | 0 | | | | | | |
| ABEL, CLARENCE | 46 | 2 | 1 | 3 | 28 | | | | | | |

| GOALIES | GP | W | L | T | MINS | GA | SO | AVG |
|-------------------|----|----|----|----|------|----|----|------|
| GARDINER, CHARLES | 48 | 20 | 17 | 11 | 3050 | 83 | 10 | 1.63 |



HISTORY OF THE BLACKHAWKS

1934-35 CHICAGO BLACKHAWKS 26-17-5, 57 POINTS, 2ND AMERICAN DIVISION

| GM | DATE | OPPONENT | RESULT | RECORD | GM | DATE | OPPONENT | RESULT | RECORD | | |
|----|-------|----------------|--------|--------|---------|------|----------|--------------|--------|-----|---------|
| 1 | 11/08 | @ STL. Eagles | W | 3-1 | 1-0-0 | 40 | 02/24 | MTL. MAROONS | W | 6-1 | 21-15-4 |
| 2 | 11/15 | @ Mtl. Maroons | W | 4-3 | 2-0-0 | 41 | 02/28 | @ Detroit | L | 1-5 | 21-16-4 |
| 3 | 11/18 | TORONTO | L | 0-5 | 2-1-0 | 42 | 03/03 | MONTREAL | W | 3-0 | 22-16-4 |
| 4 | 11/22 | STL EAGLES | W | 1-0 | 3-1-0 | 43 | 03/05 | NY AMERICANS | W | 5-1 | 23-16-4 |
| 5 | 11/25 | BOSTON | W | 4-0 | 4-1-0 | 44 | 03/10 | NY RANGERS | T | 1-1 | 23-16-5 |
| 6 | 11/27 | @ Boston | W | 3-2 | 5-1-0 | 45 | 03/14 | DETROIT | L | 3-4 | 23-17-5 |
| 7 | 11/29 | @ NY Americans | L | 0-2 | 5-2-0 | 46 | 03/16 | @ Boston | W | 5-2 | 24-17-5 |
| 8 | 12/02 | NY AMERICANS | L | 1-2 | 5-3-0 | 47 | 03/17 | @ NY Rangers | W | 5-2 | 25-17-5 |
| 9 | 12/09 | NY RANGERS | W | 4-0 | 6-3-0 | 48 | 03/19 | @ Montreal | W | 4-2 | 26-17-5 |
| 10 | 12/11 | DETROIT | W | 4-0 | 7-3-0 | | | | | | |
| 11 | 12/16 | MTL. MAROONS | W | 3-2 | 8-3-0 | | | | | | |
| 12 | 12/18 | @ Montreal | T | 1-1 | 8-3-1 | | | | | | |
| 13 | 12/20 | @ NY Rangers | W | 4-1 | 9-3-1 | | | | | | |
| 14 | 12/22 | @ Toronto | L | 0-1 | 9-4-1 | | | | | | |
| 15 | 12/23 | MONTREAL | L | 1-4 | 9-5-1 | | | | | | |
| 16 | 12/25 | @ Detroit | W | 2-1 | 10-5-1 | | | | | | |
| 17 | 12/30 | STL EAGLES | T | 3-3 | 10-5-2 | | | | | | |
| 18 | 01/01 | MTL. MAROONS | L | 1-2 | 10-6-2 | | | | | | |
| 19 | 01/05 | @ Boston | W | 6-0 | 11-6-2 | | | | | | |
| 20 | 01/06 | @ NY Americans | W | 2-1 | 12-6-2 | | | | | | |
| 21 | 01/08 | DETROIT | L | 1-2 | 12-7-2 | | | | | | |
| 22 | 01/10 | @ Mtl. Maroons | L | 0-4 | 12-8-2 | | | | | | |
| 23 | 01/12 | @ Toronto | L | 1-5 | 12-9-2 | | | | | | |
| 24 | 01/13 | BOSTON | T | 1-1 | 12-9-3 | | | | | | |
| 25 | 01/15 | TORONTO | L | 2-3 | 12-10-3 | | | | | | |
| 26 | 01/17 | @ STL. Eagles | W | 5-1 | 13-10-3 | | | | | | |
| 27 | 01/20 | TORONTO | W | 2-1 | 14-10-3 | | | | | | |
| 28 | 01/22 | @ NY Americans | W | 2-0 | 15-10-3 | | | | | | |
| 29 | 01/24 | @ NY Rangers | T | 3-3 | 15-10-4 | | | | | | |
| 30 | 01/27 | STL EAGLES | W | 5-3 | 16-10-4 | | | | | | |
| 31 | 02/03 | NY AMERICANS | W | 3-2 | 17-10-4 | | | | | | |
| 32 | 02/05 | MONTREAL | W | 4-1 | 18-10-4 | | | | | | |
| 33 | 02/07 | @ STL. Eagles | L | 0-1 | 18-11-4 | | | | | | |
| 34 | 02/10 | NY RANGERS | L | 1-2 | 18-12-4 | | | | | | |
| 35 | 02/12 | @ Mtl. Maroons | L | 0-3 | 18-13-4 | | | | | | |
| 36 | 02/14 | @ Detroit | W | 3-0 | 19-13-4 | | | | | | |
| 37 | 02/17 | BOSTON | L | 1-2 | 19-14-4 | | | | | | |
| 38 | 02/21 | @ Montreal | W | 3-1 | 20-14-4 | | | | | | |
| 39 | 02/23 | @ Toronto | L | 1-4 | 20-15-4 | | | | | | |



CHICAGO BLACK HAWKS 1934-5
 Back L-R: LORNE CHABOT, TOMMY COOK, MARTY BURKE, ALEX LEVINSKY, ED FROELICH (TRAINER), CLEM LOUGHLIN (COACH), ART COULTER, BILL KENDALL, LEROY GOLDSWORTHY, MIKE KARAKAS
 Front L-R: DOC ROMNES, PAUL THOMPSON, MUSH MARCH, HOWIE MORENZ, JOHN GOTTSSELIG, LOU TURDEL, DON MCFADYEN, ART WEIBE

| PLAYER | GP | G | A | PTS | PIM | PLAYER | GP | G | A | PTS | PIM |
|------------------|----|----|----|-----|-----|--------------------|----|---|---|-----|-----|
| THOMPSON, PAUL | 48 | 16 | 23 | 39 | 20 | KENNY, ED | 4 | 0 | 0 | 0 | 18 |
| GOTTSSELIG, JOHN | 48 | 19 | 18 | 37 | 16 | GOLDSWORTHY, LEROY | 7 | 0 | 0 | 0 | 2 |
| MORENZ, HOWIE | 48 | 8 | 26 | 34 | 21 | CHABOT, LORNE | 48 | 0 | 0 | 0 | 0 |
| COOK, TOM | 48 | 13 | 18 | 31 | 33 | | | | | | |
| MARCH, HAROLD | 48 | 13 | 17 | 30 | 48 | | | | | | |
| ROMNES, ELWYN | 35 | 10 | 14 | 24 | 8 | | | | | | |
| TRUDEL, LOUIS | 47 | 11 | 11 | 22 | 28 | | | | | | |
| COULTER, ROSIE | 47 | 7 | 9 | 16 | 14 | | | | | | |
| COULTER, ART | 48 | 4 | 8 | 12 | 68 | | | | | | |
| KENDALL, BILL | 47 | 6 | 4 | 10 | 16 | | | | | | |
| LEVINSKY, ALEX | 23 | 3 | 4 | 7 | 16 | | | | | | |
| LOCKING, NORMAN | 38 | 2 | 5 | 7 | 19 | | | | | | |
| MC FAYDEN, DON | 36 | 2 | 5 | 7 | 4 | | | | | | |
| BURKE, MARTY | 48 | 2 | 2 | 4 | 29 | | | | | | |
| WIEBE, ART | 42 | 2 | 1 | 3 | 27 | | | | | | |

| GOALIES | GP | W | L | T | MINS | GA | SO | AVG |
|---------------|----|----|----|---|------|----|----|-----|
| CHABOT, LORNE | 48 | 26 | 17 | 5 | 2940 | 88 | 8 | 1.8 |

HISTORY

HISTORY OF THE BLACKHAWKS

1935-36 CHICAGO BLACKHAWKS 21-19-8, 50 POINTS, 3RD AMERICAN DIVISION

| GM | DATE | OPPONENT | RESULT | RECORD | GM | DATE | OPPONENT | RESULT | RECORD |
|----|-------|----------------|--------|---------|----|-------|----------------|--------|---------|
| 1 | 11/07 | NY AMERICANS | W 3-1 | 1-0-0 | 38 | 02/23 | TORONTO | W 5-1 | 18-14-6 |
| 2 | 11/14 | @ Detroit | T 0-0 | 1-0-1 | 39 | 02/25 | @ Mtl. Maroons | W 2-0 | 19-14-6 |
| 3 | 11/17 | NY RANGERS | W 3-0 | 2-0-1 | 40 | 02/29 | @ Toronto | L 2-4 | 19-15-6 |
| 4 | 11/21 | TORONTO | W 4-3 | 3-0-1 | 41 | 03/01 | NY RANGERS | W 2-1 | 20-15-6 |
| 5 | 11/24 | MTL. MAROONS | W 2-1 | 4-0-1 | 42 | 03/05 | BOSTON | T 2-2 | 20-15-7 |
| 6 | 11/26 | @ Mtl. Maroons | L 1-4 | 4-1-1 | 43 | 03/08 | MONTREAL | W 2-0 | 21-15-7 |
| 7 | 11/28 | @ NY Rangers | L 1-2 | 4-2-1 | 44 | 03/12 | MTL. MAROONS | T 3-3 | 21-15-8 |
| 8 | 12/01 | MONTREAL | W 1-0 | 5-2-1 | 45 | 03/15 | @ Boston | L 0-1 | 21-16-8 |
| 9 | 12/03 | @ Boston | W 3-1 | 6-2-1 | 46 | 03/17 | @ NY Rangers | L 2-4 | 21-17-8 |
| 10 | 12/07 | @ Toronto | L 1-2 | 6-3-1 | 47 | 03/19 | @ Detroit | L 3-5 | 21-18-8 |
| 11 | 12/08 | BOSTON | W 1-0 | 7-3-1 | 48 | 03/21 | @ Mtl. Maroons | L 1-3 | 21-19-8 |
| 12 | 12/12 | DETROIT | L 1-3 | 7-4-1 | | | | | |
| 13 | 12/15 | @ NY Americans | L 0-3 | 7-5-1 | | | | | |
| 14 | 12/19 | @ Montreal | T 2-2 | 7-5-2 | | | | | |
| 15 | 12/22 | NY AMERICANS | L 2-3 | 7-6-2 | | | | | |
| 16 | 12/25 | @ Detroit | W 2-0 | 8-6-2 | | | | | |
| 17 | 12/29 | NY RANGERS | W 3-1 | 9-6-2 | | | | | |
| 18 | 01/01 | DETROIT | L 2-4 | 9-7-2 | | | | | |
| 19 | 01/05 | MTL. MAROONS | L 2-3 | 9-8-2 | | | | | |
| 20 | 01/07 | @ Boston | L 0-2 | 9-9-2 | | | | | |
| 21 | 01/09 | @ NY Americans | W 4-1 | 10-9-2 | | | | | |
| 22 | 01/12 | MONTREAL | L 1-2 | 10-10-2 | | | | | |
| 23 | 01/16 | DETROIT | W 4-1 | 11-10-2 | | | | | |
| 24 | 01/19 | BOSTON | W 2-1 | 12/10/2 | | | | | |
| 25 | 01/21 | @ NY Rangers | W 1-0 | 13-10-2 | | | | | |
| 26 | 01/23 | @ Montreal | T 1-1 | 13-10-3 | | | | | |
| 27 | 01/26 | NY RANGERS | W 2-1 | 14-10-3 | | | | | |
| 28 | 01/30 | @ Detroit | W 4-3 | 15-10-3 | | | | | |
| 29 | 02/01 | @ Toronto | L 2-3 | 15-11-3 | | | | | |
| 30 | 02/02 | TORONTO | W 2-0 | 16-11-3 | | | | | |
| 31 | 02/06 | DETROIT | L 0-1 | 16-12-3 | | | | | |
| 32 | 02/09 | NY AMERICANS | L 1-4 | 16-13-3 | | | | | |
| 33 | 02/11 | @ Boston | L 1-7 | 16-14-3 | | | | | |
| 34 | 02/13 | NY AMERICANS | T 2-2 | 16-14-4 | | | | | |
| 35 | 02/16 | BOSTON | W 4-2 | 17-14-4 | | | | | |
| 36 | 02/18 | @ Montreal | T 3-3 | 17-14-5 | | | | | |
| 37 | 02/20 | @ NY Rangers | T 1-1 | 17-14-6 | | | | | |



| PLAYER | GP | G | A | PTS | PIM | PLAYER | GP | G | A | PTS | PIM |
|--------------------|----|----|----|-----|-----|-----------------|----|---|---|-----|-----|
| THOMPSON, PAUL | 45 | 17 | 23 | 40 | 19 | WIEBE, ART | 46 | 1 | 0 | 1 | 25 |
| ROMNES, ELWYN | 48 | 13 | 25 | 38 | 6 | LOCKING, NORMAN | 14 | 0 | 1 | 1 | 7 |
| MARCH, HAROLD | 48 | 16 | 19 | 35 | 42 | KARAKAS, MIKE | 48 | 0 | 0 | 0 | 0 |
| GOTTSELIG, JOHN | 41 | 14 | 15 | 29 | 4 | | | | | | |
| MC FAYDEN, DON | 47 | 4 | 16 | 20 | 33 | | | | | | |
| MORENZ, HOWIE | 23 | 4 | 10 | 14 | 20 | | | | | | |
| COOK, TOM | 47 | 4 | 8 | 12 | 20 | | | | | | |
| BRYDSON, GLENN | 22 | 6 | 4 | 10 | 30 | | | | | | |
| LEVINSKY, ALEX | 48 | 1 | 7 | 8 | 69 | | | | | | |
| TRUDEL, LOUIS | 46 | 3 | 4 | 7 | 27 | | | | | | |
| SEIBERT, EARL | 15 | 3 | 3 | 6 | 6 | | | | | | |
| OUELLETTE, EDDIE | 43 | 3 | 2 | 5 | 11 | | | | | | |
| LAROCHELLE, WILDOR | 27 | 2 | 1 | 3 | 8 | | | | | | |
| KENDALL, BILL | 22 | 2 | 1 | 3 | 0 | | | | | | |
| BURKE, MARTY | 48 | 0 | 3 | 3 | 49 | | | | | | |
| COULTER, ART | 25 | 0 | 2 | 2 | 18 | | | | | | |

| GOALIES | GP | W | L | T | MINS | GA | SO | AVG |
|---------------|----|----|----|---|------|----|----|------|
| KARAKAS, MIKE | 48 | 21 | 19 | 8 | 2990 | 92 | 9 | 1.85 |



HISTORY OF THE BLACKHAWKS

1936-37 CHICAGO BLACKHAWKS 14-27-7, 35 POINTS, 4TH AMERICAN DIVISION

| GM | DATE | OPPONENT | RESULT | RECORD | GM | DATE | OPPONENT | RESULT | RECORD | | |
|----|-------|----------------|--------|--------|---------|------|----------|----------------|--------|-----|---------|
| 1 | 11/05 | NY AMERICANS | T | 1-1 | 0-0-1 | 40 | 02/28 | NY RANGERS | W | 4-3 | 11-23-6 |
| 2 | 11/12 | @ NY AMERICANS | T | 0-0 | 0-0-2 | 41 | 03/02 | @ Boston | W | 4-2 | 12-23-6 |
| 3 | 11/14 | @ Toronto | L | 2-6 | 0-1-2 | 42 | 03/04 | @ Montreal | W | 5-3 | 13-23-6 |
| 4 | 11/15 | TORONTO | T | 1-1 | 0-1-3 | 43 | 03/07 | TORONTO | T | 2-2 | 13-23-7 |
| 5 | 11/19 | MTL MAROONS | L | 0-4 | 0-2-3 | 44 | 03/11 | BOSTON | L | 2-6 | 13-24-7 |
| 6 | 11/22 | BOSTON | L | 1-2 | 0-3-3 | 45 | 03/13 | @ Toronto | L | 2-3 | 13-25-7 |
| 7 | 11/24 | @ Boston | T | 1-1 | 0-3-4 | 46 | 03/16 | @ NY Rangers | W | 4-3 | 14-25-7 |
| 8 | 11/26 | @ Detroit | W | 2-0 | 1-3-4 | 47 | 03/18 | @ NY AMERICANS | L | 4-9 | 14-26-7 |
| 9 | 11/29 | MONTREAL | L | 1-2 | 1-4-4 | 48 | 03/21 | @ Boston | L | 1-6 | 14-27-7 |
| 10 | 12/06 | NY RANGERS | L | 1-2 | 1-5-4 | | | | | | |
| 11 | 12/08 | @ NY Rangers | T | 0-0 | 1-5-5 | | | | | | |
| 12 | 12/10 | @ Mtl. Maroons | L | 1-2 | 1-6-5 | | | | | | |
| 13 | 12/13 | DETROIT | L | 1-2 | 1-7-5 | | | | | | |
| 14 | 12/20 | NY AMERICANS | W | 2-1 | 2-7-5 | | | | | | |
| 15 | 12/22 | @ Montreal | L | 1-4 | 2-8-5 | | | | | | |
| 16 | 12/25 | @ Detroit | T | 1-1 | 2-8-6 | | | | | | |
| 17 | 12/27 | @ NY Rangers | L | 0-1 | 2-9-6 | | | | | | |
| 18 | 12/29 | MONTREAL | W | 5-1 | 3-9-6 | | | | | | |
| 19 | 01/01 | DETROIT | W | 4-2 | 4-9-6 | | | | | | |
| 20 | 01/03 | MTL. MAROONS | L | 1-3 | 4-10-6 | | | | | | |
| 21 | 01/07 | BOSTON | L | 0-2 | 4-11-6 | | | | | | |
| 22 | 01/10 | TORONTO | W | 2-1 | 5-11-6 | | | | | | |
| 23 | 01/12 | @ Boston | W | 4-2 | 6-11-6 | | | | | | |
| 24 | 01/14 | @ Mtl. Maroons | L | 3-7 | 6-12-6 | | | | | | |
| 25 | 01/16 | @ Toronto | L | 2-3 | 6-13-6 | | | | | | |
| 26 | 01/17 | DETROIT | L | 0-2 | 6-14-6 | | | | | | |
| 27 | 01/19 | @ Detroit | L | 2-7 | 6-15-6 | | | | | | |
| 28 | 01/21 | NY RANGERS | W | 2-0 | 7-15-6 | | | | | | |
| 29 | 01/24 | MONTREAL | L | 1-4 | 7-16-6 | | | | | | |
| 30 | 01/27 | @ NY AMERICANS | W | 9-0 | 8-16-6 | | | | | | |
| 31 | 01/28 | @ Montreal | L | 5-6 | 8-17-6 | | | | | | |
| 32 | 01/31 | MTL. MAROONS | L | 1-2 | 8-18-6 | | | | | | |
| 33 | 02/07 | NY AMERICANS | W | 5-1 | 9-18-6 | | | | | | |
| 34 | 02/11 | NY RANGERS | W | 5-2 | 10-18-6 | | | | | | |
| 35 | 02/14 | BOSTON | L | 1-2 | 10-19-6 | | | | | | |
| 36 | 02/18 | @ NY Rangers | L | 1-2 | 10-20-6 | | | | | | |
| 37 | 02/20 | @ Mtl. Maroons | L | 1-6 | 10-21-6 | | | | | | |
| 38 | 02/21 | @ Detroit | L | 0-6 | 10-22-6 | | | | | | |
| 39 | 02/25 | DETROIT | L | 1-3 | 10-23-6 | | | | | | |




| PLAYER | GP | G | A | PTS | PIM | PLAYER | GP | G | A | PTS | PIM |
|--------------------|----|----|----|-----|-----|----------------------|----|---|---|-----|-----|
| THOMPSON, PAUL | 47 | 17 | 18 | 35 | 28 | LA PRAIRIE, BENJAMIN | 6 | 0 | 0 | 0 | 0 |
| GOTTSELIG, JOHN | 47 | 9 | 21 | 30 | 10 | SUOMI, AL | 5 | 0 | 0 | 0 | 0 |
| LAROCHELLE, WILDOR | 43 | 9 | 10 | 19 | 6 | SCHAEFFER, PAUL | 5 | 0 | 0 | 0 | 6 |
| TRUDEL, LOUIS | 42 | 6 | 12 | 18 | 11 | BRINK, MILT | 5 | 0 | 0 | 0 | 0 |
| ROUMES, ELWYN | 28 | 4 | 14 | 18 | 2 | KARAKAS, MIKE | 48 | 0 | 0 | 0 | 2 |
| KELLY, REGIS | 29 | 13 | 4 | 17 | 0 | | | | | | |
| MARCH, HAROLD | 36 | 11 | 6 | 17 | 31 | | | | | | |
| PALANGIO, PETE | 30 | 8 | 9 | 17 | 16 | | | | | | |
| SEIBERT, EARL | 43 | 9 | 6 | 15 | 46 | | | | | | |
| BRYDSON, GLENN | 30 | 7 | 7 | 14 | 20 | | | | | | |
| LEVINSKY, ALEX | 48 | 0 | 8 | 8 | 32 | | | | | | |
| BURKE, MARTY | 42 | 1 | 3 | 4 | 28 | | | | | | |
| JACKSON, HAROLD | 38 | 1 | 3 | 4 | 6 | | | | | | |
| KENDALL, BILL | 17 | 3 | 0 | 3 | 6 | | | | | | |
| KLINGBEIL, IKE | 5 | 1 | 2 | 3 | 2 | | | | | | |
| BLAIR, ANDY | 43 | 0 | 3 | 3 | 33 | | | | | | |
| COOK, TOM | 15 | 0 | 2 | 2 | 0 | | | | | | |
| WIEBE, ART | 43 | 0 | 2 | 2 | 6 | | | | | | |

| GOALIES | GP | W | L | T | MINS | GA | SO | AVG |
|---------------|----|----|----|---|------|-----|----|------|
| KARAKAS, MIKE | 48 | 14 | 27 | 7 | 2978 | 131 | 5 | 2.64 |

HISTORY OF THE BLACKHAWKS

1937-38 CHICAGO BLACKHAWKS 14-25-9, 37 POINTS, 3RD AMERICAN DIVISION

| GM | DATE | OPPONENT | RESULT | RECORD | GM | DATE | OPPONENT | RESULT | RECORD |
|----|-------|----------------|--------|---------|----|-------|----------------|--------|---------|
| 1 | 11/04 | NY AMERICANS | L 0-3 | 0-1-0 | 37 | 02/13 | TORONTO | T 1-1 | 10-19-8 |
| 2 | 11/09 | @ Montreal | T 2-2 | 0-1-1 | 38 | 02/17 | NY AMERICANS | T 3-3 | 10-19-9 |
| 3 | 11/11 | @ NY Rangers | W 3-1 | 1-1-1 | 39 | 02/20 | DETROIT | L 0-1 | 10-20-9 |
| 4 | 11/13 | @ Toronto | L 3-7 | 1-2-1 | 40 | 02/22 | @ Mil. Maroons | W 6-5 | 11-20-9 |
| 5 | 11/14 | TORONTO | T 3-3 | 1-2-2 | 41 | 02/24 | @ NY Rangers | L 3-6 | 11-21-9 |
| 6 | 11/18 | DETROIT | W 3-1 | 2-2-2 | 42 | 02/27 | NY RANGERS | L 1-4 | 11-22-9 |
| 7 | 11/21 | BOSTON | L 1-2 | 2-3-2 | 43 | 03/03 | BOSTON | W 3-2 | 12-22-9 |
| 8 | 11/25 | @ Detroit | L 1-4 | 2-4-2 | 44 | 03/06 | MTL. MAROONS | W 7-1 | 13-22-9 |
| 9 | 11/27 | @ NY Americans | L 0-4 | 2-5-2 | 45 | 03/10 | MONTREAL | W 4-1 | 14-22-9 |
| 10 | 11/30 | @ Mil. Maroons | L 0-1 | 2-6-2 | 46 | 03/13 | @ Detroit | L 1-5 | 14-23-9 |
| 11 | 12/02 | NY RANGERS | W 2-1 | 3-6-2 | 47 | 03/15 | @ NY Americans | L 1-2 | 14-24-9 |
| 12 | 12/05 | MONTREAL | L 2-3 | 3-7-2 | 48 | 03/20 | @ Boston | L 1-6 | 14-25-9 |
| 13 | 12/12 | MTL. MAROONS | W 3-2 | 4-7-2 | | | | | |
| 14 | 12/16 | DETROIT | W 3-1 | 5-7-2 | | | | | |
| 15 | 12/19 | NY AMERICANS | L 0-1 | 5-8-2 | | | | | |
| 16 | 12/21 | @ Boston | L 1-2 | 5-9-2 | | | | | |
| 17 | 12/26 | @ NY Rangers | W 3-1 | 6-9-2 | | | | | |
| 18 | 12/30 | @ Detroit | T 2-2 | 6-9-3 | | | | | |
| 19 | 01/02 | MONTREAL | L 2-4 | 6-10-3 | | | | | |
| 20 | 01/06 | NY RANGERS | L 1-4 | 6-11-3 | | | | | |
| 21 | 01/09 | MTL. MAROONS | W 1-0 | 7-11-3 | | | | | |
| 22 | 01/11 | @ NY Americans | T 1-1 | 7-11-4 | | | | | |
| 23 | 01/13 | @ Montreal | T 2-2 | 7-11-5 | | | | | |
| 24 | 01/15 | @ Toronto | T 4-4 | 7-11-6 | | | | | |
| 25 | 01/16 | TORONTO | L 2-7 | 7-12-6 | | | | | |
| 26 | 01/18 | @ Boston | L 1-5 | 7-13-6 | | | | | |
| 27 | 01/20 | @ Detroit | L 2-4 | 7-14-6 | | | | | |
| 28 | 01/23 | BOSTON | W 3-2 | 8-14-6 | | | | | |
| 29 | 01/27 | DETROIT | W 4-3 | 9-14-6 | | | | | |
| 30 | 01/30 | NY RANGERS | T 2-2 | 9-14-7 | | | | | |
| 31 | 02/01 | @ NY Rangers | L 1-6 | 9-15-7 | | | | | |
| 32 | 02/03 | @ Mil. Maroons | L 2-4 | 9-16-7 | | | | | |
| 33 | 02/06 | BOSTON | L 2-7 | 9-17-7 | | | | | |
| 34 | 02/08 | @ Boston | L 1-3 | 9-18-7 | | | | | |
| 35 | 02/10 | @ Montreal | L 1-2 | 9-19-7 | | | | | |
| 36 | 02/12 | @ Toronto | W 2-1 | 10-19-7 | | | | | |



| PLAYER | GP | G | A | PTS | PIM | PLAYER | GP | G | A | PTS | PIM |
|-------------------|----|----|----|-----|-----|-----------------|----|---|---|-----|-----|
| THOMPSON, PAUL | 48 | 22 | 22 | 44 | 14 | KENDALL, BILL | 9 | 0 | 1 | 1 | 2 |
| GOTTSELIG, JOHN | 48 | 13 | 19 | 32 | 22 | BURKE, MARTY | 12 | 0 | 0 | 0 | 8 |
| RÖMNES, ELWYN | 44 | 10 | 22 | 32 | 4 | HANSON, OSCAR | 8 | 0 | 0 | 0 | 0 |
| MARCH, HAROLD | 42 | 11 | 17 | 28 | 16 | HEYLIGER, VIC | 7 | 0 | 0 | 0 | 0 |
| TRUDEL, LOUIS | 42 | 6 | 16 | 22 | 15 | JACKSON, HAROLD | 3 | 0 | 0 | 0 | 0 |
| SEIBERT, EARL | 48 | 8 | 13 | 21 | 38 | KARAKAS, MIKE | 48 | 0 | 0 | 0 | 0 |
| DAHLSTROM, CARL | 48 | 10 | 9 | 19 | 11 | | | | | | |
| VOSS, CARL | 34 | 3 | 8 | 11 | 0 | | | | | | |
| JENKINS, ROGER | 37 | 1 | 8 | 9 | 26 | | | | | | |
| SHILL, JACK | 23 | 4 | 3 | 7 | 8 | | | | | | |
| LEVINSKY, ALEX | 48 | 3 | 2 | 5 | 18 | | | | | | |
| BRYDSON, GLENN | 19 | 1 | 3 | 4 | 6 | | | | | | |
| PALANGIO, PETE | 19 | 2 | 1 | 3 | 4 | | | | | | |
| MAC KENZIE, BILL | 35 | 1 | 2 | 3 | 20 | | | | | | |
| CONNOLLY, BERT | 16 | 1 | 2 | 3 | 4 | | | | | | |
| WIEBE, ART | 43 | 0 | 3 | 3 | 24 | | | | | | |
| JOHNSON, VIRGIL | 25 | 0 | 2 | 2 | 2 | | | | | | |
| NICHOLSON, HICKEY | 2 | 1 | 0 | 1 | 0 | | | | | | |

| GOALIES | GP | W | L | T | MIN | GA | SO | AVG |
|---------------|----|----|----|---|------|-----|----|-----|
| KARAKAS, MIKE | 48 | 14 | 25 | 9 | 2980 | 139 | 1 | 2.8 |

HISTORY



HISTORY OF THE BLACKHAWKS

1938-39 CHICAGO BLACKHAWKS 12-28-8, 32 POINTS, 7TH NHL

| GM | DATE | OPPONENT | RESULT | RECORD | GM | DATE | OPPONENT | RESULT | RECORD |
|----|-------|----------------|--------|---------|----|-------|--------------|--------|---------|
| 1 | 11/03 | NY AMERICANS | W 6-1 | 1-0-0 | 40 | 02/26 | BOSTON | L 1-5 | 11-22-7 |
| 2 | 11/05 | @ Toronto | W 2-0 | 2-0-0 | 41 | 03/02 | @ NY Rangers | W 3-1 | 12-22-7 |
| 3 | 11/06 | @ Montreal | W 3-2 | 3-0-0 | 42 | 03/04 | @ Toronto | T 1-1 | 12-22-8 |
| 4 | 11/13 | MONTREAL | W 4-3 | 4-0-0 | 43 | 03/05 | MONTREAL | L 1-2 | 12-23-8 |
| 5 | 11/17 | NY RANGERS | L 0-1 | 4-1-0 | 44 | 03/09 | NY RANGERS | L 3-8 | 12-24-8 |
| 6 | 11/20 | TORONTO | T 1-1 | 4-1-1 | 45 | 03/12 | NY AMERICANS | L 2-3 | 12-25-8 |
| 7 | 11/24 | @ Detroit | L 2-4 | 4-2-1 | 46 | 03/14 | @ Boston | L 2-4 | 12-26-8 |
| 8 | 11/26 | @ NY Americans | L 4-6 | 4-3-1 | 47 | 03/16 | @ Montreal | L 1-5 | 12-27-8 |
| 9 | 11/27 | @ NY Rangers | W 1-0 | 5-3-1 | 48 | 03/19 | @ Detroit | L 2-3 | 12-28-8 |
| 10 | 12/01 | DETROIT | L 1-4 | 5-4-1 | | | | | |
| 11 | 12/04 | BOSTON | L 0-5 | 5-5-1 | | | | | |
| 12 | 12/06 | @ Boston | L 0-2 | 5-6-1 | | | | | |
| 13 | 12/10 | @ Toronto | L 1-4 | 5-7-1 | | | | | |
| 14 | 12/11 | NY AMERICANS | W 4-0 | 6-7-1 | | | | | |
| 15 | 12/15 | TORONTO | T 4-4 | 6-7-2 | | | | | |
| 16 | 12/18 | NY RANGERS | W 5-0 | 7-7-2 | | | | | |
| 17 | 12/22 | DETROIT | T 3-3 | 7-7-3 | | | | | |
| 18 | 12/25 | @ NY Americans | L 1-5 | 7-8-3 | | | | | |
| 19 | 12/27 | @ Montreal | W 4-1 | 8-8-3 | | | | | |
| 20 | 12/29 | @ Detroit | L 1-4 | 8-9-3 | | | | | |
| 21 | 01/01 | MONTREAL | L 3-4 | 8-10-3 | | | | | |
| 22 | 01/05 | BOSTON | L 1-2 | 8-11-3 | | | | | |
| 23 | 01/08 | TORONTO | W 1-0 | 9-11-3 | | | | | |
| 24 | 01/10 | @ Boston | L 1-3 | 9-12-3 | | | | | |
| 25 | 01/12 | @ NY Rangers | L 0-6 | 9-13-3 | | | | | |
| 26 | 01/14 | @ Toronto | L 1-3 | 9-14-3 | | | | | |
| 27 | 01/15 | NY RANGERS | T 1-1 | 9-14-4 | | | | | |
| 28 | 01/22 | NY AMERICANS | T 1-1 | 9-14-5 | | | | | |
| 29 | 01/26 | DETROIT | L 0-1 | 9-15-5 | | | | | |
| 30 | 01/29 | MONTREAL | L 0-1 | 9-16-5 | | | | | |
| 31 | 01/31 | @ NY Rangers | L 2-3 | 9-17-5 | | | | | |
| 32 | 02/02 | @ Montreal | W 4-2 | 10-17-5 | | | | | |
| 33 | 02/05 | BOSTON | L 0-3 | 10-18-5 | | | | | |
| 34 | 02/07 | @ NY Americans | T 2-2 | 10-18-6 | | | | | |
| 35 | 02/09 | @ Detroit | W 4-2 | 11-18-6 | | | | | |
| 36 | 02/16 | DETROIT | T 1-1 | 11-18-7 | | | | | |
| 37 | 02/19 | TORONTO | L 3-4 | 11-19-7 | | | | | |
| 38 | 02/21 | @ Boston | L 2-8 | 11-20-7 | | | | | |
| 39 | 02/23 | @ NY Americans | L 1-3 | 11-21-7 | | | | | |

| PLAYER | GP | G | A | PTS | PIM | PLAYER | GP | G | A | PTS | PIM |
|---------------------|----|----|----|-----|-----|-------------------|----|---|---|-----|-----|
| GOTTSELIG, JOHN | 48 | 16 | 23 | 39 | 15 | JENKINS, ROGER | 14 | 1 | 1 | 2 | 2 |
| DESILETS, JOFFRE | 48 | 11 | 13 | 24 | 28 | MAC KENZIE, BILL | 47 | 1 | 0 | 1 | 36 |
| MARCH, HAROLD | 47 | 10 | 11 | 21 | 29 | DE MARCO, AB, SR. | 2 | 1 | 0 | 1 | 0 |
| DAHLSTROM, CARL | 48 | 6 | 14 | 20 | 2 | KARAKAS, MIKE | 48 | 0 | 0 | 0 | 2 |
| THOMS, BILL | 36 | 6 | 11 | 17 | 16 | | | | | | |
| THOMPSON, PAUL | 33 | 5 | 10 | 15 | 33 | | | | | | |
| SEIBERT, EARL | 48 | 4 | 11 | 15 | 57 | | | | | | |
| BLINCO, RUSSELL | 47 | 3 | 12 | 15 | 2 | | | | | | |
| ROBINSON, EARL | 47 | 9 | 6 | 15 | 13 | | | | | | |
| NORTHCOTT, LAWRENCE | 46 | 5 | 7 | 12 | 9 | | | | | | |
| GRACIE, BOB | 31 | 4 | 6 | 10 | 27 | | | | | | |
| SHILL, JACK | 28 | 2 | 4 | 6 | 4 | | | | | | |
| COOPER, JOE | 17 | 3 | 3 | 6 | 10 | | | | | | |
| LEVINSKY, ALEX | 30 | 1 | 3 | 4 | 36 | | | | | | |
| BESLER, PHIL | 17 | 1 | 3 | 4 | 16 | | | | | | |
| MASON, CHARLEY | 13 | 1 | 3 | 4 | 0 | | | | | | |
| ROMNES, ELWYN | 12 | 0 | 4 | 4 | 0 | | | | | | |
| WIEBE, ART | 47 | 1 | 2 | 3 | 24 | | | | | | |

| GOALIES | GP | W | L | T | MINS | GA | SO | AVG |
|---------------|----|----|----|---|------|-----|----|------|
| KARAKAS, MIKE | 48 | 12 | 28 | 8 | 2998 | 132 | 5 | 2.65 |



HISTORY OF THE BLACKHAWKS

1940-41 CHICAGO BLACKHAWKS 16-25-7, 39 POINTS, 5TH NHL

| GM | DATE | OPPONENT | RESULT | RECORD | GM | DATE | OPPONENT | RESULT | RECORD |
|----|-------|----------------|--------|---------|----|-------|--------------|--------|---------|
| 1 | 11/07 | NY AMERICANS | L 0-1 | 0-1-0 | 40 | 02/22 | @ Montreal | L 3-7 | 15-19-6 |
| 2 | 11/10 | @ Montreal | W 3-1 | 1-1-0 | 41 | 02/23 | @ NY Rangers | L 1-4 | 15-20-6 |
| 3 | 11/12 | @ Boston | W 6-5 | 2-1-0 | 42 | 02/27 | DETROIT | W 1-0 | 16-20-6 |
| 4 | 11/14 | @ NY Americans | T 2-2 | 2-1-1 | 43 | 03/02 | BOSTON | L 3-4 | 16-21-6 |
| 5 | 11/17 | MONTREAL | T 4-4 | 2-2-4 | 44 | 03/04 | @ Boston | L 2-3 | 16-22-6 |
| 6 | 11/21 | BOSTON | L 0-2 | 2-2-2 | 45 | 03/09 | NY AMERICANS | T 2-2 | 16-22-7 |
| 7 | 11/23 | @ Toronto | W 1-0 | 3-2-2 | 46 | 03/13 | @ Detroit | L 2-3 | 16-23-7 |
| 8 | 11/24 | TORONTO | L 2-4 | 3-3-2 | 47 | 03/15 | @ Toronto | L 1-7 | 16-24-7 |
| 9 | 11/29 | @ Detroit | L 1-3 | 3-4-2 | 48 | 03/16 | TORONTO | L 0-3 | 16-25-7 |
| 10 | 12/01 | NY RANGERS | W 4-1 | 4-4-2 | | | | | |
| 11 | 12/05 | DETROIT | L 1-5 | 4-5-2 | | | | | |
| 12 | 12/08 | BOSTON | W 3-2 | 5-5-2 | | | | | |
| 13 | 12/12 | @ NY Americans | T 2-2 | 5-5-3 | | | | | |
| 14 | 12/14 | @ Toronto | L 1-2 | 5-6-3 | | | | | |
| 15 | 12/15 | TORONTO | L 1-4 | 5-7-3 | | | | | |
| 16 | 12/19 | MONTREAL | W 2-0 | 6-7-3 | | | | | |
| 17 | 12/22 | NY RANGERS | W 3-1 | 7-7-3 | | | | | |
| 18 | 12/25 | @ NY Rangers | T 3-3 | 7-7-4 | | | | | |
| 19 | 12/26 | @ Montreal | L 5-7 | 7-8-4 | | | | | |
| 20 | 12/29 | @ Detroit | L 1-2 | 7-9-4 | | | | | |
| 21 | 01/01 | DETROIT | L 1-4 | 7-10-4 | | | | | |
| 22 | 01/05 | @ Boston | T 2-2 | 7-10-5 | | | | | |
| 23 | 01/07 | @ NY Rangers | W 3-2 | 8-10-5 | | | | | |
| 24 | 01/09 | MONTREAL | W 3-1 | 9-10-5 | | | | | |
| 25 | 01/12 | DETROIT | W 2-1 | 10-10-5 | | | | | |
| 26 | 01/16 | @ Montreal | L 1-5 | 10-11-5 | | | | | |
| 27 | 01/19 | BOSTON | T 4-4 | 10-11-6 | | | | | |
| 28 | 01/23 | NY AMERICANS | W 3-1 | 11-11-6 | | | | | |
| 29 | 01/26 | NY RANGERS | W 4-1 | 12-11-6 | | | | | |
| 30 | 01/28 | @ Boston | L 2-3 | 12-12-6 | | | | | |
| 31 | 01/30 | @ NY Americans | L 4-5 | 12-13-6 | | | | | |
| 32 | 02/01 | @ Toronto | L 1-3 | 12-14-6 | | | | | |
| 33 | 02/02 | TORONTO | W 4-1 | 13-14-6 | | | | | |
| 34 | 02/06 | @ NY Rangers | L 2-6 | 13-15-6 | | | | | |
| 35 | 02/09 | NY RANGERS | L 1-2 | 13-16-6 | | | | | |
| 36 | 02/13 | MONTREAL | L 5-6 | 13-17-6 | | | | | |
| 37 | 02/14 | @ Detroit | L 1-2 | 13-18-6 | | | | | |
| 38 | 02/16 | NY AMERICANS | W 5-4 | 14-18-6 | | | | | |
| 39 | 02/20 | @ NY Americans | W 4-2 | 15-18-6 | | | | | |



| PLAYER | GP | G | A | PTS | PIM | PLAYER | GP | G | A | PTS | PIM |
|--------------------|----|----|----|-----|-----|----------------|----|---|---|-----|-----|
| THOMS, BILL | 47 | 13 | 19 | 32 | 8 | PORTLAND, JACK | 5 | 0 | 0 | 0 | 4 |
| ALLEN, GEORGE | 44 | 14 | 17 | 31 | 22 | GOODMAN, PAUL | 21 | 0 | 0 | 0 | 0 |
| BENTLEY, DOUG | 46 | 8 | 20 | 28 | 12 | LO PRESTI, SAM | 27 | 0 | 0 | 0 | 0 |
| DAHLSTROM, CARL | 40 | 11 | 14 | 25 | 6 | | | | | | |
| CHAD, JOHN | 44 | 7 | 18 | 25 | 16 | | | | | | |
| HERGESHEIMER, PHIL | 47 | 8 | 16 | 24 | 9 | | | | | | |
| CARSE, BILL | 30 | 5 | 15 | 20 | 12 | | | | | | |
| SEIBERT, EARL | 44 | 3 | 17 | 20 | 52 | | | | | | |
| CARSE, BOB | 42 | 9 | 9 | 18 | 9 | | | | | | |
| MARCH, HAROLD | 43 | 8 | 9 | 17 | 16 | | | | | | |
| BENTLEY, MAX | 36 | 7 | 10 | 17 | 6 | | | | | | |
| COOPER, JOE | 40 | 5 | 5 | 10 | 66 | | | | | | |
| KELLY, REGIS | 21 | 5 | 3 | 8 | 7 | | | | | | |
| WIEBE, ART | 45 | 3 | 2 | 5 | 28 | | | | | | |
| GOTTSELIG, JOHN | 5 | 1 | 4 | 5 | 5 | | | | | | |
| MARIUCCI, JOHNNY | 24 | 0 | 5 | 5 | 33 | | | | | | |
| PAPIKE, JOE | 9 | 2 | 2 | 4 | 2 | | | | | | |
| MAC KAY, DAVE | 27 | 3 | 0 | 3 | 26 | | | | | | |

| GOALIES | GP | W | L | T | MINS | GA | SO | AVG |
|---------------|----|---|----|---|------|----|----|------|
| GOODMAN, PAUL | 21 | 7 | 10 | 4 | 1320 | 55 | 2 | 2.5 |
| LOPRESTI, SAM | 27 | 9 | 15 | 3 | 1670 | 84 | 1 | 3.02 |

HISTORY OF THE BLACKHAWKS

1941-42 CHICAGO BLACKHAWKS 22-23-3, 47 POINTS, 4TH NHL

| GM | DATE | OPPONENT | RESULT | RECORD | GM | DATE | OPPONENT | RESULT | RECORD |
|----|-------|--------------|--------|---------|----|-------|--------------|--------|---------|
| 1 | 11/06 | BROOKLYN | W 1-0 | 1-0-0 | 38 | 02/19 | @ Detroit | L 1-6 | 20-15-3 |
| 2 | 11/08 | @ Montreal | T 2-2 | 1-0-1 | 39 | 02/21 | @ Montreal | L 3-5 | 20-16-3 |
| 3 | 11/13 | @ Brooklyn | W 2-1 | 2-0-1 | 40 | 02/22 | @ NY Rangers | L 2-3 | 20-17-3 |
| 4 | 11/16 | DETROIT | W 3-2 | 3-0-1 | 41 | 02/26 | MONTREAL | W 5-4 | 21-17-3 |
| 5 | 11/20 | BOSTON | W 3-2 | 4-0-1 | 42 | 02/28 | @ Toronto | L 2-8 | 21-18-3 |
| 6 | 11/22 | @ Toronto | L 0-3 | 4-1-1 | 43 | 03/01 | TORONTO | L 3-4 | 21-19-3 |
| 7 | 11/23 | TORONTO | W 3-2 | 5-1-1 | 44 | 03/05 | @ Brooklyn | L 1-2 | 21-20-3 |
| 8 | 11/25 | @ NY Rangers | L 4-5 | 4-2-1 | 45 | 03/08 | BROOKLYN | W 6-1 | 22-20-3 |
| 9 | 11/27 | @ Detroit | L 1-4 | 4-3-1 | 46 | 03/10 | @ Boston | L 1-9 | 22-21-3 |
| 10 | 11/30 | NY RANGERS | L 1-5 | 5-4-1 | 47 | 03/15 | NY RANGERS | L 1-5 | 22-22-3 |
| 11 | 12/04 | MONTREAL | W 9-2 | 6-4-1 | 48 | 03/19 | @ Detroit | L 4-6 | 22-23-3 |
| 12 | 12/07 | BROOKLYN | W 5-4 | 7-4-1 | | | | | |
| 13 | 12/09 | @ Boston | T 2-2 | 7-4-2 | | | | | |
| 14 | 12/14 | BOSTON | T 3-3 | 7-4-3 | | | | | |
| 15 | 12/18 | NY RANGERS | W 5-1 | 8-4-3 | | | | | |
| 16 | 12/20 | @ Toronto | W 2-0 | 9-4-3 | | | | | |
| 17 | 12/21 | TORONTO | L 0-3 | 9-5-3 | | | | | |
| 18 | 12/23 | @ Brooklyn | L 3-4 | 9-6-3 | | | | | |
| 19 | 12/25 | @ NY Rangers | L 3-4 | 9-7-3 | | | | | |
| 20 | 12/30 | @ Montreal | L 3-5 | 9-8-3 | | | | | |
| 21 | 01/01 | DETROIT | L 0-3 | 9-9-3 | | | | | |
| 22 | 01/06 | @ Boston | L 2-3 | 9-10-3 | | | | | |
| 23 | 01/08 | MONTREAL | W 5-1 | 10-10-3 | | | | | |
| 24 | 01/11 | DETROIT | L 0-3 | 11-10-3 | | | | | |
| 25 | 01/15 | @ Brooklyn | W 7-4 | 12-10-3 | | | | | |
| 26 | 01/17 | @ Toronto | W 4-2 | 13-10-3 | | | | | |
| 27 | 01/18 | BOSTON | L 3-4 | 13-11-3 | | | | | |
| 28 | 01/22 | BROOKLYN | W 4-2 | 14-11-3 | | | | | |
| 29 | 01/25 | TORONTO | W 6-4 | 15-11-3 | | | | | |
| 30 | 01/29 | @ Detroit | L 0-2 | 15-12-3 | | | | | |
| 31 | 02/01 | MONTREAL | L 2-3 | 15-13-3 | | | | | |
| 32 | 02/03 | @ Boston | W 5-3 | 16-13-3 | | | | | |
| 33 | 02/05 | @ Montreal | W 4-3 | 17-13-3 | | | | | |
| 34 | 02/08 | NY RANGERS | L 3-4 | 17-14-3 | | | | | |
| 35 | 02/10 | @ NY Rangers | W 5-2 | 18-14-3 | | | | | |
| 36 | 02/12 | DETROIT | W 4-2 | 19-14-3 | | | | | |
| 37 | 02/15 | BOSTON | W 2-0 | 20-14-3 | | | | | |



| PLAYER | GP | G | A | PTS | PIM | PLAYER | GP | G | A | PTS | PIM |
|--------------------|----|----|----|-----|-----|----------------|----|---|---|-----|-----|
| THOMS, BILL | 47 | 15 | 30 | 45 | 8 | STEWART, KEN | 6 | 1 | 1 | 2 | 0 |
| MARCH, HAROLD | 46 | 6 | 26 | 32 | 22 | PAPIKE, JOE | 9 | 1 | 0 | 1 | 0 |
| BENTLEY, MAX | 38 | 13 | 17 | 30 | 2 | MITCHELL, RED | 1 | 0 | 0 | 0 | 4 |
| KALETA, ALEX | 47 | 7 | 21 | 28 | 24 | PURPUR, CLIFF | 8 | 0 | 0 | 0 | 0 |
| HAMILL, RED | 34 | 18 | 9 | 27 | 21 | DICKIE, BILL | 1 | 0 | 0 | 0 | 0 |
| DAHLSTROM, CARL | 33 | 13 | 14 | 27 | 6 | LO PRESTI, SAM | 47 | 0 | 0 | 0 | 0 |
| CARSE, BILL | 43 | 13 | 14 | 27 | 16 | | | | | | |
| BENTLEY, DOUG | 38 | 12 | 14 | 26 | 11 | | | | | | |
| CARSE, BOB | 32 | 7 | 16 | 23 | 10 | | | | | | |
| SEIBERT, EARL | 45 | 7 | 14 | 21 | 52 | | | | | | |
| ALLEN, GEORGE | 42 | 7 | 13 | 20 | 21 | | | | | | |
| COOPER, JOE | 46 | 6 | 14 | 20 | 58 | | | | | | |
| MOSIENKO, BILL | 11 | 6 | 8 | 14 | 4 | | | | | | |
| HERGESHEIMER, PHIL | 23 | 3 | 11 | 14 | 2 | | | | | | |
| MARIUCCI, JOHNNY | 46 | 5 | 8 | 13 | 44 | | | | | | |
| WIEBE, ART | 43 | 2 | 4 | 6 | 20 | | | | | | |
| JOHNSTON, GEORGE | 2 | 2 | 0 | 2 | 0 | | | | | | |
| TUTEN, AUDLEY | 5 | 1 | 1 | 2 | 10 | | | | | | |

| GOALIES | GP | W | L | T | MINS | GA | SO | AVG |
|---------------|----|----|----|---|------|-----|----|------|
| DICKIE, BILL | 1 | 1 | 0 | 0 | 60 | 3 | 0 | 3 |
| LOPRESTI, SAM | 47 | 21 | 23 | 3 | 2860 | 152 | 3 | 1.19 |

HISTORY



HISTORY OF THE BLACKHAWKS

1942-43 CHICAGO BLACKHAWKS 17-18-15, 49 POINTS, 5TH NHL

| GM | DATE | OPPONENT | RESULT | RECORD | GM | DATE | OPPONENT | RESULT | RECORD |
|----|-------|--------------|--------|----------|----|-------|--------------|--------|----------|
| 1 | 11/05 | BOSTON | W 5-1 | 1-0-0 | 40 | 02/21 | TORONTO | W 5-0 | 15-14-11 |
| 2 | 11/08 | @ Detroit | T 3-3 | 1-0-1 | 41 | 02/23 | @ Boston | W 7-5 | 16-14-11 |
| 3 | 11/10 | @ NY Rangers | L 3-5 | 1-1-1 | 42 | 02/25 | @ NY Rangers | L 4-7 | 16-15-11 |
| 4 | 11/12 | @ Montreal | L 2-5 | 1-2-1 | 43 | 02/27 | @ Toronto | W 4-1 | 17-15-11 |
| 5 | 11/14 | @ Toronto | W 4-3 | 2-2-1 | 44 | 02/28 | BOSTON | T 4-4 | 17-15-12 |
| 6 | 11/15 | TORONTO | W 5-4 | 3-2-1 | 45 | 03/06 | @ Detroit | L 0-5 | 17-16-12 |
| 7 | 11/19 | DETROIT | W 6-2 | 4-2-1 | 46 | 03/07 | DETROIT | T 3-3 | 17-16-13 |
| 8 | 11/22 | MONTREAL | T 3-3 | 4-2-2 | 47 | 03/11 | MONTREAL | T 4-4 | 17-16-14 |
| 9 | 11/24 | @ Boston | T 5-5 | 4-2-3 | 48 | 03/13 | @ Montreal | T 6-6 | 17-16-15 |
| 10 | 11/26 | NY RANGERS | L 1-2 | 4-3-3 | 49 | 03/14 | @ NY Rangers | L 5-7 | 17-17-15 |
| 11 | 11/29 | TORONTO | W 3-2 | 5-3-3 | 50 | 03/18 | @ Detroit | L 5-6 | 17-18-15 |
| 12 | 12/03 | NY RANGERS | W 3-1 | 6-3-3 | | | | | |
| 13 | 12/06 | MONTREAL | W 5-2 | 7-3-3 | | | | | |
| 14 | 12/08 | @ Boston | L 6-9 | 7-4-3 | | | | | |
| 15 | 12/10 | @ Toronto | L 2-7 | 7-5-3 | | | | | |
| 16 | 12/13 | TORONTO | W 5-2 | 8-5-3 | | | | | |
| 17 | 12/17 | DETROIT | L 1-3 | 8-6-3 | | | | | |
| 18 | 12/20 | BOSTON | T 4-4 | 8-6-4 | | | | | |
| 19 | 12/25 | @ Montreal | T 2-2 | 8-6-5 | | | | | |
| 20 | 12/27 | @ Detroit | L 1-6 | 8-7-5 | | | | | |
| 21 | 01/01 | NY RANGERS | W 6-5 | 9-7-5 | | | | | |
| 22 | 01/03 | @ NY Rangers | T 3-3 | 9-7-6 | | | | | |
| 23 | 01/10 | DETROIT | W 2-1 | 10-7-6 | | | | | |
| 24 | 01/12 | @ Boston | L 0-3 | 10-8-6 | | | | | |
| 25 | 01/14 | @ Montreal | L 1-5 | 10-9-6 | | | | | |
| 26 | 01/16 | @ Detroit | T 1-1 | 10-9-7 | | | | | |
| 27 | 01/17 | DETROIT | T 2-2 | 10-9-8 | | | | | |
| 28 | 01/21 | MONTREAL | T 4-4 | 10-9-9 | | | | | |
| 29 | 01/23 | @ Toronto | L 3-5 | 10-10-9 | | | | | |
| 30 | 01/24 | BOSTON | W 4-3 | 11-10-9 | | | | | |
| 31 | 01/28 | NY RANGERS | W 10-1 | 12-10-9 | | | | | |
| 32 | 01/31 | TORONTO | T 3-3 | 12-10-10 | | | | | |
| 33 | 02/02 | @ Boston | L 3-5 | 12-11-10 | | | | | |
| 34 | 02/04 | @ NY Rangers | T 1-1 | 12-11-11 | | | | | |
| 35 | 02/07 | NY RANGERS | W 8-4 | 13-11-11 | | | | | |
| 36 | 02/11 | @ Montreal | L 3-5 | 13-12-11 | | | | | |
| 37 | 02/13 | @ Toronto | L 2-3 | 13-13-11 | | | | | |
| 38 | 02/14 | BOSTON | W 3-2 | 14-13-11 | | | | | |
| 39 | 02/18 | MONTREAL | L 4-5 | 14-14-11 | | | | | |



| PLAYER | GP | G | A | PTS | PIM | PLAYER | GP | G | A | PTS | PIM |
|--------------------|----|----|----|-----|-----|----------------|----|---|---|-----|-----|
| BENTLEY, DOUG | 50 | 33 | 40 | 73 | 18 | MATTE, JOE | 12 | 0 | 2 | 2 | 8 |
| BENTLEY, MAX | 47 | 26 | 44 | 70 | 2 | CARBOL, LEO | 6 | 0 | 1 | 1 | 4 |
| HAMILL, RED | 50 | 28 | 16 | 44 | 44 | GARDINER, BERT | 50 | 0 | 0 | 0 | 0 |
| THOMS, BILL | 47 | 15 | 28 | 43 | 11 | | | | | | |
| MARCH, HAROLD | 50 | 7 | 29 | 36 | 46 | | | | | | |
| CARSE, BILL | 47 | 10 | 22 | 32 | 6 | | | | | | |
| SEIBERT, EARL | 44 | 5 | 27 | 32 | 48 | | | | | | |
| PURPUR, CLIFF | 50 | 13 | 16 | 29 | 14 | | | | | | |
| DAHLSTROM, CARL | 38 | 11 | 13 | 24 | 10 | | | | | | |
| ALLEN, GEORGE | 47 | 10 | 14 | 24 | 26 | | | | | | |
| JOHNSTON, GEORGE | 30 | 10 | 7 | 17 | 0 | | | | | | |
| TUTEN, AUDLEY | 34 | 3 | 7 | 10 | 38 | | | | | | |
| GÖTTSELIG, JOHN | 10 | 2 | 6 | 8 | 2 | | | | | | |
| WIEBE, ART | 33 | 1 | 7 | 8 | 25 | | | | | | |
| HERGESHEIMER, PHIL | 9 | 1 | 3 | 4 | 0 | | | | | | |
| BENTLEY, REG | 11 | 1 | 2 | 3 | 2 | | | | | | |
| MOSIENKO, BILL | 2 | 2 | 0 | 2 | 0 | | | | | | |
| MITCHELL, RED | 42 | 1 | 1 | 2 | 47 | | | | | | |

| GOALIES | GP | W | L | T | MINS | GA | SO | AVG |
|----------------|----|----|----|----|------|-----|----|------|
| GARDINER, BERT | 50 | 17 | 18 | 15 | 3020 | 180 | 1 | 3.58 |

HISTORY

HISTORY OF THE BLACKHAWKS

1943-44 CHICAGO BLACKHAWKS 22-23-5, 49 POINTS, 4TH NHL

| GM | DATE | OPPONENT | RESULT | RECORD | GM | DATE | OPPONENT | RESULT | RECORD |
|----|-------|--------------|--------|---------|----|-------|--------------|--------|---------|
| 1 | 10/31 | TORONTO | L 1-4 | 0-1-0 | 38 | 02/20 | TORONTO | T 0-0 | 16-18-4 |
| 2 | 11/04 | MONTREAL | L 3-5 | 0-2-0 | 39 | 02/22 | @ NY Rangers | W 8-4 | 17-18-4 |
| 3 | 11/06 | @ NY Rangers | W 4-3 | 1-2-0 | 40 | 02/26 | @ Toronto | W 3-2 | 18-18-4 |
| 4 | 11/07 | @ Montreal | L 1-5 | 1-3-0 | 41 | 02/27 | NY RANGERS | W 4-2 | 19-18-4 |
| 5 | 11/11 | BOSTON | W 6-4 | 2-3-0 | 42 | 03/02 | BOSTON | W 4-2 | 20-18-4 |
| 6 | 11/13 | @ Toronto | W 4-1 | 3-3-0 | 43 | 03/04 | @ Detroit | L 2-6 | 20-19-4 |
| 7 | 11/14 | NY RANGERS | W 10-5 | 4-3-0 | 44 | 03/05 | DETROIT | W 6-1 | 21-19-4 |
| 8 | 11/18 | BOSTON | W 7-3 | 5-3-0 | 45 | 03/09 | MONTREAL | L 2-3 | 21-20-4 |
| 9 | 11/21 | @ Detroit | L 2-5 | 5-4-0 | 46 | 03/12 | NY RANGERS | T 4-4 | 21-20-5 |
| 10 | 11/25 | DETROIT | W 4-3 | 6-4-0 | 47 | 03/14 | @ Boston | L 4-6 | 21-21-5 |
| 11 | 11/28 | BOSTON | W 5-4 | 7-4-0 | 48 | 03/16 | @ Montreal | L 2-3 | 21-22-5 |
| 12 | 11/30 | @ Boston | L 5-6 | 7-5-0 | 49 | 03/18 | @ Detroit | L 3-6 | 21-23-5 |
| 13 | 12/02 | @ Montreal | L 2-6 | 7-6-0 | 50 | 03/19 | DETROIT | W 2-0 | 22-23-5 |
| 14 | 12/05 | NY RANGERS | W 7-6 | 8-6-0 | | | | | |
| 15 | 12/12 | TORONTO | W 3-2 | 9-6-0 | | | | | |
| 16 | 12/14 | @ Boston | L 3-4 | 9-7-0 | | | | | |
| 17 | 12/18 | @ Toronto | L 4-8 | 9-8-0 | | | | | |
| 18 | 12/19 | TORONTO | L 2-5 | 9-9-0 | | | | | |
| 19 | 12/22 | DETROIT | W 7-1 | 10-9-0 | | | | | |
| 20 | 12/25 | @ Montreal | L 1-5 | 10-10-0 | | | | | |
| 21 | 12/26 | @ NY Rangers | L 6-7 | 10-11-0 | | | | | |
| 22 | 01/01 | MONTREAL | L 0-4 | 10-12-0 | | | | | |
| 23 | 01/04 | @ Boston | L 4-6 | 10-13-0 | | | | | |
| 24 | 01/06 | @ Toronto | L 1-6 | 10-14-0 | | | | | |
| 25 | 01/09 | @ Detroit | L 2-4 | 10-15-0 | | | | | |
| 26 | 01/13 | @ NY Rangers | W 5-2 | 11-15-0 | | | | | |
| 27 | 01/16 | MONTREAL | T 1-1 | 11-15-1 | | | | | |
| 28 | 01/20 | @ Detroit | L 3-4 | 11-16-1 | | | | | |
| 29 | 01/23 | TORONTO | W 5-3 | 12-16-1 | | | | | |
| 30 | 01/27 | NY RANGERS | W 6-4 | 13-16-1 | | | | | |
| 31 | 01/29 | @ Toronto | W 4-3 | 14-16-1 | | | | | |
| 32 | 01/30 | DETROIT | W 3-2 | 15-16-1 | | | | | |
| 33 | 02/01 | @ Boston | W 2-0 | 16-16-1 | | | | | |
| 34 | 02/05 | @ Montreal | L 1-6 | 16-17-1 | | | | | |
| 35 | 02/06 | @ NY Rangers | T 4-4 | 16-17-2 | | | | | |
| 36 | 02/10 | BOSTON | L 4-5 | 16-18-2 | | | | | |
| 37 | 02/13 | MONTREAL | T 2-2 | 16-18-3 | | | | | |



| PLAYER | GP | G | A | PTS | PIM | PLAYER | GP | G | A | PTS | PIM |
|-----------------|----|----|----|-----|-----|-----------------|----|---|---|-----|-----|
| BENTLEY, DOUG | 50 | 38 | 39 | 77 | 22 | BUTTREY, GORDON | 10 | 0 | 0 | 0 | 0 |
| SMITH, CLINT | 50 | 23 | 49 | 72 | 4 | FARRANT, WALT | 1 | 0 | 0 | 0 | 0 |
| MOSIENKO, BILL | 50 | 32 | 38 | 70 | 10 | HARMS, JOHN | 1 | 0 | 0 | 0 | 0 |
| DAHLSTROM, CARL | 50 | 20 | 22 | 42 | 8 | THOMPSON, PAUL | 1 | 0 | 0 | 0 | 0 |
| ALLEN, GEORGE | 45 | 17 | 24 | 41 | 36 | KARAKAS, MIKE | 26 | 0 | 0 | 0 | 0 |
| MARCH, HAROLD | 48 | 10 | 27 | 37 | 16 | HIGHTON, HEC | 24 | 0 | 0 | 0 | 0 |
| SEIBERT, EARL | 50 | 8 | 25 | 33 | 40 | | | | | | |
| GOTTSELIG, JOHN | 45 | 8 | 15 | 23 | 6 | | | | | | |
| PURPUR, CILFF | 40 | 9 | 10 | 19 | 13 | | | | | | |
| JOHNSON, VIRGIL | 48 | 1 | 8 | 9 | 23 | | | | | | |
| THOMS, BILL | 7 | 3 | 5 | 8 | 2 | | | | | | |
| WIEBE, ART | 21 | 2 | 4 | 6 | 2 | | | | | | |
| HEYLIGER, VIC | 26 | 2 | 3 | 5 | 2 | | | | | | |
| CAMPBELL, DON | 17 | 1 | 3 | 4 | 8 | | | | | | |
| TOUPIN, JAUQUES | 8 | 1 | 2 | 3 | 0 | | | | | | |
| GRIGOR, GEORGE | 2 | 1 | 0 | 1 | 0 | | | | | | |
| COOPER, JOE | 13 | 1 | 0 | 1 | 17 | | | | | | |
| DYTE, JOHN | 27 | 1 | 0 | 1 | 21 | | | | | | |

| GOALIES | GP | W | L | T | MINS | GA | SO | AVG |
|---------------|----|----|----|---|------|-----|----|------|
| KARAKAS, MIKE | 26 | 12 | 9 | 5 | 1560 | 79 | 3 | 3.04 |
| HIGHTON, HEC | 24 | 10 | 14 | 0 | 1440 | 108 | 0 | 4.5 |

HISTORY



HISTORY OF THE BLACKHAWKS

1944-45 CHICAGO BLACKHAWKS 13-30-7, 33 POINTS, 5TH NHL

| GM | DATE | OPPONENT | RESULT | RECORD | GM | DATE | OPPONENT | RESULT | RECORD |
|----|-------|--------------|--------|--------|----|-------|--------------|--------|---------|
| 1 | 10/29 | TORONTO | L 5-11 | 0-1-0 | 40 | 02/21 | BOSTON | W 5-0 | 9-25-6 |
| 2 | 11/01 | NY RANGERS | W 8-3 | 1-1-0 | 41 | 02/24 | @ Detroit | L 2-4 | 9-26-6 |
| 3 | 11/05 | BOSTON | L 3-6 | 1-2-0 | 42 | 02/25 | DETROIT | L 1-3 | 9-27-6 |
| 4 | 11/09 | @ Montreal | L 2-9 | 1-3-0 | 43 | 02/27 | @ Toronto | T 3-3 | 9-27-7 |
| 5 | 11/12 | MONTREAL | L 2-4 | 1-4-0 | 44 | 03/01 | @ NY Rangers | W 5-3 | 10-27-7 |
| 6 | 11/14 | @ Boston | L 5-7 | 1-5-0 | 45 | 03/04 | MONTREAL | W 6-4 | 11-27-7 |
| 7 | 11/18 | @ Toronto | L 4-5 | 1-6-0 | 46 | 03/07 | NY RANGERS | W 6-3 | 12-27-7 |
| 8 | 11/19 | TORONTO | L 3-4 | 1-7-0 | 47 | 03/11 | @ Boston | L 2-7 | 12-28-7 |
| 9 | 11/23 | NY RANGERS | T 4-4 | 1-7-1 | 48 | 03/15 | BOSTON | L 3-5 | 12-29-7 |
| 10 | 11/25 | @ Detroit | L 4-7 | 1-8-1 | 49 | 03/17 | @ Montreal | L 3-4 | 12-30-7 |
| 11 | 11/26 | DETROIT | W 6-5 | 2-8-1 | 50 | 03/18 | @ Detroit | W 5-3 | 13-30-7 |
| 12 | 11/30 | BOSTON | L 2-7 | 2-9-1 | | | | | |
| 13 | 12/03 | MONTREAL | L 1-2 | 2-10-1 | | | | | |
| 14 | 12/10 | @ NY Rangers | T 1-1 | 2-10-2 | | | | | |
| 15 | 12/17 | DETROIT | W 2-1 | 3-10-2 | | | | | |
| 16 | 12/20 | NY RANGERS | L 1-3 | 3-11-2 | | | | | |
| 17 | 12/23 | @ Montreal | L 1-2 | 3-12-2 | | | | | |
| 18 | 12/24 | @ NY Rangers | T 3-3 | 3-12-3 | | | | | |
| 19 | 12/28 | @ Boston | L 1-2 | 3-13-3 | | | | | |
| 20 | 12/30 | @ Toronto | L 0-4 | 3-14-3 | | | | | |
| 21 | 12/31 | @ Detroit | L 2-6 | 3-15-3 | | | | | |
| 22 | 01/01 | DETROIT | L 2-4 | 3-16-3 | | | | | |
| 23 | 01/06 | @ Montreal | L 1-10 | 3-17-3 | | | | | |
| 24 | 01/07 | @ NY Rangers | T 0-0 | 3-17-4 | | | | | |
| 25 | 01/14 | BOSTON | W 4-1 | 4-17-4 | | | | | |
| 26 | 01/17 | MONTREAL | L 2-4 | 4-18-4 | | | | | |
| 27 | 01/20 | @ Toronto | L 4-8 | 4-19-4 | | | | | |
| 28 | 01/21 | TORONTO | W 4-0 | 5-19-4 | | | | | |
| 29 | 01/24 | NY RANGERS | L 3-4 | 5-20-4 | | | | | |
| 30 | 01/27 | @ Detroit | L 1-5 | 5-21-4 | | | | | |
| 31 | 01/28 | DETROIT | L 2-4 | 5-22-4 | | | | | |
| 32 | 01/30 | @ Boston | W 5-3 | 6-22-4 | | | | | |
| 33 | 02/01 | @ Montreal | T 1-1 | 6-22-5 | | | | | |
| 34 | 02/04 | TORONTO | L 3-4 | 6-23-5 | | | | | |
| 35 | 02/10 | @ Toronto | W 2-1 | 7-23-5 | | | | | |
| 36 | 02/11 | TORONTO | W 2-1 | 8-23-5 | | | | | |
| 37 | 02/13 | @ Boston | L 2-3 | 8-24-5 | | | | | |
| 38 | 02/15 | @ NY Rangers | L 2-6 | 8-25-5 | | | | | |
| 39 | 02/18 | MONTREAL | T 0-0 | 8-25-6 | | | | | |



| PLAYER | GP | G | A | PTS | PIM | PLAYER | GP | G | A | PTS | PIM |
|----------------------|----|----|----|-----|-----|------------------|----|---|---|-----|-----|
| MOSIENKO, BILL | 50 | 28 | 26 | 54 | 0 | SIMON, JOHN | 29 | 0 | 1 | 1 | 9 |
| SMITH, CLINT | 50 | 23 | 31 | 54 | 0 | KARAKAS, MIKE | 48 | 0 | 1 | 1 | 0 |
| HORECK, PETE | 50 | 20 | 16 | 36 | 44 | JOHNSON, VIRGIL | 2 | 0 | 1 | 1 | 2 |
| COOPER, JOE | 50 | 4 | 17 | 21 | 50 | PAPIKE, JOE | 2 | 0 | 1 | 1 | 2 |
| DAHLSTROM, CARL | 40 | 6 | 13 | 19 | 0 | GOTTSSELIG, JOHN | 1 | 0 | 0 | 0 | 0 |
| MC DONALD, BYRON | 26 | 6 | 13 | 19 | 0 | ZOBOROSKY, MARTY | 1 | 0 | 0 | 0 | 2 |
| GROSSO, DON | 21 | 9 | 6 | 15 | 4 | BRETTO, JOE | 3 | 0 | 0 | 0 | 4 |
| SEIBERT, EARL | 22 | 7 | 8 | 15 | 13 | STEVENSON, DOUG | 2 | 0 | 0 | 0 | 0 |
| BRAYSHAW, RUSS | 43 | 5 | 9 | 14 | 14 | | | | | | |
| MARCH, HAROLD | 38 | 5 | 5 | 10 | 12 | | | | | | |
| HARMS, JOHN | 43 | 5 | 5 | 10 | 21 | | | | | | |
| FRASER, JAMES HARVEY | 21 | 5 | 4 | 9 | 0 | | | | | | |
| PURPUR, CLIFF | 21 | 2 | 7 | 9 | 11 | | | | | | |
| CHECK, LUDE | 26 | 6 | 2 | 8 | 4 | | | | | | |
| THOMS, BILL | 21 | 2 | 6 | 8 | 8 | | | | | | |
| FIELD, WILFRED | 39 | 3 | 4 | 7 | 22 | | | | | | |
| MITCHELL, RED | 40 | 3 | 4 | 7 | 16 | | | | | | |
| RAMSEY, LES | 11 | 2 | 2 | 4 | 2 | | | | | | |

| GOALIES | GP | W | L | T | MINS | GA | SO | AVG |
|-----------------|----|----|----|---|------|-----|----|-----|
| KARAKAS, MIKE | 48 | 12 | 29 | 7 | 2880 | 187 | 4 | 3.9 |
| STEVENSON, DOUG | 2 | 1 | 1 | 0 | 120 | 7 | 0 | 3.5 |

HISTORY

HISTORY OF THE BLACKHAWKS

1945-46 CHICAGO BLACKHAWKS 23-20-7, 53 POINTS, 3RD NHL

| GM | DATE | OPPONENT | RESULT | RECORD | GM | DATE | OPPONENT | RESULT | RECORD |
|----|-------|--------------|--------|---------|----|-------|------------|--------|---------|
| 1 | 10/24 | @ Boston | W 5-4 | 1-0-0 | 38 | 02/13 | MONTREAL | L 1-5 | 20-14-4 |
| 2 | 10/27 | @ Montreal | L 4-8 | 1-1-0 | 39 | 02/16 | @ Detroit | T 3-3 | 20-14-5 |
| 3 | 10/31 | NY RANGERS | W 5-1 | 2-1-0 | 40 | 02/17 | DETROIT | T 2-2 | 20-14-6 |
| 4 | 11/04 | TORONTO | W 7-4 | 3-1-0 | 41 | 02/20 | BOSTON | W 4-3 | 21-14-6 |
| 5 | 11/08 | @ NY Rangers | W 5-4 | 4-1-0 | 42 | 02/24 | NY RANGERS | T 2-2 | 21-14-7 |
| 6 | 11/10 | @ Toronto | L 2-3 | 4-2-0 | 43 | 03/02 | @ Toronto | L 4-9 | 21-15-7 |
| 7 | 11/11 | TORONTO | W 5-3 | 5-2-0 | 44 | 03/03 | BOSTON | W 5-3 | 22-15-7 |
| 8 | 11/15 | @ Detroit | L 2-5 | 5-3-0 | 45 | 03/06 | TORONTO | L 2-5 | 22-16-7 |
| 9 | 11/18 | DETROIT | L 3-5 | 5-4-0 | 46 | 03/10 | MONTREAL | L 1-3 | 22-17-7 |
| 10 | 11/22 | NY RANGERS | T 3-3 | 5-4-1 | 47 | 03/13 | DETROIT | W 9-4 | 23-17-7 |
| 11 | 11/25 | MONTREAL | W 5-1 | 6-4-1 | 48 | 03/14 | @ Detroit | L 3-7 | 23-18-7 |
| 12 | 12/01 | @ Toronto | W 8-2 | 7-4-1 | 49 | 03/16 | @ Montreal | L 3-6 | 23-19-7 |
| 13 | 12/02 | TORONTO | L 3-5 | 7-5-1 | 50 | 03/17 | @ Boston | L 3-5 | 23-20-7 |
| 14 | 12/05 | @ Boston | L 3-6 | 7-6-1 | | | | | |
| 15 | 12/09 | BOSTON | W 8-3 | 8-6-1 | | | | | |
| 16 | 12/13 | @ NY Rangers | W 7-4 | 9-6-1 | | | | | |
| 17 | 12/16 | DETROIT | W 6-4 | 10-6-1 | | | | | |
| 18 | 12/19 | MONTREAL | T 4-4 | 10-6-2 | | | | | |
| 19 | 12/22 | @ Detroit | W 6-4 | 11-6-2 | | | | | |
| 20 | 12/23 | DETROIT | T 4-4 | 11-6-3 | | | | | |
| 21 | 12/29 | @ Montreal | W 5-4 | 12-6-3 | | | | | |
| 22 | 12/30 | @ NY Rangers | L 2-3 | 12-7-3 | | | | | |
| 23 | 01/01 | TORONTO | W 3-1 | 13-7-3 | | | | | |
| 24 | 01/05 | @ Toronto | W 3-0 | 14-7-3 | | | | | |
| 25 | 01/06 | @ Detroit | L 2-3 | 14-8-3 | | | | | |
| 26 | 01/12 | @ Boston | L 3-4 | 14-9-3 | | | | | |
| 27 | 01/13 | @ NY Rangers | L 2-3 | 14-10-3 | | | | | |
| 28 | 01/16 | @ Montreal | W 2-1 | 15-10-3 | | | | | |
| 29 | 01/20 | NY RANGERS | W 9-1 | 16-10-3 | | | | | |
| 30 | 01/23 | MONTREAL | W 7-2 | 17-10-3 | | | | | |
| 31 | 01/26 | @ Toronto | L 5-6 | 17-11-3 | | | | | |
| 32 | 01/27 | BOSTON | W 3-1 | 18-11-3 | | | | | |
| 33 | 01/30 | @ Boston | L 3-4 | 18-12-3 | | | | | |
| 34 | 02/03 | BOSTON | W 3-1 | 19-12-3 | | | | | |
| 35 | 02/06 | NY RANGERS | W 6-2 | 20-12-3 | | | | | |
| 36 | 02/09 | @ Montreal | L 2-6 | 20-13-3 | | | | | |
| 37 | 02/10 | @ NY Rangers | T 2-2 | 20-13-4 | | | | | |



| PLAYER | GP | G | A | PTS | PIM | PLAYER | GP | G | A | PTS | PIM |
|------------------|----|----|----|-----|-----|-----------------|----|---|---|-----|-----|
| BENTLEY, MAX | 47 | 31 | 30 | 61 | 6 | REISE, LEO, JR. | 6 | 0 | 0 | 0 | 6 |
| SMITH, CLINT | 50 | 26 | 24 | 50 | 2 | KARAKAS, MIKE | 48 | 0 | 0 | 0 | 5 |
| MOSIENKO, BILL | 40 | 18 | 30 | 48 | 12 | STEVENSON, DOUG | 2 | 0 | 0 | 0 | 0 |
| KALETA, ALEX | 49 | 19 | 27 | 46 | 17 | | | | | | |
| HORECK, PETE | 50 | 20 | 21 | 41 | 34 | | | | | | |
| BENTLEY, DOUG | 36 | 19 | 21 | 40 | 16 | | | | | | |
| HAMIL, RED | 38 | 20 | 17 | 37 | 23 | | | | | | |
| GEE, GEORGE | 35 | 14 | 15 | 29 | 12 | | | | | | |
| ALLEN, GEORGE | 44 | 11 | 15 | 26 | 16 | | | | | | |
| GROSSO, DON | 47 | 7 | 10 | 17 | 17 | | | | | | |
| WARES, EDDIE | 45 | 4 | 11 | 15 | 34 | | | | | | |
| MARIUCCI, JOHNNY | 50 | 3 | 8 | 11 | 58 | | | | | | |
| JOHNSTON, GEORGE | 16 | 5 | 4 | 9 | 2 | | | | | | |
| COOPER, JOE | 50 | 2 | 7 | 9 | 46 | | | | | | |
| HAMILTON, REG | 48 | 1 | 7 | 8 | 31 | | | | | | |
| CHAD, JOHN | 13 | 0 | 1 | 1 | 2 | | | | | | |

| GOALIES | GP | W | L | T | MINS | GA | SO | AVG |
|-----------------|----|----|----|---|------|-----|----|------|
| KARAKAS, MIKE | 48 | 22 | 19 | 7 | 2880 | 166 | 1 | 3.46 |
| STEVENSON, DOUG | 2 | 1 | 1 | 0 | 120 | 12 | 0 | 6 |

HISTORY

HISTORY OF THE BLACKHAWKS

1946-47 CHICAGO BLACKHAWKS 19-37-4, 42 POINTS, 6TH NHL

| GM | DATE | OPPONENT | RESULT | RECORD | GM | DATE | OPPONENT | RESULT | RECORD |
|----|-------|--------------|--------|---------|----|-------|--------------|--------|---------|
| 1 | 10/20 | @ Boston | T 2-2 | 0-0-1 | 40 | 02/02 | BOSTON | W 3-1 | 13-24-3 |
| 2 | 10/23 | @ Detroit | W 6-5 | 1-0-1 | 41 | 02/05 | NY RANGERS | L 2-3 | 13-25-3 |
| 3 | 10/26 | @ Toronto | L 1-2 | 1-1-1 | 42 | 02/09 | BOSTON | W 6-4 | 14-25-3 |
| 4 | 10/30 | TORONTO | L 2-5 | 1-2-1 | 43 | 02/12 | MONTREAL | T 1-1 | 14-25-4 |
| 5 | 11/03 | BOSTON | W 5-3 | 2-2-1 | 44 | 02/15 | @ DETROIT | L 1-5 | 14-26-4 |
| 6 | 11/06 | NY RANGERS | W 6-2 | 3-2-1 | 45 | 02/16 | DETROIT | W 3-2 | 15-26-4 |
| 7 | 11/07 | @ Montreal | L 3-4 | 3-3-1 | 46 | 02/19 | TORONTO | W 5-3 | 16-26-4 |
| 8 | 11/10 | TORONTO | L 2-4 | 3-4-1 | 47 | 02/23 | BOSTON | L 4-9 | 16-27-4 |
| 9 | 11/16 | @ NY Rangers | W 6-2 | 4-4-1 | 48 | 02/26 | @ NY Rangers | W 9-7 | 17-27-4 |
| 10 | 11/17 | @ Detroit | L 2-5 | 4-5-1 | 49 | 02/27 | @ Montreal | L 5-6 | 17-28-4 |
| 11 | 11/20 | DETROIT | L 6-8 | 4-6-1 | 50 | 03/02 | DETROIT | L 1-3 | 17-29-4 |
| 12 | 11/24 | NY RANGERS | L 1-5 | 4-7-1 | 51 | 03/03 | @ NY Rangers | W 9-4 | 18-29-4 |
| 13 | 11/27 | TORONTO | W 5-2 | 5-7-1 | 52 | 03/05 | NY RANGERS | L 1-3 | 18-30-4 |
| 14 | 11/30 | @ Toronto | L 0-11 | 5-8-3 | 53 | 03/08 | @ Toronto | L 4-12 | 18-31-4 |
| 15 | 12/01 | NY RANGERS | L 1-2 | 5-9-3 | 54 | 03/09 | MONTREAL | L 1-4 | 18-32-4 |
| 16 | 12/03 | @ Montreal | L 1-4 | 5-10-3 | 55 | 03/12 | BOSTON | L 3-8 | 19-33-4 |
| 17 | 12/04 | DETROIT | T 0-0 | 5-10-2 | 56 | 03/15 | @ Detroit | L 3-8 | 19-34-4 |
| 18 | 12/08 | MONTREAL | L 3-5 | 5-11-2 | 57 | 03/16 | DETROIT | L 6-10 | 19-35-4 |
| 19 | 12/11 | @ Boston | L 1-4 | 5-12-2 | 58 | 03/19 | @ Boston | L 3-7 | 18-36-4 |
| 20 | 12/15 | TORONTO | L 3-4 | 5-13-2 | 59 | 03/22 | @ Montreal | W 5-4 | 19-36-4 |
| 21 | 12/18 | DETROIT | W 5-2 | 6-13-2 | 60 | 03/23 | @ NY Rangers | L 3-4 | 19-37-4 |
| 22 | 12/21 | @ Toronto | L 1-3 | 6-14-2 | | | | | |
| 23 | 12/22 | BOSTON | W 5-1 | 7-14-2 | | | | | |
| 24 | 12/25 | @ Boston | W 5-3 | 8-14-2 | | | | | |
| 25 | 12/28 | @ Montreal | L 2-8 | 8-15-2 | | | | | |
| 26 | 01/01 | MONTREAL | L 2-5 | 8-16-2 | | | | | |
| 27 | 01/05 | @ NY Rangers | L 0-9 | 8-17-2 | | | | | |
| 28 | 01/08 | @ Toronto | L 4-10 | 8-18-2 | | | | | |
| 29 | 01/09 | @ Detroit | W 6-4 | 9-18-2 | | | | | |
| 30 | 01/11 | @ Montreal | W 2-1 | 10-18-2 | | | | | |
| 31 | 01/12 | MONTREAL | W 3-1 | 11-18-2 | | | | | |
| 32 | 01/15 | @ Boston | L 3-6 | 11-19-2 | | | | | |
| 33 | 01/18 | @ Boston | L 1-3 | 11-20-2 | | | | | |
| 34 | 01/19 | @ NY Rangers | L 3-5 | 11-21-2 | | | | | |
| 35 | 01/22 | NY RANGERS | L 2-4 | 11-22-2 | | | | | |
| 36 | 01/23 | @ Detroit | L 2-8 | 11-23-2 | | | | | |
| 37 | 01/26 | TORONTO | T 6-6 | 11-23-3 | | | | | |
| 38 | 01/28 | MONTREAL | L 2-4 | 11-24-3 | | | | | |
| 39 | 02/01 | @ Toronto | W 5-4 | 12-24-3 | | | | | |



| PLAYER | GP | G | A | PTS | PIM | PLAYER | GP | G | A | PTS | PIM |
|------------------|----|----|----|-----|-----|-----------------|----|---|---|-----|-----|
| BENTLEY, MAX | 60 | 29 | 43 | 72 | 12 | DICK, HARRY | 12 | 0 | 1 | 1 | 12 |
| BENTLEY, DOUG | 52 | 21 | 34 | 55 | 18 | FOWLER, TOMMY | 24 | 0 | 1 | 1 | 18 |
| MOSIENKO, BILL | 59 | 25 | 27 | 52 | 2 | REISE, LEO, JR. | 17 | 0 | 0 | 0 | 18 |
| KALETA, ALEX | 57 | 24 | 20 | 44 | 37 | BIBEAULT, PAUL | 41 | 0 | 0 | 0 | 2 |
| HAMILL, RED | 60 | 21 | 19 | 40 | 12 | FRANCIS, EMILE | 19 | 0 | 0 | 0 | 0 |
| GEE, GEORGE | 60 | 20 | 20 | 40 | 26 | | | | | | |
| BROWN, ADAM | 42 | 11 | 25 | 36 | 59 | | | | | | |
| SMITH, CLINT | 52 | 9 | 17 | 26 | 6 | | | | | | |
| GADSBY, BILL | 48 | 8 | 10 | 18 | 31 | | | | | | |
| WARES, EDDIE | 60 | 4 | 7 | 11 | 21 | | | | | | |
| MARIUCCI, JOHNNY | 52 | 2 | 9 | 11 | 110 | | | | | | |
| HORECK, PETE | 18 | 4 | 6 | 10 | 12 | | | | | | |
| ASHWORTH, FRANK | 18 | 5 | 4 | 9 | 2 | | | | | | |
| NATRASS, RALPH | 35 | 4 | 5 | 9 | 34 | | | | | | |
| JACKSON, JOHN | 48 | 2 | 5 | 7 | 38 | | | | | | |
| JOHNSTON, GEORGE | 10 | 3 | 1 | 4 | 0 | | | | | | |
| BLADE, HANK | 18 | 1 | 3 | 4 | 2 | | | | | | |
| HAMILTON, REG | 10 | 0 | 3 | 3 | 2 | | | | | | |

| GOALIES | GP | W | L | T | MINS | GA | SO | AVG |
|----------------|----|----|----|---|------|-----|----|------|
| BIBEAULT, PAUL | 41 | 13 | 25 | 3 | 2460 | 170 | 1 | 4.15 |
| FRANCIS, EMILE | 19 | 6 | 12 | 1 | 1140 | 104 | 0 | 5.47 |

HISTORY

HISTORY OF THE BLACKHAWKS

1947-48 CHICAGO BLACKHAWKS 20-34-6, 46 POINTS, 6TH NHL

| GM | DATE | OPPONENT | RESULT | RECORD | GM | DATE | OPPONENT | RESULT | RECORD |
|----|-------|--------------|--------|---------|----|-------|--------------|--------|---------|
| 1 | 10/15 | @ Detroit | L 2-4 | 0-1-0 | 38 | 01/24 | @ Toronto | L 1-2 | 11-25-2 |
| 2 | 10/18 | @ Montreal | L 2-4 | 0-2-0 | 39 | 01/25 | TORONTO | T 4-4 | 11-25-3 |
| 3 | 10/25 | @ Toronto | L 1-5 | 0-3-0 | 40 | 01/28 | NY RANGERS | L 2-3 | 11-26-3 |
| 4 | 10/26 | @ Boston | L 2-3 | 0-4-0 | 41 | 01/31 | @ Boston | W 7-4 | 12-26-3 |
| 5 | 10/29 | DETROIT | L 2-5 | 0-5-0 | 42 | 02/01 | @ NY Rangers | T 2-2 | 12-26-4 |
| 6 | 11/02 | MONTREAL | L 2-4 | 0-6-0 | 43 | 02/03 | DETROIT | L 1-4 | 12-27-4 |
| 7 | 11/05 | BOSTON | L 1-2 | 0-7-0 | 44 | 02/05 | @ Montreal | W 7-2 | 13-27-4 |
| 8 | 11/09 | NY RANGERS | W 8-5 | 1-7-0 | 45 | 02/08 | NY RANGERS | T 2-2 | 13-27-5 |
| 9 | 11/12 | @ Toronto | W 5-4 | 2-7-0 | 46 | 02/11 | @ Boston | W 3-0 | 14-27-5 |
| 10 | 11/13 | @ Montreal | L 2-5 | 2-8-0 | 47 | 02/15 | MONTREAL | W 2-1 | 15-27-5 |
| 11 | 11/15 | @ NY Rangers | W 5-3 | 3-8-0 | 48 | 02/18 | BOSTON | L 2-4 | 15-28-5 |
| 12 | 11/16 | TORONTO | L 4-5 | 3-9-0 | 49 | 02/22 | TORONTO | L 2-3 | 15-29-5 |
| 13 | 11/19 | MONTREAL | T 2-2 | 3-9-1 | 50 | 02/25 | @ NY Rangers | W 7-4 | 16-29-5 |
| 14 | 11/22 | @ Detroit | L 5-8 | 3-10-1 | 51 | 02/28 | @ Toronto | L 3-4 | 16-30-5 |
| 15 | 11/23 | DETROIT | L 3-9 | 3-11-1 | 52 | 02/29 | BOSTON | W 5-1 | 17-30-5 |
| 16 | 11/26 | BOSTON | W 5-3 | 4-11-1 | 53 | 03/03 | @ Boston | T 4-4 | 17-30-6 |
| 17 | 11/30 | NY RANGERS | L 2-6 | 4-12-1 | 54 | 03/07 | MONTREAL | W 9-3 | 18-30-6 |
| 18 | 12/03 | @ Boston | T 4-4 | 4-12-2 | 55 | 03/09 | DETROIT | W 4-1 | 19-30-6 |
| 19 | 12/06 | @ Toronto | L 5-12 | 4-13-2 | 56 | 03/10 | @ Detroit | L 2-7 | 19-31-6 |
| 20 | 12/07 | TORONTO | L 2-3 | 4-14-2 | 57 | 03/14 | TORONTO | L 0-3 | 19-32-6 |
| 21 | 12/10 | BOSTON | W 6-5 | 5-14-2 | 58 | 03/17 | NY RANGERS | L 2-5 | 19-33-6 |
| 22 | 12/13 | @ Detroit | L 3-4 | 5-15-2 | 59 | 03/20 | @ Montreal | L 4-7 | 19-34-6 |
| 23 | 12/14 | MONTREAL | L 3-4 | 5-16-2 | 60 | 03/21 | @ NY Rangers | W 4-3 | 20-34-6 |
| 24 | 12/17 | DETROIT | L 1-7 | 5-17-2 | | | | | |
| 25 | 12/21 | TORONTO | L 1-3 | 5-18-2 | | | | | |
| 26 | 12/23 | NY RANGERS | W 7-1 | 6-18-2 | | | | | |
| 27 | 12/25 | @ Boston | W 6-1 | 7-18-2 | | | | | |
| 28 | 12/27 | @ Montreal | L 1-3 | 7-19-2 | | | | | |
| 29 | 12/31 | @ Detroit | L 0-4 | 7-20-2 | | | | | |
| 30 | 01/01 | DETROIT | L 1-4 | 7-21-2 | | | | | |
| 31 | 01/04 | @ NY Rangers | W 4-1 | 8-21-2 | | | | | |
| 32 | 01/10 | @ Toronto | L 4-6 | 8-22-2 | | | | | |
| 33 | 01/11 | BOSTON | W 4-1 | 9-22-2 | | | | | |
| 34 | 01/14 | @ NY Rangers | L 2-4 | 9-23-2 | | | | | |
| 35 | 01/17 | @ Montreal | L 1-3 | 9-24-2 | | | | | |
| 36 | 01/18 | @ Detroit | W 5-4 | 10-24-2 | | | | | |
| 37 | 01/21 | MONTREAL | W 3-1 | 11-24-2 | | | | | |



| PLAYER | GP | G | A | PTS | PIM | PLAYER | GP | G | A | PTS | PIM |
|------------------|----|----|----|-----|-----|----------------|----|---|---|-----|-----|
| BENTLEY, DOUG | 60 | 20 | 37 | 57 | 16 | BLADE, HANK | 6 | 1 | 0 | 1 | 0 |
| STEWART, GAYE | 54 | 26 | 29 | 55 | 74 | THOMAS, CY | 6 | 1 | 0 | 1 | 8 |
| POILE, BUD | 54 | 23 | 29 | 52 | 14 | MICHALUK, ART | 5 | 0 | 0 | 0 | 0 |
| CONACHER, ROY | 52 | 22 | 27 | 49 | 4 | BALDWIN, DOUG | 5 | 0 | 0 | 0 | 2 |
| GEE, GEORGE | 46 | 14 | 25 | 39 | 18 | FRANCIS, EMILE | 54 | 0 | 0 | 0 | 6 |
| BODNAR, GUS | 46 | 13 | 22 | 35 | 23 | JACKSON, DOUG | 6 | 0 | 0 | 0 | 0 |
| KALETA, ALEX | 52 | 10 | 16 | 26 | 40 | | | | | | |
| MOSIENKO, BILL | 40 | 16 | 9 | 25 | 0 | | | | | | |
| HAMILL, ROBERT | 60 | 11 | 13 | 24 | 18 | | | | | | |
| DICKENS, ERNIE | 54 | 5 | 15 | 20 | 30 | | | | | | |
| PRYSTAL, METRO | 54 | 7 | 11 | 18 | 25 | | | | | | |
| BROWN, ADAM | 32 | 7 | 10 | 17 | 41 | | | | | | |
| NATRASS, RALPH | 60 | 5 | 12 | 17 | 79 | | | | | | |
| GADSDY, BILL | 60 | 6 | 10 | 16 | 66 | | | | | | |
| GOLDHAM, BOB | 38 | 2 | 9 | 11 | 38 | | | | | | |
| BENTLEY, MAX | 6 | 3 | 3 | 6 | 0 | | | | | | |
| MARIUCCI, JOHNNY | 51 | 1 | 4 | 5 | 63 | | | | | | |
| BUTLER, DICK | 7 | 2 | 0 | 2 | 0 | | | | | | |

| GOALIES | GP | W | L | T | MINS | GA | SO | AVG |
|----------------|----|----|----|---|------|-----|----|------|
| FRANCIS, EMILE | 54 | 18 | 31 | 5 | 3240 | 183 | 1 | 3.39 |
| JACKSON, DOUG | 6 | 2 | 3 | 1 | 360 | 42 | 0 | 7 |

HISTORY



HISTORY OF THE BLACKHAWKS

1948-49 CHICAGO BLACKHAWKS 21-31-8, 50 POINTS, 5TH NHL

| GM | DATE | OPPONENT | RESULT | RECORD | GM | DATE | OPPONENT | RESULT | RECORD |
|----|-------|--------------|--------|---------|----|-------|--------------|--------|---------|
| 1 | 10/13 | @ Detroit | L 1-3 | 0-1-0 | 40 | 01/29 | @ Toronto | T 4-4 | 15-20-5 |
| 2 | 10/16 | @ Montreal | L 2-8 | 0-2-0 | 41 | 01/30 | TORONTO | W 4-2 | 16-20-5 |
| 3 | 10/20 | @ Boston | L 3-8 | 0-3-0 | 42 | 02/02 | @ Detroit | L 4-6 | 16-21-5 |
| 4 | 10/23 | @ Toronto | L 1-6 | 0-4-0 | 43 | 02/03 | DETROIT | L 2-4 | 16-22-5 |
| 5 | 10/28 | BOSTON | L 1-5 | 0-5-0 | 44 | 02/06 | NY RANGERS | L 0-2 | 16-23-5 |
| 6 | 10/31 | TORONTO | W 2-1 | 1-5-0 | 45 | 02/09 | @ Boston | L 3-5 | 16-24-5 |
| 7 | 11/07 | NY RANGERS | W 4-2 | 2-5-0 | 46 | 02/10 | @ NY Rangers | W 3-1 | 17-24-5 |
| 8 | 11/10 | @ NY Rangers | L 3-4 | 2-6-0 | 47 | 02/13 | MONTREAL | W 4-3 | 18-24-5 |
| 9 | 11/11 | @ Montreal | L 1-4 | 2-7-0 | 48 | 02/16 | BOSTON | W 5-1 | 19-24-5 |
| 10 | 11/13 | @ Toronto | W 6-3 | 3-7-0 | 49 | 02/20 | TORONTO | L 3-4 | 19-25-5 |
| 11 | 11/14 | DETROIT | L 1-3 | 3-8-0 | 50 | 02/24 | MONTREAL | L 1-3 | 19-26-5 |
| 12 | 11/17 | MONTREAL | W 4-3 | 4-8-0 | 51 | 02/26 | @ Toronto | T 2-2 | 19-26-6 |
| 13 | 11/21 | TORONTO | T 3-3 | 4-8-1 | 52 | 02/27 | BOSTON | T 2-2 | 19-26-7 |
| 14 | 11/25 | NY RANGERS | W 6-4 | 5-8-1 | 53 | 03/02 | NY RANGERS | W 5-2 | 20-26-7 |
| 15 | 11/27 | @ Detroit | W 5-3 | 6-8-1 | 54 | 03/05 | @ Detroit | L 5-6 | 20-27-7 |
| 16 | 11/28 | DETROIT | L 6-9 | 6-9-1 | 55 | 03/06 | DETROIT | L 2-6 | 20-28-7 |
| 17 | 11/30 | @ NY Rangers | W 4-2 | 7-9-1 | 56 | 03/09 | MONTREAL | T 2-2 | 20-28-8 |
| 18 | 12/01 | @ Boston | L 1-5 | 7-10-1 | 57 | 03/13 | TORONTO | L 1-3 | 20-29-8 |
| 19 | 12/04 | @ Toronto | W 6-4 | 8-10-1 | 58 | 03/16 | @ Boston | W 4-3 | 21-29-8 |
| 20 | 12/05 | TORONTO | L 0-2 | 8-11-1 | 59 | 03/19 | @ Montreal | L 1-5 | 21-30-8 |
| 21 | 12/08 | BOSTON | W 4-3 | 9-11-1 | 60 | 03/20 | @ NY Rangers | L 1-5 | 21-31-8 |
| 22 | 12/11 | @ Montreal | W 5-2 | 10-11-1 | | | | | |
| 23 | 12/12 | MONTREAL | T 4-4 | 10-11-2 | | | | | |
| 24 | 12/15 | DETROIT | W 5-1 | 11-11-2 | | | | | |
| 25 | 12/19 | BOSTON | W 7-2 | 12-11-2 | | | | | |
| 26 | 12/23 | NY RANGERS | L 2-3 | 12-12-2 | | | | | |
| 27 | 12/25 | @ Boston | L 1-2 | 12-13-2 | | | | | |
| 28 | 12/26 | @ NY Rangers | W 2-1 | 13-13-2 | | | | | |
| 29 | 01/01 | DETROIT | W 5-3 | 14-13-2 | | | | | |
| 30 | 01/02 | @ Detroit | L 3-5 | 14-14-2 | | | | | |
| 31 | 01/05 | @ NY Rangers | L 1-3 | 14-15-2 | | | | | |
| 32 | 01/06 | @ Montreal | L 2-7 | 14-16-2 | | | | | |
| 33 | 01/08 | @ Toronto | T 3-3 | 14-16-3 | | | | | |
| 34 | 01/09 | BOSTON | W 4-2 | 15-16-3 | | | | | |
| 35 | 01/15 | @ Montreal | L 1-7 | 15-17-3 | | | | | |
| 36 | 01/16 | @ Boston | L 1-3 | 15-18-3 | | | | | |
| 37 | 01/19 | @ Detroit | L 1-2 | 15-19-3 | | | | | |
| 38 | 01/23 | NY RANGERS | T 2-2 | 15-19-4 | | | | | |
| 39 | 01/26 | MONTREAL | L 2-3 | 15-20-4 | | | | | |



| PLAYER | GP | G | A | PTS | PIM | PLAYER | GP | G | A | PTS | PIM |
|----------------|----|----|----|-----|-----|-------------|----|---|---|-----|-----|
| CONACHER, ROY | 60 | 26 | 42 | 68 | 8 | GEE, GEORGE | 4 | 0 | 2 | 2 | 4 |
| BENTLEY, DOUG | 58 | 23 | 43 | 66 | 38 | POILE, BUD | 4 | 0 | 0 | 0 | 2 |
| CONACHER, JIM | 55 | 25 | 23 | 48 | 41 | HENRY, JIM | 60 | 0 | 0 | 0 | 0 |
| BODNAR, GUS | 59 | 19 | 26 | 45 | 14 | | | | | | |
| MOSIENKO, BILL | 60 | 17 | 25 | 42 | 6 | | | | | | |
| STEWART, GAYE | 54 | 20 | 18 | 38 | 57 | | | | | | |
| GUIDOLIN, BEP | 56 | 4 | 17 | 21 | 116 | | | | | | |
| BROWN, ADAM | 58 | 8 | 12 | 20 | 69 | | | | | | |
| PRYSTAL, METRO | 59 | 12 | 7 | 19 | 19 | | | | | | |
| NATRASS, RALPH | 60 | 4 | 10 | 14 | 99 | | | | | | |
| GADSBY, BILL | 50 | 3 | 10 | 13 | 85 | | | | | | |
| HAMILL, RED | 57 | 8 | 4 | 12 | 16 | | | | | | |
| GOLDHAM, BOB | 60 | 1 | 10 | 11 | 43 | | | | | | |
| DICKENS, ERNIE | 59 | 2 | 3 | 5 | 14 | | | | | | |
| MC CAIG, DOUG | 55 | 1 | 3 | 4 | 60 | | | | | | |
| OLMSTEAD, BERT | 9 | 0 | 2 | 2 | 4 | | | | | | |

| GOALIES | GP | W | L | T | MINS | GA | SO | AVG |
|------------|----|----|----|---|------|-----|----|------|
| HENRY, JIM | 60 | 21 | 31 | 8 | 3600 | 211 | 0 | 3.52 |

HISTORY

HISTORY OF THE BLACKHAWKS

1949-50 CHICAGO BLACKHAWKS 22-38-10, 54 POINTS, 6TH NHL

| GM | DATE | OPPONENT | RESULT | RECORD | GM | DATE | OPPONENT | RESULT | RECORD | |
|----|-------|--------------|--------|--------|----|-------|--------------|--------|--------|----------|
| 1 | 10/13 | @ Montreal | L | 0-4 | 38 | 01/10 | MONTREAL | L | 3-7 | 11-19-8 |
| 2 | 10/15 | @ Toronto | T | 4-4 | 39 | 01/14 | @ Montreal | L | 0-3 | 11-20-8 |
| 3 | 10/19 | @ Boston | L | 4-7 | 40 | 01/15 | @ Boston | W | 5-1 | 12-20-8 |
| 4 | 10/23 | @ Detroit | T | 3-3 | 41 | 01/18 | DETROIT | L | 4-5 | 12-21-8 |
| 5 | 10/25 | NY RANGERS | L | 1-2 | 42 | 01/21 | @ Detroit | L | 3-5 | 12-22-8 |
| 6 | 10/27 | DETROIT | L | 1-3 | 43 | 01/22 | NY RANGERS | W | 4-3 | 13-22-8 |
| 7 | 10/29 | @ NY Rangers | W | 2-0 | 44 | 01/26 | BOSTON | W | 5-1 | 14-22-8 |
| 8 | 10/30 | BOSTON | W | 10-4 | 45 | 01/28 | @ Toronto | L | 1-9 | 14-23-8 |
| 9 | 11/02 | MONTREAL | W | 4-1 | 46 | 01/29 | TORONTO | L | 0-4 | 14-24-8 |
| 10 | 11/06 | TORONTO | L | 2-4 | 47 | 02/01 | TORONTO | W | 3-0 | 15-24-8 |
| 11 | 11/09 | @ Boston | W | 3-1 | 48 | 02/04 | @ Montreal | W | 6-2 | 16-24-8 |
| 12 | 11/12 | @ Toronto | L | 0-4 | 49 | 02/05 | MONTREAL | L | 3-4 | 16-25-8 |
| 13 | 11/13 | MONTREAL | T | 0-0 | 50 | 02/08 | @ Detroit | L | 2-9 | 16-26-8 |
| 14 | 11/16 | @ Detroit | L | 1-4 | 51 | 02/09 | NY RANGERS | L | 3-5 | 16-27-8 |
| 15 | 11/17 | BOSTON | W | 8-3 | 52 | 02/12 | TORONTO | T | 1-1 | 16-27-8 |
| 16 | 11/20 | NY RANGERS | L | 2-5 | 53 | 02/15 | DETROIT | W | 3-0 | 17-27-8 |
| 17 | 11/24 | DETROIT | T | 3-3 | 54 | 02/19 | BOSTON | T | 4-4 | 17-27-9 |
| 18 | 11/26 | @ Detroit | W | 7-2 | 55 | 02/22 | @ NY Rangers | L | 0-3 | 17-28-10 |
| 19 | 11/27 | TORONTO | W | 6-3 | 56 | 02/23 | NY RANGERS | L | 3-7 | 17-29-10 |
| 20 | 12/01 | BOSTON | W | 5-4 | 57 | 02/26 | DETROIT | L | 1-4 | 17-30-10 |
| 21 | 12/03 | @ Boston | L | 3-5 | 58 | 03/02 | MONTREAL | W | 5-2 | 18-30-10 |
| 22 | 12/04 | @ NY Rangers | L | 0-4 | 59 | 03/04 | @ Montreal | L | 1-3 | 18-31-10 |
| 23 | 12/07 | @ NY Rangers | L | 1-2 | 60 | 03/05 | @ Boston | L | 4-11 | 18-32-10 |
| 24 | 12/08 | TORONTO | L | 1-4 | 61 | 03/08 | NY RANGERS | L | 2-4 | 18-33-10 |
| 25 | 12/10 | @ Montreal | T | 1-1 | 62 | 03/11 | @ Detroit | L | 1-5 | 18-34-10 |
| 26 | 12/11 | MONTREAL | L | 0-3 | 63 | 03/12 | DETROIT | L | 2-4 | 18-35-10 |
| 27 | 12/14 | NY RANGERS | W | 5-3 | 64 | 03/15 | TORONTO | W | 4-0 | 19-35-10 |
| 28 | 12/17 | @ Toronto | W | 7-1 | 65 | 03/18 | @ Toronto | L | 1-2 | 19-36-10 |
| 29 | 12/18 | DETROIT | L | 3-5 | 66 | 03/19 | BOSTON | L | 3-4 | 19-37-10 |
| 30 | 12/21 | BOSTON | L | 1-4 | 67 | 03/21 | @ NY Rangers | W | 6-3 | 20-37-10 |
| 31 | 12/25 | @ Boston | T | 4-4 | 68 | 03/22 | @ Boston | W | 7-5 | 21-37-10 |
| 32 | 12/28 | @ NY Rangers | L | 2-5 | 69 | 03/25 | @ Montreal | L | 0-4 | 21-38-10 |
| 33 | 12/31 | @ Montreal | L | 2-3 | 70 | 03/26 | @ Detroit | W | 5-4 | 22-38-10 |
| 34 | 01/01 | MONTREAL | W | 5-1 | | | | | | |
| 35 | 01/04 | @ Toronto | T | 4-4 | | | | | | |
| 36 | 01/07 | @ Toronto | L | 2-5 | | | | | | |
| 37 | 01/08 | @ NY Rangers | T | 1-1 | | | | | | |

| PLAYER | GP | G | A | PTS | PIM | PLAYER | GP | G | A | PTS | PIM |
|----------------|----|----|----|-----|-----|----------------|----|---|---|-----|-----|
| CONACHER, ROY | 70 | 25 | 31 | 56 | 16 | BEDARD, JIM | 5 | 0 | 0 | 0 | 2 |
| BENTLEY, DOUG | 64 | 20 | 33 | 53 | 28 | MILLER, JACK | 6 | 0 | 0 | 0 | 0 |
| PRYSTAI, METRO | 65 | 29 | 22 | 51 | 31 | BRIMSEK, FRANK | 70 | 0 | 0 | 0 | 2 |
| GUIDOLIN, BEP | 70 | 17 | 34 | 51 | 42 | | | | | | |
| OLMSTEAD, BERT | 70 | 20 | 29 | 49 | 40 | | | | | | |
| MOSIENKO, BILL | 69 | 18 | 28 | 46 | 10 | | | | | | |
| STEWART, GAYE | 70 | 24 | 19 | 43 | 43 | | | | | | |
| BODNAR, GUS | 70 | 11 | 28 | 39 | 6 | | | | | | |
| GADSBY, BILL | 70 | 10 | 24 | 34 | 138 | | | | | | |
| CONACHER, JIM | 66 | 13 | 20 | 33 | 14 | | | | | | |
| NATRASS, RALPH | 68 | 5 | 11 | 16 | 96 | | | | | | |
| DICKENS, ERNIE | 70 | 0 | 13 | 13 | 22 | | | | | | |
| GOLDHAM, BOB | 67 | 2 | 10 | 12 | 57 | | | | | | |
| HAMILL, RED | 59 | 6 | 2 | 8 | 6 | | | | | | |
| BROWN, ADAM | 25 | 2 | 2 | 4 | 16 | | | | | | |
| MC CAIG, DOUG | 63 | 0 | 4 | 4 | 49 | | | | | | |
| STASIUK, VIC | 17 | 1 | 1 | 2 | 2 | | | | | | |
| LEIER, ED | 5 | 0 | 1 | 1 | 0 | | | | | | |

| GOALIES | GP | W | L | T | MIN | GA | SO | AVG |
|----------------|----|----|----|----|------|-----|----|------|
| BRIMSEK, FRANK | 70 | 22 | 38 | 10 | 4200 | 244 | 5 | 3.49 |



HISTORY



HISTORY OF THE BLACKHAWKS

1950-51 CHICAGO BLACKHAWKS 13-47-10, 36 POINTS, 6TH NHL

| GM | DATE | OPPONENT | RESULT | RECORD | GM | DATE | OPPONENT | RESULT | RECORD |
|----|-------|--------------|--------|---------|----|-------|--------------|--------|----------|
| 1 | 10/12 | @ Montreal | T 3-3 | 0-0-1 | 40 | 01/13 | @ Toronto | T 3-3 | 11-20-9 |
| 2 | 10/14 | @ Toronto | W 2-1 | 1-0-1 | 41 | 01/14 | @ Boston | L 1-5 | 11-21-9 |
| 3 | 10/15 | NY RANGERS | L 2-3 | 1-1-1 | 42 | 01/17 | DETROIT | L 2-4 | 11-22-9 |
| 4 | 10/22 | TORONTO | L 3-5 | 1-2-1 | 43 | 01/18 | @ Detroit | L 2-3 | 11-23-9 |
| 5 | 10/26 | MONTREAL | W 5-1 | 2-2-1 | 44 | 01/21 | MONTREAL | L 2-3 | 11-24-9 |
| 6 | 10/28 | @ Detroit | L 1-3 | 2-3-1 | 45 | 01/23 | DETROIT | L 2-8 | 11-25-9 |
| 7 | 10/29 | TORONTO | T 3-3 | 2-3-2 | 46 | 01/25 | NY RANGERS | L 1-2 | 11-26-9 |
| 8 | 11/02 | BOSTON | W 5-2 | 3-3-2 | 47 | 01/27 | @ Montreal | L 2-4 | 11-27-9 |
| 9 | 11/05 | NY RANGERS | W 3-1 | 4-3-2 | 48 | 01/28 | TORONTO | L 3-4 | 11-28-9 |
| 10 | 11/09 | MONTREAL | W 2-1 | 5-3-2 | 49 | 02/01 | BOSTON | W 5-2 | 12-28-9 |
| 11 | 11/11 | @ Boston | W 4-2 | 6-3-2 | 50 | 02/03 | @ Toronto | L 3-6 | 12-29-9 |
| 12 | 11/12 | @ NY Rangers | W 4-1 | 7-3-2 | 51 | 02/04 | NY RANGERS | T 4-4 | 12-29-10 |
| 13 | 11/16 | DETROIT | L 1-5 | 7-4-2 | 52 | 02/07 | @ Detroit | L 3-11 | 12-30-10 |
| 14 | 11/18 | @ Montreal | L 2-3 | 7-5-2 | 53 | 02/08 | DETROIT | L 3-4 | 12-31-10 |
| 15 | 11/19 | MONTREAL | L 0-3 | 7-6-2 | 54 | 02/11 | TORONTO | L 3-5 | 12-32-10 |
| 16 | 11/22 | @ Toronto | L 2-5 | 7-7-2 | 55 | 02/14 | @ NY Rangers | L 1-5 | 12-33-10 |
| 17 | 11/23 | BOSTON | W 4-1 | 8-7-2 | 56 | 02/15 | NY RANGERS | L 3-7 | 12-34-10 |
| 18 | 11/25 | @ Detroit | L 1-4 | 8-8-2 | 57 | 02/18 | BOSTON | L 3-7 | 12-35-10 |
| 19 | 11/26 | DETROIT | W 5-0 | 9-8-2 | 58 | 02/22 | MONTREAL | W 3-2 | 12-35-10 |
| 20 | 11/29 | @ NY Rangers | T 1-1 | 9-8-3 | 59 | 02/25 | BOSTON | L 2-3 | 12-36-10 |
| 21 | 12/02 | @ Toronto | T 0-0 | 9-8-4 | 60 | 03/01 | NY RANGERS | L 1-4 | 12-37-10 |
| 22 | 12/03 | TORONTO | T 3-3 | 9-8-5 | 61 | 03/03 | @ Toronto | L 0-3 | 12-38-10 |
| 23 | 12/06 | @ Boston | L 4-5 | 9-9-5 | 62 | 03/04 | @ Boston | L 2-10 | 12-39-10 |
| 24 | 12/09 | @ Montreal | W 5-0 | 10-9-5 | 63 | 03/07 | @ NY Rangers | L 1-3 | 12-40-10 |
| 25 | 12/10 | NY RANGERS | T 3-3 | 10-9-6 | 64 | 03/10 | @ Montreal | L 2-12 | 12-41-10 |
| 26 | 12/14 | TORONTO | L 1-7 | 10-10-6 | 65 | 03/11 | DETROIT | L 0-7 | 12-42-10 |
| 27 | 12/16 | @ Toronto | W 3-2 | 11-10-6 | 66 | 03/15 | TORONTO | L 3-5 | 12-43-10 |
| 28 | 12/17 | MONTREAL | L 3-7 | 11-11-6 | 67 | 03/17 | @ Detroit | L 2-8 | 12-44-10 |
| 29 | 12/19 | @ Detroit | L 1-6 | 11-12-6 | 68 | 03/18 | DETROIT | L 3-4 | 12-45-10 |
| 30 | 12/21 | BOSTON | L 1-3 | 11-13-6 | 69 | 03/21 | @ Boston | L 5-6 | 12-46-10 |
| 31 | 12/24 | @ NY Rangers | L 1-6 | 11-14-6 | 70 | 03/25 | @ NY Rangers | L 2-5 | 12-47-10 |
| 32 | 12/25 | @ Boston | L 4-7 | 11-15-6 | | | | | |
| 33 | 12/27 | @ Boston | T 4-4 | 11-15-7 | | | | | |
| 34 | 12/30 | @ Montreal | L 3-4 | 11-16-7 | | | | | |
| 35 | 01/01 | MONTREAL | T 3-3 | 11-16-8 | | | | | |
| 36 | 01/04 | @ Detroit | L 0-1 | 11-17-8 | | | | | |
| 37 | 01/07 | @ NY Rangers | L 2-3 | 11-18-8 | | | | | |
| 38 | 01/09 | BOSTON | L 4-5 | 11-19-8 | | | | | |
| 39 | 01/11 | @ Montreal | L 1-4 | 11-20-8 | | | | | |

| PLAYER | GP | G | A | PTS | PIM | PLAYER | GP | G | A | PTS | PIM |
|----------------|----|----|----|-----|-----|-------------------|----|---|---|-----|-----|
| CONACHER, ROY | 70 | 26 | 24 | 50 | 16 | FASHWAY, GORDON | 13 | 3 | 2 | 5 | 14 |
| BABANDO, PETE | 70 | 18 | 19 | 37 | 36 | OLMSTEAD, BERT | 15 | 2 | 1 | 3 | 0 |
| CONACHER, JIM | 52 | 10 | 27 | 37 | 16 | COFLIN, HUGH | 31 | 0 | 3 | 3 | 33 |
| MOSIENKO, BILL | 65 | 21 | 15 | 36 | 18 | LEIER, ED | 11 | 2 | 0 | 2 | 2 |
| GUIDOLIN, BEP | 69 | 12 | 22 | 34 | 56 | BEDARD, JIM | 17 | 1 | 1 | 2 | 6 |
| BENTLEY, DOUG | 44 | 9 | 23 | 32 | 20 | STEWART, JACK | 26 | 0 | 2 | 2 | 49 |
| BROWN, ADAM | 53 | 10 | 12 | 22 | 61 | HUCUL, FRED | 3 | 1 | 0 | 1 | 2 |
| POWELL, RAY | 31 | 7 | 15 | 22 | 2 | MILLER, JACK | 11 | 0 | 0 | 0 | 4 |
| MORRISON, DON | 59 | 8 | 12 | 20 | 6 | SMITH, GLEN | 2 | 0 | 0 | 0 | 0 |
| BODNAR, GUS | 44 | 8 | 12 | 20 | 8 | HAMILL, RED | 2 | 0 | 0 | 0 | 0 |
| DEWSBURY, AL | 67 | 5 | 14 | 19 | 79 | MICHALUK, JOHN | 1 | 0 | 0 | 0 | 0 |
| LUNDY, PAT | 61 | 9 | 9 | 18 | 9 | FIELDER, GUY | 3 | 0 | 0 | 0 | 0 |
| FOGOLIN, LEE | 35 | 3 | 10 | 13 | 63 | LUMLEY, HARRY | 64 | 0 | 0 | 0 | 4 |
| BLACK, STEVE | 39 | 4 | 6 | 10 | 22 | PELLETIER, MARCEL | 6 | 0 | 0 | 0 | 2 |
| GADSBY, BILL | 25 | 3 | 7 | 10 | 32 | ALMAS, RALPH | 1 | 0 | 0 | 0 | 0 |
| DICKENS, ERNIE | 70 | 2 | 8 | 10 | 20 | | | | | | |
| STASIUK, VIC | 20 | 5 | 3 | 8 | 6 | | | | | | |
| MCCAIG, DOUG | 53 | 2 | 5 | 7 | 29 | | | | | | |

| GOALIES | GP | W | L | T | MINS | GA | SO | AVG |
|-------------------|----|----|----|----|------|-----|----|-----|
| LUMLEY, HARRY | 64 | 12 | 41 | 10 | 3785 | 246 | 3 | 3.9 |
| PELLETIER, MARCEL | 6 | 1 | 5 | 0 | 355 | 29 | 0 | 4.9 |
| ALMAS, RALPH | 1 | 0 | 1 | 0 | 60 | 5 | 0 | 5 |



HISTORY OF THE BLACKHAWKS

1951-52 CHICAGO BLACKHAWKS 17-44-9, 43 POINTS, 6TH NHL

| GM | DATE | OPPONENT | RESULT | RECORD | GM | DATE | OPPONENT | RESULT | RECORD |
|----|-------|--------------|--------|---------|----|-------|--------------|--------|---------|
| 1 | 10/11 | @ Montreal | L 2-4 | 0-1-0 | 38 | 01/08 | BOSTON | L 2-7 | 11-24-3 |
| 2 | 10/13 | @ Toronto | W 3-1 | 1-1-0 | 39 | 01/12 | @ Montreal | L 3-8 | 11-25-3 |
| 3 | 10/14 | NY RANGERS | W 3-2 | 2-1-0 | 40 | 01/13 | @ Boston | L 4-5 | 11-26-3 |
| 4 | 10/18 | DETROIT | L 1-6 | 2-2-0 | 41 | 01/16 | @ NY Rangers | W 6-4 | 12-26-3 |
| 5 | 10/21 | TORONTO | T 1-1 | 2-2-1 | 42 | 01/17 | NY RANGERS | T 6-6 | 12-26-4 |
| 6 | 10/25 | MONTREAL | T 2-2 | 2-2-2 | 43 | 01/20 | TORONTO | L 1-3 | 12-27-4 |
| 7 | 10/28 | BOSTON | L 0-2 | 2-3-2 | 44 | 01/24 | MONTREAL | L 1-4 | 12-28-4 |
| 8 | 11/01 | NY RANGERS | W 4-2 | 3-3-2 | 45 | 01/26 | @ Detroit | W 3-2 | 13-28-4 |
| 9 | 11/04 | BOSTON | L 2-4 | 3-4-2 | 46 | 01/27 | DETROIT | L 0-2 | 13-29-4 |
| 10 | 11/07 | @ Toronto | L 0-1 | 3-5-2 | 47 | 01/31 | BOSTON | T 0-0 | 13-29-5 |
| 11 | 11/08 | TORONTO | L 1-3 | 3-6-2 | 48 | 02/03 | TORONTO | W 3-1 | 14-29-5 |
| 12 | 11/10 | @ Montreal | L 2-4 | 3-7-2 | 49 | 02/05 | @ Boston | L 0-5 | 14-30-5 |
| 13 | 11/11 | @ NY Rangers | L 2-3 | 3-8-2 | 50 | 02/07 | NY RANGERS | L 1-3 | 14-31-5 |
| 14 | 11/13 | @ Boston | W 3-1 | 4-8-2 | 51 | 02/10 | MONTREAL | L 2-3 | 14-32-5 |
| 15 | 11/15 | @ Detroit | L 1-3 | 4-9-2 | 52 | 02/14 | DETROIT | L 2-3 | 14-33-5 |
| 16 | 11/18 | TORONTO | W 1-0 | 5-9-2 | 53 | 02/16 | @ Toronto | T 2-2 | 14-33-6 |
| 17 | 11/21 | @ Toronto | L 1-5 | 5-10-2 | 54 | 02/17 | BOSTON | L 2-5 | 14-34-6 |
| 18 | 11/22 | MONTREAL | W 5-1 | 6-10-2 | 55 | 02/21 | TORONTO | W 5-1 | 15-34-6 |
| 19 | 11/24 | @ Detroit | W 6-2 | 7-10-2 | 56 | 02/23 | @ Montreal | L 0-7 | 15-35-6 |
| 20 | 11/25 | DETROIT | L 2-5 | 7-11-2 | 57 | 02/24 | DETROIT | L 1-2 | 15-36-6 |
| 21 | 11/28 | @ NY Rangers | L 3-6 | 7-12-2 | 58 | 02/28 | NY RANGERS | T 2-2 | 15-36-7 |
| 22 | 12/01 | @ Montreal | L 2-4 | 7-13-2 | 59 | 03/02 | MONTREAL | L 4-6 | 15-37-7 |
| 23 | 12/02 | NY RANGERS | W 6-4 | 8-13-2 | 60 | 03/03 | @ Detroit | L 2-3 | 15-38-7 |
| 24 | 12/04 | @ Boston | L 1-3 | 8-14-2 | 61 | 03/06 | NY RANGERS | L 3-5 | 15-39-7 |
| 25 | 12/08 | @ Toronto | L 1-3 | 8-15-2 | 62 | 03/08 | @ Montreal | T 4-4 | 15-39-8 |
| 26 | 12/09 | BOSTON | W 4-3 | 9-15-2 | 63 | 03/09 | @ Boston | L 2-4 | 15-40-8 |
| 27 | 12/13 | MONTREAL | T 1-1 | 9-15-3 | 64 | 03/12 | @ NY Rangers | L 2-10 | 15-41-8 |
| 28 | 12/15 | @ Detroit | L 0-3 | 9-16-3 | 65 | 03/13 | BOSTON | T 3-3 | 15-41-9 |
| 29 | 12/16 | TORONTO | W 4-3 | 10-16-3 | 66 | 03/15 | @ Detroit | L 1-6 | 15-42-9 |
| 30 | 12/20 | DETROIT | L 4-6 | 10-17-3 | 67 | 03/16 | DETROIT | L 0-4 | 15-43-9 |
| 31 | 12/22 | @ Montreal | L 1-5 | 10-18-3 | 68 | 03/18 | @ Boston | L 0-4 | 15-44-9 |
| 32 | 12/23 | @ NY Rangers | W 2-3 | 10-19-3 | 69 | 03/22 | @ Toronto | W 3-2 | 16-44-9 |
| 33 | 12/25 | @ Boston | L 6-2 | 11-19-3 | 70 | 03/23 | @ NY Rangers | W 7-6 | 17-44-9 |
| 34 | 12/29 | @ Detroit | L 1-3 | 11-20-3 | | | | | |
| 35 | 01/01 | MONTREAL | L 0-3 | 11-21-3 | | | | | |
| 36 | 01/05 | @ Toronto | L 1-2 | 11-22-3 | | | | | |
| 37 | 01/06 | @ NY Rangers | L 2-3 | 11-23-3 | | | | | |

| PLAYER | GP | G | A | PTS | PIM | PLAYER | GP | G | A | PTS | PIM |
|------------------|----|----|----|-----|-----|------------------|----|---|---|-----|-----|
| MOSIENKO, BILL | 70 | 31 | 22 | 53 | 10 | HRYMNAK, STEVE | 18 | 2 | 1 | 3 | 4 |
| GEE, GEORGE | 70 | 18 | 31 | 49 | 39 | MARTIN, CLARE | 31 | 1 | 2 | 3 | 8 |
| BODNAR, GUS | 69 | 14 | 26 | 40 | 26 | TAYLOR, HARRY | 15 | 1 | 1 | 2 | 0 |
| PETERS, JIM | 70 | 15 | 21 | 36 | 16 | CONACHER, PETE | 2 | 0 | 1 | 1 | 0 |
| MC FADDEN, JIM | 70 | 10 | 24 | 34 | 14 | CONACHER, JIM | 5 | 0 | 1 | 1 | 0 |
| GUIDOLIN, BEP | 67 | 13 | 18 | 31 | 78 | QUACKENBUSH, MAX | 14 | 0 | 1 | 1 | 4 |
| BABANDY, PETE | 49 | 11 | 14 | 25 | 29 | WHARRAM, KEN | 1 | 0 | 0 | 0 | 0 |
| DEWSBURY, AL | 69 | 7 | 17 | 24 | 99 | BUCHANAN, MIKE | 1 | 0 | 0 | 0 | 0 |
| GADSBY, BILL | 59 | 7 | 15 | 22 | 87 | PRICE, JACK | 1 | 0 | 0 | 0 | 0 |
| HORECK, PETE | 60 | 9 | 11 | 20 | 22 | POETA, TONY | 1 | 0 | 0 | 0 | 0 |
| FINNEY, SID | 35 | 6 | 5 | 11 | 0 | LUMLEY, HARRY | 70 | 0 | 0 | 0 | 2 |
| WITUIK, STEVE | 33 | 3 | 8 | 11 | 14 | ROBERTS, MOE | 1 | 0 | 0 | 0 | 0 |
| HUCUL, FRED | 34 | 3 | 7 | 10 | 37 | | | | | | |
| FOGOLIN, LEE | 69 | 0 | 9 | 9 | 96 | | | | | | |
| BENTLEY, DOUG | 8 | 2 | 3 | 5 | 4 | | | | | | |
| RAGLAN, CLARENCE | 35 | 0 | 5 | 5 | 28 | | | | | | |
| CONACHER, ROY | 12 | 3 | 1 | 4 | 0 | | | | | | |
| STEWART, JACK | 37 | 1 | 3 | 4 | 12 | | | | | | |

| GOALIES | GP | W | L | T | MINS | GA | SO | AVG |
|--------------|----|----|----|---|------|-----|----|------|
| UMLEY, HARRY | 70 | 17 | 44 | 9 | 4180 | 241 | 2 | 3.46 |
| ROBERTS, MOE | 1 | 0 | 0 | 0 | 20 | 0 | 0 | 0 |





HISTORY OF THE BLACKHAWKS

1952-53 CHICAGO BLACKHAWKS 27-28-15, 69 POINTS, 4TH NHL

| GM | DATE | OPPONENT | RESULT | RECORD | GM | DATE | OPPONENT | RESULT | RECORD | | |
|----|-------|--------------|--------|--------|----------|------|----------|--------------|--------|------|----------|
| 1 | 10/09 | @ Montreal | W | 3-2 | 1-0-0 | 40 | 01/10 | @ Montreal | L | 2-5 | 15-14-11 |
| 2 | 10/11 | @ Toronto | W | 6-2 | 2-0-0 | 41 | 01/11 | @ Boston | W | 4-2 | 16-14-11 |
| 3 | 10/12 | NY RANGERS | W | 2-0 | 3-0-0 | 42 | 01/14 | @ Toronto | L | 0-3 | 16-15-11 |
| 4 | 10/14 | DETROIT | T | 1-1 | 3-0-1 | 43 | 01/15 | MONTREAL | L | 0-2 | 16-16-11 |
| 5 | 10/16 | @ Detroit | L | 0-7 | 3-1-1 | 44 | 01/18 | NY RANGERS | W | 2-0 | 17-16-11 |
| 6 | 10/19 | TORONTO | L | 2-3 | 3-2-1 | 45 | 01/22 | @ Boston | T | 3-3 | 17-16-12 |
| 7 | 10/23 | MONTREAL | T | 2-2 | 3-2-2 | 46 | 01/24 | @ Montreal | W | 5-1 | 18-16-12 |
| 8 | 10/26 | BOSTON | T | 1-1 | 3-2-3 | 47 | 01/25 | TORONTO | L | -3-4 | 18-17-12 |
| 9 | 10/29 | @ NY Rangers | W | 3-1 | 4-2-3 | 48 | 01/29 | DETROIT | L | 2-5 | 18-18-12 |
| 10 | 10/30 | NY RANGERS | W | 8-3 | 5-2-3 | 49 | 01/31 | @ Detroit | L | 0-4 | 18-19-12 |
| 11 | 11/02 | BOSTON | W | 4-1 | 6-2-3 | 50 | 02/01 | @ NY Rangers | L | 0-1 | 18-20-12 |
| 12 | 11/08 | @ Montreal | L | 4-6 | 6-3-3 | 51 | 02/05 | @ Boston | L | 1-4 | 18-21-12 |
| 13 | 11/09 | @ Boston | L | 1-4 | 6-4-3 | 52 | 02/07 | @ Toronto | W | 4-2 | 19-21-12 |
| 14 | 11/12 | @ NY Rangers | L | 2-5 | 6-5-3 | 53 | 02/08 | TORONTO | W | 4-2 | 20-21-12 |
| 15 | 11/13 | NY RANGERS | W | 6-2 | 7-5-3 | 54 | 02/12 | MONTREAL | L | 2-3 | 20-22-12 |
| 16 | 11/15 | @ Toronto | W | 3-1 | 8-5-3 | 55 | 02/15 | DETROIT | L | 1-4 | 20-23-12 |
| 17 | 11/16 | MONTREAL | W | 4-1 | 9-5-3 | 56 | 02/16 | @ Detroit | L | 1-3 | 20-24-12 |
| 18 | 11/20 | BOSTON | W | 3-1 | 10-5-3 | 57 | 02/19 | NY RANGERS | L | 2-4 | 20-25-12 |
| 19 | 11/22 | @ Detroit | L | 1-10 | 10-6-3 | 58 | 02/22 | BOSTON | W | 2-0 | 21-25-12 |
| 20 | 11/23 | DETROIT | W | 3-0 | 11-6-3 | 59 | 02/27 | BOSTON (B) | W | 3-0 | 22-25-12 |
| 21 | 11/27 | TORONTO | T | 3-3 | 11-6-4 | 60 | 03/01 | BOSTON | T | 2-2 | 22-25-13 |
| 22 | 11/29 | @ Montreal | T | 1-1 | 11-6-5 | 61 | 03/04 | @ NY Rangers | W | 4-1 | 23-25-13 |
| 23 | 11/30 | NY Rangers | T | 1-1 | 11-6-6 | 62 | 03/05 | TORONTO | W | 3-1 | 24-25-13 |
| 24 | 12/03 | @ NY Rangers | W | 5-3 | 12-6-6 | 63 | 03/07 | @ Montreal | L | 0-1 | 24-26-13 |
| 25 | 12/04 | @ Boston | L | 1-5 | 12-7-6 | 64 | 03/08 | @ Boston | L | 1-2 | 24-27-13 |
| 26 | 12/06 | DETROIT (A) | L | 0-2 | 12-8-6 | 65 | 03/12 | MONTREAL | T | 2-2 | 24-27-14 |
| 27 | 12/07 | TORONTO | L | 0-2 | 12-9-6 | 66 | 03/14 | @ Detroit | W | 3-1 | 25-27-14 |
| 28 | 12/11 | MONTREAL | L | 2-3 | 12-10-6 | 67 | 03/15 | DETROIT | T | 0-0 | 25-27-15 |
| 29 | 12/13 | @ Montreal | L | 0-3 | 12-11-6 | 68 | 03/18 | @ Toronto | L | 3-4 | 25-28-15 |
| 30 | 12/14 | @ Boston | T | 2-2 | 12-11-7 | 69 | 03/21 | DETROIT (C) | W | 4-3 | 26-28-15 |
| 31 | 12/18 | BOSTON | T | 3-3 | 12-11-8 | 70 | 03/22 | @ NY Rangers | W | 3-1 | 27-28-15 |
| 32 | 12/20 | @ Toronto | L | 1-4 | 12-12-8 | | | | | | |
| 33 | 12/21 | TORONTO | W | 4-2 | 13-12-8 | | | | | | |
| 34 | 12/25 | @ Detroit | T | 3-3 | 13-12-9 | | | | | | |
| 35 | 12/28 | @ NY Rangers | W | 6-3 | 14-12-9 | | | | | | |
| 36 | 01/01 | MONTREAL | T | 2-2 | 14-12-10 | | | | | | |
| 37 | 01/03 | @ Toronto | T | 1-1 | 14-12-11 | | | | | | |
| 38 | 01/04 | @ Detroit | L | 3-5 | 14-13-11 | | | | | | |
| 39 | 01/07 | @ NY Rangers | W | 6-4 | 15-13-11 | | | | | | |

NOTE: A-Postponed from Nov. 4, played in Indianapolis on Dec. 6;
B-Postponed from Jan. 6; C-Postponed from Feb. 26.

| PLAYER | GP | G | A | PTS | PIM | PLAYER | GP | G | A | PTS | PIM |
|----------------|----|----|----|-----|-----|------------------|----|---|---|-----|-----|
| MC FADDEN, JIM | 70 | 23 | 21 | 44 | 29 | RAGLAN, CLARENCE | 32 | 1 | 3 | 4 | 10 |
| PETERS, JIM | 69 | 22 | 19 | 41 | 16 | SCLISIZZI, ENIO | 14 | 0 | 2 | 2 | 0 |
| GEE, GEORGE | 67 | 18 | 21 | 39 | 99 | MC BURNEY, JIM | 1 | 0 | 1 | 1 | 0 |
| COUTURE, GERRY | 70 | 19 | 18 | 37 | 22 | PRICE, JACK | 10 | 0 | 0 | 0 | 2 |
| MOSIENKO, BILL | 65 | 17 | 20 | 37 | 8 | KRYZNOWSKI, ED | 5 | 0 | 0 | 0 | 0 |
| GARDNER, CAL | 70 | 11 | 24 | 35 | 60 | ROLLINS, AL | 70 | 0 | 0 | 0 | 0 |
| BODNAR, GUS | 66 | 16 | 13 | 29 | 26 | | | | | | |
| MORTSON, GUS | 68 | 5 | 18 | 23 | 88 | | | | | | |
| GADSBY, BILL | 68 | 2 | 20 | 22 | 94 | | | | | | |
| DEWSBURY, AL | 69 | 5 | 16 | 21 | 97 | | | | | | |
| HUCUL, FRED | 57 | 5 | 7 | 12 | 25 | | | | | | |
| CONACHER, PETE | 41 | 5 | 6 | 11 | 7 | | | | | | |
| FOGOLIN, LEE | 70 | 2 | 8 | 10 | 79 | | | | | | |
| LYNN, VIC | 29 | 0 | 10 | 10 | 23 | | | | | | |
| ABEL, SID | 39 | 5 | 4 | 9 | 6 | | | | | | |
| BABANDO, PETE | 28 | 5 | 4 | 9 | 10 | | | | | | |
| FINNEY, SID | 18 | 4 | 2 | 6 | 4 | | | | | | |
| GLOVER, FRED | 31 | 4 | 2 | 6 | 37 | | | | | | |

| GOALIES | GP | W | L | T | MINS | GA | SO | AVG |
|-------------|----|----|----|----|------|-----|----|-----|
| ROLLINS, AL | 70 | 27 | 28 | 15 | 4200 | 175 | 6 | 2.5 |



HISTORY OF THE BLACKHAWKS

1953-54 CHICAGO BLACKHAWKS 12-51-7, 31 POINTS, 6TH NHL

| GM | DATE | OPPONENT | RESULT | RECORD | GM | DATE | OPPONENT | RESULT | RECORD |
|----|-------|--------------|--------|--------|----|-------|----------------|--------|---------|
| 1 | 10/08 | @ Montreal | L 0-3 | 0-1-0 | 38 | 01/01 | DETROIT | W 4-2 | 8-25-5 |
| 2 | 10/10 | @ Toronto | L 2-6 | 0-2-0 | 39 | 01/02 | @ Toronto | L 0-4 | 8-26-5 |
| 3 | 10/11 | NY Rangers | L 3-5 | 0-3-0 | 40 | 01/06 | @ NY Rangers | L 3-4 | 8-27-5 |
| 4 | 10/16 | DETROIT | T 2-2 | 0-3-1 | 41 | 01/09 | @ Montreal | L 1-12 | 8-28-5 |
| 5 | 10/17 | @ Detroit | L 1-2 | 0-4-1 | 42 | 01/10 | @ Boston | L 3-5 | 8-29-5 |
| 6 | 10/18 | TORONTO | L 1-2 | 0-5-1 | 43 | 01/13 | @ Toronto | L 1-2 | 8-30-5 |
| 7 | 10/22 | MONTREAL | L 2-3 | 0-6-1 | 44 | 01/14 | NY RANGERS | L 0-2 | 8-31-5 |
| 8 | 10/25 | BOSTON | L 3-4 | 0-7-1 | 45 | 01/17 | TORONTO | L 1-3 | 8-32-5 |
| 9 | 10/28 | @ NY Rangers | W 6-1 | 1-7-1 | 46 | 01/21 | BOSTON (A) | L 2-3 | 8-33-5 |
| 10 | 10/31 | MONTREAL | W 1-0 | 2-7-1 | 47 | 01/23 | @ Montreal | L 1-5 | 8-34-5 |
| 11 | 11/01 | BOSTON | T 0-0 | 2-7-2 | 48 | 01/24 | MONTREAL | W 8-3 | 9-34-5 |
| 12 | 11/04 | @ Toronto | L 1-3 | 2-8-2 | 49 | 01/28 | @ Boston | L 2-3 | 9-35-5 |
| 13 | 11/05 | @ Boston | L 2-4 | 2-9-2 | 50 | 01/30 | @ Detroit | L 2-4 | 9-36-5 |
| 14 | 11/07 | NY RANGERS | L 1-3 | 2-10-2 | 51 | 01/31 | DETROIT | L 1-5 | 9-37-5 |
| 15 | 11/08 | TORONTO | L 1-2 | 2-11-2 | 52 | 02/04 | NY RANGERS | L 2-3 | 9-38-5 |
| 16 | 11/11 | @ NY Rangers | L 2-3 | 2-12-2 | 53 | 02/06 | @ Toronto | L 0-6 | 9-39-5 |
| 17 | 11/12 | @ Montreal | L 2-4 | 2-13-2 | 54 | 02/07 | TORONTO | W 2-1 | 10-39-5 |
| 18 | 11/14 | @ Montreal | W 3-2 | 3-13-2 | 55 | 02/11 | MONTREAL | T 2-2 | 10-39-6 |
| 19 | 11/15 | MONTREAL | T 2-2 | 3-13-3 | 56 | 02/14 | DETROIT | L 0-5 | 10-40-6 |
| 20 | 11/18 | @ NY Rangers | L 1-3 | 3-14-3 | 57 | 02/15 | @ Detroit | L 2-3 | 10-41-6 |
| 21 | 11/20 | BOSTON | L 0-2 | 3-15-3 | 58 | 02/19 | NY RANGERS (A) | L 0-3 | 10-42-6 |
| 22 | 11/22 | TORONTO | L 1-5 | 3-16-3 | 59 | 02/21 | BOSTON | L 3-4 | 10-43-6 |
| 23 | 11/26 | MONTREAL | L 3-6 | 3-17-3 | 60 | 02/25 | DETROIT (B) | L 2-3 | 10-44-6 |
| 24 | 11/28 | @ Detroit | L 0-9 | 3-18-3 | 61 | 02/27 | @ Toronto | L 2-4 | 10-45-6 |
| 25 | 11/29 | DETROIT | L 4-9 | 3-19-3 | 62 | 02/28 | TORONTO | W 2-1 | 11-45-6 |
| 26 | 12/02 | @ NY Rangers | T 3-3 | 3-19-4 | 63 | 03/05 | NY RANGERS | T 0-0 | 11-45-7 |
| 27 | 12/03 | @ Boston | L 1-3 | 3-20-4 | 64 | 03/07 | @ Boston | L 0-6 | 11-46-7 |
| 28 | 12/05 | NY Rangers | W 2-1 | 4-20-4 | 65 | 03/10 | @ NY Rangers | L 2-4 | 11-47-7 |
| 29 | 12/06 | @ Detroit | W 5-0 | 5-20-4 | 66 | 03/11 | @ Detroit | L 2-6 | 11-48-7 |
| 30 | 12/10 | @ Montreal | L 3-5 | 5-21-4 | 67 | 03/13 | @ Montreal | L 0-4 | 11-49-7 |
| 31 | 12/12 | @ Toronto | L 0-2 | 5-22-4 | 68 | 03/14 | MONTREAL | L 0-6 | 11-50-7 |
| 32 | 12/13 | BOSTON | T 2-2 | 5-22-5 | 69 | 03/19 | BOSTON | W 7-0 | 12-50-7 |
| 33 | 12/17 | @ Detroit | L 1-5 | 5-23-5 | 70 | 03/21 | @ Boston | L 5-9 | 12-51-7 |
| 34 | 12/18 | DETROIT (A) | L 1-3 | 5-24-5 | | | | | |
| 35 | 12/20 | TORONTO | W 4-1 | 6-24-5 | | | | | |
| 36 | 12/25 | @ Boston | L 1-4 | 6-25-5 | | | | | |
| 75 | 12/27 | @ NY Rangers | W 4-1 | 7-25-5 | | | | | |

| PLAYER | GP | G | A | PTS | PIM | PLAYER | GP | G | A | PTS | PIM |
|-------------------|----|----|----|-----|-----|--------------------|----|---|---|-----|-----|
| WILSON, LARRY | 66 | 9 | 33 | 42 | 22 | HILDEBRAND, IKE | 7 | 1 | 4 | 5 | 4 |
| GADSBY, BILL | 70 | 12 | 29 | 41 | 108 | HUCUL, FRED | 27 | 0 | 3 | 3 | 19 |
| MOSIENKO, BILL | 65 | 15 | 19 | 34 | 17 | LYNN, VIC | 11 | 1 | 0 | 1 | 2 |
| CONACHER, PETE | 70 | 19 | 9 | 28 | 23 | FOGOLIN, LEE | 68 | 0 | 1 | 1 | 95 |
| JANKOWSKI, LOU | 68 | 15 | 13 | 28 | 7 | ROLLINS, AL | 66 | 0 | 0 | 0 | 20 |
| GEE, GEORGE | 69 | 10 | 16 | 26 | 59 | MARQUIS, JEAN | 2 | 0 | 0 | 0 | 0 |
| BODNAR, GUS | 44 | 6 | 15 | 21 | 20 | GELINEAU, JACK | 2 | 0 | 0 | 0 | 0 |
| DEWSBURY, AL | 69 | 6 | 15 | 21 | 44 | MENARD, HILLARY | 1 | 0 | 0 | 0 | 0 |
| MORTSON, GUS | 68 | 5 | 8 | 13 | 132 | WILSON, BOB | 1 | 0 | 0 | 0 | 0 |
| PETERS, JIM | 46 | 6 | 4 | 10 | 21 | LANDE, HEC | 2 | 0 | 0 | 0 | 2 |
| MCINTYRE, JACK | 23 | 8 | 3 | 11 | 4 | SLEAVER, JOHN | 1 | 0 | 0 | 0 | 2 |
| COUTURE, GERRY | 40 | 6 | 5 | 11 | 14 | ABEL, SID | 3 | 0 | 0 | 0 | 4 |
| PRICE, JACK | 46 | 4 | 6 | 10 | 22 | FINNEY, SID | 3 | 0 | 0 | 0 | 0 |
| TOPPAZZINI, JERRY | 14 | 5 | 3 | 8 | 18 | SASAKAMOOSSE, FRED | 11 | 0 | 0 | 0 | 6 |
| WHARRAM, KEN | 29 | 1 | 7 | 8 | 8 | | | | | | |
| ZEIDEL, LARRY | 64 | 1 | 6 | 7 | 102 | | | | | | |
| MC FADDEN, JIM | 19 | 3 | 3 | 6 | 6 | | | | | | |
| COSTELLO, MURRAY | 40 | 3 | 2 | 5 | 6 | | | | | | |

| GOALIES | GP | W | L | T | MIN | GA | SO | AVG |
|----------------|----|----|----|---|------|-----|----|------|
| ROLLINS, AL | 66 | 12 | 47 | 7 | 3960 | 213 | 5 | 3.23 |
| MARQUIS, JEAN | 2 | 0 | 2 | 0 | 120 | 11 | 0 | 5.5 |
| GELINEAU, JOHN | 2 | 0 | 2 | 0 | 120 | 18 | 0 | 9 |



HISTORY



HISTORY OF THE BLACKHAWKS

1954-55 CHICAGO BLACKHAWKS 13-40-17, 43 POINTS, 6TH NHL

| GM | DATE | OPPONENT | RESULT | RECORD | GM | DATE | OPPONENT | RESULT | RECORD |
|----|-------|--------------|--------|--------|----|-------|----------------|--------|----------|
| 1 | 10/07 | @ Montreal | L 2-4 | 0-1-0 | 40 | 01/09 | DETROIT (A) | L 2-6 | 8-24-8 |
| 2 | 10/09 | @ Toronto | T 3-3 | 0-1-1 | 41 | 01/12 | BOSTON | T 1-1 | 8-24-9 |
| 3 | 10/10 | NY RANGERS | L 1-2 | 0-2-1 | 42 | 01/14 | NY RANGERS | L 2-5 | 8-25-9 |
| 4 | 10/15 | MONTREAL | L 0-3 | 0-3-1 | 43 | 01/16 | TORONTO | L 2-4 | 8-26-9 |
| 5 | 10/17 | DETROIT | L 2-5 | 0-4-1 | 44 | 01/19 | @ Toronto | T 3-3 | 8-26-10 |
| 6 | 10/23 | @ Detroit | W 4-2 | 1-4-1 | 45 | 01/22 | @ Montreal | L 3-5 | 8-27-10 |
| 7 | 10/30 | @ Montreal | L 1-5 | 1-5-1 | 46 | 01/23 | MONTREAL | L 3-5 | 8-28-10 |
| 8 | 10/31 | @ NY Rangers | T 1-1 | 1-5-2 | 47 | 01/27 | @ Boston | L 2-5 | 8-29-10 |
| 9 | 11/04 | NY RANGERS | W 3-1 | 2-5-2 | 48 | 01/29 | DETROIT (A) | T 2-2 | 8-29-11 |
| 10 | 11/06 | @ Toronto | L 2-5 | 2-6-2 | 49 | 01/30 | NY RANGERS | W 4-2 | 9-29-11 |
| 11 | 11/07 | TORONTO | L 1-2 | 2-7-2 | 50 | 02/02 | BOSTON | L 2-3 | 9-30-11 |
| 12 | 11/10 | @ Boston | L 3-4 | 2-8-2 | 51 | 02/05 | @ Toronto | T 2-2 | 9-30-12 |
| 13 | 11/11 | @ Montreal | L 4-7 | 2-9-2 | 52 | 02/06 | TORONTO | L 2-4 | 9-31-12 |
| 14 | 11/13 | @ NY Rangers | W 5-3 | 3-9-2 | 53 | 02/09 | @ NY Rangers | T 2-2 | 9-31-13 |
| 15 | 11/14 | NY RANGERS | L 0-5 | 3-10-2 | 54 | 02/10 | @ Boston | L 2-4 | 9-32-13 |
| 16 | 11/18 | BOSTON | L 1-5 | 3-11-2 | 55 | 02/13 | DETROIT | L 1-5 | 9-33-13 |
| 17 | 11/20 | @ Detroit | L 0-5 | 3-12-2 | 56 | 02/15 | @ Detroit | L 2-3 | 9-34-13 |
| 18 | 11/21 | DETROIT | L 0-1 | 3-13-2 | 57 | 02/17 | BOSTON | W 10-1 | 10-34-13 |
| 19 | 11/23 | MONTREAL (A) | T 4-4 | 3-13-3 | 58 | 02/20 | TORONTO | W 4-1 | 11-34-13 |
| 20 | 11/25 | MONTREAL | L 2-3 | 3-14-3 | 59 | 02/23 | BOSTON (C) | T 3-3 | 11-34-14 |
| 21 | 11/28 | TORONTO | T 1-1 | 3-14-4 | 60 | 02/25 | NY RANGERS | T 2-2 | 11-34-15 |
| 22 | 11/30 | MONTREAL (B) | T 3-3 | 3-14-5 | 61 | 02/27 | DETROIT | L 2-3 | 11-35-15 |
| 23 | 12/02 | BOSTON | L 2-3 | 3-15-5 | 62 | 03/03 | @ Detroit | L 1-6 | 11-36-15 |
| 24 | 12/05 | @ Detroit | L 1-4 | 3-16-5 | 63 | 03/05 | @ Montreal | T 4-4 | 11-36-16 |
| 25 | 12/08 | @ NY Rangers | W 2-1 | 4-16-5 | 64 | 03/06 | MONTREAL | L 2-4 | 11-37-16 |
| 26 | 12/09 | @ Boston | L 1-2 | 4-17-5 | 65 | 03/10 | @ Boston | W 3-2 | 12-37-16 |
| 27 | 12/11 | @ Toronto | W 2-1 | 5-17-5 | 66 | 03/12 | @ Detroit | L 2-3 | 12-38-16 |
| 28 | 12/12 | DETROIT | L 3-4 | 5-18-5 | 67 | 03/13 | @ NY Rangers | L 2-5 | 12-39-16 |
| 29 | 12/15 | TORONTO (A) | L 3-8 | 5-19-5 | 68 | 03/16 | NY RANGERS (A) | T 1-1 | 12-39-17 |
| 30 | 12/18 | MONTREAL | L 2-4 | 5-20-5 | 69 | 03/19 | @ Toronto | L 0-5 | 12-40-17 |
| 31 | 12/19 | BOSTON | W 6-1 | 6-20-5 | 70 | 03/20 | @ Boston | W 4-3 | 13-40-17 |
| 32 | 12/25 | @ Boston | T 3-3 | 6-20-6 | | | | | |
| 33 | 12/26 | @ NY Rangers | T 4-4 | 6-20-7 | | | | | |
| 34 | 12/30 | @ Montreal | L 4-7 | 6-21-7 | | | | | |
| 35 | 01/01 | @ Toronto | T 2-2 | 6-21-8 | | | | | |
| 36 | 01/02 | TORONTO (A) | W 3-2 | 7-21-8 | | | | | |
| 37 | 01/05 | @ NY Rangers | W 3-2 | 8-21-8 | | | | | |
| 38 | 01/06 | @ Montreal | L 0-6 | 8-22-8 | | | | | |
| 39 | 01/08 | @ Detroit | L 0-1 | 8-23-8 | | | | | |

| PLAYER | GP | G | A | PTS | PIM | PLAYER | GP | G | A | PTS | PIM |
|--------------------|----|----|----|-----|-----|-----------------|----|---|---|-----|-----|
| SULLIVAN, RED | 69 | 19 | 42 | 61 | 51 | GAMBLE, DICK | 14 | 2 | 0 | 2 | 6 |
| LITZENBERGER, ED | 44 | 16 | 24 | 40 | 28 | TIMGREN, RAY | 14 | 1 | 1 | 2 | 2 |
| WATSON, HARRY | 43 | 14 | 16 | 30 | 4 | MASNICK, PAUL | 11 | 1 | 0 | 1 | 8 |
| MICKOSKI, NICK | 52 | 10 | 19 | 29 | 42 | FOGOLIN, LEE | 9 | 0 | 1 | 1 | 16 |
| MC INTYRE, JACK | 65 | 16 | 13 | 29 | 40 | DEWSBURY, AL | 12 | 0 | 1 | 1 | 10 |
| MOSIENKO, BILL | 64 | 12 | 15 | 27 | 24 | SULLIVAN, FRANK | 1 | 0 | 0 | 0 | 0 |
| TOPPAZZINI, JERRY | 70 | 9 | 18 | 27 | 59 | HILDEBRAND, IKE | 3 | 0 | 0 | 0 | 0 |
| STANLEY, ALLAN | 52 | 10 | 15 | 25 | 22 | HASSARD, BOB | 17 | 0 | 0 | 0 | 4 |
| PRYDAL, METRO | 57 | 11 | 13 | 24 | 28 | ROLLINS, AL | 44 | 0 | 0 | 0 | 0 |
| WILSON, LARRY | 63 | 12 | 11 | 23 | 39 | BASSEN, HENRY | 21 | 0 | 0 | 0 | 0 |
| CREIGHTON, DAVE | 49 | 7 | 7 | 14 | 6 | FREDERICK, RAY | 5 | 0 | 0 | 0 | 0 |
| MORTSON, GUS | 65 | 2 | 11 | 13 | 133 | DAVIS, LORNE | 8 | 0 | 0 | 0 | 4 |
| MC CORMACK, JOHN | 63 | 5 | 7 | 12 | 8 | | | | | | |
| MARTIN, FRANK | 66 | 4 | 8 | 12 | 35 | | | | | | |
| HOLLINGWORTH, GORD | 70 | 3 | 9 | 12 | 135 | | | | | | |
| GADSBY, BILL | 18 | 3 | 5 | 8 | 17 | | | | | | |
| CONACHER, PETE | 18 | 2 | 4 | 6 | 2 | | | | | | |
| JANKOWSKI, LOU | 39 | 3 | 2 | 5 | 8 | | | | | | |

| GOALIES | GP | W | L | T | MINS | GA | SO | AVG |
|----------------|----|---|----|---|------|-----|----|------|
| ROLLINS, AL | 44 | 9 | 27 | 8 | 2640 | 150 | 0 | 3.41 |
| BASSEN, HANK | 21 | 4 | 9 | 8 | 1260 | 63 | 0 | 3 |
| FREDERICK, RAY | 5 | 0 | 4 | 1 | 300 | 22 | 0 | 4.4 |





HISTORY OF THE BLACKHAWKS

1956-57 CHICAGO BLACKHAWKS 16-39-15, 47 POINTS, 6TH NHL

| GM | DATE | OPPONENT | RESULT | RECORD | GM | DATE | OPPONENT | RESULT | RECORD |
|----|-------|--------------|--------|--------|----|-------|--------------|--------|----------|
| 1 | 10/11 | @ Detroit | L 1-3 | 0-1-0 | 40 | 01/11 | NY RANGERS | L 4-7 | 8-26-6 |
| 2 | 10/12 | NY RANGERS | L 0-3 | 0-2-0 | 41 | 01/12 | @ Toronto | L 3-4 | 8-27-6 |
| 3 | 10/14 | TORONTO | L 0-1 | 0-3-0 | 42 | 01/13 | TORONTO | T 1-1 | 8-27-7 |
| 4 | 10/18 | @ Montreal | T 1-1 | 0-3-1 | 43 | 01/19 | DETROIT | L 2-3 | 8-28-7 |
| 5 | 10/21 | @ NY Rangers | L 1-4 | 0-4-1 | 44 | 01/20 | MONTREAL | W 4-2 | 9-28-7 |
| 6 | 10/25 | @ Detroit | L 1-3 | 0-5-1 | 45 | 01/24 | @ Detroit | L 2-6 | 9-29-7 |
| 7 | 10/27 | @ Toronto | L 2-5 | 0-6-1 | 46 | 01/26 | @ Montreal | T 4-4 | 9-29-8 |
| 8 | 10/30 | BOSTON | W 4-0 | 1-6-1 | 47 | 01/27 | NY Rangers | L 2-3 | 9-30-8 |
| 9 | 11/01 | @ Boston | L 2-5 | 1-7-1 | 48 | 01/30 | @ NY Rangers | W 7-2 | 10-30-8 |
| 10 | 11/03 | @ Montreal | L 0-6 | 1-8-1 | 49 | 01/31 | @ Boston | L 0-2 | 10-31-8 |
| 11 | 11/04 | MONTREAL | L 0-1 | 1-9-1 | 50 | 02/02 | @ Toronto | T 3-3 | 10-31-9 |
| 12 | 11/08 | TORONTO | W 5-2 | 2-9-1 | 51 | 02/03 | TORONTO | W 6-3 | 11-31-9 |
| 13 | 11/10 | @ Toronto | L 1-4 | 2-10-1 | 52 | 02/07 | NY RANGERS | T 4-4 | 11-31-10 |
| 14 | 11/11 | DETROIT | L 1-3 | 2-11-1 | 53 | 02/09 | @ Detroit | L 0-3 | 11-32-10 |
| 15 | 11/15 | BOSTON | L 3-5 | 2-12-1 | 54 | 02/10 | DETROIT | T 2-2 | 11-32-11 |
| 16 | 11/17 | @ Toronto | W 6-3 | 3-12-1 | 55 | 02/16 | BOSTON | W 6-5 | 12-32-11 |
| 17 | 11/18 | NY RANGERS | T 2-2 | 3-12-2 | 56 | 02/17 | MONTREAL | L 2-3 | 12-33-11 |
| 18 | 11/22 | MONTREAL | W 5-3 | 4-12-2 | 57 | 02/23 | DETROIT | W 4-3 | 13-33-11 |
| 19 | 11/24 | @ Detroit | L 2-3 | 4-13-2 | 58 | 02/24 | BOSTON | W 4-3 | 14-33-11 |
| 20 | 11/25 | DETROIT | T 3-3 | 4-13-3 | 59 | 02/27 | @ NY Rangers | T 6-6 | 14-33-12 |
| 21 | 11/29 | BOSTON | L 0-2 | 4-14-3 | 60 | 02/28 | @ Boston | L 0-4 | 14-34-12 |
| 22 | 12/01 | @ Montreal | L 0-7 | 4-15-3 | 61 | 03/02 | @ Toronto | W 4-3 | 15-34-12 |
| 23 | 12/02 | @ Boston | L 2-3 | 4-16-3 | 62 | 03/03 | TORONTO | T 0-0 | 15-34-13 |
| 24 | 12/05 | @ NY Rangers | T 2-2 | 4-16-4 | 63 | 03/07 | NY RANGERS | T 2-2 | 15-34-14 |
| 25 | 12/07 | MONTREAL | L 1-3 | 4-17-4 | 64 | 03/09 | @ Montreal | L 4-6 | 15-35-14 |
| 26 | 12/09 | TORONTO | L 1-2 | 4-18-4 | 65 | 03/10 | MONTREAL | W 3-1 | 16-35-14 |
| 27 | 12/13 | @ Boston | L 2-3 | 4-19-4 | 66 | 03/12 | DETROIT | L 3-4 | 16-36-14 |
| 28 | 12/15 | @ Detroit | L 1-5 | 4-20-4 | 67 | 03/14 | @ Detroit | L 2-3 | 16-37-14 |
| 29 | 12/16 | DETROIT | W 3-1 | 5-20-4 | 68 | 03/17 | @ Boston | L 2-6 | 16-38-14 |
| 30 | 12/21 | NY RANGERS | L 2-3 | 5-21-4 | 69 | 03/23 | @ Montreal | L 0-3 | 16-39-14 |
| 31 | 12/23 | BOSTON | W 4-1 | 6-21-4 | 70 | 03/24 | @ NY Rangers | T 4-4 | 16-39-15 |
| 32 | 12/25 | @ Boston | W 4-2 | 7-21-4 | | | | | |
| 33 | 12/27 | @ NY Rangers | L 2-3 | 7-22-4 | | | | | |
| 34 | 12/29 | @ Toronto | L 3-6 | 7-23-4 | | | | | |
| 35 | 12/30 | TORONTO | W 2-0 | 8-23-4 | | | | | |
| 36 | 01/01 | MONTREAL | L 2-6 | 8-24-4 | | | | | |
| 37 | 01/03 | @ Montreal | T 3-3 | 8-24-5 | | | | | |
| 38 | 01/05 | @ NY Rangers | L 1-4 | 8-25-5 | | | | | |
| 39 | 01/06 | BOSTON | T 4-4 | 8-25-6 | | | | | |

| PLAYER | GP | G | A | PTS | PIM | PLAYER | GP | G | A | PTS | PIM |
|---------------------|----|----|----|-----|-----|--------------------|----|---|---|-----|-----|
| LITZENBERGER, ED | 70 | 32 | 32 | 64 | 48 | SLEAVER, JOHN | 12 | 1 | 0 | 1 | 4 |
| WILSON, JOHNNY | 70 | 18 | 30 | 48 | 24 | MAZUR, ED | 15 | 0 | 1 | 1 | 4 |
| SKOV, GLEN | 67 | 14 | 28 | 42 | 69 | ROLLINS, AL | 70 | 0 | 1 | 1 | 9 |
| MICKOSKI, NICK | 70 | 16 | 20 | 36 | 24 | WOIT, BEN | 9 | 0 | 0 | 0 | 2 |
| MC INTYRE, JACK | 70 | 18 | 14 | 32 | 32 | TOPPAZZINI, ZELLIO | 7 | 0 | 0 | 0 | 0 |
| WATSON, HARRY | 70 | 11 | 19 | 30 | 9 | CUSHENAN, IAN | 11 | 0 | 0 | 0 | 13 |
| LANLANE, HEC | 50 | 11 | 17 | 28 | 38 | | | | | | |
| NESTERENKO, ERIC | 24 | 8 | 15 | 23 | 32 | | | | | | |
| MORTSON, GUS | 70 | 5 | 18 | 23 | 147 | | | | | | |
| KENNEDY, FORBES | 69 | 8 | 13 | 21 | 102 | | | | | | |
| CIESLA, HANK | 70 | 10 | 8 | 18 | 28 | | | | | | |
| PILOTE, PIERRE | 70 | 3 | 14 | 17 | 117 | | | | | | |
| VASKO, ELMER | 64 | 3 | 12 | 15 | 31 | | | | | | |
| KACHUR, ED | 34 | 5 | 7 | 12 | 21 | | | | | | |
| HERGESHEIMER, WALLY | 41 | 2 | 8 | 10 | 12 | | | | | | |
| MARTIN, FRANK | 70 | 1 | 8 | 9 | 12 | | | | | | |
| INGRAM, RON | 45 | 1 | 6 | 7 | 21 | | | | | | |
| MOSDELL, KEN | 25 | 2 | 4 | 6 | 10 | | | | | | |

| GOALIES | GP | W | L | T | MINs | GA | SO | AVG |
|-------------|----|----|----|----|------|-----|----|------|
| ROLLINS, AL | 70 | 16 | 39 | 15 | 4200 | 225 | 3 | 3.21 |



HISTORY OF THE BLACKHAWKS

1957-58 CHICAGO BLACKHAWKS 24-39-7, 55 POINTS, 5TH NHL

| GM | DATE | OPPONENT | RESULT | RECORD | GM | DATE | OPPONENT | RESULT | RECORD |
|----|-------|--------------|--------|---------|----|-------|--------------|--------|---------|
| 1 | 10/08 | TORONTO | W 1-0 | 1-0-0 | 38 | 01/09 | @ Montreal | L 3-11 | 13-19-6 |
| 2 | 10/10 | @ Montreal | L 1-5 | 1-1-0 | 39 | 01/11 | @ Detroit | L 1-4 | 13-20-6 |
| 3 | 10/12 | @ Boston | L 1-3 | 1-2-0 | 40 | 01/12 | MONTREAL | W 7-1 | 14-20-6 |
| 4 | 10/15 | MONTREAL | T 3-3 | 1-2-1 | 41 | 01/16 | @ Detroit | L 2-3 | 14-21-6 |
| 5 | 10/19 | @ Montreal | L 1-3 | 1-3-1 | 42 | 01/18 | NY RANGERS | L 2-3 | 14-22-6 |
| 6 | 10/20 | @ NY Rangers | L 1-6 | 1-4-1 | 43 | 01/19 | TORONTO | W 5-3 | 15-22-6 |
| 7 | 10/22 | BOSTON | W 2-1 | 2-4-1 | 44 | 01/23 | @ Boston | L 3-4 | 15-23-6 |
| 8 | 10/27 | @ Detroit | W 3-0 | 3-4-1 | 45 | 01/25 | @ Montreal | L 1-2 | 15-24-6 |
| 9 | 10/29 | DETROIT | W 1-0 | 4-4-1 | 46 | 01/26 | NY RANGERS | W 4-3 | 16-24-6 |
| 10 | 11/02 | @ Toronto | T 3-3 | 4-4-2 | 47 | 01/29 | @ Toronto | W 4-1 | 17-24-6 |
| 11 | 11/03 | NY RANGERS | L 2-3 | 4-5-2 | 48 | 02/01 | @ NY Rangers | L 2-3 | 17-25-6 |
| 12 | 11/09 | NY RANGERS | W 5-0 | 5-5-2 | 49 | 02/02 | MONTREAL | L 1-3 | 17-26-6 |
| 13 | 11/10 | TORONTO | W 3-1 | 6-5-2 | 50 | 02/06 | @ Boston | W 4-1 | 18-26-6 |
| 14 | 11/13 | @ NY Rangers | T 2-2 | 6-5-3 | 51 | 02/08 | @ Montreal | W 3-2 | 19-26-6 |
| 15 | 11/14 | @ Boston | L 2-5 | 6-6-3 | 52 | 02/09 | DETROIT | L 1-2 | 19-27-6 |
| 16 | 11/16 | DETROIT | L 0-1 | 6-7-3 | 53 | 02/14 | NY RANGERS | L 1-3 | 19-28-6 |
| 17 | 11/17 | @ Detroit | W 3-2 | 7-7-3 | 54 | 02/16 | MONTREAL | W 4-0 | 20-28-6 |
| 18 | 11/20 | @ Toronto | L 1-2 | 7-8-3 | 55 | 02/19 | @ NY Rangers | L 2-3 | 20-29-6 |
| 19 | 11/22 | NY RANGERS | L 2-4 | 7-9-3 | 56 | 02/22 | @ Toronto | L 1-3 | 20-30-6 |
| 20 | 11/24 | BOSTON | T 2-2 | 7-9-4 | 57 | 02/23 | BOSTON | L 0-2 | 20-31-6 |
| 21 | 11/28 | MONTREAL | L 0-2 | 7-10-4 | 58 | 02/26 | @ NY Rangers | L 3-4 | 20-32-6 |
| 22 | 11/30 | @ Montreal | L 1-6 | 7-11-4 | 59 | 03/01 | BOSTON | L 2-3 | 20-33-6 |
| 23 | 12/01 | TORONTO | L 2-7 | 7-12-4 | 60 | 03/02 | TORONTO | L 5-6 | 20-34-6 |
| 24 | 12/04 | @ NY Rangers | W 2-0 | 8-12-4 | 61 | 03/05 | @ Toronto | L 2-5 | 20-35-6 |
| 25 | 12/07 | @ Boston | T 2-2 | 8-12-5 | 62 | 03/06 | @ Boston | T 4-4 | 20-35-7 |
| 26 | 12/08 | BOSTON | L 0-3 | 8-13-5 | 63 | 03/08 | DETROIT | W 4-3 | 21-35-7 |
| 27 | 12/14 | @ Toronto | L 1-4 | 8-14-5 | 64 | 03/09 | MONTREAL | L 1-4 | 21-36-7 |
| 28 | 12/15 | MONTREAL | L 0-2 | 8-15-5 | 65 | 03/12 | NY RANGERS | L 2-3 | 21-37-7 |
| 29 | 12/21 | DETROIT | L 3-5 | 8-16-5 | 66 | 03/15 | @ Montreal | L 1-4 | 21-38-7 |
| 30 | 12/22 | @ Detroit | L 0-2 | 8-17-5 | 67 | 03/16 | TORONTO | W 3-2 | 22-38-7 |
| 31 | 12/25 | @ NY Rangers | W 3-1 | 9-17-5 | 68 | 03/20 | DETROIT | W 5-4 | 23-38-7 |
| 32 | 12/28 | BOSTON | T 0-0 | 9-17-6 | 69 | 03/22 | @ Detroit | W 6-4 | 24-38-7 |
| 33 | 12/29 | TORONTO | W 2-1 | 10-17-6 | 70 | 03/23 | @ Boston | L 5-7 | 24-39-7 |
| 34 | 12/31 | @ Detroit | L 2-3 | 10-18-6 | | | | | |
| 35 | 01/01 | DETROIT | W 4-3 | 11-18-6 | | | | | |
| 36 | 01/04 | @ Toronto | W 4-2 | 12-18-6 | | | | | |
| 37 | 01/05 | BOSTON | W 4-3 | 13-18-6 | | | | | |

| PLAYER | GP | G | A | PTS | PIM | PLAYER | GP | G | A | PTS | PIM |
|------------------|----|----|----|-----|-----|----------------|----|---|---|-----|-----|
| LITZENBERGER, ED | 70 | 32 | 30 | 62 | 63 | LALANDE, HEC | 22 | 2 | 2 | 4 | 10 |
| HULL, BOBBY | 70 | 13 | 34 | 47 | 62 | MCINTYRE, JACK | 27 | 0 | 4 | 4 | 10 |
| LINDSAY, TED | 68 | 15 | 24 | 39 | 110 | BARKLEY, DOUG | 3 | 0 | 0 | 0 | 0 |
| NESTERENKO, ERIC | 70 | 20 | 18 | 38 | 104 | WARD, DON | 3 | 0 | 0 | 0 | 0 |
| SKOV, GLEN | 70 | 17 | 18 | 35 | 35 | MARTIN, FRANK | 3 | 0 | 0 | 0 | 10 |
| PILOTE, PIERRE | 70 | 6 | 24 | 30 | 91 | HALL, GLENN | 70 | 0 | 0 | 0 | 10 |
| MURPHY, RON | 69 | 11 | 17 | 28 | 32 | | | | | | |
| VASKO, ELMER | 59 | 6 | 20 | 26 | 51 | | | | | | |
| REIBEL, EARL | 40 | 4 | 12 | 16 | 6 | | | | | | |
| FERGUSON, LORNE | 38 | 6 | 9 | 15 | 24 | | | | | | |
| DEA, BILL | 34 | 5 | 8 | 13 | 4 | | | | | | |
| DINEEN, BILL | 41 | 4 | 9 | 13 | 10 | | | | | | |
| MORTSON, GUS | 67 | 3 | 10 | 13 | 62 | | | | | | |
| KACHUR, ED | 62 | 5 | 7 | 12 | 14 | | | | | | |
| MICKOSKI, NICK | 28 | 5 | 6 | 11 | 20 | | | | | | |
| THOMSON, JIM | 70 | 4 | 7 | 11 | 75 | | | | | | |
| CUSHENAN, IAN | 61 | 2 | 8 | 10 | 67 | | | | | | |
| BAILEY, BOB | 28 | 3 | 6 | 9 | 38 | | | | | | |

| GOALIES | GP | W | L | T | MINS | GA | SO | AVG |
|-------------|----|----|----|---|------|-----|----|------|
| HALL, GLENN | 70 | 24 | 39 | 7 | 4200 | 202 | 7 | 2.89 |



HISTORY



HISTORY OF THE BLACKHAWKS

1958-59 CHICAGO BLACKHAWKS 28-29-13, 69 POINTS, 3RD NHL

| GM | DATE | OPPONENT | RESULT | RECORD | GM | DATE | OPPONENT | RESULT | RECORD |
|----|-------|--------------|--------|---------|----|-------|--------------|--------|----------|
| 1 | 10/08 | NY RANGERS | T 1-1 | 0-0-1 | 40 | 01/08 | @ Boston | W 4-2 | 17-14-9 |
| 2 | 10/11 | @ Toronto | W 3-1 | 1-0-1 | 41 | 01/10 | @ Montreal | L 0-1 | 17-15-9 |
| 3 | 10/12 | TORONTO | W 5-2 | 2-0-1 | 42 | 01/11 | NY RANGERS | L 3-4 | 17-16-9 |
| 4 | 10/16 | @ Detroit | W 7-2 | 3-0-1 | 43 | 01/17 | NY RANGERS | W 7-1 | 18-16-9 |
| 5 | 10/18 | DETROIT | L 1-3 | 3-1-1 | 44 | 01/18 | MONTREAL | T 1-1 | 18-16-10 |
| 6 | 10/19 | BOSTON | L 1-4 | 3-2-1 | 45 | 01/21 | DETROIT | L 2-3 | 18-17-10 |
| 7 | 10/23 | @ Montreal | L 1-9 | 3-3-1 | 46 | 01/24 | @ Detroit | L 0-2 | 18-18-10 |
| 8 | 10/25 | @ NY Rangers | T 2-6 | 3-4-1 | 47 | 01/25 | TORONTO | L 1-4 | 18-19-10 |
| 9 | 10/28 | MONTREAL | T 5-5 | 3-4-2 | 48 | 01/28 | @ NY Rangers | W 3-1 | 19-19-10 |
| 10 | 10/30 | @ Boston | L 2-5 | 3-5-2 | 49 | 01/31 | @ Montreal | T 3-3 | 19-19-11 |
| 11 | 11/01 | @ Montreal | W 4-2 | 4-5-2 | 50 | 02/01 | MONTREAL | T 3-3 | 19-19-12 |
| 12 | 11/04 | NY RANGERS | W 4-2 | 5-5-2 | 51 | 02/05 | @ Boston | W 2-1 | 20-19-12 |
| 13 | 11/08 | @ Detroit | W 4-3 | 6-5-2 | 52 | 02/07 | @ NY Rangers | W 6-3 | 21-19-12 |
| 14 | 11/11 | BOSTON | L 4-8 | 6-6-2 | 53 | 02/08 | TORONTO | W 7-2 | 22-19-12 |
| 15 | 11/15 | MONTREAL | L 1-3 | 6-7-2 | 54 | 02/12 | @ Boston | L 4-5 | 22-20-12 |
| 16 | 11/16 | DETROIT | W 3-2 | 7-7-2 | 55 | 02/14 | @ Toronto | L 1-5 | 22-21-12 |
| 17 | 11/19 | BOSTON | W 3-2 | 8-7-2 | 56 | 02/15 | BOSTON | T 3-3 | 22-21-13 |
| 18 | 11/22 | @ Montreal | L 1-5 | 8-8-2 | 57 | 02/18 | NY RANGERS | W 4-2 | 23-21-13 |
| 19 | 11/23 | TORONTO | T 3-3 | 8-8-3 | 58 | 02/21 | @ Detroit | L 2-5 | 23-22-13 |
| 20 | 11/27 | MONTREAL | L 1-2 | 8-9-3 | 59 | 02/22 | TORONTO | W 5-1 | 24-22-13 |
| 21 | 11/29 | @ Toronto | W 2-1 | 9-9-3 | 60 | 02/28 | BOSTON | W 5-2 | 25-22-13 |
| 22 | 11/30 | NY RANGERS | T 2-2 | 9-9-4 | 61 | 03/01 | DETROIT | W 3-1 | 26-22-13 |
| 23 | 12/03 | @ NY Rangers | L 2-4 | 9-10-4 | 62 | 03/04 | @ Toronto | L 2-5 | 26-23-13 |
| 24 | 12/06 | DETROIT | L 3-4 | 9-11-4 | 63 | 03/07 | NY RANGERS | L 1-6 | 26-24-13 |
| 25 | 12/07 | @ Detroit | T 2-2 | 9-11-5 | 64 | 03/08 | MONTREAL | L 1-2 | 26-25-13 |
| 26 | 12/10 | TORONTO | T 2-2 | 9-11-6 | 65 | 03/11 | @ NY Rangers | W 5-3 | 27-25-13 |
| 27 | 12/13 | @ Boston | L 2-4 | 9-12-6 | 66 | 03/14 | @ Montreal | L 4-8 | 27-26-13 |
| 28 | 12/14 | @ NY Rangers | T 3-3 | 9-12-7 | 67 | 03/15 | DETROIT | L 1-4 | 27-27-13 |
| 29 | 12/17 | BOSTON | W 5-2 | 10-12-7 | 68 | 03/17 | @ Detroit | L 0-2 | 27-28-13 |
| 30 | 12/20 | @ Montreal | L 1-4 | 10-13-7 | 69 | 03/21 | @ Toronto | L 1-5 | 27-29-13 |
| 31 | 12/21 | DETROIT | W 4-2 | 11-13-7 | 70 | 03/22 | @ Boston | W 4-1 | 28-29-13 |
| 32 | 12/25 | @ Boston | L 2-4 | 11-14-7 | | | | | |
| 33 | 12/27 | @ Toronto | T 2-2 | 11-14-8 | | | | | |
| 34 | 12/28 | TORONTO | W 4-3 | 12-14-8 | | | | | |
| 35 | 12/31 | @ Detroit | W 4-2 | 13-14-8 | | | | | |
| 36 | 01/01 | MONTREAL | T 2-2 | 13-14-9 | | | | | |
| 37 | 01/03 | @ Toronto | W 2-1 | 14-14-9 | | | | | |
| 38 | 01/04 | BOSTON | W 5-3 | 15-14-9 | | | | | |
| 39 | 01/07 | @ NY Rangers | W 4-0 | 16-14-9 | | | | | |

| PLAYER | GP | G | A | PTS | PIM | PLAYER | GP | G | A | PTS | PIM |
|----------------------|----|----|----|-----|-----|----------------|----|---|---|-----|-----|
| LITZENBERGER, ED | 70 | 33 | 44 | 77 | 37 | JOHNSON, NORM | 7 | 1 | 0 | 1 | 8 |
| SLOAN, TOD | 59 | 27 | 35 | 62 | 79 | MIKITA, STAN | 3 | 0 | 1 | 1 | 4 |
| LINDSAY, TED | 70 | 22 | 36 | 58 | 184 | GLOVER, HOWARD | 13 | 0 | 1 | 1 | 2 |
| HULL, BOBBY | 70 | 18 | 32 | 50 | 50 | HALL, GLENN | 70 | 0 | 0 | 0 | 0 |
| MURPHY, RON | 59 | 17 | 30 | 47 | 52 | | | | | | |
| PILOTE, PIERRE | 70 | 7 | 30 | 37 | 79 | | | | | | |
| NESTERENKO, ERIC | 70 | 16 | 18 | 34 | 81 | | | | | | |
| LEWICKI, DANNY | 58 | 8 | 14 | 22 | 4 | | | | | | |
| WHARRAM, KEN | 66 | 10 | 9 | 19 | 14 | | | | | | |
| BALFOUR, EARL | 70 | 10 | 8 | 18 | 10 | | | | | | |
| FERGUSON, LORNE | 67 | 7 | 10 | 17 | 44 | | | | | | |
| VASKO, ELMER | 63 | 6 | 10 | 16 | 52 | | | | | | |
| ST. LAURENT, DOLLARD | 70 | 4 | 8 | 12 | 28 | | | | | | |
| ARBOUR, AL | 70 | 2 | 10 | 12 | 86 | | | | | | |
| EVANS, JACK | 70 | 1 | 8 | 9 | 75 | | | | | | |
| SKOV, GLEN | 70 | 3 | 5 | 8 | 4 | | | | | | |
| MC KENZIE, JOHN | 32 | 3 | 4 | 7 | 22 | | | | | | |
| MALONEY, PHIL | 24 | 2 | 2 | 4 | 6 | | | | | | |

| GOALIES | GP | W | L | T | MIN | GA | SO | AVG |
|-------------|----|----|----|----|------|-----|----|------|
| HALL, GLENN | 70 | 28 | 29 | 13 | 4200 | 208 | 1 | 2.97 |



HISTORY OF THE BLACKHAWKS

1959-60 CHICAGO BLACKHAWKS 28-29-13, 69 POINTS, 3RD NHL

| GM | DATE | OPPONENT | RESULT | RECORD | GM | DATE | OPPONENT | RESULT | RECORD |
|----|-------|--------------|--------|---------|----|-------|--------------|--------|----------|
| 1 | 10/07 | NY RANGERS | W 5-2 | 1-0-0 | 38 | 01/03 | TORONTO | L 0-4 | 11-19-8 |
| 2 | 10/10 | @ Toronto | L 3-6 | 1-1-0 | 39 | 01/06 | @ NY Rangers | W 2-1 | 12-19-8 |
| 3 | 10/11 | TORONTO | L 1-3 | 1-2-0 | 40 | 01/07 | @ Boston | L 1-5 | 12-20-8 |
| 4 | 10/14 | DETROIT | L 0-2 | 1-3-0 | 41 | 01/09 | @ Montreal | L 1-2 | 12-21-8 |
| 5 | 10/15 | @ Detroit | L 1-2 | 1-4-0 | 42 | 01/10 | MONTREAL | W 3-0 | 13-21-8 |
| 6 | 10/18 | BOSTON | T 2-2 | 1-4-1 | 43 | 01/13 | DETROIT | W 5-2 | 14-21-8 |
| 7 | 10/22 | @ Montreal | L 1-4 | 1-5-1 | 44 | 01/16 | @ Detroit | L 1-3 | 14-22-8 |
| 8 | 10/25 | @ NY Rangers | L 1-3 | 1-6-1 | 45 | 01/17 | NY RANGERS | W 3-1 | 15-22-8 |
| 9 | 10/27 | MONTREAL | L 1-2 | 1-7-1 | 46 | 01/20 | BOSTON | W 3-1 | 16-22-8 |
| 10 | 11/01 | @ Detroit | L 1-2 | 1-8-1 | 47 | 01/23 | NY RANGERS | W 2-1 | 17-22-8 |
| 11 | 11/03 | BOSTON | L 3-6 | 1-9-1 | 48 | 01/24 | MONTREAL | L 2-3 | 17-23-8 |
| 12 | 11/07 | @ Montreal | T 2-2 | 1-9-2 | 49 | 01/27 | @ Toronto | L 1-2 | 17-24-8 |
| 13 | 11/08 | @ Boston | L 3-5 | 1-10-2 | 50 | 01/30 | @ Montreal | T 2-2 | 17-24-9 |
| 14 | 11/10 | TORONTO | L 1-3 | 1-11-2 | 51 | 01/31 | TORONTO | T 3-3 | 17-24-10 |
| 15 | 11/14 | @ Toronto | T 3-3 | 1-11-3 | 52 | 02/04 | @ Boston | W 7-2 | 18-24-10 |
| 16 | 11/15 | DETROIT | W 5-3 | 2-11-3 | 53 | 02/06 | @ NY Rangers | W 5-1 | 19-24-10 |
| 17 | 11/16 | @ Detroit | L 2-3 | 2-12-3 | 54 | 02/07 | @ Detroit | L 0-5 | 19-25-10 |
| 18 | 11/18 | NY RANGERS | W 5-3 | 3-12-3 | 55 | 02/10 | NY RANGERS | W 5-1 | 20-25-10 |
| 19 | 11/22 | MONTREAL | L 1-3 | 3-13-3 | 56 | 02/14 | MONTREAL | W 2-0 | 21-25-10 |
| 20 | 11/26 | TORONTO | L 3-4 | 3-14-3 | 57 | 02/17 | @ NY Rangers | W 5-1 | 22-25-10 |
| 21 | 11/28 | NY RANGERS | W 6-2 | 4-14-3 | 58 | 02/20 | @ Toronto | L 1-3 | 22-26-10 |
| 22 | 11/29 | @ NY Rangers | T 2-2 | 4-14-4 | 59 | 02/21 | TORONTO | W 7-5 | 23-26-10 |
| 23 | 12/02 | BOSTON | T 2-2 | 4-14-5 | 60 | 02/27 | BOSTON | L 1-3 | 23-27-10 |
| 24 | 12/05 | @ Montreal | T 2-2 | 4-14-6 | 61 | 02/28 | DETROIT | W 5-2 | 24-27-10 |
| 25 | 12/06 | @ Boston | W 6-3 | 5-14-6 | 62 | 03/03 | @ Boston | W 2-0 | 25-27-10 |
| 26 | 12/09 | DETROIT | L 0-2 | 5-15-6 | 63 | 03/05 | NY RANGERS | W 5-0 | 26-27-10 |
| 27 | 12/12 | @ Toronto | W 4-2 | 6-15-6 | 64 | 03/06 | MONTREAL | W 4-2 | 27-27-10 |
| 28 | 12/13 | MONTREAL | T 4-4 | 6-15-7 | 65 | 03/09 | @ NY Rangers | T 1-1 | 27-27-11 |
| 29 | 12/16 | BOSTON | W 4-0 | 7-15-7 | 66 | 03/12 | @ Montreal | L 0-5 | 27-28-11 |
| 30 | 12/17 | @ Detroit | L 2-3 | 7-16-7 | 67 | 03/13 | DETROIT | T 1-1 | 27-28-12 |
| 31 | 12/20 | TORONTO | W 7-4 | 8-16-7 | 68 | 03/15 | @ Detroit | W 3-2 | 28-28-12 |
| 32 | 12/23 | @ NY Rangers | W 3-0 | 9-16-7 | 69 | 03/19 | @ Toronto | L 0-1 | 28-29-12 |
| 33 | 12/25 | @ Boston | L 1-5 | 9-17-7 | 70 | 03/20 | @ Boston | T 5-5 | 28-29-13 |
| 34 | 12/26 | @ Montreal | L 2-9 | 9-18-7 | | | | | |
| 35 | 12/27 | BOSTON | W 6-1 | 10-18-7 | | | | | |
| 36 | 01/01 | DETROIT | T 4-4 | 10-18-8 | | | | | |
| 37 | 01/02 | @ Toronto | W 4-2 | 11-18-8 | | | | | |

| PLAYER | GP | G | A | PTS | PIM | PLAYER | GP | G | A | PTS | PIM |
|----------------------|----|----|----|-----|-----|---------------|----|---|---|-----|-----|
| HULL, BOBBY | 70 | 39 | 42 | 81 | 68 | HALL, GLENN | 70 | 0 | 1 | 1 | 2 |
| HAY, BILL | 70 | 18 | 37 | 55 | 31 | BARKLEY, DOUG | 3 | 0 | 0 | 0 | 2 |
| PILOTE, PIERRE | 70 | 7 | 38 | 45 | 100 | | | | | | |
| SLOAN, TOD | 70 | 20 | 20 | 40 | 54 | | | | | | |
| MURPHY, RON | 63 | 15 | 21 | 36 | 18 | | | | | | |
| NESTERENKO, ERIC | 61 | 13 | 23 | 36 | 71 | | | | | | |
| BALFOUR, MURRAY | 61 | 18 | 12 | 30 | 55 | | | | | | |
| VASKO, ELMER | 69 | 3 | 27 | 30 | 110 | | | | | | |
| LITZENBERGER, ED | 52 | 12 | 18 | 30 | 15 | | | | | | |
| MIKITA, STAN | 67 | 8 | 18 | 26 | 119 | | | | | | |
| LINDSAY, TED | 68 | 7 | 19 | 26 | 91 | | | | | | |
| WHARRAM, KEN | 59 | 14 | 11 | 25 | 16 | | | | | | |
| ST. LAURENT, DOLLARD | 68 | 4 | 13 | 17 | 60 | | | | | | |
| MALONEY, PHIL | 21 | 6 | 4 | 10 | 0 | | | | | | |
| BALFOUR, EARL | 70 | 3 | 5 | 8 | 16 | | | | | | |
| SKOV, GLEN | 69 | 3 | 4 | 7 | 16 | | | | | | |
| ARBOUR, AL | 57 | 1 | 5 | 6 | 66 | | | | | | |
| EVANS, JACK | 68 | 0 | 4 | 4 | 60 | | | | | | |

| GOALIES | GP | W | L | T | MINS | GA | SO | AVG |
|-------------|----|----|----|----|------|-----|----|------|
| HALL, GLENN | 70 | 28 | 29 | 13 | 4200 | 180 | 6 | 2.57 |



HISTORY



HISTORY OF THE BLACKHAWKS

1960-61 CHICAGO BLACKHAWKS 29-24-17, 75 POINTS, 3RD NHL

| GM | DATE | OPPONENT | RESULT | RECORD | GM | DATE | OPPONENT | RESULT | RECORD | | |
|----|-------|--------------|--------|--------|---------|------|----------|--------------|--------|-----|----------|
| 1 | 10/05 | DETROIT | T | 1-1 | 0-0-1 | 39 | 01/05 | @ Boston | W | 4-3 | 17-14-8 |
| 2 | 10/06 | @ Detroit | W | 4-2 | 1-0-1 | 40 | 01/08 | TORONTO | W | 5-1 | 18-14-8 |
| 3 | 10/09 | NY RANGERS | W | 3-2 | 2-0-1 | 41 | 01/11 | DETROIT | T | 2-2 | 18-14-9 |
| 4 | 10/12 | TORONTO | W | 3-0 | 3-0-1 | 42 | 01/14 | @ Toronto | L | 1-4 | 18-15-9 |
| 5 | 10/16 | BOSTON | W | 5-2 | 4-0-1 | 43 | 01/15 | NY RANGERS | L | 1-3 | 18-16-9 |
| 6 | 10/19 | @ NY Rangers | L | 0-2 | 4-1-1 | 44 | 01/18 | MONTREAL | L | 0-4 | 18-17-9 |
| 7 | 10/22 | @ Montreal | W | 4-2 | 5-1-1 | 45 | 01/21 | NY RANGERS | W | 5-3 | 19-17-9 |
| 8 | 10/23 | @ Boston | T | 2-2 | 5-1-2 | 46 | 01/22 | BOSTON | W | 8-3 | 20-17-9 |
| 9 | 10/25 | MONTREAL | W | 8-4 | 6-1-2 | 47 | 01/26 | @ Detroit | T | 2-2 | 20-17-10 |
| 10 | 10/29 | @ Toronto | L | 4-8 | 6-2-2 | 48 | 01/28 | @ Toronto | L | 1-2 | 20-18-10 |
| 11 | 10/30 | @ Detroit | L | 1-2 | 6-3-2 | 49 | 01/29 | MONTREAL | T | 1-1 | 20-18-11 |
| 12 | 11/02 | NY RANGERS | T | 4-4 | 6-3-3 | 50 | 02/01 | @ NY Rangers | L | 1-3 | 20-19-11 |
| 13 | 11/05 | @ Montreal | T | 4-4 | 6-3-4 | 51 | 02/02 | @ Boston | T | 2-2 | 20-19-12 |
| 14 | 11/06 | @ Boston | L | 0-4 | 6-4-4 | 52 | 02/04 | @ Montreal | W | 4-1 | 21-19-12 |
| 15 | 11/09 | TORONTO | W | 2-0 | 7-4-4 | 53 | 02/05 | TORONTO | T | 1-1 | 21-19-13 |
| 16 | 11/12 | @ Toronto | L | 1-7 | 7-5-4 | 54 | 02/08 | DETROIT | W | 5-2 | 22-19-13 |
| 17 | 11/13 | DETROIT | W | 7-1 | 8-5-4 | 55 | 02/12 | MONTREAL | W | 3-1 | 23-19-13 |
| 18 | 11/15 | @ Detroit | L | 2-3 | 8-6-4 | 56 | 02/15 | NY RANGERS | W | 5-2 | 24-19-13 |
| 19 | 11/17 | BOSTON | W | 4-2 | 9-6-4 | 57 | 02/18 | @ Toronto | L | 2-5 | 24-20-13 |
| 20 | 11/20 | MONTREAL | T | 1-1 | 9-6-5 | 58 | 02/19 | BOSTON | T | 2-2 | 24-20-14 |
| 21 | 11/24 | TORONTO | W | 2-1 | 10-6-5 | 59 | 02/22 | @ NY Rangers | L | 2-4 | 24-21-14 |
| 22 | 11/26 | @ Montreal | L | 2-4 | 10-7-5 | 60 | 02/25 | @ Montreal | T | 1-1 | 24-21-15 |
| 23 | 11/27 | @ NY Rangers | T | 3-3 | 10-7-6 | 61 | 02/26 | BOSTON | W | 7-2 | 25-21-15 |
| 24 | 11/30 | BOSTON | T | 2-2 | 10-7-7 | 62 | 02/28 | @ Detroit | L | 1-3 | 25-22-15 |
| 25 | 12/04 | MONTREAL | L | 5-7 | 10-8-7 | 63 | 03/02 | NY RANGERS | W | 7-1 | 26-22-15 |
| 26 | 12/08 | @ Boston | L | 1-5 | 10-9-7 | 64 | 03/05 | TORONTO | W | 3-1 | 27-22-15 |
| 27 | 12/10 | @ Toronto | L | 2-5 | 10-10-7 | 65 | 03/08 | @ NY Rangers | W | 4-3 | 28-22-15 |
| 28 | 12/11 | TORONTO | L | 1-6 | 10-11-7 | 66 | 03/11 | @ Toronto | T | 2-2 | 28-22-16 |
| 29 | 12/14 | NY RANGERS | W | 4-0 | 11-11-7 | 67 | 03/12 | MONTREAL | L | 2-6 | 28-23-16 |
| 30 | 12/18 | DETROIT | L | 2-3 | 11-12-7 | 68 | 03/15 | DETROIT | T | 2-2 | 28-23-17 |
| 31 | 12/21 | @ NY Rangers | T | 2-2 | 11-12-8 | 69 | 03/18 | @ Montreal | W | 4-1 | 29-23-17 |
| 32 | 12/22 | @ Boston | L | 2-4 | 11-13-8 | 70 | 03/19 | @ Boston | L | 3-4 | 29-24-17 |
| 33 | 12/24 | @ Montreal | L | 1-3 | 11-14-8 | | | | | | |
| 34 | 12/25 | @ Detroit | W | 3-0 | 12-14-8 | | | | | | |
| 35 | 12/28 | BOSTON | W | 4-3 | 13-14-8 | | | | | | |
| 36 | 12/31 | @ Detroit | W | 3-0 | 14-14-8 | | | | | | |
| 37 | 01/01 | DETROIT | W | 3-0 | 15-14-8 | | | | | | |
| 38 | 01/04 | @ NY Rangers | W | 3-2 | 16-14-8 | | | | | | |

| PLAYER | GP | G | A | PTS | PIM | PLAYER | GP | G | A | PTS | PIM |
|----------------------|----|----|----|-----|-----|--------------|----|---|---|-----|-----|
| HAY, BILL | 69 | 11 | 48 | 59 | 45 | ARBOUR, AL | 53 | 3 | 2 | 5 | 40 |
| HULL, BOBBY | 67 | 31 | 25 | 56 | 43 | HALL, GLENN | 70 | 0 | 1 | 1 | 0 |
| MIKITA, STAN | 66 | 19 | 34 | 53 | 100 | HICKS, WAYNE | 1 | 0 | 0 | 0 | 0 |
| BALFOUR, MURRAY | 70 | 21 | 27 | 48 | 123 | | | | | | |
| WHARRAM, KEN | 64 | 16 | 29 | 45 | 12 | | | | | | |
| MURPHY, RON | 70 | 21 | 19 | 40 | 30 | | | | | | |
| NESTERENKO, ERIC | 68 | 19 | 19 | 38 | 125 | | | | | | |
| PILOTE, PIERRE | 70 | 6 | 29 | 35 | 165 | | | | | | |
| SLOAN, TODD | 67 | 11 | 23 | 34 | 48 | | | | | | |
| MC DONALD, AB | 61 | 17 | 16 | 33 | 22 | | | | | | |
| LITZENBERGER, ED | 62 | 10 | 22 | 32 | 14 | | | | | | |
| VASKO, ELMER | 63 | 4 | 18 | 22 | 40 | | | | | | |
| ST. LAURENT, DOLLARD | 67 | 2 | 17 | 19 | 58 | | | | | | |
| FLEMING, REG | 66 | 4 | 4 | 8 | 145 | | | | | | |
| EVANS, JACK | 69 | 0 | 8 | 8 | 58 | | | | | | |
| BALFOUR, EARL | 68 | 3 | 3 | 6 | 4 | | | | | | |

| GOALIES | GP | W | L | T | MINS | GA | SO | AVG |
|-------------|----|----|----|----|------|-----|----|------|
| HALL, GLENN | 70 | 29 | 24 | 17 | 4200 | 180 | 6 | 2.57 |



CHICAGO BLACK HAWKS
WORLD CHAMPIONS & STANLEY CUP WINNERS 1960-1961

HISTORY OF THE BLACKHAWKS

1961-62 CHICAGO BLACKHAWKS 31-26-13, 75 POINTS, 3RD NHL

| GM | DATE | OPPONENT | RESULT | RECORD | GM | DATE | OPPONENT | RESULT | RECORD |
|----|-------|--------------|--------|--------|----------|-------|--------------|--------|--------|
| 1 | 10/14 | @ Detroit | T | 3-3 | 38 | 01/06 | @ Toronto | L | 3-6 |
| 2 | 10/15 | DETROIT | T | 2-2 | 39 | 01/07 | BOSTON | L | 0-2 |
| 3 | 10/17 | BOSTON | W | 5-3 | 40 | 01/11 | @ Boston | W | 6-0 |
| 4 | 10/19 | NY RANGERS | L | 2-4 | 41 | 01/13 | NY RANGERS | W | 4-2 |
| 5 | 10/21 | @ Toronto | T | 1-1 | 42 | 01/14 | TORONTO | T | 2-2 |
| 6 | 10/22 | MONTREAL | L | 2-3 | 43 | 01/17 | MONTREAL | L | 3-7 |
| 7 | 10/25 | @ NY Rangers | T | 1-1 | 44 | 01/21 | NY RANGERS | W | 3-1 |
| 8 | 10/26 | @ Montreal | L | 1-7 | 45 | 01/24 | TORONTO | W | 2-1 |
| 9 | 10/29 | @ Boston | T | 2-2 | 46 | 01/27 | @ Boston | L | 3-5 |
| 10 | 10/31 | NY RANGERS | L | 2-4 | 47 | 01/28 | @ NY Rangers | W | 3-0 |
| 11 | 11/04 | @ Toronto | L | 1-2 | 48 | 01/31 | DETROIT | W | 4-1 |
| 12 | 11/05 | @ Boston | W | 4-3 | 49 | 02/01 | @ Detroit | W | 7-4 |
| 13 | 11/07 | TORONTO | W | 6-0 | 50 | 02/03 | BOSTON | W | 6-3 |
| 14 | 11/11 | @ Montreal | L | 1-2 | 51 | 02/04 | TORONTO | W | 2-1 |
| 15 | 11/12 | @ NY Rangers | L | 1-4 | 52 | 02/08 | @ Boston | W | 6-2 |
| 16 | 11/15 | DETROIT | W | 2-0 | 53 | 02/10 | @ NY Rangers | L | 1-2 |
| 17 | 11/19 | MONTREAL | T | 3-3 | 54 | 02/11 | MONTREAL | L | 3-4 |
| 18 | 11/23 | TORONTO | L | 2-5 | 55 | 02/14 | NY RANGERS | W | 4-3 |
| 19 | 11/26 | DETROIT | W | 4-1 | 56 | 02/17 | @ Montreal | L | 2-6 |
| 20 | 11/29 | BOSTON | W | 7-4 | 57 | 02/18 | BOSTON | W | 6-0 |
| 21 | 12/02 | @ Toronto | L | 4-6 | 58 | 02/21 | DETROIT | W | 6-4 |
| 22 | 12/03 | MONTREAL | L | 0-1 | 59 | 02/24 | @ Detroit | W | 6-1 |
| 23 | 12/06 | @ NY Rangers | W | 8-3 | 60 | 02/25 | BOSTON | W | 8-0 |
| 24 | 12/07 | @ Boston | W | 5-2 | 61 | 02/28 | @ Toronto | L | 2-4 |
| 25 | 12/09 | @ Detroit | L | 0-3 | 62 | 03/01 | @ Boston | W | 5-4 |
| 26 | 12/10 | DETROIT | L | 2-3 | 63 | 03/04 | MONTREAL | W | 5-2 |
| 27 | 12/13 | BOSTON | T | 2-2 | 64 | 03/11 | TORONTO | L | 2-3 |
| 28 | 12/17 | NY RANGERS | W | 3-1 | 65 | 03/15 | @ Montreal | L | 5-6 |
| 29 | 12/21 | @ Montreal | W | 4-3 | 66 | 03/17 | @ Toronto | W | 3-1 |
| 30 | 12/23 | @ NY Rangers | L | 3-7 | 67 | 03/18 | @ Detroit | L | 1-4 |
| 31 | 12/25 | TORONTO | T | 3-3 | 68 | 03/20 | DETROIT | W | 3-0 |
| 32 | 12/27 | @ Toronto | T | 0-0 | 69 | 03/24 | @ Montreal | L | 3-5 |
| 33 | 12/28 | @ Detroit | T | 2-2 | 70 | 03/25 | @ NY Rangers | L | 1-4 |
| 34 | 12/30 | @ Montreal | T | 4-4 | | | | | |
| 35 | 01/01 | MONTREAL | W | 2-0 | 11-13-11 | | | | |
| 36 | 01/03 | NY RANGERS | W | 2-1 | 12-13-11 | | | | |
| 37 | 01/04 | @ Detroit | T | 1-1 | 12-13-12 | | | | |

| PLAYER | GP | G | A | PTS | PIM | PLAYER | GP | G | A | PTS | PIM |
|----------------------|----|----|----|-----|-----|--------------|----|---|---|-----|-----|
| HULL, BOBBY | 70 | 50 | 34 | 84 | 35 | HALL, MURRAY | 2 | 0 | 0 | 0 | 0 |
| MIKITA, STAN | 70 | 25 | 52 | 77 | 97 | HALL, GLENN | 70 | 0 | 0 | 0 | 12 |
| HAY, BILL | 60 | 11 | 52 | 63 | 34 | | | | | | |
| HORVATH, BRONCO | 68 | 17 | 29 | 46 | 21 | | | | | | |
| PILOTE, PIERRE | 59 | 7 | 35 | 42 | 97 | | | | | | |
| MC DONALD, AB | 65 | 22 | 18 | 40 | 8 | | | | | | |
| WHARRAM, KEN | 62 | 14 | 23 | 37 | 24 | | | | | | |
| BALFOUR, MURRAY | 49 | 15 | 15 | 30 | 72 | | | | | | |
| NESTERENKO, ERIC | 68 | 15 | 14 | 29 | 97 | | | | | | |
| MURPHY, RON | 60 | 12 | 16 | 28 | 41 | | | | | | |
| VASKO, ELMER | 64 | 2 | 22 | 24 | 87 | | | | | | |
| MELNYK, GERRY | 63 | 5 | 16 | 21 | 6 | | | | | | |
| EVANS, JACK | 70 | 3 | 14 | 17 | 80 | | | | | | |
| FLEMING, REG | 70 | 7 | 9 | 16 | 71 | | | | | | |
| ST. LAURENT, DOLLARD | 64 | 0 | 13 | 13 | 44 | | | | | | |
| TURNER, BOB | 69 | 8 | 2 | 10 | 52 | | | | | | |
| MAKI, CHICO | 16 | 4 | 6 | 10 | 2 | | | | | | |
| HILLMAN, WAYNE | 19 | 0 | 2 | 2 | 14 | | | | | | |

| GOALIES | GP | W | L | T | MINS | GA | SO | AVG |
|-------------|----|----|----|----|------|-----|----|------|
| HALL, GLENN | 70 | 31 | 26 | 13 | 4200 | 186 | 9 | 2.66 |



HISTORY



HISTORY OF THE BLACKHAWKS

1962-63 CHICAGO BLACKHAWKS 32-21-17, 81 POINTS, 2ND NHL

| GM | DATE | OPPONENT | RESULT | RECORD | GM | DATE | OPPONENT | RESULT | RECORD |
|----|-------|--------------|--------|---------|----|-------|--------------|--------|----------|
| 1 | 10/10 | TORONTO | L 1-3 | 0-1-0 | 40 | 01/10 | @ Boston | L 4-5 | 19-12-9 |
| 2 | 10/13 | DETROIT | T 0-0 | 0-1-1 | 41 | 01/12 | NY RANGERS | W 3-1 | 20-12-9 |
| 3 | 10/14 | @ Boston | T 2-2 | 0-1-2 | 42 | 01/13 | MONTREAL | T 2-2 | 20-12-10 |
| 4 | 10/17 | @ NY RANGERS | W 5-1 | 1-1-2 | 43 | 01/16 | BOSTON | L 4-5 | 20-12-10 |
| 5 | 10/20 | @ Toronto | L 1-3 | 1-2-2 | 44 | 01/19 | @ Toronto | W 4-1 | 21-12-10 |
| 6 | 10/21 | @ Detroit | L 1-3 | 1-3-2 | 45 | 01/20 | NY RANGERS | W 6-2 | 22-12-10 |
| 7 | 10/23 | MONTREAL | T 4-4 | 1-3-3 | 46 | 01/23 | @ NY RANGERS | T 3-3 | 22-13-11 |
| 8 | 10/27 | @ Montreal | W 3-2 | 2-3-3 | 47 | 01/26 | @ Detroit | W 3-0 | 23-13-11 |
| 9 | 10/28 | @ NY RANGERS | W 5-3 | 3-3-3 | 48 | 01/27 | MONTREAL | L 1-3 | 23-14-11 |
| 10 | 10/30 | NY RANGERS | W 5-3 | 4-3-3 | 49 | 01/31 | @ Boston | W 9-2 | 24-14-11 |
| 11 | 11/01 | @ Boston | W 4-2 | 5-3-3 | 50 | 02/02 | @ Montreal | T 3-3 | 24-14-12 |
| 12 | 11/04 | @ Detroit | L 1-3 | 5-4-3 | 51 | 02/03 | TORONTO | W 3-1 | 25-14-12 |
| 13 | 11/07 | BOSTON | T 3-3 | 5-4-4 | 52 | 02/06 | DETROIT | T 3-3 | 25-14-13 |
| 14 | 11/10 | @ Montreal | W 3-1 | 6-4-4 | 53 | 02/09 | @ NY RANGERS | T 3-3 | 25-14-14 |
| 15 | 11/11 | TORONTO | L 3-5 | 6-5-4 | 54 | 02/10 | NY RANGERS | W 4-2 | 26-14-14 |
| 16 | 11/14 | DETROIT | W 4-2 | 7-5-4 | 55 | 02/16 | @ Montreal | L 2-4 | 26-15-14 |
| 17 | 11/17 | @ NY RANGERS | W 4-3 | 8-5-4 | 56 | 02/17 | BOSTON | W 3-1 | 27-15-14 |
| 18 | 11/18 | MONTREAL | T 1-1 | 8-5-5 | 57 | 02/21 | @ Detroit | W 5-3 | 28-15-14 |
| 19 | 11/22 | TORONTO | W 1-0 | 9-5-5 | 58 | 02/23 | DETROIT | W 3-2 | 29-15-14 |
| 20 | 11/24 | DETROIT | T 1-1 | 9-5-6 | 59 | 02/24 | BOSTON | W 4-3 | 30-15-14 |
| 21 | 11/25 | @ Detroit | L 2-3 | 9-6-6 | 60 | 02/27 | @ Toronto | L 3-6 | 30-16-14 |
| 22 | 11/29 | @ Boston | W 5-0 | 10-6-6 | 61 | 02/28 | NY RANGERS | L 1-6 | 30-17-14 |
| 23 | 12/01 | @ Montreal | L 1-2 | 10-7-6 | 62 | 03/03 | MONTREAL | T 2-2 | 30-17-15 |
| 24 | 12/02 | NY RANGERS | W 5-1 | 11-7-6 | 63 | 03/06 | @ NY RANGERS | L 2-5 | 30-18-15 |
| 25 | 12/05 | BOSTON | W 5-4 | 12-7-6 | 64 | 03/10 | TORONTO | T 1-1 | 30-18-16 |
| 26 | 12/08 | @ Toronto | T 1-1 | 12-7-7 | 65 | 03/14 | @ Boston | W 2-0 | 31-18-16 |
| 27 | 12/09 | MONTREAL | W 2-1 | 13-7-7 | 66 | 03/16 | @ Toronto | L 0-3 | 31-19-16 |
| 28 | 12/12 | NY RANGERS | W 4-3 | 14-7-7 | 67 | 03/17 | @ Detroit | L 2-4 | 31-20-16 |
| 29 | 12/15 | @ Detroit | L 1-3 | 14-8-7 | 68 | 03/19 | DETROIT | L 1-5 | 31-21-16 |
| 30 | 12/16 | TORONTO | L 2-6 | 14-9-7 | 69 | 03/23 | @ Montreal | T 4-4 | 31-21-17 |
| 31 | 12/19 | BOSTON | W 3-2 | 15-9-7 | 70 | 03/24 | @ Boston | W 4-3 | 32-21-17 |
| 32 | 12/22 | @ Montreal | T 1-1 | 15-9-8 | | | | | |
| 33 | 12/23 | @ NY RANGERS | W 3-1 | 16-9-8 | | | | | |
| 34 | 12/25 | MONTREAL | L 0-6 | 16-10-8 | | | | | |
| 35 | 12/29 | @ Toronto | T 1-1 | 16-10-9 | | | | | |
| 36 | 12/30 | BOSTON | W 4-2 | 17-10-9 | | | | | |
| 37 | 01/01 | DETROIT | W 4-2 | 18-10-9 | | | | | |
| 38 | 01/06 | TORONTO | L 1-5 | 18-11-9 | | | | | |
| 39 | 01/09 | @ Toronto | W 3-1 | 19-11-9 | | | | | |

| PLAYER | GP | G | A | PTS | PIM |
|------------------|----|----|----|-----|-----|
| MIKITA, STAN | 65 | 31 | 45 | 76 | 69 |
| HULL, BOBBY | 65 | 31 | 31 | 62 | 27 |
| McDONALD, AB | 69 | 20 | 41 | 61 | 12 |
| HAY, BILL | 64 | 12 | 33 | 45 | 36 |
| WHARRAM, KEN | 55 | 20 | 18 | 38 | 17 |
| MURPHY, RON | 68 | 18 | 16 | 34 | 28 |
| BALFOUR, MURRAY | 65 | 10 | 23 | 33 | 75 |
| LUNDE, LENN | 60 | 6 | 22 | 28 | 30 |
| NESTERENKO, ERIC | 67 | 12 | 15 | 27 | 103 |
| PILOTE, PIERRE | 59 | 8 | 18 | 26 | 57 |
| MAKI, CHICO | 65 | 7 | 17 | 24 | 35 |
| MacNEIL, AL | 70 | 2 | 19 | 21 | 100 |
| FLEMING, REG | 64 | 7 | 7 | 14 | 99 |
| VASKO, ELMER | 64 | 4 | 9 | 13 | 70 |
| HILLMAN, WAYNE | 67 | 3 | 5 | 8 | 74 |
| EVANS, JACK | 68 | 0 | 8 | 8 | 46 |
| TURNER, BOB | 70 | 3 | 3 | 6 | 20 |
| ERICKSON, AUTRY | 3 | 0 | 0 | 0 | 8 |

| PLAYER | GP | G | A | PTS | PIM |
|----------------|----|---|---|-----|-----|
| HALL, GLENN | 66 | 0 | 0 | 0 | 0 |
| DEJORDY, DENIS | 5 | 0 | 0 | 0 | 0 |

| GOALIES | GP | W | L | T | MINS | GA | SO | AVG |
|----------------|----|----|----|----|------|-----|----|------|
| HALL, GLENN | 66 | 30 | 20 | 15 | 3910 | 166 | 5 | 2.55 |
| DEJORDY, DENIS | 5 | 2 | 1 | 2 | 290 | 12 | 0 | 2.48 |



HISTORY OF THE BLACKHAWKS

1963-64 CHICAGO BLACKHAWKS 36-22-12, 84 POINTS, 2ND NHL

| GM | DATE | OPPONENT | RESULT | RECORD | GM | DATE | OPPONENT | RESULT | RECORD |
|----|-------|--------------|--------|---------|----|-------|--------------|--------|----------|
| 1 | 10/09 | NY Rangers | W 3-1 | 1-0-0 | 39 | 01/09 | @ Detroit | L 3-5 | 21-11-7 |
| 2 | 10/10 | @ Detroit | L 3-5 | 1-1-0 | 40 | 01/11 | DETROIT | W 6-3 | 22-11-7 |
| 3 | 10/13 | TORONTO | W 4-2 | 2-1-0 | 41 | 01/12 | MONTREAL | L 1-2 | 22-12-7 |
| 4 | 10/16 | BOSTON | W 5-2 | 3-1-0 | 42 | 01/16 | @ Montreal | L 0-1 | 22-13-7 |
| 5 | 10/20 | MONTREAL | W 5-3 | 4-1-0 | 43 | 01/18 | NY RANGERS | W 6-1 | 23-13-7 |
| 6 | 10/24 | @ Detroit | T 2-2 | 4-1-1 | 44 | 01/19 | TORONTO | L 0-2 | 23-14-7 |
| 7 | 10/26 | @ Montreal | T 1-1 | 4-1-2 | 45 | 01/23 | @ Boston | W 3-1 | 24-14-7 |
| 8 | 10/27 | @ NY Rangers | W 4-1 | 5-1-2 | 46 | 01/25 | @ Detroit | L 3-5 | 24-15-7 |
| 9 | 10/29 | DETROIT | W 5-1 | 6-1-2 | 47 | 01/26 | MONTREAL | T 2-2 | 24-15-8 |
| 10 | 11/02 | @ Toronto | W 2-0 | 7-1-2 | 48 | 01/29 | DETROIT | T 2-2 | 24-15-9 |
| 11 | 11/05 | NY RANGERS | W 3-2 | 8-1-2 | 49 | 02/01 | @ NY Rangers | T 2-2 | 24-15-10 |
| 12 | 11/07 | @ Montreal | T 2-2 | 8-1-3 | 50 | 02/02 | @ Boston | W 5-2 | 25-15-10 |
| 13 | 11/09 | @ Toronto | T 3-3 | 8-1-4 | 51 | 02/05 | DETROIT | W 4-2 | 26-15-10 |
| 14 | 11/10 | @ Boston | L 2-4 | 8-2-4 | 52 | 02/06 | @ Detroit | L 0-4 | 26-16-10 |
| 15 | 11/13 | BOSTON | W 6-4 | 9-2-4 | 53 | 02/08 | @ Toronto | T 3-3 | 26-16-11 |
| 16 | 11/16 | @ Montreal | W 5-2 | 10-2-4 | 54 | 02/09 | TORONTO | W 2-1 | 27-16-11 |
| 17 | 11/17 | TORONTO | W 6-0 | 11-2-4 | 55 | 02/12 | NY RANGERS | W 5-2 | 28-16-11 |
| 18 | 11/20 | DETROIT | W 5-2 | 12-2-4 | 56 | 02/15 | @ Toronto | L 0-4 | 28-17-11 |
| 19 | 11/24 | MONTREAL | W 7-3 | 13-2-4 | 57 | 02/16 | BOSTON | W 5-3 | 29-17-11 |
| 20 | 11/28 | TORONTO | W 2-0 | 14-2-4 | 58 | 02/19 | @ NY Rangers | W 7-2 | 30-17-11 |
| 21 | 11/30 | @ NY Rangers | W 3-2 | 15-2-4 | 59 | 02/22 | @ Montreal | L 1-3 | 30-18-11 |
| 22 | 12/01 | NY RANGERS | T 3-3 | 15-2-5 | 60 | 02/23 | BOSTON | W 2-0 | 31-18-11 |
| 23 | 12/04 | BOSTON | T 2-2 | 15-2-6 | 61 | 02/27 | DETROIT | W 4-2 | 32-18-11 |
| 24 | 12/07 | @ Toronto | L 0-3 | 15-3-6 | 62 | 02/29 | @ Toronto | L 1-4 | 32-19-11 |
| 25 | 12/08 | MONTREAL | W 3-0 | 16-3-6 | 63 | 03/01 | MONTREAL | W 4-3 | 33-19-11 |
| 26 | 12/11 | @ NY Rangers | W 6-2 | 17-3-6 | 64 | 03/04 | @ NY Rangers | L 3-4 | 33-20-11 |
| 27 | 12/12 | @ Boston | L 1-2 | 17-4-6 | 65 | 03/05 | @ Boston | T 4-4 | 33-20-12 |
| 28 | 12/14 | @ Detroit | L 4-5 | 17-5-6 | 66 | 03/08 | TORONTO | W 4-3 | 34-20-12 |
| 29 | 12/15 | DETROIT | T 4-4 | 17-5-7 | 67 | 03/14 | @ Montreal | L 3-4 | 34-21-12 |
| 30 | 12/18 | BOSTON | L 1-2 | 17-6-7 | 68 | 03/15 | @ Detroit | L 3-5 | 34-22-12 |
| 31 | 12/21 | @ Montreal | L 2-3 | 17-7-7 | 69 | 03/17 | NY RANGERS | W 4-0 | 35-22-12 |
| 32 | 12/22 | @ Boston | W 4-1 | 18-7-7 | 70 | 03/22 | @ Boston | W 4-3 | 36-22-12 |
| 33 | 12/25 | MONTREAL | W 3-1 | 19-7-7 | | | | | |
| 34 | 12/27 | @ NY Rangers | L 2-4 | 19-8-7 | | | | | |
| 35 | 12/29 | TORONTO | W 2-0 | 20-8-7 | | | | | |
| 36 | 01/01 | NY RANGERS | L 2-5 | 20-9-7 | | | | | |
| 37 | 01/04 | @ Toronto | L 0-3 | 20-10-7 | | | | | |
| 38 | 01/05 | BOSTON | W 5-3 | 21-10-7 | | | | | |

| PLAYER | GP | G | A | PTS | PIM | PLAYER | GP | G | A | PTS | PIM | | | |
|------------------|----|----|----|-----|-----|-----------------|-----------|----------|----------|----------|-------------|-----------|-----------|------------|
| MIKITA, STAN | 70 | 39 | 50 | 89 | 146 | HALL, GLENN | 65 | 0 | 2 | 2 | 2 | | | |
| HULL, BOBBY | 70 | 43 | 44 | 87 | 50 | ERICKSON, AUTRY | 31 | 0 | 1 | 1 | 34 | | | |
| WHARRAM, KEN | 70 | 39 | 32 | 71 | 18 | DEJORDY, DENIS | 6 | 0 | 0 | 0 | 0 | | | |
| HAY, BILL | 70 | 23 | 33 | 56 | 30 | | | | | | | | | |
| PILOTE, PIERRE | 70 | 7 | 46 | 53 | 84 | | | | | | | | | |
| MC DONALD, AB | 70 | 14 | 32 | 46 | 19 | | | | | | | | | |
| NESTERENKO, ERIC | 70 | 7 | 19 | 26 | 93 | | | | | | | | | |
| MACNEIL, AL | 70 | 5 | 19 | 24 | 91 | | | | | | | | | |
| MAKI, CHICO | 68 | 8 | 14 | 22 | 70 | GOALIES | GP | W | L | T | MINS | GA | SO | AVG |
| VASKO, ELMER | 70 | 2 | 18 | 20 | 65 | HALL, GLENN | 65 | 34 | 19 | 11 | 3860 | 148 | 7 | 2.3 |
| MURPHY, RON | 70 | 11 | 8 | 19 | 32 | DEJORDY, DENIS | 6 | 2 | 3 | 1 | 340 | 19 | 0 | 3.35 |
| McKENZIE, JOHN | 45 | 9 | 9 | 18 | 50 | | | | | | | | | |
| BALFOUR, MURRAY | 41 | 2 | 10 | 12 | 36 | | | | | | | | | |
| FLEMING, REG | 61 | 3 | 6 | 9 | 140 | | | | | | | | | |
| YOUNG, HOWIE | 39 | 0 | 7 | 7 | 99 | | | | | | | | | |
| ESPOSITO, PHIL | 27 | 3 | 2 | 5 | 2 | | | | | | | | | |
| HILLMAN, WAYNE | 59 | 1 | 4 | 5 | 51 | | | | | | | | | |
| HALL, MURRAY | 23 | 2 | 0 | 2 | 4 | | | | | | | | | |



HISTORY



HISTORY OF THE BLACKHAWKS

1966-67 CHICAGO BLACKHAWKS 41-17-12, 94 POINTS, 1ST NHL

| GM | DATE | OPPONENT | RESULT | RECORD | GM | DATE | OPPONENT | RESULT | RECORD |
|----|-------|--------------|--------|---------|----|-------|--------------|--------|----------|
| 1 | 10/19 | @ NY Rangers | W 6-3 | 1-0-0 | 40 | 01/22 | MONTREAL | W 4-1 | 23-11-6 |
| 2 | 10/22 | @ Detroit | W 7-4 | 2-0-0 | 41 | 01/26 | @ Detroit | W 4-3 | 24-11-6 |
| 3 | 10/23 | DETROIT | W 4-1 | 3-0-0 | 42 | 01/28 | @ Toronto | W 5-2 | 25-11-6 |
| 4 | 10/26 | @ Montreal | W 5-3 | 4-0-0 | 43 | 01/29 | TORONTO | W 5-1 | 26-11-6 |
| 5 | 11/01 | BOSTON | L 2-3 | 4-1-0 | 44 | 02/01 | BOSTON | W 6-1 | 27-11-6 |
| 6 | 11/06 | @ Boston | W 4-2 | 5-1-0 | 45 | 02/04 | @ Montreal | T 3-3 | 27-11-7 |
| 7 | 11/08 | NY RANGERS | W 3-1 | 6-1-0 | 46 | 02/05 | @ Boston | W 5-0 | 28-11-7 |
| 8 | 11/10 | @ Detroit | L 0-3 | 6-2-0 | 47 | 02/08 | MONTREAL | W 5-0 | 29-11-7 |
| 9 | 11/13 | TORONTO | W 6-1 | 7-2-0 | 48 | 02/11 | @ Toronto | T 4-4 | 29-11-8 |
| 10 | 11/16 | @ NY Rangers | T 2-2 | 7-2-1 | 49 | 02/12 | DETROIT | W 3-2 | 30-11-8 |
| 11 | 11/19 | DETROIT | W 7-2 | 8-2-1 | 50 | 02/16 | @ Detroit | W 5-1 | 31-11-8 |
| 12 | 11/20 | TORONTO | T 2-2 | 8-2-2 | 51 | 02/18 | @ NY Rangers | L 1-4 | 31-12-8 |
| 13 | 11/23 | @ Toronto | L 3-6 | 8-3-2 | 52 | 02/19 | NY RANGERS | L 2-3 | 31-13-8 |
| 14 | 11/24 | MONTREAL | W 5-0 | 9-3-2 | 53 | 02/25 | BOSTON | W 6-3 | 32-13-8 |
| 15 | 11/26 | @ NY Rangers | L 1-4 | 9-4-2 | 54 | 02/26 | MONTREAL | T 2-2 | 32-13-9 |
| 16 | 11/27 | @ Boston | W 5-4 | 10-4-2 | 55 | 03/01 | NY RANGERS | W 6-1 | 33-13-9 |
| 17 | 11/30 | NY RANGERS | L 0-5 | 10-5-2 | 56 | 03/02 | @ Boston | W 5-2 | 34-13-9 |
| 18 | 12/03 | @ Montreal | L 1-3 | 10-6-2 | 57 | 03/04 | @ Toronto | L 0-3 | 34-14-9 |
| 19 | 12/04 | DETROIT | W 4-1 | 11-6-2 | 58 | 03/05 | TORONTO | W 5-2 | 35-14-9 |
| 20 | 12/08 | @ Boston | W 10-2 | 12-6-2 | 59 | 03/08 | BOSTON | W 3-1 | 36-14-9 |
| 21 | 12/10 | @ Toronto | L 3-5 | 12-7-2 | 60 | 03/11 | @ Montreal | T 3-3 | 36-14-10 |
| 22 | 12/11 | BOSTON | T 2-2 | 12-7-3 | 61 | 03/12 | TORONTO | W 5-0 | 37-14-10 |
| 23 | 12/14 | MONTREAL | W 2-1 | 13-7-3 | 62 | 03/15 | @ NY Rangers | W 3-1 | 38-14-10 |
| 24 | 12/17 | @ Montreal | T 4-4 | 13-7-4 | 63 | 03/18 | @ Toronto | L 5-9 | 38-15-10 |
| 25 | 12/18 | TORONTO | W 3-1 | 14-7-4 | 64 | 03/19 | MONTREAL | T 4-4 | 38-15-11 |
| 26 | 12/21 | DETROIT | W 6-4 | 15-7-4 | 65 | 03/22 | NY RANGERS | T 3-3 | 38-15-12 |
| 27 | 12/25 | NY RANGERS | L 0-1 | 15-8-4 | 66 | 03/26 | @ Detroit | L 2-4 | 38-16-12 |
| 28 | 12/27 | @ NY Rangers | W 3-2 | 16-8-4 | 67 | 03/28 | DETROIT | W 7-2 | 39-16-12 |
| 29 | 12/31 | @ Toronto | W 5-1 | 17-8-4 | 68 | 03/30 | @ Boston | W 3-1 | 40-16-12 |
| 30 | 01/01 | BOSTON | W 3-2 | 18-8-4 | 69 | 04/01 | @ Montreal | L 4-5 | 40-17-12 |
| 31 | 01/04 | MONTREAL | T 2-2 | 18-8-5 | 70 | 04/02 | @ NY Rangers | W 8-0 | 41-17-12 |
| 32 | 01/05 | @ Detroit | L 4-6 | 18-9-5 | | | | | |
| 33 | 01/08 | BOSTON | L 1-3 | 18-10-5 | | | | | |
| 34 | 01/11 | DETROIT | W 6-1 | 19-10-5 | | | | | |
| 35 | 01/12 | @ Detroit | L 1-4 | 19-11-5 | | | | | |
| 36 | 01/14 | NY RANGERS | W 5-3 | 20-11-5 | | | | | |
| 37 | 01/15 | TORONTO | W 4-0 | 21-11-5 | | | | | |
| 38 | 01/19 | @ Boston | W 4-2 | 22-11-5 | | | | | |
| 39 | 01/21 | @ Montreal | T 3-3 | 22-11-6 | | | | | |

| PLAYER | GP | G | A | PTS | PIM |
|------------------|----|----|----|-----|-----|
| MIKITA, STAN | 70 | 35 | 62 | 97 | 12 |
| HULL, BOBBY | 66 | 52 | 28 | 80 | 52 |
| WHARRAM, KEN | 70 | 31 | 34 | 65 | 21 |
| ESPOSITO, PHIL | 69 | 21 | 40 | 61 | 40 |
| MOHNS, DOUG | 61 | 25 | 35 | 60 | 58 |
| PILOTE, PIERRE | 70 | 6 | 46 | 52 | 90 |
| HULL, DENNIS | 70 | 25 | 17 | 42 | 33 |
| MAKI, CHICO | 56 | 9 | 29 | 38 | 14 |
| NESTERENKO, ERIC | 68 | 14 | 23 | 37 | 38 |
| HODGE, KEN | 69 | 10 | 25 | 35 | 59 |
| STAPLETON, PAT | 70 | 3 | 31 | 34 | 54 |
| JARRETT, DOUG | 70 | 5 | 21 | 26 | 76 |
| HAY, BILL | 36 | 7 | 13 | 20 | 12 |
| VAN IMPE, ED | 61 | 8 | 11 | 19 | 111 |
| ANGOTTI, LOU | 63 | 6 | 12 | 18 | 21 |
| BOYER, WALLY | 42 | 5 | 6 | 11 | 15 |
| RAVLICH, MATT | 62 | 0 | 3 | 3 | 39 |
| SMITH, WAYNE | 2 | 1 | 1 | 2 | 2 |

| PLAYER | GP | G | A | PTS | PIM |
|-----------------|----|---|---|-----|-----|
| STANFIELD, FRED | 10 | 1 | 0 | 1 | 0 |
| MISZUK, JOHN | 3 | 0 | 0 | 0 | 0 |
| DEJORDY, DENIS | 44 | 0 | 0 | 0 | 0 |
| HALL, GLENN | 32 | 0 | 0 | 0 | 10 |

| GOALIES | GP | W | L | T | MINS | GA | SO | AVG |
|----------------|----|----|----|---|------|-----|----|------|
| DEJORDY, DENIS | 44 | 22 | 12 | 7 | 2536 | 104 | 4 | 2.71 |
| HALL, GLENN | 32 | 19 | 5 | 5 | 1664 | 66 | 2 | 2.38 |



HISTORY OF THE BLACKHAWKS

1967-68 CHICAGO BLACKHAWKS 32-26-16, 80 POINTS, 4TH EAST DIVISION

| GM | DATE | OPPONENT | RESULT | RECORD | GM | DATE | OPPONENT | RESULT | RECORD | | |
|----|-------|----------------|--------|--------|---------|------|----------|----------------|--------|-----|----------|
| 1 | 10/11 | NY RANGERS | L | 3-6 | 0-1-0 | 39 | 01/07 | BOSTON | W | 4-2 | 20-10-9 |
| 2 | 10/14 | @ Toronto | L | 1-5 | 0-2-0 | 40 | 01/10 | NY RANGERS | T | 3-3 | 20-10-10 |
| 3 | 10/15 | TORONTO | L | 3-5 | 0-3-0 | 41 | 01/13 | @ Detroit | T | 4-4 | 20-10-11 |
| 4 | 10/18 | BOSTON | L | 1-7 | 0-4-0 | 42 | 01/14 | ST. LOUIS | T | 2-2 | 20-10-12 |
| 5 | 10/21 | @ Pittsburgh | L | 2-4 | 0-5-0 | 43 | 01/17 | NY RANGERS | L | 2-4 | 20-11-12 |
| 6 | 10/22 | LOS ANGELES | L | 3-5 | 0-6-0 | 44 | 01/20 | @ Montreal | L | 1-3 | 20-12-12 |
| 7 | 10/25 | @ NY Rangers | T | 2-2 | 0-6-1 | 45 | 01/21 | @ Boston | L | 0-6 | 20-13-12 |
| 8 | 10/28 | @ Minnesota | W | 4-2 | 1-6-1 | 46 | 01/24 | DETROIT | L | 2-4 | 20-14-12 |
| 9 | 10/29 | @ Detroit | L | 1-5 | 1-7-1 | 47 | 01/27 | @ Toronto | W | 4-1 | 21-14-12 |
| 10 | 11/02 | @ Los Angeles | W | 3-1 | 2-7-1 | 48 | 01/28 | TORONTO | L | 1-3 | 21-15-12 |
| 11 | 11/05 | @ Oakland | T | 2-2 | 2-7-2 | 49 | 01/31 | @ NY Rangers | W | 3-2 | 22-15-12 |
| 12 | 11/08 | MONTREAL | W | 3-2 | 3-7-2 | 50 | 02/01 | @ Boston | T | 4-4 | 22-15-13 |
| 13 | 11/11 | @ Montreal | T | 3-3 | 3-7-3 | 51 | 02/03 | @ Philadelphia | L | 3-5 | 22-16-13 |
| 14 | 11/12 | ST. LOUIS | W | 5-2 | 4-7-3 | 52 | 02/04 | LOS ANGELES | W | 5-3 | 23-16-13 |
| 15 | 11/15 | @ St. Louis | W | 4-1 | 5-7-3 | 53 | 02/07 | TORONTO | W | 3-2 | 24-16-13 |
| 16 | 11/18 | @ Toronto | T | 2-2 | 5-7-4 | 54 | 02/10 | @ Montreal | L | 4-6 | 24-17-13 |
| 17 | 11/19 | DETROIT | T | 2-2 | 5-7-5 | 55 | 02/11 | MONTREAL | L | 0-6 | 24-18-13 |
| 18 | 11/22 | @ NY Rangers | W | 7-1 | 6-7-5 | 56 | 02/14 | BOSTON | W | 3-1 | 25-18-13 |
| 19 | 11/23 | MONTREAL | L | 0-7 | 6-8-5 | 57 | 02/17 | @ Detroit | W | 7-4 | 26-18-13 |
| 20 | 11/25 | @ Minnesota | W | 4-1 | 7-8-5 | 58 | 02/18 | DETROIT | W | 7-1 | 27-18-13 |
| 21 | 11/26 | MINNESOTA | W | 2-1 | 8-8-5 | 59 | 02/21 | @ Oakland | W | 1-0 | 28-18-13 |
| 22 | 11/29 | PHILADELPHIA | W | 3-1 | 9-8-5 | 60 | 02/24 | @ Los Angeles | T | 3-3 | 28-18-14 |
| 23 | 12/02 | @ Boston | T | 4-4 | 9-8-6 | 61 | 02/28 | @ Toronto | W | 1-0 | 29-18-14 |
| 24 | 12/03 | MINNESOTA | L | 3-4 | 9-9-6 | 62 | 03/02 | @ St. Louis | T | 3-3 | 29-18-15 |
| 25 | 12/06 | PITTSBURGH | W | 7-2 | 10-9-6 | 63 | 03/03 | @ NY Rangers | L | 0-4 | 29-19-15 |
| 26 | 12/09 | @ Montreal | T | 2-2 | 10-9-7 | 64 | 03/06 | BOSTON | L | 3-5 | 29-20-15 |
| 27 | 12/10 | @ Philadelphia | W | 3-0 | 11-9-7 | 65 | 03/09 | @ Montreal | L | 0-5 | 29-21-15 |
| 28 | 12/13 | NY RANGERS | W | 5-2 | 12-9-7 | 66 | 03/10 | TORONTO | W | 4-0 | 30-21-15 |
| 29 | 12/14 | @ Detroit | W | 3-1 | 13-9-7 | 67 | 03/13 | PITTSBURGH | W | 4-3 | 31-21-15 |
| 30 | 12/16 | @ Pittsburgh | T | 1-1 | 13-9-8 | 68 | 03/17 | OAKLAND | W | 4-1 | 32-21-15 |
| 31 | 12/17 | TORONTO | W | 2-0 | 14-9-8 | 69 | 03/20 | NY RANGERS | L | 3-5 | 32-22-15 |
| 32 | 12/20 | BOSTON | W | 6-3 | 15-9-8 | 70 | 03/21 | @ Boston | L | 0-8 | 32-23-15 |
| 33 | 12/23 | PHILADELPHIA | W | 3-2 | 16-9-8 | 71 | 03/24 | MONTREAL | L | 2-7 | 32-24-15 |
| 34 | 12/25 | MONTREAL | W | 3-1 | 17-9-8 | 72 | 03/28 | @ Detroit | L | 1-3 | 32-25-15 |
| 35 | 12/27 | @ Boston | L | 2-7 | 17-10-8 | 73 | 03/30 | @ Toronto | L | 0-3 | 32-26-15 |
| 36 | 12/30 | @ NY Rangers | T | 3-3 | 17-10-9 | 74 | 03/31 | DETROIT | T | 5-5 | 32-26-16 |
| 37 | 12/31 | OAKLAND | W | 3-0 | 18-10-9 | | | | | | |
| 38 | 01/06 | DETROIT | W | 6-2 | 19-10-9 | | | | | | |

| PLAYER | GP | G | A | PTS | PIM | PLAYER | GP | G | A | PTS | PIM |
|------------------|----|----|----|-----|-----|----------------|----|---|---|-----|-----|
| MIKITA, STAN | 72 | 40 | 47 | 87 | 14 | DEJORDY, DENIS | 50 | 0 | 0 | 0 | 0 |
| HULL, BOBBY | 71 | 44 | 31 | 75 | 39 | DRYDEN, DAVE | 27 | 0 | 0 | 0 | 0 |
| WHARRAM, KEN | 74 | 27 | 42 | 69 | 18 | NORRIS, JACK | 7 | 0 | 0 | 0 | 0 |
| MOHNS, DOUG | 65 | 24 | 29 | 53 | 53 | | | | | | |
| STAPLETON, PAT | 67 | 4 | 34 | 38 | 34 | | | | | | |
| PILOTE, PIERRE | 74 | 1 | 36 | 37 | 69 | | | | | | |
| NESTERENKO, ERIC | 71 | 11 | 25 | 36 | 37 | | | | | | |
| MARTIN, PIT | 63 | 16 | 19 | 35 | 36 | | | | | | |
| HULL, DENNIS | 74 | 18 | 15 | 33 | 34 | | | | | | |
| MAKI, CHICO | 60 | 8 | 16 | 24 | 4 | | | | | | |
| JARRETT, DOUG | 74 | 4 | 19 | 23 | 48 | | | | | | |
| MAROTTE, GILLES | 73 | 0 | 21 | 21 | 122 | | | | | | |
| MAKI, WAYNE | 49 | 5 | 5 | 10 | 32 | | | | | | |
| TERBENICHE, PAUL | 68 | 3 | 7 | 10 | 8 | | | | | | |
| SCHMAUTZ, BOB | 13 | 3 | 2 | 5 | 6 | | | | | | |
| ORBAN, BILL | 39 | 3 | 2 | 5 | 17 | | | | | | |
| REID, TOM | 56 | 0 | 4 | 4 | 25 | | | | | | |
| GOYER, GERRY | 40 | 1 | 2 | 3 | 4 | | | | | | |
| SHELTON, DOUG | 5 | 0 | 1 | 1 | 2 | | | | | | |
| POWIS, GEOFFREY | 2 | 0 | 0 | 0 | 0 | | | | | | |

| GOALIES | GP | W | L | T | MINS | GA | SO | AVG |
|----------------|----|----|----|----|------|-----|----|------|
| DEJORDY, DENIS | 50 | 23 | 15 | 11 | 2981 | 128 | 4 | 3.14 |
| DRYDEN, DAVE | 27 | 7 | 8 | 5 | 1268 | 69 | 1 | 3.26 |
| NORRIS, JACK | 7 | 2 | 3 | 0 | 334 | 22 | 1 | 3.95 |



HISTORY



HISTORY OF THE BLACKHAWKS

1970-71 CHICAGO BLACKHAWKS 49-20-9, 107 POINTS, 1ST WEST DIVISION

| GM | DATE | OPPONENT | RESULT | RECORD | GM | DATE | OPPONENT | RESULT | RECORD | | |
|----|-------|----------------|--------|--------|--------|------|----------|----------------|--------|-----|---------|
| 1 | 10/11 | OAKLAND* | W | 5-1 | 1-0-0 | 40 | 01/10 | MINNESOTA | L | 2-3 | 27-8-5 |
| 2 | 10/14 | VANCOUVER | W | 8-2 | 2-0-0 | 41 | 01/13 | BUFFALO | W | 4-2 | 28-8-5 |
| 3 | 10/15 | @ Detroit | W | 2-1 | 3-0-0 | 42 | 01/16 | @ St. Louis | L | 2-3 | 28-9-5 |
| 4 | 10/17 | @ Montreal | L | 2-6 | 3-1-0 | 43 | 01/17 | NY RANGERS | W | 4-3 | 29-9-5 |
| 5 | 10/18 | ST. LOUIS | T | 2-2 | 3-1-1 | 44 | 01/21 | DETROIT | W | 2-0 | 30-9-5 |
| 6 | 10/22 | @ Boston | T | 3-3 | 3-1-2 | 45 | 01/23 | @ Boston | L | 2-6 | 30-10-5 |
| 7 | 10/24 | @ Toronto | W | 1-0 | 4-1-2 | 46 | 01/24 | CALIFORNIA | W | 5-3 | 31-10-5 |
| 8 | 10/25 | @ Buffalo | W | 4-0 | 5-1-2 | 47 | 01/26 | @ Vancouver | T | 3-3 | 31-10-6 |
| 9 | 10/28 | @ Minnesota | L | 1-2 | 5-2-2 | 48 | 01/28 | PITTSBURGH | W | 4-1 | 32-10-6 |
| 10 | 10/31 | @ Pittsburgh | W | 5-2 | 6-2-2 | 49 | 01/30 | @ Pittsburgh | L | 1-3 | 32-11-6 |
| 11 | 11/01 | @ NY Rangers | L | 2-5 | 6-3-2 | 50 | 01/31 | MONTREAL | W | 4-1 | 33-11-6 |
| 12 | 11/04 | DETROIT | W | 4-2 | 7-3-2 | 51 | 02/03 | @ NY Rangers | W | 4-2 | 34-11-6 |
| 13 | 11/07 | @ Philadelphia | T | 1-1 | 7-3-3 | 52 | 02/04 | @ Philadelphia | L | 2-6 | 34-12-6 |
| 14 | 11/08 | MINNESOTA | T | 3-3 | 7-3-4 | 53 | 02/06 | @ Minnesota | W | 6-2 | 35-12-6 |
| 15 | 11/11 | PHILADELPHIA | W | 7-1 | 8-3-4 | 54 | 02/07 | PITTSBURGH | W | 1-0 | 36-12-6 |
| 16 | 11/14 | NY RANGERS | W | 2-1 | 9-3-4 | 55 | 02/10 | TORONTO | L | 2-3 | 36-13-6 |
| 17 | 11/15 | VANCOUVER | W | 4-2 | 10-3-4 | 56 | 02/13 | @ Pittsburgh | L | 4-5 | 36-14-6 |
| 18 | 11/21 | @ St. Louis | T | 3-3 | 10-3-5 | 57 | 02/14 | VANCOUVER | W | 3-1 | 37-14-6 |
| 19 | 11/22 | CALIFORNIA* | W | 9-0 | 11-3-5 | 58 | 02/17 | BUFFALO | W | 5-1 | 38-14-6 |
| 20 | 11/25 | MONTREAL | W | 5-3 | 12-3-5 | 59 | 02/20 | @ Montreal | L | 1-7 | 38-15-6 |
| 21 | 11/26 | @ Boston | L | 2-3 | 12-4-5 | 60 | 02/21 | LOS ANGELES | W | 7-5 | 39-15-6 |
| 22 | 11/28 | PHILADELPHIA | W | 3-1 | 13-4-5 | 61 | 02/26 | @ California | W | 3-1 | 40-15-6 |
| 23 | 11/29 | LOS ANGELES | W | 5-3 | 14-4-5 | 62 | 02/27 | @ Los Angeles | W | 4-1 | 41-15-6 |
| 24 | 12/02 | BOSTON | W | 4-3 | 15-4-5 | 63 | 03/03 | @ St. Louis | W | 5-1 | 42-15-6 |
| 25 | 12/05 | @ Minnesota | W | 4-1 | 16-4-5 | 64 | 03/05 | @ Buffalo | T | 2-2 | 42-15-7 |
| 26 | 12/06 | TORONTO | W | 6-2 | 17-4-5 | 65 | 03/06 | @ Toronto | T | 2-2 | 42-15-8 |
| 27 | 12/09 | BUFFALO | W | 6-1 | 18-4-5 | 66 | 03/10 | NY RANGERS | L | 2-4 | 42-16-8 |
| 28 | 12/12 | @ Toronto | L | 1-2 | 18-5-5 | 67 | 03/13 | @ Montreal | W | 4-1 | 43-16-8 |
| 29 | 12/13 | MINNESOTA | W | 5-2 | 19-5-5 | 68 | 03/14 | ST. LOUIS | T | 4-4 | 43-16-9 |
| 30 | 12/16 | ST. LOUIS | W | 8-3 | 20-5-5 | 69 | 03/16 | @ Vancouver | W | 7-4 | 44-16-9 |
| 31 | 12/20 | PITTSBURGH | W | 2-1 | 21-5-5 | 70 | 03/19 | @ Los Angeles | L | 2-3 | 44-17-9 |
| 32 | 12/22 | @ California | L | 2-5 | 21-6-5 | 71 | 03/19 | @ California | W | 5-2 | 45-17-9 |
| 33 | 12/23 | @ Los Angeles | W | 6-4 | 22-6-5 | 72 | 03/21 | DETROIT | W | 2-0 | 46-17-9 |
| 34 | 12/26 | @ Vancouver | W | 4-2 | 23-6-5 | 73 | 03/24 | BOSTON | W | 2-1 | 47-17-9 |
| 35 | 12/31 | @ Detroit | W | 8-3 | 24-6-5 | 74 | 03/27 | PHILADELPHIA | W | 3-1 | 48-17-9 |
| 36 | 01/02 | @ Philadelphia | W | 3-1 | 25-6-5 | 75 | 03/28 | MONTREAL | L | 1-2 | 48-18-9 |
| 37 | 01/03 | @ Buffalo | W | 5-3 | 26-6-5 | 76 | 03/31 | @ NY Rangers | L | 2-4 | 48-19-9 |
| 38 | 01/06 | LOS ANGELES | L | 2-4 | 26-7-5 | 77 | 04/03 | @ Detroit | W | 4-1 | 49-19-9 |
| 39 | 01/09 | BOSTON | W | 4-3 | 27-7-5 | 78 | 04/04 | TORONTO | L | 2-3 | 49-20-9 |

| PLAYER | GP | G | A | PTS | PIM | PLAYER | GP | G | A | PTS | PIM |
|-------------------|----|----|----|-----|-----|--------------------|----|---|---|-----|-----|
| HULL, BOBBY | 78 | 44 | 52 | 96 | 32 | ESPOSITO, TONY | 57 | 0 | 1 | 1 | 4 |
| MIKITA, STAN | 74 | 24 | 48 | 72 | 85 | MC KAY, RAY | 2 | 0 | 0 | 0 | 0 |
| HULL, DENNIS | 78 | 40 | 26 | 66 | 16 | DES JARDINS, GERRY | 22 | 0 | 0 | 0 | 6 |
| MARTIN, PIT | 62 | 22 | 33 | 55 | 40 | MELOCHE, GILLES | 2 | 0 | 0 | 0 | 0 |
| CAMPBELL, BRYAN | 78 | 17 | 37 | 54 | 26 | BROWN, KEN | 1 | 0 | 0 | 0 | 0 |
| STAPLETON, PAT | 76 | 7 | 44 | 51 | 30 | | | | | | |
| KOROLL, CLIFF | 72 | 16 | 34 | 50 | 85 | | | | | | |
| MAKI, CHICO | 72 | 22 | 26 | 48 | 18 | | | | | | |
| PAPPIN, JIM | 58 | 22 | 23 | 45 | 40 | | | | | | |
| PINDER, GERRY | 74 | 13 | 18 | 31 | 35 | | | | | | |
| MALONEY, DAN | 74 | 12 | 14 | 26 | 174 | | | | | | |
| ANGOTTI, LOU | 65 | 9 | 16 | 25 | 19 | | | | | | |
| WHITE, BILL | 67 | 4 | 21 | 25 | 64 | | | | | | |
| NESTERENKO, ERIC | 76 | 8 | 15 | 23 | 28 | | | | | | |
| MAGNUSON, KEITH | 76 | 3 | 20 | 23 | 291 | | | | | | |
| KORAB, JERRY | 46 | 4 | 14 | 18 | 152 | | | | | | |
| JARRETT, DOUG | 51 | 1 | 12 | 13 | 46 | | | | | | |
| SHMYR, PAUL | 57 | 1 | 12 | 13 | 41 | | | | | | |
| O'SHEA, DANNY | 18 | 4 | 7 | 11 | 10 | | | | | | |
| MOHNS, DOUG | 39 | 4 | 6 | 10 | 16 | | | | | | |
| ROMANCHYCH, LARRY | 10 | 0 | 2 | 2 | 2 | | | | | | |
| FOLEY, RICK | 2 | 0 | 1 | 1 | 8 | | | | | | |

| GOALIES | GP | W | L | T | MINS | GA | SO | AVG |
|-------------------|----|----|----|---|------|-----|----|------|
| ESPOSITO, TONY | 57 | 35 | 14 | 7 | 3325 | 126 | 6 | 2.27 |
| DESJARDINS, GERRY | 22 | 12 | 6 | 2 | 1217 | 49 | 0 | 2.42 |
| MELOCHE, GILLES | 2 | 2 | 0 | 0 | 120 | 6 | 0 | 3 |
| BROWN, KEN | 1 | 0 | 0 | 0 | 18 | 1 | 0 | 3.33 |



HISTORY OF THE BLACKHAWKS

1971-72 CHICAGO BLACKHAWKS 46-17-15, 107 POINTS, 1ST WEST DIVISION

| GM | DATE | OPPONENT | RESULT | RECORD | GM | DATE | OPPONENT | RESULT | RECORD |
|----|-------|----------------|--------|--------|----|-------|----------------|--------|----------|
| 1 | 10/09 | @ St. Louis | W 4-2 | 1-0-0 | 40 | 01/09 | MONTREAL | W 5-2 | 28-8-4 |
| 2 | 10/10 | DETROIT | W 2-1 | 2-1-0 | 41 | 01/12 | NY RANGERS | T 5-5 | 28-8-5 |
| 3 | 10/13 | ST. LOUIS | W 1-0 | 3-0-0 | 42 | 01/15 | @ Boston | L 2-4 | 28-9-5 |
| 4 | 10/16 | @ Minnesota | W 3-2 | 4-0-0 | 43 | 01/16 | MINNESOTA | W 3-2 | 29-9-5 |
| 5 | 10/17 | LOS ANGELES | W 4-0 | 5-0-0 | 44 | 01/19 | CALIFORNIA | W 2-0 | 30-9-5 |
| 6 | 10/20 | @ NY Rangers | L 1-3 | 5-1-0 | 45 | 01/20 | @ Philadelphia | L 2-3 | 30-10-5 |
| 7 | 10/21 | @ Buffalo | W 5-2 | 6-1-0 | 46 | 01/23 | TORONTO | W 4-0 | 31-10-5 |
| 8 | 10/23 | @ Pittsburgh | W 5-2 | 7-1-0 | 47 | 01/27 | VANCOUVER | W 4-0 | 32-10-5 |
| 9 | 10/24 | @ Philadelphia | L 1-2 | 7-2-0 | 48 | 01/29 | @ Pittsburgh | W 4-2 | 33-10-5 |
| 10 | 10/26 | @ Detroit | W 5-2 | 8-2-0 | 49 | 01/30 | DETROIT | W 4-2 | 34-10-5 |
| 11 | 10/30 | @ Los Angeles | W 5-1 | 9-2-0 | 50 | 02/01 | @ Los Angeles | L 4-7 | 34-11-5 |
| 12 | 10/31 | @ Vancouver | L 2-6 | 9-3-0 | 51 | 02/04 | @ Vancouver | W 6-2 | 35-11-5 |
| 13 | 11/03 | PHILADELPHIA | W 3-0 | 10-3-0 | 52 | 02/06 | MINNESOTA | W 5-0 | 36-11-5 |
| 14 | 11/06 | @ Montreal | L 1-2 | 10-4-0 | 53 | 02/09 | @ NY Rangers | L 1-4 | 36-12-5 |
| 15 | 11/07 | PITTSBURGH | W 4-1 | 11-4-0 | 54 | 02/10 | @ Montreal | L 1-7 | 36-13-5 |
| 16 | 11/10 | BOSTON | W 3-1 | 12-4-0 | 55 | 02/12 | @ Detroit | T 3-3 | 36-13-6 |
| 17 | 11/14 | CALIFORNIA | W 4-1 | 13-4-0 | 56 | 02/13 | TORONTO | W 3-1 | 37-13-6 |
| 18 | 11/17 | VANCOUVER | W 3-0 | 14-4-0 | 57 | 02/15 | @ St. Louis | W 3-2 | 38-13-6 |
| 19 | 11/20 | @ Boston | L 1-2 | 14-5-0 | 58 | 02/16 | PHILADELPHIA | T 3-3 | 38-13-7 |
| 20 | 11/21 | PITTSBURGH | W 7-3 | 15-5-0 | 59 | 02/20 | BOSTON | L 1-3 | 38-14-7 |
| 21 | 11/24 | MONTREAL | T 3-3 | 15-5-1 | 60 | 02/23 | BUFFALO | L 1-2 | 38-15-7 |
| 22 | 11/27 | @ Toronto | T 3-3 | 15-5-2 | 61 | 02/24 | @ Buffalo | L 3-5 | 38-16-7 |
| 23 | 11/28 | TORONTO | W 4-1 | 16-5-2 | 62 | 02/26 | CALIFORNIA | W 3-0 | 39-16-7 |
| 24 | 11/30 | @ Vancouver | L 2-4 | 16-6-2 | 63 | 02/27 | VANCOUVER | T 3-3 | 39-16-8 |
| 25 | 12/03 | @ California | L 1-2 | 16-7-2 | 64 | 03/01 | @ Los Angeles | W 6-4 | 40-16-8 |
| 26 | 12/05 | LOS ANGELES | W 7-0 | 17-7-2 | 65 | 03/03 | @ California | T 4-4 | 40-16-9 |
| 27 | 12/08 | NY RANGERS | T 2-2 | 17-7-3 | 66 | 03/05 | @ Minnesota | L 1-2 | 40-17-9 |
| 28 | 12/09 | @ Buffalo | W 3-1 | 18-7-3 | 67 | 03/08 | @ NY Rangers | T 3-3 | 40-17-10 |
| 29 | 12/11 | @ Toronto | W 3-1 | 19-7-3 | 68 | 03/11 | @ Montreal | T 1-1 | 40-17-11 |
| 30 | 12/12 | MINNESOTA | W 5-3 | 20-7-3 | 69 | 03/12 | @ Detroit | W 3-2 | 41-17-11 |
| 31 | 12/15 | BUFFALO | W 2-1 | 21-7-3 | 70 | 03/15 | NY RANGERS | W 3-1 | 42-17-11 |
| 32 | 12/18 | @ Minnesota | W 4-1 | 22-7-3 | 71 | 03/18 | @ Toronto | T 2-2 | 42-17-12 |
| 33 | 12/19 | ST. LOUIS | W 2-0 | 23-7-3 | 72 | 03/19 | BUFFALO | T 3-3 | 42-17-13 |
| 34 | 12/22 | @ California | W 4-1 | 24-7-3 | 73 | 03/23 | @ Philadelphia | W 4-2 | 43-17-13 |
| 35 | 12/26 | LOS ANGELES | W 6-3 | 25-7-3 | 74 | 03/25 | @ Boston | T 5-5 | 43-17-14 |
| 36 | 12/29 | BOSTON | L 1-5 | 25-8-3 | 75 | 03/26 | ST. LOUIS | W 4-0 | 44-17-14 |
| 37 | 01/02 | PHILADELPHIA | W 6-2 | 26-8-3 | 76 | 03/29 | MONTREAL | T 5-5 | 44-17-15 |
| 38 | 01/05 | PITTSBURGH | T 3-3 | 26-8-4 | 77 | 04/01 | @ St. Louis | W 2-0 | 45-17-15 |
| 39 | 01/08 | @ Pittsburgh | W 4-0 | 27-8-4 | 78 | 04/02 | DETROIT | W 6-1 | 46-17-15 |

| PLAYER | GP | G | A | PTS | PIM |
|------------------|----|----|----|-----|-----|
| HULL, BOBBY | 78 | 50 | 43 | 93 | 24 |
| MARTIN, PIT | 78 | 24 | 51 | 75 | 56 |
| HULL, DENNIS | 78 | 30 | 39 | 69 | 10 |
| MIKITA, STAN | 74 | 26 | 39 | 65 | 46 |
| PAPPIN, JIM | 64 | 27 | 21 | 48 | 38 |
| MAKI, CHICO | 62 | 13 | 34 | 47 | 22 |
| KOROLL, CLIFF | 76 | 22 | 23 | 45 | 51 |
| STAPLETON, PAT | 78 | 3 | 38 | 41 | 47 |
| WHITE, BILL | 76 | 7 | 22 | 29 | 58 |
| JARRETT, DOUG | 78 | 6 | 23 | 29 | 68 |
| MAGNUSON, KEITH | 74 | 2 | 19 | 21 | 201 |
| CAMPBELL, BRYAN | 75 | 5 | 13 | 18 | 22 |
| ANGOTTI, LOU | 65 | 5 | 10 | 15 | 23 |
| O'SHEA, DANNY | 48 | 6 | 9 | 15 | 28 |
| BORDELEAU, CHRIS | 25 | 6 | 8 | 14 | 6 |
| KORAB, JERRY | 73 | 9 | 5 | 14 | 95 |
| NESTERENKO, ERIC | 38 | 4 | 8 | 12 | 27 |

| PLAYER | GP | G | A | PTS | PIM |
|-------------------|----|---|---|-----|-----|
| MAGGS, DARYL | 59 | 7 | 4 | 11 | 4 |
| LACROIX, ANDRE | 51 | 4 | 7 | 11 | 6 |
| BORDELEAU, J.P. | 3 | 0 | 2 | 2 | 2 |
| ESPOSITO, TONY | 48 | 0 | 1 | 1 | 2 |
| SMITH, GARY | 28 | 0 | 0 | 0 | 0 |
| DESJARDINS, GERRY | 6 | 0 | 0 | 0 | 0 |

| GOALIES | GP | W | L | T | MIN | GA | SO | AVG |
|-------------------|----|----|----|---|------|----|----|------|
| ESPOSITO, TONY | 48 | 31 | 10 | 6 | 2780 | 82 | 9 | 1.77 |
| SMITH, GARY | 28 | 14 | 5 | 6 | 1540 | 62 | 5 | 2.42 |
| DESJARDINS, GERRY | 6 | 1 | 2 | 3 | 360 | 21 | 0 | 3.53 |



HISTORY




HISTORY OF THE BLACKHAWKS

1974-75 CHICAGO BLACKHAWKS 37-35-8, 82 POINTS, 3RD SMYTHE DIVISION

| GM | DATE | OPPONENT | RESULT | RECORD | GM | DATE | OPPONENT | RESULT | RECORD |
|----|-------|----------------|--------|---------|----|-------|----------------|--------|---------|
| 1 | 10/09 | @ Detroit | L 1-2 | 0-1-0 | 41 | 01/11 | @ Boston | L 1-5 | 18-19-4 |
| 2 | 10/13 | ATLANTA | L 3-4 | 0-2-0 | 42 | 01/12 | NY RANGERS | W 4-2 | 19-19-4 |
| 3 | 10/16 | BOSTON | W 4-0 | 1-2-0 | 43 | 01/15 | VANCOUVER | W 2-1 | 20-19-4 |
| 4 | 10/17 | @ Washington | L 3-4 | 1-3-0 | 44 | 01/18 | @ Kansas City | L 1-4 | 20-20-4 |
| 5 | 10/19 | @ St. Louis | W 3-1 | 2-3-0 | 45 | 01/19 | CALIFORNIA | W 3-1 | 21-20-4 |
| 6 | 10/20 | MINNESOTA | W 6-0 | 3-3-0 | 46 | 01/23 | NY ISLANDERS | W 3-1 | 22-20-4 |
| 7 | 10/23 | WASHINGTON | W 3-2 | 4-3-0 | 47 | 01/25 | @ St. Louis | W 4-1 | 23-20-4 |
| 8 | 10/26 | @ Toronto | W 9-3 | 5-3-0 | 48 | 01/26 | CALIFORNIA | W 3-2 | 24-20-4 |
| 9 | 10/27 | ST. LOUIS | W 10-3 | 6-3-0 | 49 | 01/29 | @ Pittsburgh | L 1-6 | 24-21-4 |
| 10 | 10/30 | @ Montreal | T 4-4 | 6-3-1 | 50 | 02/01 | NY RANGERS | L 1-4 | 24-22-4 |
| 11 | 11/02 | @ Kansas City | W 4-3 | 7-3-1 | 51 | 02/02 | NY ISLANDERS | T 1-1 | 24-22-5 |
| 12 | 11/03 | PITTSBURGH | T 3-3 | 7-3-2 | 52 | 02/04 | @ Kansas City | T 3-3 | 24-22-6 |
| 13 | 11/06 | @ Buffalo | L 4-6 | 7-4-2 | 53 | 02/05 | @ Minnesota | W 2-1 | 25-22-6 |
| 14 | 11/08 | @ Atlanta | L 0-2 | 7-5-2 | 54 | 02/07 | @ Vancouver | L 1-3 | 25-23-6 |
| 15 | 11/12 | @ Vancouver | L 0-1 | 7-6-2 | 55 | 02/09 | LOS ANGELES | L 1-2 | 25-24-6 |
| 16 | 12/08 | @ California | L 0-2 | 7-7-2 | 56 | 02/12 | BOSTON | W 8-3 | 26-24-6 |
| 17 | 11/16 | @ Los Angeles | W 2-1 | 8-7-2 | 57 | 02/13 | @ Philadelphia | L 1-4 | 26-25-6 |
| 18 | 11/20 | NY ISLANDERS | T 4-4 | 8-7-3 | 58 | 02/15 | @ Montreal | L 3-12 | 26-26-6 |
| 19 | 11/23 | KANSAS CITY | W 6-0 | 9-7-3 | 59 | 02/16 | MONTREAL | L 3-6 | 26-27-6 |
| 20 | 11/27 | BUFFALO | L 1-3 | 9-8-3 | 60 | 02/19 | @ NY Rangers | T 2-2 | 26-27-7 |
| 21 | 11/30 | @ Minnesota | L 3-5 | 9-9-3 | 61 | 02/22 | WASHINGTON | W 10-3 | 27-27-7 |
| 22 | 12/01 | MINNESOTA | W 3-0 | 10-9-3 | 62 | 02/23 | ATLANTA | W 4-0 | 28-27-7 |
| 23 | 12/04 | KANSAS CITY | W 7-3 | 11-9-3 | 63 | 02/25 | @ Washington | W 6-2 | 29-27-7 |
| 24 | 12/05 | @ Philadelphia | L 2-3 | 11-10-3 | 64 | 02/28 | @ Atlanta | W 4-3 | 30-27-7 |
| 25 | 12/07 | NY RANGERS | L 4-7 | 11-11-3 | 65 | 03/02 | @ Boston | L 2-6 | 30-28-7 |
| 26 | 12/08 | TORONTO | L 1-4 | 11-12-3 | 66 | 03/05 | @ California | W 4-2 | 31-28-7 |
| 27 | 12/11 | @ Atlanta | W 5-2 | 12-12-3 | 67 | 03/07 | @ Vancouver | L 1-2 | 31-29-7 |
| 28 | 12/14 | @ Pittsburgh | L 3-6 | 12-13-3 | 68 | 03/08 | @ Los Angeles | W 6-1 | 32-29-7 |
| 29 | 12/15 | VANCOUVER | W 4-2 | 13-13-3 | 69 | 03/12 | ST. LOUIS | L 3-4 | 32-30-7 |
| 30 | 12/18 | DETROIT | W 7-5 | 14-13-3 | 70 | 03/15 | @ Minnesota | W 5-2 | 33-30-7 |
| 31 | 12/21 | @ NY Islanders | T 3-3 | 14-13-4 | 71 | 03/16 | VANCOUVER | L 3-4 | 33-31-7 |
| 32 | 12/22 | TORONTO | W 3-0 | 15-13-4 | 72 | 03/20 | @ Detroit | W 6-2 | 34-31-7 |
| 33 | 12/26 | @ Buffalo | L 1-3 | 15-14-4 | 73 | 03/22 | @ NY Islanders | L 2-4 | 34-32-7 |
| 34 | 12/28 | PHILADELPHIA | W 2-1 | 16-14-4 | 74 | 03/23 | DETROIT | T 4-4 | 34-32-8 |
| 35 | 12/29 | ST. LOUIS | W 5-2 | 17-14-4 | 75 | 03/26 | BUFFALO | W 5-1 | 35-32-8 |
| 36 | 12/31 | LOS ANGELES | L 1-3 | 17-15-4 | 76 | 03/29 | PHILADELPHIA | L 2-5 | 35-33-8 |
| 37 | 01/01 | @ NY Rangers | L 2-6 | 17-16-4 | 77 | 03/30 | @ Philadelphia | L 1-4 | 35-34-8 |
| 38 | 01/04 | @ Toronto | L 3-6 | 17-17-4 | 78 | 04/03 | KANSAS CITY | W 6-4 | 36-34-8 |
| 39 | 01/05 | MONTREAL | L 4-6 | 17-18-4 | 79 | 04/05 | @ St. Louis | L 3-4 | 36-35-8 |
| 40 | 01/08 | PITTSBURGH | W 7-5 | 18-18-4 | 80 | 04/06 | MINNESOTA | W 3-0 | 37-35-8 |

| PLAYER | GP | G | A | PTS | PIM | PLAYER | GP | G | A | PTS | PIM |
|------------------|----|----|----|-----|-----|----------------|----|---|---|-----|-----|
| MIKITA, STAN | 79 | 36 | 50 | 86 | 48 | ESPOSITO, TONY | 71 | 0 | 1 | 1 | 11 |
| BOLDIREV, IVAN | 80 | 24 | 43 | 67 | 54 | VEISOR, MIKE | 9 | 0 | 0 | 0 | 0 |
| PAPPIN, JIM | 71 | 36 | 27 | 63 | 94 | DUMAS, MICHEL | 3 | 0 | 0 | 0 | 0 |
| KOROLL, CLIFF | 80 | 27 | 32 | 59 | 27 | | | | | | |
| REDMOND, DICK | 80 | 14 | 43 | 57 | 90 | | | | | | |
| GAGNON, GERMAINE | 80 | 16 | 35 | 51 | 21 | | | | | | |
| MARKS, JOHN | 80 | 17 | 30 | 47 | 56 | | | | | | |
| MARTIN, PIT | 70 | 19 | 26 | 45 | 34 | | | | | | |
| ROTA, DARCY | 78 | 22 | 22 | 44 | 93 | | | | | | |
| HULL, DENNIS | 69 | 16 | 21 | 37 | 10 | | | | | | |
| RUSSELL, PHIL | 80 | 5 | 24 | 29 | 260 | | | | | | |
| WHITE, BILL | 51 | 4 | 23 | 27 | 20 | | | | | | |
| JARRETT, DOUG | 79 | 5 | 21 | 26 | 66 | | | | | | |
| BORDELEAU, J.P. | 59 | 7 | 8 | 15 | 4 | | | | | | |
| TALLON, DALE | 35 | 5 | 10 | 15 | 28 | | | | | | |
| MAGNUSON, KEITH | 48 | 2 | 12 | 14 | 117 | | | | | | |
| MULVEY, GRANT | 74 | 7 | 4 | 11 | 36 | | | | | | |
| DAIGLE, ALAIN | 52 | 5 | 4 | 9 | 6 | | | | | | |
| WYLIE, DUANE | 6 | 1 | 3 | 4 | 2 | | | | | | |
| WILSON, ROGER | 7 | 0 | 2 | 2 | 6 | | | | | | |
| PALMER, ROB | 13 | 0 | 2 | 2 | 2 | | | | | | |
| HOLT, RANDY | 12 | 0 | 1 | 1 | 13 | | | | | | |

| GOALIES | GP | W | L | T | MINS | GA | SO | AVG |
|----------------|----|----|----|---|------|-----|----|------|
| ESPOSITO, TONY | 71 | 34 | 30 | 7 | 4219 | 193 | 6 | 2.74 |
| DUMAS, MICHEL | 3 | 2 | 0 | 0 | 121 | 7 | 0 | 3.47 |
| VEISOR, MIKE | 9 | 1 | 5 | 1 | 460 | 36 | 0 | 4.78 |



TOP ROW: Alan Dangle, J. E. Borenstein, Cliff Sauer, Keith Magnuson, Jim Pappin, Germaine Gagnon, Ivan Boldirev, Dennis Rota, Tony Esposito, Bill White, Grant Mulvey, Michael Wingo (Vice President), Stan Wonschanski, John Murray, Dale Tallon, Dennis Hull, Robert Hodge, Roman Hamrlik
SECOND ROW: Bruce Boudreau, John Murray, Steve Taylor, Steve Smith, Roman Hamrlik, Roman Hamrlik, Mike Vernon, Al Skerfving, Tommy Ivan, Glen Hanlon, Arthur W. Wingo (Chairman), William M. Wingo (President), Stan Wonschanski, Tony Esposito

HISTORY

HISTORY OF THE BLACKHAWKS

1975-76 CHICAGO BLACKHAWKS 32-30-18, 82 POINTS, 1ST SMYTHE DIVISION

| GM | DATE | OPPONENT | RESULT | RECORD | GM | DATE | OPPONENT | RESULT | RECORD | |
|----|-------|----------------|--------|--------|----------|-------|----------------|--------|--------|----------|
| 1 | 10/08 | @ NY Rangers | T | 2-2 | 41 | 01/11 | NY RANGERS | L | 2-6 | 16-11-14 |
| 2 | 10/11 | @ Toronto | L | 1-2 | 41 | 01/14 | @ California | T | 2-2 | 16-11-15 |
| 3 | 10/12 | VANCOUVER | W | 3-0 | 43 | 01/16 | @ Vancouver | W | 2-1 | 17-11-15 |
| 4 | 10/15 | DETROIT | T | 4-4 | 44 | 01/18 | PHILADELPHIA | W | 2-0 | 18-11-15 |
| 5 | 10/16 | @ Buffalo | L | 1-7 | 45 | 01/21 | @ St. Louis | T | 3-3 | 18-11-16 |
| 6 | 10/18 | @ Minnesota | W | 3-1 | 46 | 01/24 | @ NY Rangers | W | 2-1 | 19-11-16 |
| 7 | 10/19 | MINNESOTA | W | 3-2 | 47 | 01/25 | KANSAS CITY | W | 3-1 | 20-11-16 |
| 8 | 10/22 | LOS ANGELES | L | 3-5 | 48 | 01/28 | ATLANTA | W | 7-3 | 21-11-16 |
| 9 | 10/25 | @ Kansas City | W | 4-0 | 49 | 01/29 | @ Boston | L | 3-5 | 21-12-16 |
| 10 | 10/26 | WASHINGTON | L | 5-7 | 50 | 01/31 | @ Detroit | L | 1-2 | 21-13-16 |
| 11 | 10/29 | MONTREAL | W | 2-1 | 51 | 02/01 | VANCOUVER | L | 2-3 | 21-14-16 |
| 12 | 11/01 | @ Detroit | W | 3-1 | 52 | 02/04 | @ Montreal | L | 3-8 | 21-15-16 |
| 13 | 11/02 | VANCOUVER | W | 6-1 | 53 | 02/06 | @ Atlanta | W | 2-1 | 22-15-16 |
| 14 | 11/05 | PHILADELPHIA | T | 4-4 | 54 | 02/08 | WASHINGTON | W | 4-2 | 23-15-16 |
| 15 | 11/08 | @ Pittsburgh | W | 7-5 | 55 | 02/11 | LOS ANGELES | L | 4-7 | 23-16-16 |
| 16 | 11/09 | MINNESOTA | W | 3-0 | 56 | 02/14 | @ Kansas City | W | 5-4 | 24-16-16 |
| 17 | 11/12 | @ NY Rangers | T | 4-4 | 57 | 02/15 | BOSTON | L | 1-4 | 24-17-16 |
| 18 | 11/13 | @ Philadelphia | T | 5-5 | 58 | 02/18 | BUFFALO | T | 4-4 | 24-17-17 |
| 19 | 11/15 | @ Montreal | T | 4-4 | 59 | 02/21 | @ Pittsburgh | L | 1-10 | 24-18-17 |
| 20 | 11/19 | @ Los Angeles | W | 4-2 | 60 | 02/22 | CALIFORNIA | L | 2-5 | 24-19-17 |
| 21 | 11/22 | @ Vancouver | T | 1-1 | 61 | 02/24 | @ Vancouver | W | 4-1 | 25-19-17 |
| 22 | 11/26 | TORONTO | T | 4-4 | 62 | 02/26 | @ Los Angeles | W | 6-2 | 26-19-17 |
| 23 | 11/29 | BOSTON | T | 4-4 | 63 | 02/28 | @ NY Islanders | L | 1-4 | 26-20-17 |
| 24 | 11/30 | KANSAS CITY | T | 1-1 | 64 | 02/29 | @ Washington | L | 1-4 | 26-21-17 |
| 25 | 12/03 | PITTSBURGH | T | 3-3 | 65 | 03/04 | @ Buffalo | L | 3-6 | 26-22-17 |
| 26 | 12/04 | @ Philadelphia | L | 2-5 | 66 | 03/06 | @ St. Louis | L | 4-7 | 26-23-17 |
| 27 | 12/07 | ATLANTA | L | 0-2 | 67 | 03/10 | MONTREAL | L | 1-5 | 26-24-17 |
| 28 | 12/10 | @ Washington | W | 7-2 | 68 | 03/13 | @ Minnesota | W | 4-1 | 27-24-17 |
| 29 | 12/13 | @ Minnesota | L | 1-2 | 69 | 03/14 | NY ISLANDERS | L | 3-5 | 27-25-17 |
| 30 | 12/14 | ST. LOUIS | L | 3-4 | 70 | 03/16 | @ Kansas City | W | 6-3 | 28-25-17 |
| 31 | 12/17 | PHILADELPHIA | L | 2-4 | 71 | 03/17 | TORONTO | W | 6-5 | 29-25-17 |
| 32 | 12/19 | @ California | L | 2-5 | 72 | 03/20 | @ NY Islanders | L | 2-4 | 29-26-17 |
| 33 | 12/21 | NY ISLANDERS | W | 5-2 | 73 | 03/21 | DETROIT | L | 0-6 | 29-27-17 |
| 34 | 12/23 | ST. LOUIS | W | 4-1 | 74 | 03/24 | ATLANTA | L | 2-7 | 29-28-17 |
| 35 | 12/27 | @ Toronto | W | 4-1 | 75 | 03/25 | @ Boston | L | 2-4 | 29-29-17 |
| 36 | 12/28 | BUFFALO | T | 2-2 | 76 | 03/27 | NY RANGERS | L | 5-6 | 29-30-17 |
| 37 | 12/30 | CALIFORNIA | W | 5-3 | 77 | 03/28 | MINNESOTA | W | 5-3 | 30-30-17 |
| 38 | 01/03 | @ NY Islanders | T | 1-1 | 78 | 03/31 | KANSAS CITY | W | 6-3 | 31-30-17 |
| 39 | 01/04 | PITTSBURGH | W | 5-3 | 79 | 04/03 | @ St. Louis | T | 3-3 | 31-30-18 |
| EX | 01/07 | SOVIET WINGS | L | 2-4 | 80 | 04/04 | ST. LOUIS | W | 7-2 | 32-30-18 |
| 40 | 01/09 | @ Atlanta | T | 1-1 | 16-10-14 | | | | | |

| PLAYER | GP | G | A | PTS | PIM |
|-----------------|----|----|----|-----|-----|
| MARTIN, PIT | 80 | 32 | 39 | 71 | 44 |
| HULL, DENNIS | 80 | 27 | 39 | 66 | 28 |
| BOLDIREV, IVAN | 78 | 28 | 34 | 62 | 33 |
| TALLOM, DALE | 80 | 15 | 47 | 62 | 101 |
| KOROLL, CLIFF | 80 | 25 | 33 | 58 | 29 |
| MIKITA, STAN | 48 | 16 | 41 | 57 | 37 |
| MARKS, JOHN | 80 | 21 | 23 | 44 | 43 |
| RUSSELL, PHIL | 74 | 9 | 29 | 38 | 194 |
| ROTA, DARCY | 79 | 20 | 17 | 37 | 73 |
| REDMOND, DICK | 53 | 9 | 27 | 36 | 25 |
| SHEEHAN, BOBBY | 78 | 11 | 20 | 31 | 18 |
| BORDELEAU, J.P. | 76 | 12 | 18 | 30 | 6 |
| MULVEY, GRANT | 64 | 11 | 17 | 28 | 72 |
| DAIGLE, ALAIN | 71 | 15 | 9 | 24 | 15 |
| WHITE, BILL | 59 | 1 | 9 | 10 | 44 |
| MAGNUSON, KEITH | 48 | 1 | 6 | 7 | 99 |
| MAKI, CHICO | 22 | 0 | 6 | 6 | 2 |
| JOHNSTON, JOEY | 32 | 0 | 5 | 5 | 6 |
| MURRAY, BOB | 64 | 1 | 2 | 3 | 44 |
| PALMER, ROB | 2 | 0 | 1 | 1 | 0 |
| ESPOSITO, TONY | 68 | 0 | 1 | 1 | 2 |

| PLAYER | GP | G | A | PTS | PIM |
|-------------------|----|---|---|-----|-----|
| LOGAN, DAVE | 2 | 0 | 0 | 0 | 0 |
| HOLT, RANDY | 12 | 0 | 0 | 0 | 13 |
| GAGNON, GERMAINE | 5 | 0 | 0 | 0 | 2 |
| VILLEMURE, GILLES | 15 | 0 | 0 | 0 | 0 |

| GOALIES | GP | W | L | T | MINS | GA | SO | AVG |
|-------------------|----|----|----|----|------|-----|----|------|
| ESPOSITO, TONY | 68 | 30 | 23 | 13 | 4003 | 198 | 4 | 2.97 |
| VILLEMURE, GILLES | 15 | 2 | 7 | 5 | 797 | 57 | 0 | 4.29 |



HISTORY



HISTORY OF THE BLACKHAWKS

1976-77 CHICAGO BLACKHAWKS 26-43-11, 63 POINTS, 3RD SMYTHE DIVISION

| GM | DATE | OPPONENT | RESULT | RECORD | GM | DATE | OPPONENT | RESULT | RECORD |
|----|-------|----------------|--------|---------|----|-------|----------------|--------|----------|
| 1 | 10/06 | @ St. Louis | W 6-4 | 1-0-0 | 41 | 01/08 | @ Pittsburgh | L 2-4 | 14-21-6 |
| 2 | 10/09 | @ NY Islanders | L 1-2 | 1-1-0 | 42 | 01/09 | BOSTON | L 2-4 | 14-22-6 |
| 3 | 10/10 | VANCOUVER | W 5-1 | 2-1-0 | 43 | 01/12 | NY ISLANDERS | W 2-1 | 15-22-6 |
| 4 | 10/13 | PITTSBURGH | W 4-1 | 3-1-0 | 44 | 01/15 | @ Toronto | W 4-1 | 16-22-6 |
| 5 | 10/15 | @ Colorado | L 3-5 | 3-2-0 | 45 | 01/16 | NY RANGERS | L 2-5 | 16-23-6 |
| 6 | 10/17 | MINNESOTA | W 3-0 | 4-2-0 | 46 | 01/18 | @ Colorado | T 7-7 | 16-23-7 |
| 7 | 10/19 | @ Cleveland | L 0-3 | 4-3-0 | 47 | 01/19 | ST. LOUIS | L 3-5 | 16-24-7 |
| 8 | 10/21 | @ Philadelphia | L 1-5 | 4-4-0 | 48 | 01/22 | @ Detroit | W 3-0 | 17-24-7 |
| 9 | 10/23 | @ Minnesota | L 3-4 | 4-5-0 | 49 | 01/23 | PHILADELPHIA | T 2-2 | 17-24-8 |
| 10 | 10/24 | ST. LOUIS | W 7-2 | 5-5-0 | 50 | 01/27 | @ Vancouver | T 1-1 | 17-24-9 |
| 11 | 10/27 | MONTREAL | T 4-4 | 5-5-1 | 51 | 01/30 | CLEVELAND | W 9-3 | 18-24-9 |
| 12 | 10/30 | @ Detroit | W 4-1 | 6-5-1 | 52 | 02/02 | ATLANTA | W 4-2 | 19-24-9 |
| 13 | 10/31 | WASHINGTON | W 5-4 | 7-5-1 | 53 | 02/03 | @ Philadelphia | L 0-6 | 19-25-9 |
| 14 | 11/04 | @ Boston | L 5-7 | 7-6-1 | 54 | 02/05 | @ Cleveland | L 2-3 | 19-26-9 |
| 15 | 11/06 | @ Montreal | L 3-11 | 7-7-1 | 55 | 02/06 | MINNESOTA | L 0-3 | 19-27-9 |
| 16 | 11/07 | COLORADO | L 2-3 | 7-8-1 | 56 | 02/09 | WASHINGTON | T 4-4 | 19-27-10 |
| 17 | 11/10 | PHILADELPHIA | T 2-2 | 7-8-2 | 57 | 02/12 | COLORADO | W 4-2 | 20-27-10 |
| 18 | 11/12 | @ Washington | W 5-4 | 8-8-2 | 58 | 02/13 | ATLANTA | W 4-2 | 21-27-10 |
| 19 | 11/14 | LOS ANGELES | W 5-4 | 9-8-2 | 59 | 02/15 | @ St. Louis | L 1-5 | 21-28-10 |
| 20 | 11/17 | @ NY Rangers | L 2-3 | 9-9-2 | 60 | 02/16 | @ Buffalo | L 0-3 | 21-29-10 |
| 21 | 11/19 | @ Atlanta | L 3-5 | 9-10-2 | 61 | 02/19 | @ Minnesota | L 2-6 | 21-30-10 |
| 22 | 11/21 | @ Pittsburgh | L 0-5 | 9-11-2 | 62 | 02/20 | TORONTO | L 8-10 | 21-31-10 |
| 23 | 11/24 | @ Los Angeles | W 5-4 | 10-11-2 | 63 | 02/23 | DETROIT | W 5-2 | 22-31-10 |
| 24 | 11/27 | @ Vancouver | L 3-4 | 10-12-2 | 64 | 02/26 | NY RANGERS | W 2-1 | 23-31-10 |
| 25 | 12/01 | BOSTON | L 3-5 | 10-13-2 | 65 | 02/27 | VANCOUVER | L 3-4 | 23-32-10 |
| 26 | 12/04 | @ Toronto | T 2-2 | 10-13-3 | 66 | 03/02 | @ Buffalo | L 3-6 | 23-33-10 |
| 27 | 12/05 | VANCOUVER | L 2-4 | 10-14-3 | 67 | 03/03 | @ Washington | L 4-7 | 23-34-10 |
| 28 | 12/08 | MONTREAL | L 3-4 | 10-15-3 | 68 | 03/06 | @ Boston | L 2-6 | 23-35-10 |
| 29 | 12/11 | @ Atlanta | L 1-3 | 10-16-3 | 69 | 03/08 | @ Los Angeles | L 1-7 | 23-36-10 |
| 30 | 12/12 | NY ISLANDERS | L 2-6 | 10-17-3 | 70 | 03/10 | @ Vancouver | L 0-5 | 23-37-10 |
| 31 | 12/16 | @ Philadelphia | L 1-4 | 10-18-3 | 71 | 03/12 | @ Montreal | L 1-5 | 23-38-10 |
| 32 | 12/18 | NY RANGERS | T 3-3 | 10-18-4 | 72 | 03/16 | NY ISLANDERS | L 0-5 | 23-39-10 |
| 33 | 12/19 | ST. LOUIS | L 4-6 | 10-19-4 | 73 | 03/19 | @ NY Islanders | T 2-2 | 23-39-11 |
| 34 | 12/21 | @ Minnesota | T 3-3 | 10-19-5 | 74 | 03/20 | PITTSBURGH | W 3-2 | 24-39-11 |
| 35 | 12/22 | BUFFALO | L 2-4 | 10-20-5 | 75 | 03/23 | LOS ANGELES | L 1-3 | 24-40-11 |
| 36 | 12/26 | COLORADO | W 5-3 | 11-20-5 | 76 | 03/26 | MINNESOTA | W 7-2 | 25-40-11 |
| 37 | 12/29 | DETROIT | W 6-3 | 12-20-5 | 77 | 03/27 | @ NY Rangers | W 5-3 | 26-40-11 |
| 38 | 12/31 | @ Colorado | T 2-2 | 12-20-6 | 78 | 03/30 | @ St. Louis | L 1-4 | 26-41-11 |
| 39 | 01/02 | TORONTO | W 6-4 | 13-20-6 | 79 | 04/01 | @ Atlanta | L 4-6 | 26-42-11 |
| 40 | 01/05 | BUFFALO | W 2-1 | 14-20-6 | 80 | 04/03 | CLEVELAND | L 2-4 | 26-43-11 |

| PLAYER | GP | G | A | PTS | PIM | PLAYER | GP | G | A | PTS | PIM | | | |
|-----------------|----|----|----|-----|-----|---------------------|-----------|----------|----------|----------|-------------|-----------|-----------|------------|
| BOLDIREV, IVAN | 80 | 24 | 38 | 62 | 40 | DUMAS, MICHEL | 5 | 0 | 1 | 1 | 0 | | | |
| MARTIN, PIT | 75 | 17 | 36 | 53 | 22 | MCDILL, JEFF | 1 | 0 | 0 | 0 | 0 | | | |
| MIKITA, STAN | 57 | 19 | 30 | 49 | 20 | BULLEY, TED | 2 | 0 | 0 | 0 | 0 | | | |
| REDMOND, DICK | 80 | 22 | 25 | 47 | 30 | ARCHAMBAULT, MICHEL | 3 | 0 | 0 | 0 | 0 | | | |
| ROTA, DARCY | 76 | 24 | 22 | 46 | 82 | MC KEGNEY, IAN | 3 | 0 | 0 | 0 | 2 | | | |
| RUSSELL, PHIL | 76 | 9 | 36 | 45 | 233 | VAYDIK, GREG | 5 | 0 | 0 | 0 | 0 | | | |
| HARRISON, JIM | 60 | 18 | 23 | 41 | 97 | HINTON, DAN | 14 | 0 | 0 | 0 | 16 | | | |
| KOROLL, CLIFF | 80 | 15 | 26 | 41 | 8 | VILLEMURE, GILLES | 6 | 0 | 0 | 0 | 0 | | | |
| HULL, DENNIS | 75 | 16 | 17 | 33 | 2 | VEISOR, MIKE | 3 | 0 | 0 | 0 | 0 | | | |
| BORDELEAU, J.P. | 60 | 15 | 14 | 29 | 20 | | | | | | | | | |
| MULVEY, GRANT | 80 | 10 | 14 | 24 | 111 | | | | | | | | | |
| BOWMAN, KIRK | 55 | 10 | 13 | 23 | 6 | GOALIES | GP | W | L | T | MINS | GA | SO | AVG |
| ORR, BOBBY | 20 | 4 | 19 | 23 | 25 | ESPOSITO, TONY | 69 | 25 | 36 | 8 | 4067 | 234 | 2 | 3.45 |
| MARKS, JOHN | 80 | 7 | 15 | 22 | 41 | DUMAS, MICHEL | 5 | 0 | 1 | 2 | 241 | 17 | 0 | 4.23 |
| MURRAY, BOB | 77 | 10 | 11 | 21 | 71 | VEISOR, MIKE | 3 | 1 | 2 | 0 | 180 | 13 | 0 | 4.33 |
| TALLON, DALE | 70 | 5 | 16 | 21 | 65 | VILLEMURE, GILLES | 6 | 0 | 4 | 1 | 312 | 28 | 0 | 5.38 |
| DAIGLE, ALAIN | 73 | 12 | 8 | 20 | 11 | | | | | | | | | |
| MAGNUSON, KEITH | 37 | 1 | 6 | 7 | 86 | | | | | | | | | |
| HOLT, RANDY | 12 | 0 | 3 | 3 | 14 | | | | | | | | | |
| WYLIE, DUANE | 8 | 2 | 0 | 2 | 0 | | | | | | | | | |
| LOGAN, DAVE | 34 | 0 | 2 | 2 | 61 | | | | | | | | | |
| ESPOSITO, TONY | 69 | 0 | 2 | 2 | 6 | | | | | | | | | |



HISTORY


HISTORY OF THE BLACKHAWKS

1977-78 CHICAGO BLACKHAWKS 32-29-19, 83 POINTS, 1ST SMYTHE DIVISION

| GM | DATE | OPPONENT | RESULT | RECORD | GM | DATE | OPPONENT | RESULT | RECORD | | |
|----|-------|----------------|--------|--------|----------|------|----------|----------------|--------|-----|----------|
| 1 | 10/13 | @ Philadelphia | L | 1-5 | 0-1-0 | 41 | 01/11 | PHILADELPHIA | W | 5-4 | 14-16-11 |
| 2 | 10/15 | COLORADO | T | 3-3 | 0-1-1 | 42 | 01/14 | @ Toronto | T | 3-3 | 14-16-12 |
| 3 | 10/16 | @ Buffalo | W | 2-0 | 1-1-1 | 43 | 01/18 | WASHINGTON | W | 5-2 | 15-16-12 |
| 4 | 10/19 | BUFFALO | T | 2-2 | 1-1-2 | 44 | 01/19 | @ Detroit | L | 2-4 | 15-17-12 |
| 5 | 10/22 | @ Colorado | L | 0-3 | 1-2-2 | 45 | 01/21 | @ Minnesota | W | 4-1 | 16-17-12 |
| 6 | 10/23 | ST. LOUIS | W | 2-0 | 2-2-2 | 46 | 01/22 | ST. LOUIS | W | 3-1 | 17-17-12 |
| 7 | 10/26 | PHILADELPHIA | T | 2-2 | 2-2-3 | 47 | 01/26 | CLEVELAND | W | 5-0 | 18-17-12 |
| 8 | 10/28 | @ Cleveland | W | 4-2 | 3-2-3 | 48 | 01/28 | DETROIT | W | 6-1 | 19-17-12 |
| 9 | 10/30 | CLEVELAND | W | 6-1 | 4-2-3 | 49 | 02/01 | PHILADELPHIA | W | 3-1 | 20-17-12 |
| 10 | 11/02 | @ Washington | T | 2-2 | 4-2-4 | 50 | 02/04 | @ Vancouver | W | 5-1 | 21-17-12 |
| 11 | 11/05 | Minnesota | W | 5-2 | 5-2-4 | 51 | 02/08 | NY ISLANDERS | W | 5-4 | 22-17-12 |
| 12 | 11/06 | ATLANTA | T | 3-3 | 5-2-5 | 52 | 02/09 | @ Montreal | T | 3-3 | 22-17-13 |
| 13 | 11/09 | MINNESOTA | T | 2-2 | 5-2-6 | 53 | 02/12 | ATLANTA | T | 2-2 | 22-17-14 |
| 14 | 11/12 | @ Pittsburgh | L | 4-7 | 5-3-6 | 54 | 02/14 | @ Pittsburgh | L | 1-2 | 22-18-14 |
| 15 | 11/13 | MONTREAL | L | 2-3 | 5-4-6 | 55 | 02/15 | COLORADO | T | 2-2 | 22-18-15 |
| 16 | 11/15 | @ NY Islanders | T | 1-1 | 5-4-7 | 56 | 02/18 | BOSTON | W | 4-2 | 23-18-15 |
| 17 | 11/16 | @ NY Rangers | L | 2-5 | 5-5-7 | 57 | 02/19 | PITTSBURGH | T | 2-2 | 23-18-16 |
| 18 | 11/20 | @ Boston | L | 0-1 | 5-6-7 | 58 | 02/22 | NY RANGERS | W | 3-2 | 24-18-16 |
| 19 | 11/23 | @ Los Angeles | L | 3-8 | 5-7-7 | 59 | 02/23 | @ NY Rangers | L | 2-6 | 24-19-16 |
| 20 | 11/25 | @ Colorado | W | 5-1 | 6-7-7 | 60 | 02/25 | @ NY Islanders | L | 1-7 | 24-20-16 |
| 21 | 11/26 | @ Vancouver | T | 2-2 | 6-7-8 | 61 | 02/26 | TORONTO | L | 3-5 | 24-21-16 |
| 22 | 11/30 | BUFFALO | L | 2-3 | 6-8-8 | 62 | 03/01 | @ Vancouver | L | 2-3 | 24-22-16 |
| 23 | 12/03 | @ Montreal | L | 2-3 | 6-9-8 | 63 | 03/04 | @ Los Angeles | W | 6-3 | 25-22-16 |
| 24 | 12/04 | VANCOUVER | L | 2-6 | 6-10-8 | 64 | 03/05 | @ Colorado | T | 2-2 | 25-22-17 |
| 25 | 12/06 | @ Detroit | W | 2-1 | 7-10-8 | 65 | 03/08 | @ Minnesota | W | 4-3 | 26-22-17 |
| 26 | 12/07 | NY ISLANDERS | L | 0-4 | 7-11-8 | 66 | 03/11 | @ Atlanta | L | 1-4 | 26-23-17 |
| 27 | 12/10 | @ Philadelphia | L | 2-4 | 7-12-8 | 67 | 03/12 | @ Buffalo | L | 2-5 | 26-24-17 |
| 28 | 12/11 | MINNESOTA | W | 8-3 | 8-12-8 | 68 | 03/15 | MONTREAL | L | 2-6 | 26-25-17 |
| 29 | 12/13 | @ NY Islanders | T | 2-2 | 8-12-9 | 69 | 03/18 | @ St. Louis | L | 4-5 | 26-26-17 |
| 30 | 12/14 | NY RANGERS | T | 2-2 | 8-12-10 | 70 | 03/19 | PITTSBURGH | W | 9-1 | 27-26-17 |
| 31 | 12/17 | @ Toronto | L | 1-7 | 8-13-10 | 71 | 03/22 | @ Washington | W | 6-2 | 28-26-17 |
| 32 | 12/18 | ATLANTA | W | 3-0 | 9-13-10 | 72 | 03/23 | @ Boston | L | 0-7 | 28-27-17 |
| 33 | 12/21 | @ St. Louis | W | 6-2 | 10-13-10 | 73 | 03/25 | @ St. Louis | T | 2-2 | 28-27-18 |
| 34 | 12/22 | LOS ANGELES | L | 0-4 | 10-14-10 | 74 | 03/26 | VANCOUVER | W | 4-3 | 29-27-18 |
| 35 | 12/27 | @ Atlanta | W | 4-2 | 11-14-10 | 75 | 03/29 | LOS ANGELES | W | 5-1 | 30-27-18 |
| 36 | 12/28 | TORONTO | W | 4-0 | 12-14-10 | 76 | 04/01 | DETROIT | W | 2-0 | 31-27-18 |
| EX | 12/31 | CZECHOSLOVAKIA | L | 4-6 | ----- | 77 | 04/02 | @ Cleveland | L | 2-4 | 31-28-18 |
| 37 | 01/01 | VANCOUVER | L | 2-3 | 12-15-10 | 78 | 04/05 | COLORADO | T | 4-4 | 31-28-19 |
| 38 | 01/04 | BOSTON | L | 0-3 | 12-16-10 | 79 | 04/08 | MINNESOTA | W | 4-2 | 32-28-19 |
| 39 | 01/07 | @ St. Louis | T | 0-0 | 12-16-11 | 80 | 04/09 | @ NY Rangers | L | 2-3 | 32-29-19 |
| 40 | 01/08 | WASHINGTON | W | 3-1 | 13-16-11 | | | | | | |

| PLAYER | GP | G | A | PTS | PIM | PLAYER | GP | G | A | PTS | PIM |
|-----------------|----|----|----|-----|-----|-----------------|----|---|---|-----|-----|
| BOLDIREV, IVAN | 80 | 35 | 45 | 80 | 34 | ESPOSITO, TONY | 64 | 0 | 4 | 4 | 0 |
| MIKITA, STAN | 76 | 18 | 41 | 59 | 35 | O'CONNELL, MIKE | 6 | 1 | 1 | 2 | 2 |
| BULLEY, TED | 79 | 23 | 28 | 51 | 141 | MARTIN, PIT | 7 | 1 | 1 | 2 | 0 |
| BORDELEAU, J.P. | 76 | 15 | 25 | 40 | 32 | KERR, REG | 2 | 0 | 2 | 2 | 0 |
| MULVEY, GRANT | 78 | 14 | 24 | 38 | 135 | HOFFMEYER, BOB | 5 | 0 | 1 | 1 | 12 |
| ROTA, DARCY | 78 | 17 | 20 | 37 | 67 | VEISOR, MIKE | 12 | 0 | 0 | 0 | 0 |
| MARKS, JOHN | 80 | 15 | 22 | 37 | 26 | JOHNSTON, ED | 4 | 0 | 0 | 0 | 0 |
| WILSON, DOUG | 77 | 14 | 20 | 34 | 72 | HOLT, RANDY | 6 | 0 | 0 | 0 | 20 |
| KOROLL, CLIFF | 73 | 16 | 15 | 31 | 19 | | | | | | |
| MURRAY, BOB | 70 | 14 | 17 | 31 | 41 | | | | | | |
| PLANTE, PIERRE | 77 | 10 | 18 | 28 | 59 | | | | | | |
| RUSSELL, PHIL | 57 | 6 | 20 | 26 | 139 | | | | | | |
| TALLON, DALE | 75 | 4 | 20 | 24 | 66 | | | | | | |
| SAVARD, JEAN | 31 | 7 | 11 | 18 | 20 | | | | | | |
| KELLY, BOB | 75 | 7 | 11 | 18 | 95 | | | | | | |
| DAIGLE, ALAIN | 53 | 6 | 6 | 12 | 13 | | | | | | |
| HARRISON, JIM | 26 | 2 | 8 | 10 | 31 | | | | | | |
| HICKS, DOUG | 13 | 1 | 7 | 8 | 2 | | | | | | |
| MAGNUSON, KEITH | 67 | 2 | 4 | 6 | 145 | | | | | | |
| LOGAN, DAVE | 54 | 1 | 5 | 6 | 77 | | | | | | |
| BOWMAN, KIRK | 33 | 1 | 4 | 5 | 13 | | | | | | |

| GOALIES | GP | W | L | T | MIN'S | GA | SO | AVG |
|----------------|----|----|----|----|-------|-----|----|------|
| VEISOR, MIKE | 12 | 3 | 4 | 5 | 720 | 31 | 2 | 2.58 |
| ESPOSITO, TONY | 64 | 28 | 22 | 14 | 3840 | 168 | 5 | 2.63 |
| JOHNSTON, ED | 4 | 1 | 3 | 0 | 240 | 17 | 0 | 4.25 |



Front Row: Mike Veisor, Bobby Orr, Mark Covatta, Bob Pulford, Steve May, Garry Galen, Magnuson
 Back Row: Cliff Koroll, Phil Russell, Ivan Boldirev, Steve Lugin, Alan Daigne, Bob Murray, Eddie Johnson
 Staff: Coach, President, Jim Morrison, Doug Hodge, Todd Bulley, J.P. Boudreau, Danny White, Lou L'Abbate, Thomas
 Goalies: Mike Veisor, John Marks, Grant Whalen, Bob Kelly, Pierre Plante

HISTORY



HISTORY OF THE BLACKHAWKS

1978-79 CHICAGO BLACKHAWKS 29-36-15, 73 POINTS, 1ST SMYTHE DIVISION

| GM | DATE | OPPONENT | RESULT | RECORD | GM | DATE | OPPONENT | RESULT | RECORD |
|----|-------|----------------|--------|---------|----|-------|------------------|--------|----------|
| 1 | 10/11 | ATLANTA | T 4-4 | 0-0-1 | 41 | 01/13 | @ Minnesota | L 3-4 | 15-18-8 |
| 2 | 10/15 | VANCOUVER | T 3-3 | 0-0-2 | 42 | 01/17 | COLORADO | W 2-1 | 16-18-8 |
| 3 | 10/18 | @ Washington | W 4-2 | 1-0-2 | 43 | 01/19 | @ Atlanta | L 1-6 | 16-19-8 |
| 4 | 10/19 | MINNESOTA | W 6-2 | 2-0-2 | 44 | 01/20 | @ NY Islanders | L 2-4 | 16-20-8 |
| 5 | 10/22 | BOSTON | W 6-5 | 3-0-2 | 45 | 01/22 | NY ISLANDERS (A) | L 1-2 | 16-21-8 |
| 6 | 10/25 | WASHINGTON | T 2-2 | 3-0-3 | 46 | 01/24 | @ Vancouver | W 5-0 | 17-21-8 |
| 7 | 10/28 | @ Detroit | L 2-7 | 3-1-3 | 47 | 01/27 | @ Washington | L 1-4 | 17-22-8 |
| 8 | 10/29 | MONTREAL | W 4-1 | 4-1-3 | 48 | 01/28 | ST. LOUIS | L 2-7 | 17-23-8 |
| 9 | 11/01 | VANCOUVER | L 0-1 | 4-2-3 | 49 | 01/31 | BOSTON | T 2-2 | 17-23-9 |
| 10 | 11/04 | @ St. Louis | T 5-5 | 4-2-4 | 50 | 02/01 | @ Boston | L 1-6 | 17-24-9 |
| 11 | 11/05 | ST. LOUIS | W 3-1 | 5-2-4 | 51 | 02/03 | @ Atlanta | W 4-2 | 18-24-9 |
| 12 | 11/08 | TORONTO | W 2-1 | 6-2-4 | 52 | 02/04 | NY ISLANDERS | W 5-4 | 19-24-9 |
| 13 | 11/10 | @ Atlanta | L 3-5 | 6-3-4 | 53 | 02/12 | TORONTO (B) | L 2-5 | 19-25-9 |
| 14 | 11/12 | LOS ANGELES | L 1-4 | 6-4-4 | 54 | 02/14 | ATLANTA | T 4-4 | 19-25-10 |
| 15 | 11/15 | @ NY Rangers | L 1-8 | 6-5-4 | 55 | 02/17 | @ St. Louis | W 5-1 | 20-25-10 |
| 16 | 11/16 | @ Philadelphia | W 4-3 | 7-5-4 | 56 | 02/18 | COLORADO | W 5-3 | 21-25-10 |
| 17 | 11/18 | @ Colorado | L 3-8 | 7-6-4 | 57 | 02/21 | BUFFALO | W 3-2 | 22-25-10 |
| 18 | 11/20 | @ Los Angeles | L 3-4 | 7-7-4 | 58 | 02/22 | @ Buffalo | W 4-2 | 23-25-10 |
| 19 | 11/21 | @ Vancouver | L 2-5 | 7-8-4 | 59 | 02/24 | @ Pittsburgh | L 1-5 | 23-26-10 |
| 20 | 11/25 | @ Montreal | W 8-3 | 8-8-4 | 60 | 02/25 | PITTSBURGH | T 2-2 | 23-26-11 |
| 21 | 11/29 | VANCOUVER | T 1-1 | 8-8-5 | 61 | 02/28 | @ Vancouver | T 4-4 | 23-26-12 |
| 22 | 12/02 | @ Pittsburgh | L 2-5 | 8-9-5 | 62 | 03/02 | @ Colorado | W 4-0 | 24-26-12 |
| 23 | 12/03 | COLORADO | W 4-3 | 9-9-5 | 63 | 03/03 | @ Los Angeles | L 5-8 | 24-27-12 |
| 24 | 12/07 | @ Vancouver | L 2-4 | 9-10-5 | 64 | 03/08 | @ Philadelphia | W 5-1 | 25-27-12 |
| 25 | 12/09 | @ St. Louis | W 4-2 | 10-10-5 | 65 | 03/10 | @ NY Islanders | L 1-7 | 25-28-12 |
| 26 | 12/10 | DETROIT | T 3-3 | 10-10-6 | 66 | 03/11 | @ NY Rangers | L 2-5 | 25-29-12 |
| 27 | 12/13 | BUFFALO | L 2-6 | 10-11-6 | 67 | 03/14 | PHILADELPHIA | L 0-4 | 25-30-12 |
| 28 | 12/14 | @ Buffalo | L 2-3 | 10-12-6 | 68 | 03/17 | @ Boston | L 2-4 | 25-31-12 |
| 29 | 12/16 | @ Colorado | L 1-5 | 10-13-6 | 69 | 03/18 | DETROIT | L 2-4 | 25-32-12 |
| 30 | 12/17 | PITTSBURGH | T 3-3 | 10-13-7 | 70 | 03/20 | @ Detroit | L 3-5 | 25-33-12 |
| 31 | 12/20 | MONTREAL | L 3-5 | 10-14-7 | 71 | 03/21 | NY RANGERS | L 6-7 | 25-34-12 |
| 32 | 12/21 | @ Montreal | L 1-5 | 10-15-7 | 72 | 03/24 | @ Toronto | T 3-3 | 25-34-13 |
| 33 | 12/23 | PHILADELPHIA | W 5-2 | 11-15-7 | 73 | 03/25 | COLORADO | W 3-0 | 26-34-13 |
| 34 | 12/27 | ST. LOUIS | W 4-3 | 12-15-7 | 74 | 03/27 | @ Colorado | T 1-1 | 26-34-14 |
| 35 | 12/30 | NY RANGERS | L 4-5 | 12-16-7 | 75 | 03/29 | NY ISLANDERS | W 6-1 | 27-34-14 |
| 36 | 01/03 | BOSTON | L 3-6 | 12-17-7 | 76 | 04/01 | VANCOUVER | T 2-2 | 27-34-15 |
| 37 | 01/04 | @ Buffalo | T 3-3 | 12-17-8 | 77 | 04/03 | @ Minnesota | L 3-4 | 27-35-15 |
| 38 | 01/06 | @ Toronto | W 5-3 | 13-17-8 | 78 | 04/04 | MINNESOTA | W 7-1 | 28-35-15 |
| 39 | 01/07 | WASHINGTON | W 5-3 | 14-17-8 | 79 | 04/07 | @ St. Louis | L 1-4 | 28-36-15 |
| 40 | 01/10 | LOS ANGELES | W 3-0 | 15-17-8 | 80 | 04/08 | ST. LOUIS | W 3-2 | 29-36-15 |

| PLAYER | GP | G | A | PTS | PIM | PLAYER | GP | G | A | PTS | PIM |
|-----------------|----|----|----|-----|-----|--------------------|----|---|---|-----|-----|
| BOLDIREV, IVAN | 66 | 29 | 35 | 64 | 25 | FOX, GREG | 14 | 0 | 5 | 5 | 16 |
| MIKITA, STAN | 65 | 19 | 36 | 55 | 34 | ORR, BOBBY | 6 | 2 | 2 | 4 | 4 |
| MURRAY, BOB | 79 | 19 | 32 | 51 | 38 | RIBBLE, PAT | 12 | 1 | 3 | 4 | 8 |
| BULLEY, TED | 75 | 27 | 23 | 50 | 153 | PHILLIPOFF, HAROLD | 14 | 0 | 4 | 4 | 6 |
| MARKS, JOHN | 80 | 21 | 24 | 45 | 35 | HOFFMEYER, BOB | 6 | 0 | 2 | 2 | 5 |
| KERR, REG | 73 | 16 | 24 | 40 | 50 | LECUYER, DOUG | 2 | 1 | 0 | 1 | 0 |
| BORDELEAU, J.P. | 63 | 15 | 21 | 36 | 34 | SAVARD, JEAN | 11 | 0 | 1 | 1 | 9 |
| MULVEY, G.R.P. | 80 | 19 | 15 | 34 | 99 | VEISOR, MIKE | 17 | 0 | 1 | 1 | 0 |
| KOROLL, CLIFF | 78 | 12 | 19 | 31 | 20 | ESPOSITO, TONY | 63 | 0 | 1 | 1 | 2 |
| RUSSELL, PHIL | 66 | 8 | 23 | 31 | 122 | ZAHARKO, MILES | 1 | 0 | 0 | 0 | 0 |
| ROTA, DARCY | 63 | 13 | 17 | 30 | 77 | | | | | | |
| WILSON, DOUG | 56 | 5 | 21 | 26 | 37 | | | | | | |
| O'CONNELL, MIKE | 48 | 4 | 22 | 26 | 20 | | | | | | |
| DAIGLE, ALAIN | 74 | 11 | 14 | 25 | 55 | | | | | | |
| HIGGINS, TIM | 36 | 7 | 16 | 23 | 30 | | | | | | |
| LOGAN, DAVE | 76 | 1 | 14 | 15 | 176 | | | | | | |
| LYSIAK, TOM | 14 | 0 | 10 | 10 | 14 | | | | | | |
| WALTON, MIKE | 26 | 6 | 3 | 9 | 4 | | | | | | |
| HARRISON, JIM | 21 | 4 | 5 | 9 | 22 | | | | | | |
| HICKS, DOUG | 44 | 1 | 8 | 9 | 15 | | | | | | |
| KELLY, BOB | 63 | 2 | 5 | 7 | 85 | | | | | | |
| MAGNUSON, KEITH | 26 | 1 | 4 | 5 | 41 | | | | | | |

| GOALIES | GP | W | L | T | MINS | GA | SO | AVG |
|----------------|----|----|----|----|------|-----|----|------|
| ESPOSITO, TONY | 63 | 24 | 28 | 11 | 3780 | 206 | 4 | 3.27 |
| VEISOR, MIKE | 17 | 5 | 8 | 4 | 1020 | 60 | 0 | 3.53 |



1978-79 CHICAGO BLACKHAWKS
 Front Row: Mike Veyna, Stan Mikita, Tommy Ivan, Bob Pallard, Arthur M. Wirtz, William W. Wirtz, Michael Wirtz, Keith Magnuson, and Greg Gagnier.
 Second Row: Lou Vargo, Bobby Orr, Cliff Paulsen, James Rime, Tom Robinson, Bob Lupton, Red Luce, Rick Murray, Phil Housley, and Ray Thayer.
 Third Row: Alan Dugal, Doug Wilson, Tim Higgins, Bob Kelly, Grant Mahony, John Marks, Doug Hicks, Ted Bulley, J.P. Bordelleau, and Jim Harrison.
 (Photo by Jack O'Grady)

HISTORY

HISTORY OF THE BLACKHAWKS

1979-80 CHICAGO BLACKHAWKS 34-27-19, 87 POINTS, 1ST SMYTHE DIVISION

| GM | DATE | OPPONENT | RESULT | RECORD | GM | DATE | OPPONENT | RESULT | RECORD | | |
|----|-------|----------------|--------|--------|----------|------|----------|----------------|--------|-----|----------|
| 1 | 10/10 | EDMONTON | W | 4-2 | 1-0-0 | 41 | 01/09 | LOS ANGELES | L | 1-6 | 15-14-12 |
| 2 | 10/13 | @ Minnesota | L | 1-5 | 1-1-0 | 42 | 01/12 | @ Pittsburgh | W | 3-2 | 16-14-12 |
| 3 | 10/14 | HARTFORD | T | 3-3 | 1-1-1 | 43 | 01/13 | DETROIT | W | 3-2 | 17-14-12 |
| 4 | 10/17 | MONTREAL | W | 3-2 | 2-1-1 | 44 | 01/16 | MONTREAL | L | 1-6 | 17-15-12 |
| 5 | 10/20 | @ Atlanta | T | 2-2 | 2-1-2 | 45 | 01/17 | @ Philadelphia | L | 1-5 | 17-16-12 |
| 6 | 10/21 | QUEBEC | L | 0-3 | 2-2-2 | 46 | 01/19 | @ Hartford | L | 3-5 | 17-17-12 |
| 7 | 10/24 | WINNIPEG | W | 4-0 | 3-2-2 | 47 | 01/20 | @ NY Rangers | W | 2-1 | 18-17-12 |
| 8 | 10/27 | @ NY Islanders | L | 4-6 | 3-3-2 | 48 | 01/23 | PHILADELPHIA | L | 1-4 | 18-18-12 |
| 9 | 10/28 | BOSTON | L | 1-4 | 3-4-2 | 49 | 01/25 | @ Atlanta | T | 4-4 | 18-18-13 |
| 10 | 10/31 | BUFFALO | T | 0-0 | 3-4-3 | 50 | 01/27 | MINNESOTA | W | 3-0 | 19-18-13 |
| 11 | 11/03 | @ Detroit | L | 0-2 | 3-5-3 | 51 | 01/30 | WASHINGTON | W | 5-2 | 20-18-13 |
| 12 | 11/04 | LOS ANGELES | L | 3-5 | 3-6-3 | 52 | 02/02 | @ Toronto | W | 5-4 | 21-18-13 |
| 13 | 11/08 | @ Buffalo | T | 3-3 | 3-6-4 | 53 | 02/03 | TORONTO | W | 4-2 | 22-18-13 |
| 14 | 11/09 | @ Hartford | W | 4-2 | 4-6-4 | 54 | 02/06 | @ Quebec | T | 3-3 | 22-18-14 |
| 15 | 11/11 | HARTFORD | T | 5-5 | 4-6-5 | 55 | 02/09 | @ Boston | L | 2-5 | 22-19-14 |
| 16 | 11/14 | VANCOUVER | L | 2-5 | 4-7-5 | 56 | 02/10 | PITTSBURGH | W | 3-2 | 23-19-14 |
| 17 | 11/17 | @ Colorado | W | 4-1 | 5-7-5 | 57 | 02/13 | NY RANGERS | W | 3-1 | 24-19-14 |
| 18 | 11/18 | MINNESOTA | T | 3-3 | 5-7-6 | 58 | 02/17 | ATLANTA | W | 3-2 | 25-19-14 |
| 19 | 11/21 | WASHINGTON | W | 4-0 | 6-7-6 | 59 | 02/20 | TORONTO | W | 4-2 | 26-19-14 |
| 20 | 11/24 | @ Toronto | W | 2-1 | 7-7-6 | 60 | 02/23 | @ Washington | L | 2-6 | 26-20-14 |
| 21 | 11/25 | ST. LOUIS | W | 6-3 | 8-7-6 | 61 | 02/24 | BUFFALO | W | 3-1 | 27-20-14 |
| 22 | 11/28 | @ Edmonton | L | 2-4 | 8-8-6 | 62 | 02/27 | EDMONTON | L | 2-5 | 27-21-14 |
| 23 | 11/30 | @ Vancouver | T | 1-1 | 8-8-7 | 63 | 03/01 | @ Minnesota | W | 4-1 | 28-21-14 |
| 24 | 12/01 | @ Los Angeles | L | 0-7 | 8-9-7 | 64 | 03/02 | @ Winnipeg | W | 3-2 | 29-21-14 |
| 25 | 12/05 | @ NY Rangers | T | 3-3 | 8-9-8 | 65 | 03/05 | @ Vancouver | T | 3-3 | 29-21-15 |
| 26 | 12/08 | @ Pittsburgh | T | 3-3 | 8-9-9 | 66 | 03/07 | @ Colorado | W | 4-2 | 30-21-15 |
| 27 | 12/09 | @ Philadelphia | T | 4-4 | 8-9-10 | 67 | 03/08 | @ Los Angeles | T | 3-3 | 30-21-16 |
| 28 | 12/12 | NY RANGERS | L | 2-5 | 8-10-10 | 68 | 03/12 | PHILADELPHIA | T | 6-6 | 30-21-17 |
| 29 | 12/13 | @ Buffalo | L | 2-5 | 8-11-10 | 69 | 03/14 | @ Edmonton | L | 4-6 | 30-22-17 |
| 30 | 12/15 | @ Boston | W | 2-1 | 9-11-10 | 70 | 03/16 | NY ISLANDERS | L | 1-6 | 30-23-17 |
| 31 | 12/16 | DETROIT | W | 7-3 | 10-11-10 | 71 | 03/19 | QUEBEC | W | 5-2 | 31-23-17 |
| 32 | 12/19 | PITTSBURGH | T | 0-0 | 10-11-11 | 72 | 03/22 | @ NY Islanders | T | 4-4 | 31-23-18 |
| 33 | 12/21 | @ Winnipeg | L | 1-4 | 10-12-11 | 73 | 03/23 | ATLANTA | W | 4-2 | 32-23-18 |
| 34 | 12/23 | NY ISLANDERS | W | 8-0 | 11-12-11 | 74 | 03/25 | @ Montreal | L | 4-8 | 32-23-18 |
| 35 | 12/26 | @ St. Louis | T | 3-3 | 11-12-12 | 75 | 03/26 | @ Quebec | W | 7-2 | 33-24-18 |
| 36 | 12/28 | @ Washington | L | 2-6 | 11-13-12 | 76 | 03/30 | COLORADO | T | 2-2 | 33-24-19 |
| 37 | 12/30 | BOSTON | W | 5-3 | 12-13-12 | 77 | 04/01 | @ St. Louis | L | 2-5 | 33-25-19 |
| 38 | 01/02 | COLORADO | W | 5-2 | 13-13-12 | 78 | 04/02 | WINNIPEG | L | 2-5 | 33-26-19 |
| 39 | 01/05 | @ Montreal | W | 4-3 | 14-13-12 | 79 | 04/05 | @ Detroit | W | 3-1 | 34-26-19 |
| 40 | 01/06 | VANCOUVER | W | 3-1 | 15-13-12 | 80 | 04/06 | ST. LOUIS | L | 4-5 | 34-27-19 |

| PLAYER | GP | G | A | PTS | PIM | PLAYER | GP | G | A | PTS | PIM |
|------------------|----|----|----|-----|-----|--------------------|----|---|---|-----|-----|
| RUSKOWSKI, TERRY | 74 | 15 | 55 | 70 | 252 | HUTCHISON, DAVE | 38 | 0 | 5 | 5 | 73 |
| LYSIAK, TOM | 77 | 26 | 43 | 69 | 31 | RIBBLE, PAT | 23 | 1 | 2 | 3 | 14 |
| MULVEY, GRANT | 80 | 39 | 26 | 65 | 122 | SUTTER, DARRYL | 8 | 2 | 0 | 2 | 2 |
| PRESTON, RICH | 80 | 31 | 30 | 61 | 70 | PATERSON, RICK | 11 | 0 | 2 | 2 | 0 |
| WILSON, DOUG | 73 | 12 | 49 | 61 | 70 | ESPOSITO, TONY | 69 | 0 | 1 | 1 | 2 |
| MURRAY, BOB | 74 | 16 | 34 | 50 | 60 | MAGNUSON, KEITH | 3 | 0 | 0 | 0 | 4 |
| BULLEY, TED | 66 | 14 | 17 | 31 | 136 | PHILLIPOFF, HAROLD | 9 | 0 | 0 | 0 | 20 |
| O'CONNELL, MIKE | 78 | 8 | 22 | 30 | 52 | VEISOR, MIKE | 11 | 0 | 0 | 0 | 0 |
| HIGGINS, TIM | 74 | 13 | 12 | 25 | 50 | | | | | | |
| SEDLBAUER, RON | 45 | 13 | 10 | 23 | 14 | | | | | | |
| BORDELEAU, J.P. | 45 | 7 | 14 | 21 | 28 | | | | | | |
| MARKS, JOHN | 74 | 6 | 15 | 21 | 51 | | | | | | |
| BROWN, KEITH | 76 | 2 | 18 | 20 | 27 | | | | | | |
| KERR, REG | 49 | 9 | 8 | 17 | 17 | | | | | | |
| DAIGLE, ALAIN | 66 | 7 | 9 | 16 | 22 | | | | | | |
| TRIMPER, TIM | 30 | 6 | 10 | 16 | 10 | | | | | | |
| FOX, GREG | 71 | 4 | 11 | 15 | 73 | | | | | | |
| LECUYER, DOUG | 53 | 3 | 10 | 13 | 59 | | | | | | |
| KOROLL, CLIFF | 47 | 3 | 4 | 7 | 6 | | | | | | |
| MIKITA, STAN | 17 | 2 | 5 | 7 | 12 | | | | | | |
| LOGAN, DAVE | 12 | 2 | 3 | 5 | 34 | | | | | | |

| GOALIES | GP | W | L | T | MIN | GA | SO | AVG |
|----------------|----|----|----|----|------|-----|----|------|
| ESPOSITO, TONY | 69 | 31 | 22 | 16 | 4140 | 205 | 6 | 2.97 |
| VEISOR, MIKE | 11 | 3 | 5 | 3 | 660 | 37 | 0 | 3.36 |



HISTORY



HISTORY OF THE BLACKHAWKS

1980-81 CHICAGO BLACKHAWKS 31-33-16, 78 POINTS, 2ND SMYTHE DIVISION

| GM | DATE | OPPONENT | RESULT | RECORD | GM | DATE | OPPONENT | RESULT | RECORD |
|----|-------|----------------|--------|---------|----|-------|----------------|--------|----------|
| 1 | 10/09 | BUFFALO | W 4-3 | 1-0-0 | 41 | 01/04 | PITTSBURGH | W 3-2 | 13-22-6 |
| 2 | 10/11 | @ Montreal | W 5-4 | 2-0-0 | 42 | 01/07 | COLORADO | W 6-2 | 14-22-6 |
| 3 | 10/12 | CALGARY | T 3-3 | 2-0-1 | 43 | 01/10 | @ Pittsburgh | W 5-3 | 15-22-6 |
| 4 | 10/15 | VANCOUVER | W 4-2 | 3-0-1 | 44 | 01/11 | CALGARY | W 2-1 | 16-22-6 |
| 5 | 10/17 | @ Winnipeg | L 2-6 | 3-1-1 | 45 | 01/15 | BOSTON | W 3-2 | 17-22-6 |
| 6 | 10/19 | WASHINGTON | W 8-4 | 4-1-1 | 46 | 01/17 | @ Hartford | W 3-2 | 18-22-6 |
| 7 | 10/21 | @ Washington | L 0-2 | 4-2-1 | 47 | 01/18 | QUEBEC | W 7-2 | 19-22-6 |
| 8 | 10/23 | MONTREAL | L 2-7 | 4-3-1 | 48 | 01/21 | MONTREAL | W 4-2 | 20-22-6 |
| 9 | 10/25 | @ Colorado | L 3-5 | 4-4-1 | 49 | 01/24 | @ St. Louis | L 2-4 | 21-22-6 |
| 10 | 10/26 | QUEBEC | W 7-4 | 5-4-1 | 50 | 01/28 | VANCOUVER | W 7-3 | 21-23-6 |
| 11 | 10/28 | @ Detroit | T 2-2 | 5-4-2 | 51 | 01/30 | @ Edmonton | L 2-4 | 21-24-6 |
| 12 | 10/29 | WINNIPEG | W 8-4 | 6-4-2 | 52 | 01/31 | @ Calgary | T 3-3 | 21-24-7 |
| 13 | 10/29 | ST. LOUIS | L 3-5 | 6-5-2 | 53 | 02/02 | PITTSBURGH | W 8-4 | 22-24-7 |
| 14 | 11/05 | NY RANGERS | T 3-3 | 6-5-3 | 54 | 02/04 | EDMONTON | W 6-3 | 23-24-7 |
| 15 | 11/08 | @ NY Islanders | L 3-7 | 6-6-3 | 55 | 02/07 | @ Hartford | W 6-2 | 24-24-7 |
| 16 | 11/09 | MINNESOTA | L 1-7 | 6-7-3 | 56 | 02/08 | WINNIPEG | W 9-1 | 25-24-7 |
| 17 | 11/11 | @ Quebec | T 6-6 | 6-7-4 | 57 | 02/12 | LOS ANGELES | T 5-5 | 25-24-8 |
| 18 | 11/13 | @ Calgary | T 4-4 | 6-7-5 | 58 | 02/14 | @ Colorado | W 4-3 | 26-24-8 |
| 19 | 11/15 | @ Minnesota | L 2-5 | 6-8-5 | 59 | 02/15 | HARTFORD | T 4-4 | 26-24-9 |
| 20 | 11/16 | EDMONTON | L 4-5 | 6-9-5 | 60 | 02/18 | @ Washington | T 5-5 | 26-24-10 |
| 21 | 11/19 | BUFFALO | W 5-2 | 7-9-5 | 61 | 02/21 | @ NY Islanders | L 3-6 | 26-25-10 |
| 22 | 11/22 | @ Minnesota | W 6-2 | 8-9-5 | 62 | 02/22 | TORONTO | L 4-7 | 26-26-10 |
| 23 | 11/23 | HARTFORD | W 11-3 | 9-9-5 | 63 | 02/25 | WASHINGTON | T 2-2 | 26-26-11 |
| 24 | 11/26 | @ Edmonton | L 3-10 | 9-10-5 | 64 | 02/27 | @ Buffalo | L 1-6 | 26-27-11 |
| 25 | 11/28 | @ Vancouver | L 4-6 | 9-11-5 | 65 | 03/01 | ST. LOUIS | T 4-4 | 26-27-12 |
| 26 | 11/29 | @ Los Angeles | L 2-5 | 9-12-5 | 66 | 03/04 | DETROIT | T 3-3 | 26-27-13 |
| 27 | 12/04 | @ Philadelphia | L 5-7 | 9-13-5 | 67 | 03/07 | @ Boston | L 1-7 | 26-28-13 |
| 28 | 12/06 | @ Pittsburgh | L 4-6 | 9-14-5 | 68 | 03/08 | @ Quebec | W 3-2 | 27-28-13 |
| 29 | 12/07 | @ NY Rangers | L 4-5 | 9-15-5 | 69 | 03/11 | @ Los Angeles | T 4-4 | 27-28-14 |
| 30 | 12/10 | PHILADELPHIA | T 2-2 | 9-15-6 | 70 | 03/13 | @ Vancouver | L 3-5 | 27-29-14 |
| 31 | 12/11 | @ St. Louis | W 5-2 | 10-15-6 | 71 | 03/15 | @ Winnipeg | W 8-2 | 28-29-14 |
| 32 | 12/13 | @ Detroit | L 3-7 | 10-16-6 | 72 | 03/18 | PHILADELPHIA | W 5-1 | 29-29-14 |
| 33 | 12/14 | NY RANGERS | W 2-1 | 11-16-6 | 73 | 03/21 | @ Philadelphia | T 4-4 | 29-29-15 |
| 34 | 12/17 | COLORADO | L 1-6 | 11-17-6 | 74 | 03/22 | NY ISLANDERS | L 2-6 | 29-30-15 |
| 35 | 12/20 | @ Toronto | W 5-2 | 12-17-6 | 75 | 03/25 | LOS ANGELES | L 2-4 | 29-31-15 |
| 36 | 12/21 | NY ISLANDERS | L 0-9 | 12-18-6 | 76 | 03/28 | @ Boston | L 2-5 | 29-32-15 |
| 37 | 12/26 | @ Buffalo | L 2-3 | 12-19-6 | 77 | 03/29 | DETROIT | W 4-3 | 30-32-15 |
| 38 | 12/28 | TORONTO | L 3-6 | 12-20-6 | 78 | 04/01 | @ Toronto | T 2-2 | 30-32-16 |
| 39 | 12/31 | BOSTON | L 2-4 | 12-21-6 | 79 | 04/03 | @ NY Rangers | L 1-3 | 30-33-16 |
| 40 | 01/03 | @ Montreal | L 1-2 | 12-22-6 | 80 | 04/05 | MINNESOTA | W 8-4 | 31-33-16 |

| PLAYER | GP | G | A | PTS | PIM | PLAYER | GP | G | A | PTS | PIM |
|------------------|----|----|----|-----|-----|-------------------|----|---|---|-----|-----|
| LYSIAK, TOM | 72 | 21 | 55 | 76 | 20 | ROBIDOUX, FLORENT | 39 | 6 | 2 | 8 | 75 |
| SAVARO, DENIS | 76 | 28 | 47 | 75 | 47 | ESPOSITO, TONY | 66 | 0 | 3 | 3 | 0 |
| SUTTER, DARRYL | 76 | 40 | 22 | 62 | 86 | SOLHEIM, KEN | 5 | 2 | 0 | 2 | 0 |
| KERR, REG | 70 | 30 | 30 | 60 | 56 | YOUNG, BRIAN | 8 | 0 | 2 | 2 | 6 |
| MURRAY, BOB | 77 | 13 | 47 | 60 | 93 | CROSSMAN, DOUG | 9 | 0 | 2 | 2 | 2 |
| HIGGINS, TIM | 78 | 24 | 35 | 59 | 86 | LARMER, STEVE | 4 | 0 | 1 | 1 | 0 |
| RUSKOWSKI, TERRY | 72 | 8 | 51 | 59 | 225 | GARDNER, DOUG | 1 | 0 | 0 | 0 | 0 |
| WILSON, DOUG | 76 | 12 | 39 | 51 | 80 | LECUYER, BILL | 14 | 0 | 0 | 0 | 41 |
| BROWN, KEITH | 80 | 9 | 34 | 43 | 80 | BANNERMAN, MURRAY | 15 | 0 | 0 | 0 | 0 |
| BULLEY, TED | 68 | 18 | 16 | 34 | 95 | | | | | | |
| MULVEY, GRANT | 42 | 18 | 14 | 32 | 81 | | | | | | |
| SHARPLEY, GLEN | 35 | 10 | 16 | 26 | 12 | | | | | | |
| SECORD, AL | 41 | 13 | 9 | 22 | 145 | | | | | | |
| PRESTON, RICH | 47 | 7 | 14 | 21 | 24 | | | | | | |
| O'CONNELL, MIKE | 34 | 5 | 16 | 21 | 32 | | | | | | |
| FOX, GREG | 75 | 3 | 16 | 19 | 112 | | | | | | |
| SEDLBAUER, RON | 39 | 12 | 3 | 15 | 12 | | | | | | |
| MARKS, JOHN | 39 | 8 | 6 | 14 | 28 | | | | | | |
| ZAHARKO, MILES | 42 | 3 | 11 | 14 | 40 | | | | | | |
| HUTCHISON, DAVE | 59 | 2 | 9 | 11 | 124 | | | | | | |
| PATERSON, RICK | 49 | 8 | 2 | 10 | 18 | | | | | | |
| MARSH, PETER | 29 | 4 | 6 | 10 | 10 | | | | | | |

| GOALIES | GP | W | L | T | MINS | GA | SO | AVG |
|-------------------|----|----|----|----|------|-----|----|------|
| ESPOSITO, TONY | 66 | 29 | 23 | 14 | 3935 | 246 | 0 | 3.75 |
| BANNERMAN, MURRAY | 15 | 2 | 10 | 2 | 865 | 62 | 0 | 4.3 |



HISTORY

HISTORY OF THE BLACKHAWKS

1981-82 CHICAGO BLACKHAWKS 30-38-12, 72 POINTS, 4TH NORRIS DIVISION

| GM | DATE | OPPONENT | RESULT | RECORD | GM | DATE | OPPONENT | RESULT | RECORD | | |
|----|-------|----------------|--------|--------|---------|------|----------|----------------|--------|-----|----------|
| 1 | 10/07 | PITTSBURGH | T | 5-5 | 0-0-1 | 41 | 01/09 | @ NY Rangers | L | 5-7 | 16-16-9 |
| 2 | 10/10 | @ Toronto | L | 8-9 | 0-1-1 | 42 | 01/10 | VANCOUVER | W | 3-2 | 17-16-9 |
| 3 | 10/11 | CALGARY | W | 3-0 | 1-1-1 | 43 | 01/13 | @ Buffalo | L | 2-6 | 17-17-9 |
| 4 | 10/14 | BOSTON | L | 5-8 | 1-2-1 | 44 | 01/16 | @ St. Louis | L | 6-8 | 17-18-9 |
| 5 | 10/17 | @ St. Louis | L | 3-7 | 1-3-1 | 45 | 01/17 | @ Minnesota | L | 5-7 | 17-19-9 |
| 6 | 10/18 | EDMONTON | W | 7-5 | 2-3-1 | 46 | 01/20 | DETROIT | L | 4-5 | 17-20-9 |
| 7 | 10/21 | MONTREAL | T | 3-3 | 2-3-2 | 47 | 01/22 | @ Winnipeg | L | 5-6 | 17-21-9 |
| 8 | 10/23 | @ Winnipeg | T | 5-5 | 2-3-3 | 48 | 01/23 | MINNESOTA | L | 4-8 | 17-22-9 |
| 9 | 10/25 | ST. LOUIS | T | 4-4 | 2-3-4 | 49 | 01/25 | HARTFORD | L | 5-6 | 17-23-9 |
| 10 | 10/28 | WINNIPEG | W | 7-6 | 3-3-4 | 50 | 01/27 | EDMONTON | T | 3-3 | 17-23-10 |
| 11 | 10/31 | @ Hartford | T | 2-2 | 3-3-5 | 51 | 01/30 | @ Washington | L | 2-5 | 17-24-10 |
| 12 | 11/01 | TORONTO | W | 9-4 | 4-3-5 | 52 | 01/31 | TORONTO | L | 2-5 | 17-25-10 |
| 13 | 11/04 | LOS ANGELES | W | 5-4 | 5-3-5 | 53 | 02/03 | ST. LOUIS | W | 9-5 | 18-25-10 |
| 14 | 11/06 | @ Winnipeg | L | 3-4 | 5-4-5 | 54 | 02/04 | @ Detroit | L | 4-6 | 18-26-10 |
| 15 | 11/08 | CALGARY | W | 10-4 | 6-4-5 | 55 | 02/06 | @ Boston | W | 4-3 | 19-26-10 |
| 16 | 11/11 | DETROIT | T | 5-5 | 6-4-6 | 56 | 02/07 | MINNESOTA | W | 5-2 | 20-26-10 |
| 17 | 11/14 | @ Detroit | L | 3-6 | 6-5-6 | 57 | 02/11 | NY ISLANDERS | L | 2-8 | 20-27-10 |
| 18 | 11/15 | COLORADO | W | 10-0 | 7-5-6 | 58 | 02/13 | @ Toronto | W | 6-4 | 21-27-10 |
| 19 | 11/18 | BUFFALO | W | 4-3 | 8-5-6 | 59 | 02/15 | VANCOUVER | L | 1-4 | 21-28-10 |
| 20 | 11/21 | @ Minnesota | W | 6-4 | 9-5-6 | 60 | 02/17 | BUFFALO | L | 2-3 | 21-29-10 |
| 21 | 11/22 | MINNESOTA | T | 1-1 | 9-5-7 | 61 | 02/21 | QUEBEC | W | 5-3 | 22-29-10 |
| 22 | 11/25 | @ Vancouver | L | 2-6 | 9-6-7 | 62 | 02/23 | @ NY Islanders | L | 1-5 | 22-30-10 |
| 23 | 11/27 | @ Edmonton | L | 1-8 | 9-7-7 | 63 | 02/24 | @ NY Rangers | L | 4-6 | 22-31-10 |
| 24 | 11/28 | @ Calgary | T | 4-4 | 9-7-8 | 64 | 02/27 | @ Los Angeles | W | 5-3 | 23-31-10 |
| 25 | 12/02 | @ Colorado | L | 2-3 | 9-8-8 | 65 | 02/28 | @ Colorado | L | 3-5 | 23-32-10 |
| 26 | 12/05 | @ Los Angeles | W | 3-2 | 10-8-8 | 66 | 03/03 | WINNIPEG | L | 2-4 | 23-33-10 |
| 27 | 12/09 | WASHINGTON | W | 7-3 | 11-8-8 | 67 | 03/06 | PHILADELPHIA | W | 4-1 | 24-33-10 |
| 28 | 12/12 | @ Minnesota | L | 3-6 | 11-9-8 | 68 | 03/07 | BOSTON | W | 5-1 | 25-33-10 |
| 29 | 12/13 | HARTFORD | W | 8-3 | 12-9-8 | 69 | 03/10 | @ Toronto | W | 7-6 | 26-33-10 |
| 30 | 12/16 | WINNIPEG | T | 3-3 | 12-9-9 | 70 | 03/11 | @ Montreal | L | 0-4 | 26-34-10 |
| 31 | 12/19 | @ Washington | W | 6-4 | 13-9-9 | 71 | 03/13 | @ Quebec | L | 3-9 | 26-35-10 |
| 32 | 12/20 | TORONTO | L | 1-3 | 13-10-9 | 72 | 03/18 | @ Philadelphia | T | 4-4 | 26-35-11 |
| 33 | 12/23 | PHILADELPHIA | L | 6-7 | 13-11-9 | 73 | 03/20 | @ Detroit | W | 4-3 | 27-35-11 |
| 34 | 12/26 | @ Winnipeg | W | 3-2 | 14-11-9 | 74 | 03/22 | @ Toronto | L | 5-8 | 27-36-11 |
| 35 | 12/27 | ST. LOUIS | L | 3-4 | 14-12-9 | 75 | 03/24 | DETROIT | W | 6-4 | 28-36-11 |
| 36 | 12/29 | @ Quebec | L | 1-8 | 14-13-9 | 76 | 03/27 | @ Pittsburgh | T | 3-3 | 28-36-12 |
| 37 | 12/30 | @ Montreal | L | 3-6 | 14-14-9 | 77 | 03/28 | ST. LOUIS | L | 3-8 | 28-37-12 |
| 38 | 01/02 | @ NY Islanders | L | 3-5 | 14-15-9 | 78 | 03/31 | NY RANGERS | L | 1-4 | 28-38-12 |
| 39 | 01/03 | DETROIT | W | 4-3 | 15-15-9 | 79 | 04/01 | @ St. Louis | W | 7-4 | 29-38-12 |
| 40 | 01/06 | PITTSBURGH | W | 6-3 | 16-15-9 | 80 | 04/04 | MINNESOTA | W | 4-3 | 30-38-12 |

| PLAYER | GP | G | A | PTS | PIM | PLAYER | GP | G | A | PTS | PIM |
|------------------|----|----|----|-----|-----|---------------------|----|---|---|-----|-----|
| SAVARD, DENIS | 80 | 32 | 87 | 119 | 82 | LUDZIK, STEVE | 8 | 2 | 1 | 3 | 2 |
| WILSON, DOUG | 76 | 39 | 46 | 85 | 54 | ROBIDOUX, FLORENT | 4 | 1 | 2 | 3 | 0 |
| LYSIAK, TOM | 71 | 32 | 50 | 82 | 84 | ZAHARKO, MILES | 15 | 1 | 2 | 3 | 18 |
| SECORD, AL | 80 | 44 | 31 | 75 | 303 | FEAMSTER, DAVE | 29 | 0 | 2 | 2 | 29 |
| HIGGINS, TIM | 74 | 20 | 30 | 50 | 85 | ESPOSITO, TONY | 52 | 0 | 2 | 2 | 0 |
| MULVEY, GRANT | 73 | 30 | 19 | 49 | 141 | MARKS, JOHN | 13 | 1 | 0 | 1 | 7 |
| PRESTON, RICH | 75 | 15 | 28 | 43 | 30 | BANNERMAN, MURRAY | 28 | 0 | 1 | 1 | 0 |
| CROSSMAN, DOUG | 70 | 12 | 28 | 40 | 24 | MURRAY, TROY | 1 | 0 | 0 | 0 | 0 |
| KERR, REG | 59 | 11 | 28 | 39 | 39 | TANTI, TONY | 2 | 0 | 0 | 0 | 0 |
| RUSKOWSKI, TERRY | 60 | 7 | 30 | 37 | 120 | LARMER, STEVE | 3 | 0 | 0 | 0 | 0 |
| SUTTER, DARRYL | 40 | 23 | 12 | 35 | 31 | SKORODENSKI, WARREN | 1 | 0 | 0 | 0 | 0 |
| BULLEY, TED | 59 | 12 | 18 | 30 | 120 | | | | | | |
| MURRAY, BOB | 45 | 8 | 22 | 30 | 48 | | | | | | |
| MARSH, PETER | 57 | 10 | 18 | 28 | 47 | | | | | | |
| BROWN, KEITH | 33 | 4 | 20 | 24 | 26 | | | | | | |
| GARDNER, BILL | 69 | 8 | 15 | 23 | 20 | | | | | | |
| HUTCHISON, DAVE | 66 | 5 | 18 | 23 | 246 | | | | | | |
| FOX, GREG | 79 | 2 | 19 | 21 | 137 | | | | | | |
| SHARPLEY, GLEN | 36 | 9 | 7 | 16 | 11 | | | | | | |
| PATERSON, RICK | 48 | 4 | 7 | 11 | 8 | | | | | | |
| DUPONT, JEROME | 34 | 0 | 4 | 4 | 51 | | | | | | |

| GOALIES | GP | W | L | T | MINS | GA | SO | AVG |
|---------------------|----|----|----|---|------|-----|----|------|
| ESPOSITO, TONY | 52 | 19 | 25 | 8 | 3069 | 231 | 1 | 4.52 |
| BANNERMAN, MURRAY | 29 | 11 | 12 | 4 | 1671 | 116 | 1 | 4.17 |
| SKORODENSKI, WARREN | 1 | 0 | 1 | 0 | 60 | 5 | 0 | 5 |





HISTORY OF THE BLACKHAWKS

1982-83 CHICAGO BLACKHAWKS 47-23-10, 104 POINTS, 1ST NORRIS DIVISION

| GM | DATE | OPPONENT | RESULT | RECORD | GM | DATE | OPPONENT | RESULT | RECORD | | |
|----|-------|----------------|--------|--------|--------|------|----------|----------------|--------|------|----------|
| 1 | 10/06 | TORONTO | T | 3-3 | 0-0-1 | 41 | 01/05 | BOSTON | L | 1-4 | 26-9-6 |
| 2 | 10/09 | @ Montreal | W | 8-7 | 1-0-1 | 42 | 01/08 | @ Minnesota | L | 1-4 | 26-10-6 |
| 3 | 10/10 | WINNIPEG | L | 3-5 | 1-1-1 | 43 | 01/09 | MINNESOTA | W | 6-3 | 27-10-6 |
| 4 | 10/13 | ST. LOUIS | W | 6-4 | 2-1-1 | 44 | 01/12 | EDMONTON | L | 4-10 | 27-11-6 |
| 5 | 10/16 | @ Toronto | W | 3-2 | 3-1-1 | 45 | 01/15 | @ Philadelphia | T | 4-4 | 27-11-7 |
| 6 | 10/17 | DETROIT | W | 6-4 | 4-1-1 | 46 | 01/16 | DETROIT | W | 4-2 | 28-11-7 |
| 7 | 10/20 | BUFFALO | W | 4-0 | 5-1-1 | 47 | 01/19 | WASHINGTON | L | 4-6 | 28-12-7 |
| 8 | 10/23 | @ St. Louis | L | 4-5 | 5-2-1 | 48 | 01/22 | @ Toronto | W | 3-2 | 29-12-7 |
| 9 | 10/24 | NY ISLANDERS | W | 4-2 | 6-2-1 | 49 | 01/23 | HARTFORD | W | 4-2 | 30-12-7 |
| 10 | 10/27 | @ Edmonton | T | 4-4 | 6-2-2 | 50 | 01/26 | VANCOUVER | L | 1-5 | 30-13-7 |
| 11 | 10/29 | @ Vancouver | T | 2-2 | 6-2-3 | 51 | 01/28 | @ Buffalo | L | 2-6 | 30-14-7 |
| 12 | 10/30 | @ Los Angeles | T | 5-5 | 6-2-4 | 52 | 01/30 | @ NY Rangers | W | 5-4 | 31-14-7 |
| 13 | 11/03 | WASHINGTON | T | 3-3 | 6-2-5 | 53 | 02/01 | @ St. Louis | W | 5-0 | 32-14-7 |
| 14 | 11/07 | TORONTO | W | 7-3 | 7-2-5 | 54 | 02/02 | PITTSBURGH | W | 7-4 | 33-14-7 |
| 15 | 11/10 | MONTREAL | W | 6-3 | 8-2-5 | 55 | 02/05 | DETROIT | W | 4-3 | 34-14-7 |
| 16 | 11/13 | @ Detroit | W | 3-2 | 9-2-5 | 56 | 02/06 | NY RANGERS | W | 4-1 | 35-14-7 |
| 17 | 11/14 | MINNESOTA | W | 5-4 | 10-2-5 | 57 | 02/09 | NEW JERSEY | W | 5-4 | 36-14-7 |
| 18 | 11/17 | NEW JERSEY | W | 5-3 | 11-2-5 | 58 | 02/12 | @ Minnesota | L | 4-5 | 36-15-7 |
| 19 | 11/20 | @ NY Islanders | L | 4-5 | 11-3-5 | 59 | 02/13 | QUEBEC | L | 4-5 | 36-16-7 |
| 20 | 11/21 | DETROIT | W | 3-0 | 12-3-5 | 60 | 02/16 | CALGARY | W | 5-3 | 37-16-7 |
| 21 | 11/24 | @ Winnipeg | W | 7-5 | 13-3-5 | 61 | 02/19 | @ Hartford | W | 4-2 | 38-16-7 |
| 22 | 11/26 | @ Hartford | W | 4-3 | 14-3-5 | 62 | 02/23 | NY ISLANDERS | T | 4-4 | 38-16-8 |
| 23 | 11/27 | @ Quebec | W | 3-1 | 15-3-5 | 63 | 02/26 | @ Minnesota | T | 4-4 | 38-16-9 |
| 24 | 11/29 | @ New Jersey | W | 3-1 | 16-3-5 | 64 | 02/27 | MINNESOTA | L | 1-2 | 38-17-9 |
| 25 | 12/01 | @ Pittsburgh | W | 4-2 | 17-3-5 | 65 | 03/02 | LOS ANGELES | W | 5-3 | 39-17-9 |
| 26 | 12/04 | @ Washington | L | 2-4 | 17-4-5 | 66 | 03/05 | @ Boston | L | 3-6 | 39-18-9 |
| 27 | 12/05 | @ Buffalo | T | 3-3 | 17-4-6 | 67 | 03/06 | MONTREAL | W | 5-4 | 40-18-9 |
| 28 | 12/08 | NY RANGERS | W | 7-2 | 18-4-6 | 68 | 03/08 | @ Philadelphia | W | 4-1 | 41-18-9 |
| 29 | 12/11 | @ Boston | L | 2-4 | 18-5-6 | 69 | 03/10 | @ Detroit | L | 2-4 | 41-19-9 |
| 30 | 12/12 | QUEBEC | W | 7-3 | 19-5-6 | 70 | 03/12 | @ Toronto | L | 2-4 | 41-20-9 |
| 31 | 12/15 | WINNIPEG | W | 10-3 | 20-5-6 | 71 | 03/13 | @ Pittsburgh | W | 4-3 | 42-20-9 |
| 32 | 12/18 | @ Toronto | W | 8-5 | 21-5-6 | 72 | 03/16 | ST. LOUIS | W | 4-1 | 43-20-9 |
| 33 | 12/19 | LOS ANGELES | W | 6-4 | 22-5-6 | 73 | 03/20 | TORONTO | W | 7-3 | 44-20-9 |
| 34 | 12/22 | TORONTO | W | 4-3 | 23-5-6 | 74 | 03/21 | @ Minnesota | L | 3-4 | 44-21-9 |
| 35 | 12/26 | ST. LOUIS | W | 7-4 | 24-5-6 | 75 | 03/24 | @ Calgary | L | 5-6 | 44-22-9 |
| 36 | 12/28 | @ Calgary | L | 2-3 | 24-6-6 | 76 | 03/25 | @ Vancouver | T | 3-3 | 44-22-10 |
| 37 | 12/29 | @ Edmonton | W | 8-6 | 25-6-6 | 77 | 03/27 | DETROIT | W | 6-0 | 45-22-10 |
| 38 | 12/31 | @ Detroit | L | 1-4 | 25-7-6 | 78 | 03/30 | MINNESOTA | W | 5-0 | 46-22-10 |
| 39 | 01/02 | PHILADELPHIA | L | 1-3 | 25-8-6 | 79 | 04/02 | @ St. Louis | L | 2-4 | 46-23-10 |
| 40 | 01/04 | @ St. Louis | W | 4-2 | 26-8-6 | 80 | 04/03 | ST. LOUIS | W | 7-2 | 47-23-10 |

| PLAYER | GP | G | A | PTS | PIM |
|------------------|----|----|----|-----|-----|
| SAVARD, DENIS | 78 | 35 | 86 | 121 | 99 |
| LARMER, STEVE | 80 | 43 | 47 | 90 | 28 |
| SECORD, AL | 80 | 54 | 32 | 86 | 180 |
| WILSON, DOUG | 74 | 18 | 51 | 69 | 58 |
| SUTTER, DARRYL | 80 | 31 | 30 | 61 | 53 |
| LYSIAK, TOM | 61 | 23 | 38 | 61 | 27 |
| PRESTON, RICH | 79 | 25 | 28 | 53 | 64 |
| CROSSMAN, DOUG | 80 | 13 | 40 | 53 | 46 |
| GARDNER, BILL | 77 | 15 | 25 | 40 | 12 |
| MURRAY, BOB | 79 | 7 | 32 | 39 | 73 |
| BROWN, KEITH | 50 | 4 | 27 | 31 | 20 |
| LUDZIK, STEVE | 66 | 6 | 19 | 25 | 63 |
| HIGGINS, TIM | 64 | 14 | 9 | 23 | 63 |
| PATERSON, RICK | 79 | 14 | 9 | 23 | 14 |
| MARSH, PETER | 68 | 6 | 14 | 20 | 55 |
| FRASER, CURT | 38 | 6 | 13 | 19 | 77 |
| FEAMSTER, DAVE | 78 | 6 | 12 | 18 | 69 |
| MURRAY, TROY | 54 | 8 | 8 | 16 | 27 |
| CYR, DENIS | 41 | 7 | 8 | 15 | 2 |
| FOX, GREG | 76 | 0 | 12 | 12 | 81 |
| O'CALLAHAN, JACK | 39 | 0 | 11 | 11 | 46 |
| FIDLER, MIKE | 4 | 2 | 1 | 3 | 4 |

| PLAYER | GP | G | A | PTS | PIM |
|-------------------|----|---|---|-----|-----|
| RUSKOWSKI, TERRY | 5 | 0 | 2 | 2 | 12 |
| TANTI, TONY | 1 | 1 | 0 | 1 | 0 |
| BANNERMAN, MURRAY | 41 | 0 | 1 | 1 | 2 |
| ESPOSITO, TONY | 39 | 0 | 0 | 0 | 0 |
| DUPOST, JEROME | 1 | 0 | 0 | 0 | 0 |
| MULVEY, GROSS | 3 | 0 | 0 | 0 | 0 |

| GOALIES | GP | W | L | T | MINs | GA | SO | AVG |
|-------------------|----|----|----|---|------|-----|----|------|
| ESPOSITO, TONY | 39 | 23 | 11 | 5 | 2340 | 135 | 1 | 3.46 |
| BANNERMAN, MURRAY | 41 | 24 | 12 | 5 | 2460 | 127 | 4 | 3.1 |



HISTORY OF THE BLACKHAWKS

1983-84 CHICAGO BLACKHAWKS 30-42-8, 68 POINTS, 4TH NORRIS DIVISION

| GM | DATE | OPPONENT | RESULT | RECORD | GM | DATE | OPPONENT | RESULT | RECORD |
|----|-------|----------------|--------|---------|----|-------|----------------|--------|---------|
| 1 | 10/05 | ST. LOUIS | W 4-3 | 1-0-0 | 41 | 01/04 | TORONTO | W 5-1 | 16-22-3 |
| 2 | 10/08 | @ St. Louis | L 1-4 | 1-1-0 | 42 | 01/07 | @ NY Islanders | L 3-5 | 16-23-3 |
| 3 | 10/09 | DETROIT | W 6-4 | 2-1-0 | 43 | 01/08 | VANCOUVER | W 2-0 | 17-23-3 |
| 4 | 10/12 | VANCOUVER | W 2-1 | 3-1-0 | 44 | 01/11 | EDMONTON | L 3-5 | 17-24-3 |
| 5 | 10/15 | @ Toronto | L 8-10 | 3-2-0 | 45 | 01/14 | @ Toronto | T 2-2 | 17-24-4 |
| 6 | 10/16 | MINNESOTA | W 4-3 | 4-2-0 | 46 | 01/15 | PITTSBURGH | W 2-0 | 18-24-4 |
| 7 | 10/19 | NEW JERSEY | W 6-3 | 5-2-0 | 47 | 01/18 | NY ISLANDERS | L 1-9 | 18-25-4 |
| 8 | 10/22 | @ St. Louis | L 1-2 | 5-3-0 | 48 | 01/20 | @ Washington | L 3-5 | 18-26-4 |
| 9 | 10/23 | CALGARY | W 7-4 | 6-3-0 | 49 | 01/21 | @ Quebec | T 4-4 | 18-26-5 |
| 10 | 10/25 | BOSTON | W 5-1 | 7-3-0 | 50 | 01/23 | @ Toronto | W 6-2 | 19-26-5 |
| 11 | 10/27 | PITTSBURGH | L 2-4 | 7-4-0 | 51 | 01/25 | MINNESOTA | L 3-5 | 19-27-5 |
| 12 | 10/30 | HARTFORD | W 6-1 | 8-4-0 | 52 | 01/28 | @ Minnesota | W 4-2 | 20-27-5 |
| 13 | 11/03 | @ Detroit | L 4-7 | 8-5-0 | 53 | 01/29 | PHILADELPHIA | T 5-5 | 20-27-6 |
| 14 | 11/05 | @ Minnesota | L 5-10 | 8-6-0 | 54 | 02/01 | TORONTO | W 7-2 | 21-27-6 |
| 15 | 11/06 | @ New Jersey | L 3-6 | 8-7-0 | 55 | 02/03 | @ Winnipeg | L 3-7 | 21-28-6 |
| 16 | 11/09 | MONTREAL | L 0-3 | 8-8-0 | 56 | 02/05 | HARTFORD | L 3-4 | 21-29-6 |
| 17 | 11/12 | @ Hartford | L 1-6 | 8-9-0 | 57 | 02/08 | @ Los Angeles | L 0-1 | 21-30-6 |
| 18 | 11/13 | EDMONTON | W 5-3 | 9-9-0 | 58 | 02/11 | @ St. Louis | T 1-1 | 21-30-7 |
| 19 | 11/16 | ST. LOUIS | W 4-3 | 10-9-0 | 59 | 02/12 | CALGARY | L 4-6 | 21-31-7 |
| 20 | 11/19 | @ Montreal | T 5-5 | 10-9-1 | 60 | 02/15 | QUEBEC | W 5-2 | 22-31-7 |
| 21 | 11/20 | MINNESOTA | L 3-4 | 10-10-1 | 61 | 02/18 | @ Detroit | L 0-6 | 22-32-7 |
| 22 | 11/23 | @ Washington | T 2-2 | 10-10-2 | 62 | 02/19 | ST. LOUIS | W 6-5 | 23-32-7 |
| 23 | 11/25 | @ Buffalo | L 2-5 | 10-11-2 | 63 | 02/22 | WASHINGTON | W 4-2 | 24-32-7 |
| 24 | 11/26 | @ NY Islanders | L 3-9 | 10-12-2 | 64 | 02/25 | @ Pittsburgh | T 3-3 | 24-32-8 |
| 25 | 11/29 | @ New Jersey | L 2-3 | 10-13-2 | 65 | 02/26 | DETROIT | L 2-4 | 24-33-8 |
| 26 | 11/30 | @ NY Rangers | W 4-0 | 11-13-2 | 66 | 02/29 | BUFFALO | W 4-3 | 25-33-8 |
| 27 | 12/03 | @ Quebec | L 2-3 | 11-14-2 | 67 | 03/03 | @ Minnesota | L 3-6 | 25-34-8 |
| 28 | 12/07 | BUFFALO | W 4-2 | 12-14-2 | 68 | 03/04 | TORONTO | W 5-4 | 26-34-8 |
| 29 | 12/08 | @ Philadelphia | L 2-3 | 12-15-2 | 69 | 03/07 | @ Edmonton | L 4-7 | 26-35-8 |
| 30 | 12/11 | DETROIT | W 4-2 | 13-15-2 | 70 | 03/09 | @ Vancouver | L 3-4 | 26-36-8 |
| 31 | 12/13 | @ St. Louis | L 1-4 | 13-16-2 | 71 | 03/11 | @ Los Angeles | L 3-4 | 26-37-8 |
| 32 | 12/14 | LOS ANGELES | L 5-6 | 13-17-2 | 72 | 03/14 | @ Winnipeg | L 4-6 | 26-38-8 |
| 33 | 12/17 | @ Boston | W 5-2 | 14-17-2 | 73 | 03/16 | @ Calgary | L 5-6 | 26-39-8 |
| 34 | 12/18 | BOSTON | L 1-5 | 14-18-2 | 74 | 03/19 | @ Montreal | L 1-2 | 26-40-8 |
| 35 | 12/21 | PHILADELPHIA | T 3-3 | 14-18-3 | 75 | 03/21 | WINNIPEG | W 6-2 | 27-40-8 |
| 36 | 12/23 | @ NY Rangers | L 2-3 | 14-19-3 | 76 | 03/24 | @ Toronto | L 3-7 | 27-41-8 |
| 37 | 12/26 | ST. LOUIS | W 3-1 | 15-19-3 | 77 | 03/25 | TORONTO | W 5-4 | 28-41-8 |
| 38 | 12/28 | NY RANGERS | L 4-7 | 15-20-3 | 78 | 03/28 | MINNESOTA | L 3-6 | 28-42-8 |
| 39 | 12/31 | @ Detroit | L 3-4 | 15-21-3 | 79 | 03/31 | @ Detroit | W 4-2 | 29-42-8 |
| 40 | 01/02 | @ Minnesota | L 5-6 | 15-22-3 | 80 | 04/01 | DETROIT | W 4-3 | 30-42-8 |

| PLAYER | GP | G | A | PTS | PIM | PLAYER | GP | G | A | PTS | PIM |
|-------------------|----|----|----|-----|-----|-------------------|----|---|---|-----|-----|
| SAVARD, DENIS | 75 | 37 | 57 | 94 | 71 | ESPOSITO, TONY | 18 | 0 | 3 | 3 | 0 |
| LARMER, STEVE | 80 | 35 | 40 | 75 | 34 | ANHOLT, DARRELL | 1 | 0 | 0 | 0 | 0 |
| WILSON, DOUG | 66 | 13 | 45 | 58 | 64 | CAMAZZOLA, JIM | 1 | 0 | 0 | 0 | 0 |
| GARDNER, BILL | 79 | 27 | 21 | 48 | 12 | CASSIDY, BRUCE | 1 | 0 | 0 | 0 | 0 |
| MURRAY, BOB | 78 | 11 | 37 | 48 | 78 | FRAWLEY, DAN | 3 | 0 | 0 | 0 | 0 |
| LYSIAK, TOM | 54 | 17 | 30 | 47 | 35 | PELENSKY, PERRY | 4 | 0 | 0 | 0 | 5 |
| SUTTER, DARRYL | 59 | 20 | 20 | 40 | 44 | JANE CYK, BOB | 8 | 0 | 0 | 0 | 2 |
| BROWN, KEITH | 74 | 10 | 25 | 35 | 94 | ROBIDOUX, FLORENT | 9 | 0 | 0 | 0 | 0 |
| WILSON, BEHN | 59 | 10 | 22 | 32 | 143 | | | | | | |
| MURRAY, TROY | 61 | 15 | 15 | 30 | 45 | | | | | | |
| LUOZIK, STEVE | 80 | 9 | 20 | 29 | 73 | | | | | | |
| PRESTON, RICH | 75 | 10 | 18 | 28 | 50 | | | | | | |
| CYR, DENIS | 46 | 12 | 13 | 25 | 19 | | | | | | |
| LARMER, JEFF | 36 | 9 | 13 | 22 | 20 | | | | | | |
| FRASER, CURT | 29 | 5 | 12 | 17 | 26 | | | | | | |
| O'CALLAHAN, JACK | 70 | 4 | 13 | 17 | 67 | | | | | | |
| PATERSON, RICK | 72 | 7 | 6 | 13 | 41 | | | | | | |
| FEAMSTER, DAVE | 46 | 6 | 7 | 13 | 42 | | | | | | |
| YAREMCHUK, KEN | 47 | 6 | 7 | 13 | 19 | | | | | | |
| MARSH, PETER | 43 | 4 | 6 | 10 | 44 | | | | | | |
| SECORD, AL | 14 | 4 | 4 | 8 | 77 | | | | | | |
| HIGGINS, TIM | 32 | 1 | 4 | 5 | 21 | | | | | | |
| FOX, GREG | 24 | 0 | 5 | 5 | 31 | | | | | | |
| DIETRICH, DON | 17 | 0 | 5 | 5 | 0 | | | | | | |
| BOYD, RANDY | 23 | 0 | 4 | 4 | 16 | | | | | | |
| McMURCHY, TOM | 27 | 3 | 1 | 4 | 42 | | | | | | |
| DUPONT, JEROME | 36 | 2 | 2 | 4 | 116 | | | | | | |
| BANNERMAN, MURRAY | 56 | 0 | 4 | 4 | 17 | | | | | | |

| GOALIES | GP | W | L | T | MINS | GA | SO | AVG |
|-------------------|----|----|----|---|------|-----|----|------|
| BANNERMAN, MURRAY | 56 | 23 | 29 | 4 | 3335 | 188 | 2 | 3.38 |
| ESPOSITO, TONY | 18 | 5 | 10 | 3 | 1095 | 88 | 1 | 4.82 |
| JANE CYK, BOB | 8 | 2 | 3 | 1 | 412 | 28 | 0 | 4.08 |



HISTORY




HISTORY OF THE BLACKHAWKS

1984-85 CHICAGO BLACKHAWKS 38-35-7, 83 POINTS, 2ND NORRIS DIVISION

| GM | DATE | OPPONENT | RESULT | RECORD | GM | DATE | OPPONENT | RESULT | RECORD | | |
|----|-------|----------------|--------|--------|---------|------|----------|----------------|--------|-----|---------|
| 1 | 10/11 | DETROIT | W | 7-3 | 1-0-0 | 41 | 01/09 | MINNESOTA | W | 4-3 | 19-19-3 |
| 2 | 10/13 | @ NY Islanders | L | 6-7 | 1-1-0 | 42 | 01/10 | @ Philadelphia | L | 1-6 | 19-20-3 |
| 3 | 10/14 | WASHINGTON | L | 3-5 | 1-2-0 | 43 | 01/13 | NY ISLANDERS | L | 5-6 | 19-21-3 |
| 4 | 10/17 | ST. LOUIS | W | 4-3 | 2-2-0 | 44 | 01/16 | WINNIPEG | W | 6-3 | 20-21-3 |
| 5 | 10/20 | @ Detroit | L | 4-7 | 2-3-0 | 45 | 01/18 | @ Buffalo | L | 3-4 | 20-22-3 |
| 6 | 10/21 | LOS ANGELES | W | 5-2 | 3-0-0 | 46 | 01/19 | @ Pittsburgh | L | 4-5 | 20-23-3 |
| 7 | 10/24 | VANCOUVER | W | 9-3 | 4-0-0 | 47 | 01/21 | MINNESOTA | W | 7-2 | 21-23-3 |
| 8 | 10/27 | @ St. Louis | W | 5-4 | 5-0-0 | 48 | 01/23 | WASHINGTON | L | 2-3 | 21-24-3 |
| 9 | 10/28 | HARTFORD | L | 1-4 | 5-0-0 | 49 | 01/26 | @ Toronto | W | 5-2 | 22-24-3 |
| 10 | 10/30 | @ Minnesota | T | 5-5 | 5-1-0 | 50 | 01/27 | TORONTO | L | 2-6 | 22-25-3 |
| 11 | 11/02 | @ Edmonton | L | 2-4 | 5-5-1 | 51 | 01/30 | WINNIPEG | L | 3-6 | 22-26-3 |
| 12 | 11/03 | @ Vancouver | L | 4-6 | 5-6-1 | 52 | 02/02 | @ St. Louis | L | 1-5 | 22-27-3 |
| 13 | 11/05 | @ Los Angeles | W | 3-2 | 6-6-1 | 53 | 02/03 | ST. LOUIS | L | 4-6 | 22-28-3 |
| 14 | 11/07 | @ Calgary | W | 5-3 | 7-6-1 | 54 | 02/06 | TORONTO | W | 3-2 | 23-28-3 |
| 15 | 11/10 | @ Toronto | T | 4-4 | 7-6-2 | 55 | 02/09 | @ Boston | W | 6-5 | 24-28-3 |
| 16 | 11/14 | NY RANGERS | W | 6-4 | 8-6-2 | 56 | 02/10 | BOSTON | W | 4-3 | 25-28-3 |
| 17 | 11/17 | @ Hartford | W | 7-0 | 9-6-2 | 57 | 02/14 | PITTSBURGH | W | 5-4 | 26-28-3 |
| 18 | 11/18 | QUEBEC | L | 3-5 | 9-7-2 | 58 | 02/16 | @ Detroit | L | 4-7 | 26-29-3 |
| 19 | 11/20 | @ Quebec | L | 2-3 | 9-8-2 | 59 | 02/17 | DETROIT | T | 4-4 | 26-29-4 |
| 20 | 11/22 | @ Montreal | L | 2-3 | 9-9-2 | 60 | 02/20 | MONTREAL | W | 3-2 | 27-29-4 |
| 21 | 11/24 | @ Boston | W | 2-1 | 10-9-2 | 61 | 02/22 | @ Minnesota | L | 1-4 | 27-30-4 |
| 22 | 11/25 | @ Washington | L | 0-5 | 10-10-2 | 62 | 02/24 | DETROIT | W | 3-2 | 28-30-4 |
| 23 | 11/27 | @ Philadelphia | L | 2-4 | 10-11-2 | 63 | 02/25 | @ Toronto | W | 4-3 | 29-30-4 |
| 24 | 11/29 | @ Pittsburgh | W | 6-3 | 11-11-2 | 64 | 02/27 | NEW JERSEY | W | 6-3 | 30-30-4 |
| 25 | 12/01 | @ New Jersey | W | 5-3 | 12-11-2 | 65 | 03/02 | @ St. Louis | T | 4-4 | 30-30-5 |
| 26 | 12/05 | LOS ANGELES | T | 5-5 | 12-11-3 | 66 | 03/03 | ST. LOUIS | W | 5-2 | 31-30-5 |
| 27 | 12/08 | @ Detroit | L | 4-5 | 12-12-3 | 67 | 03/06 | @ Minnesota | W | 5-4 | 32-30-5 |
| 28 | 12/09 | TORONTO | W | 7-2 | 13-12-3 | 68 | 03/08 | @ Buffalo | L | 2-7 | 32-31-5 |
| 29 | 12/12 | DETROIT | W | 5-1 | 14-12-3 | 69 | 03/10 | MINNESOTA | L | 2-3 | 32-32-5 |
| 30 | 12/15 | @ Minnesota | W | 5-3 | 15-12-3 | 70 | 03/11 | @ NY Rangers | W | 4-3 | 33-32-5 |
| 31 | 12/16 | MINNESOTA | L | 3-5 | 15-13-3 | 71 | 03/13 | NY ISLANDERS | L | 3-4 | 33-33-5 |
| 32 | 12/19 | BUFFALO | L | 3-6 | 15-14-3 | 72 | 03/17 | @ Vancouver | W | 6-4 | 34-33-5 |
| 33 | 12/21 | TORONTO | W | 4-3 | 16-14-3 | 73 | 03/20 | @ Edmonton | L | 4-6 | 34-34-5 |
| 34 | 12/23 | QUEBEC | L | 2-3 | 16-15-3 | 74 | 03/22 | @ Calgary | W | 3-1 | 35-34-5 |
| 35 | 12/26 | @ St. Louis | L | 3-4 | 16-16-3 | 75 | 03/27 | PHILADELPHIA | W | 5-2 | 36-34-5 |
| 36 | 12/29 | @ Toronto | W | 5-4 | 17-16-3 | 76 | 03/29 | @ Winnipeg | T | 5-5 | 36-34-6 |
| 37 | 12/30 | CALGARY | L | 2-5 | 17-17-3 | 77 | 03/31 | EDMONTON | L | 3-7 | 36-35-6 |
| 38 | 01/02 | MONTREAL | W | 3-2 | 18-17-3 | 78 | 04/03 | NEW JERSEY | W | 5-0 | 37-35-6 |
| 39 | 01/05 | @ Hartford | L | 3-4 | 18-18-3 | 79 | 04/06 | @ Detroit | T | 2-2 | 37-35-7 |
| 40 | 01/06 | ST. LOUIS | L | 2-3 | 18-19-3 | 80 | 04/07 | NY RANGERS | W | 3-1 | 38-35-7 |

| PLAYER | GP | G | A | PTS | PIM | PLAYER | GP | G | A | PTS | PIM |
|------------------|----|----|----|-----|-----|---------------------|----|---|---|-----|-----|
| SAVARD, DENIS | 79 | 38 | 67 | 105 | 56 | MC MURCHY, TOM | 15 | 1 | 2 | 3 | 13 |
| LARMER, STEVE | 80 | 46 | 40 | 86 | 16 | PRE SLEY, WAYNE | 3 | 0 | 1 | 1 | 0 |
| WILSON, DOUG | 78 | 22 | 54 | 76 | 44 | BANNERMAN, MURRAY | 60 | 0 | 1 | 1 | 8 |
| MURRAY, TROY | 80 | 26 | 40 | 66 | 82 | BOYD, RANDY | 3 | 0 | 0 | 0 | 6 |
| GARDNER, BILL | 74 | 17 | 34 | 51 | 12 | LARMER, JEFF | 7 | 0 | 0 | 0 | 0 |
| FRASER, CURT | 73 | 25 | 25 | 50 | 109 | SKORODENSKI, WARREN | 27 | 0 | 0 | 0 | 2 |
| OLCZYK, ED | 70 | 20 | 30 | 50 | 67 | PANG, DARREN | 1 | 0 | 0 | 0 | 0 |
| LYSIAK, TOM | 74 | 16 | 30 | 46 | 13 | CLIFFORD, CHRIS | 1 | 0 | 0 | 0 | 0 |
| MURRAY, BOB | 80 | 5 | 38 | 43 | 56 | | | | | | |
| SUTTER, DARRYL | 49 | 20 | 18 | 38 | 12 | | | | | | |
| WILSON, BEHN | 76 | 10 | 23 | 33 | 185 | | | | | | |
| LUDZIK, STEVE | 79 | 11 | 20 | 31 | 86 | | | | | | |
| SECORD, AL | 51 | 15 | 11 | 26 | 193 | | | | | | |
| YAREMCHUK, KEN | 63 | 10 | 16 | 26 | 16 | | | | | | |
| BROWN, KEITH | 56 | 1 | 22 | 23 | 55 | | | | | | |
| PATERSON, RICK | 79 | 7 | 12 | 19 | 25 | | | | | | |
| O'CALLAHAN, JACK | 66 | 6 | 8 | 14 | 105 | | | | | | |
| DUPONT, JEROME | 55 | 3 | 10 | 13 | 105 | | | | | | |
| MAC MILLAN, BOB | 36 | 5 | 7 | 12 | 12 | | | | | | |
| FRAWLEY, DAN | 30 | 4 | 3 | 7 | 64 | | | | | | |
| BERGEVIN, MARC | 60 | 0 | 6 | 6 | 54 | | | | | | |
| FEAMSTER, DAVE | 16 | 1 | 3 | 4 | 14 | | | | | | |

| GOALIES | GP | W | L | T | MINS | GA | SO | AVG |
|---------------------|----|----|----|---|------|-----|----|------|
| BANNERMAN, MURRAY | 60 | 27 | 25 | 4 | 3371 | 215 | 0 | 3.83 |
| SKORODENSKI, WARREN | 27 | 11 | 9 | 3 | 1396 | 75 | 2 | 3.22 |
| PANG, DARREN | 1 | 0 | 1 | 0 | 60 | 4 | 0 | 4 |
| CLIFFORD, CHRIS | 1 | 0 | 0 | 0 | 20 | 0 | 0 | 0 |



1984-85 CHICAGO BLACKHAWKS
 COACH: Jack O'Callahan, Bill Stewart, Steve Wilson, Al Secord, assistant coaches: Cliff Green, Steve Scaife, Lou Pyle
 GENERAL MGR: L. B. King, GM: Bill Patterson, Mike Murphy, Steve Scaife, Mgr: Tom Lantz, Ed O'Brien, Dave Patterson, Bob Whittaker, Craig Wright
 HEAD COACH: L. B. King, Asst. Coach: Bill Stewart, Steve Wilson, Al Secord, Mgr: Tom Lantz, Ed O'Brien, Dave Patterson, Bob Whittaker, Craig Wright
 HEAD MGR: L. B. King, Asst. Mgr: Bill Patterson, Mike Murphy, Steve Wilson, Al Secord, Mgr: Tom Lantz, Ed O'Brien, Dave Patterson, Bob Whittaker, Craig Wright
 HEAD COACH: L. B. King, Asst. Coach: Bill Stewart, Steve Wilson, Al Secord, Mgr: Tom Lantz, Ed O'Brien, Dave Patterson, Bob Whittaker, Craig Wright

HISTORY

HISTORY OF THE BLACKHAWKS

1987-88 CHICAGO BLACKHAWKS 30-41-9, 69 POINTS, 3RD NORRIS DIVISION

| GM | DATE | OPPONENT | RESULT | RECORD | GM | DATE | OPPONENT | RESULT | RECORD | |
|----|-------|----------------|--------|--------|---------|------|----------|----------------|--------|---------|
| 1 | 10/08 | TORONTO | L | 5-7 | 0-1-0 | 41 | 01/08 | TORONTO | W 7-3 | 16-23-2 |
| 2 | 10/10 | @ Washington | L | 4-6 | 0-2-0 | 42 | 01/10 | LOS ANGELES | W 5-2 | 17-23-2 |
| 3 | 10/11 | PHILADELPHIA | W | 5-3 | 1-2-0 | 43 | 01/11 | @ NY Rangers | T 2-2 | 17-23-3 |
| 4 | 10/14 | ST. LOUIS | W | 5-3 | 2-2-0 | 44 | 01/13 | HARTFORD | W 2-1 | 18-23-3 |
| 5 | 10/17 | @ St. Louis | W | 3-2 | 3-2-0 | 45 | 01/16 | @ Quebec | L 1-4 | 18-24-3 |
| 6 | 10/18 | WINNIPEG | W | 4-4 | 4-2-0 | 46 | 01/17 | WASHINGTON | W 5-4 | 19-24-3 |
| 7 | 10/21 | @ Detroit | W | 5-1 | 5-2-0 | 47 | 01/20 | PITTSBURGH | L 3-8 | 19-25-3 |
| 8 | 10/23 | @ NY Rangers | L | 3-7 | 5-3-0 | 48 | 01/23 | @ Toronto | W 3-2 | 20-25-3 |
| 9 | 10/24 | @ Hartford | L | 3-5 | 5-4-0 | 49 | 01/24 | VANCOUVER | W 3-1 | 21-25-3 |
| 10 | 10/27 | @ NY Islanders | T | 4-4 | 5-4-1 | 50 | 01/26 | @ Detroit | W 6-4 | 22-25-3 |
| 11 | 10/31 | @ Toronto | L | 5-6 | 5-5-1 | 51 | 01/29 | @ New Jersey | L 2-3 | 22-26-3 |
| 12 | 11/01 | @ Buffalo | L | 3-5 | 5-6-1 | 52 | 01/30 | @ Pittsburgh | L 2-4 | 22-27-3 |
| 13 | 11/04 | MONTREAL | T | 4-4 | 5-6-2 | 53 | 02/01 | BOSTON | L 3-5 | 22-28-3 |
| 14 | 11/06 | @ Winnipeg | L | 3-6 | 5-7-2 | 54 | 02/03 | DETROIT | L 4-6 | 22-29-3 |
| 15 | 11/08 | MINNESOTA | W | 8-5 | 6-7-2 | 55 | 02/05 | @ Winnipeg | T 1-1 | 22-29-4 |
| 16 | 11/11 | DETROIT | W | 6-3 | 7-7-2 | 56 | 02/07 | @ Quebec | T 5-5 | 22-29-5 |
| 17 | 11/14 | @ Montreal | L | 0-3 | 7-8-2 | 57 | 02/12 | ST. LOUIS | W 4-3 | 23-29-5 |
| 18 | 11/15 | EDMONTON | W | 5-4 | 8-8-2 | 58 | 02/14 | BUFFALO | W 4-3 | 24-29-5 |
| 19 | 11/18 | MINNESOTA | W | 5-2 | 9-8-2 | 59 | 02/17 | DETROIT | L 3-4 | 24-30-5 |
| 20 | 11/20 | @ New Jersey | L | 2-5 | 9-9-2 | 60 | 02/20 | @ Detroit | L 1-6 | 24-31-5 |
| 21 | 11/22 | VANCOUVER | W | 3-2 | 10-9-2 | 61 | 02/21 | CALGARY | T 3-3 | 24-31-6 |
| 22 | 11/25 | @ Los Angeles | L | 4-6 | 10-10-2 | 62 | 02/24 | EDMONTON | W 6-4 | 25-31-6 |
| 23 | 11/27 | @ Edmonton | L | 3-4 | 10-11-2 | 63 | 02/25 | @ NY Islanders | T 1-1 | 25-31-7 |
| 24 | 11/30 | @ Calgary | L | 0-4 | 10-12-2 | 64 | 02/28 | PITTSBURGH | W 7-5 | 26-31-7 |
| 25 | 12/02 | @ St. Louis | L | 1-5 | 10-13-2 | 65 | 03/02 | HARTFORD | L 1-2 | 26-32-7 |
| 26 | 12/04 | @ Detroit | L | 0-12 | 10-14-2 | 66 | 03/05 | @ Minnesota | W 4-2 | 27-32-7 |
| 27 | 12/05 | @ Boston | L | 3-7 | 10-15-2 | 67 | 03/06 | DETROIT | L 3-4 | 27-33-7 |
| 28 | 12/09 | BUFFALO | L | 2-6 | 10-16-2 | 68 | 03/09 | TORONTO | W 4-3 | 28-33-7 |
| 29 | 12/12 | @ Washington | L | 1-2 | 10-17-2 | 69 | 03/12 | @ Toronto | L 4-6 | 28-34-7 |
| 30 | 12/13 | TORONTO | W | 5-1 | 11-17-2 | 70 | 03/13 | PHILADELPHIA | W 5-4 | 29-34-7 |
| 31 | 12/16 | @ Minnesota | W | 4-2 | 12-17-2 | 71 | 03/15 | @ St. Louis | T 7-7 | 29-34-8 |
| 32 | 12/19 | @ Toronto | W | 6-2 | 13-17-2 | 72 | 03/17 | @ Philadelphia | W 4-3 | 30-34-8 |
| 33 | 12/20 | BOSTON | L | 2-4 | 13-18-2 | 73 | 03/19 | @ Montreal | L 0-3 | 30-35-8 |
| 34 | 12/23 | NY ISLANDERS | W | 7-5 | 14-18-2 | 74 | 03/20 | ST. LOUIS | L 2-5 | 30-36-8 |
| 35 | 12/26 | ST. LOUIS | L | 4-5 | 14-19-2 | 75 | 03/23 | MINNESOTA | L 4-5 | 30-37-8 |
| 36 | 12/27 | @ St. Louis | L | 2-3 | 14-20-2 | 76 | 03/25 | @ Vancouver | L 2-3 | 30-38-8 |
| 37 | 12/30 | MINNESOTA | L | 4-6 | 14-21-2 | 77 | 03/26 | @ Los Angeles | L 5-9 | 30-39-8 |
| 38 | 12/31 | @ Minnesota | W | 4-1 | 15-21-2 | 78 | 03/28 | @ Minnesota | T 7-7 | 30-39-9 |
| 39 | 01/03 | CALGARY | L | 3-5 | 15-22-2 | 79 | 03/30 | NY RANGERS | L 3-4 | 30-40-9 |
| 40 | 01/06 | QUEBEC | L | 1-6 | 15-23-2 | 80 | 04/03 | NEW JERSEY | L 3-4 | 30-41-9 |

| PLAYER | GP | G | A | PTS | PIM | PLAYER | GP | G | A | PTS | PIM |
|------------------|----|----|----|-----|-----|----------------|----|---|---|-----|-----|
| SAVARD, DENIS | 80 | 44 | 87 | 131 | 95 | COCHRANE, GLEN | 72 | 1 | 8 | 9 | 204 |
| LARMER, STEVE | 80 | 41 | 48 | 89 | 42 | BERGEVIN, MARC | 58 | 1 | 6 | 7 | 83 |
| VAIVE, RICK | 76 | 43 | 26 | 69 | 108 | MANSON, DAVE | 54 | 1 | 6 | 7 | 185 |
| MURRAY, TROY | 79 | 22 | 36 | 58 | 96 | PANG, DARREN | 45 | 0 | 6 | 6 | 2 |
| *GRAHAM, DIRK | 42 | 17 | 19 | 36 | 32 | PLAYFAIR, JIM | 12 | 1 | 3 | 4 | 21 |
| WILSON, DOUG | 27 | 8 | 24 | 32 | 28 | MACKAY, DAVE | 23 | 1 | 3 | 4 | 71 |
| NOONAN, BRIAN | 77 | 10 | 20 | 30 | 44 | WATSON, BILL | 9 | 2 | 0 | 2 | 2 |
| WILSON, BEHN | 58 | 6 | 23 | 29 | 166 | LA VARRE, MARK | 18 | 1 | 1 | 2 | 25 |
| THOMAS, STEVE | 30 | 13 | 14 | 27 | 40 | MASON, BOB | 41 | 0 | 2 | 2 | 0 |
| MURRAY, BOB | 62 | 6 | 20 | 26 | 44 | GARDNER, BILL | 2 | 1 | 0 | 1 | 2 |
| PRESELY, WAYNE | 42 | 12 | 10 | 22 | 52 | PAYNTER, KENT | 2 | 0 | 0 | 0 | 2 |
| LUDZIK, STEVE | 73 | 6 | 15 | 21 | 40 | | | | | | |
| SAMPASS, EVERETT | 57 | 8 | 12 | 20 | 126 | | | | | | |
| NYLUND, GARY | 76 | 4 | 15 | 19 | 212 | | | | | | |
| VINCELETTE, DAN | 69 | 6 | 11 | 17 | 107 | | | | | | |
| SUTTER, DUANE | 37 | 7 | 9 | 16 | 70 | | | | | | |
| CASSIDY, BRUCE | 21 | 3 | 10 | 13 | 6 | | | | | | |
| MC GILL, BOB | 67 | 4 | 7 | 11 | 133 | | | | | | |
| STAPLETON, MIKE | 53 | 2 | 9 | 11 | 59 | | | | | | |
| #FRASER, CURT | 27 | 4 | 6 | 10 | 57 | | | | | | |
| YAWNEY, TRENT | 15 | 2 | 8 | 10 | 15 | | | | | | |
| WILSON, RIK | 14 | 4 | 5 | 9 | 6 | | | | | | |
| BROWN, KEITH | 24 | 3 | 6 | 9 | 45 | | | | | | |

| GOALIES | GP | W | L | T | MIN | GA | SO | AVG |
|--------------|----|----|----|---|------|-----|----|------|
| PANG, DARREN | 45 | 17 | 23 | 1 | 2548 | 163 | 0 | 3.84 |
| MASON, BOB | 41 | 13 | 18 | 8 | 2312 | 160 | 0 | 4.15 |



HISTORY



HISTORY OF THE BLACKHAWKS

1988-89 CHICAGO BLACKHAWKS 27-41-12, 66 POINTS, 4TH NORRIS DIVISION

| GM | DATE | OPPONENT | RESULT | RECORD | GM | DATE | OPPONENT | RESULT | RECORD |
|----|-------|----------------|--------|---------|----|-------|----------------|--------|----------|
| 1 | 10/06 | NY RANGERS | T 2-2 | 0-0-1 | 41 | 01/08 | NY ISLANDERS | W 3-2 | 11-25-5 |
| 2 | 10/08 | @ Toronto | L 4-7 | 0-1-1 | 42 | 01/11 | DETROIT | T 2-2 | 11-25-6 |
| 3 | 10/09 | TORONTO | L 4-8 | 0-2-1 | 43 | 01/12 | @ Buffalo | L 5-6 | 11-26-6 |
| 4 | 10/12 | WINNIPEG | W 10-1 | 1-2-1 | 44 | 01/14 | @ NY Islanders | W 5-3 | 12-26-6 |
| 5 | 10/15 | @ Hartford | L 5-7 | 1-3-1 | 45 | 01/16 | EDMONTON | T 2-2 | 12-26-7 |
| 6 | 10/16 | BOSTON | L 3-10 | 1-4-1 | 46 | 01/18 | NY RANGERS | L 4-6 | 12-27-7 |
| 7 | 10/18 | @ Detroit | L 3-4 | 1-5-1 | 47 | 01/20 | @ Detroit | W 3-2 | 13-27-7 |
| 8 | 10/20 | @ St. Louis | L 0-2 | 1-6-1 | 48 | 01/21 | @ St. Louis | L 2-4 | 13-28-7 |
| 9 | 10/22 | @ Pittsburgh | L 4-7 | 1-7-1 | 49 | 01/24 | @ Vancouver | W 4-2 | 14-28-7 |
| 10 | 10/25 | @ Quebec | W 7-4 | 2-7-1 | 50 | 01/25 | @ Edmonton | W 6-3 | 15-28-7 |
| 11 | 10/28 | @ Vancouver | L 2-5 | 2-8-1 | 51 | 01/28 | @ Calgary | L 4-5 | 15-29-7 |
| 12 | 10/30 | @ Edmonton | W 5-2 | 3-8-1 | 52 | 01/30 | TORONTO | W 7-1 | 16-29-7 |
| 13 | 10/31 | @ Calgary | L 3-6 | 3-9-1 | 53 | 02/01 | WINNIPEG | W 7-4 | 17-29-7 |
| 14 | 11/03 | MINNESOTA | W 4-1 | 4-9-1 | 54 | 02/04 | @ Toronto | W 3-1 | 18-29-7 |
| 15 | 11/05 | @ Minnesota | T 5-5 | 4-9-2 | 55 | 02/05 | ST. LOUIS | L 4-5 | 18-30-7 |
| 16 | 11/06 | LOS ANGELES | L 3-5 | 4-10-2 | 56 | 02/10 | NY ISLANDERS | W 3-1 | 19-30-7 |
| 17 | 11/09 | MONTREAL | T 6-6 | 4-10-3 | 57 | 02/12 | LOS ANGELES | L 2-6 | 19-31-7 |
| 18 | 11/11 | @ Winnipeg | W 6-5 | 5-10-3 | 58 | 02/14 | @ Minnesota | W 4-2 | 20-31-7 |
| 19 | 11/13 | QUEBEC | T 5-5 | 5-10-4 | 59 | 02/15 | WASHINGTON | W 7-4 | 21-31-7 |
| 20 | 11/16 | BUFFALO | W 3-2 | 6-10-4 | 60 | 02/17 | @ Detroit | W 5-3 | 22-31-7 |
| 21 | 11/19 | @ Montreal | L 3-5 | 6-11-4 | 61 | 02/19 | MONTREAL | T 4-4 | 22-31-8 |
| 22 | 11/20 | VANCOUVER | L 4-7 | 6-12-4 | 62 | 02/22 | MINNESOTA | T 5-5 | 22-31-9 |
| 23 | 11/23 | @ Toronto | L 3-4 | 6-13-4 | 63 | 02/25 | @ Detroit | L 0-5 | 22-32-9 |
| 24 | 11/25 | @ Buffalo | L 4-5 | 6-14-4 | 64 | 02/26 | DETROIT | T 4-4 | 22-32-10 |
| 25 | 11/26 | @ Boston | L 2-8 | 6-15-4 | 65 | 03/01 | MINNESOTA | W 5-1 | 23-32-10 |
| 26 | 11/29 | @ Minnesota | L 2-5 | 6-16-4 | 66 | 03/04 | @ Toronto | T 3-3 | 23-32-11 |
| 27 | 12/03 | @ Los Angeles | L 4-6 | 6-17-4 | 67 | 03/05 | ST. LOUIS | T 3-3 | 23-32-12 |
| 28 | 12/06 | @ Pittsburgh | L 6-7 | 6-18-4 | 68 | 03/08 | NEW JERSEY | L 5-7 | 23-33-12 |
| 29 | 12/10 | @ Philadelphia | L 4-6 | 6-19-4 | 69 | 03/11 | @ Philadelphia | L 2-7 | 23-34-12 |
| 30 | 12/11 | ST. LOUIS | W 5-2 | 7-19-4 | 70 | 03/12 | PITTSBURGH | L 5-6 | 23-35-12 |
| 31 | 12/14 | HARTFORD | W 4-3 | 8-19-4 | 71 | 03/14 | @ St. Louis | L 2-3 | 23-36-12 |
| 32 | 12/17 | @ St. Louis | L 0-4 | 8-20-4 | 72 | 03/16 | @ Minnesota | L 1-6 | 23-37-12 |
| 33 | 12/18 | NEW JERSEY | L 3-5 | 8-21-4 | 73 | 03/18 | @ New Jersey | W 3-1 | 24-37-12 |
| 34 | 12/21 | WASHINGTON | L 3-4 | 8-22-4 | 74 | 03/19 | DETROIT | W 5-3 | 25-37-12 |
| 35 | 12/23 | DETROIT | W 7-2 | 9-22-4 | 75 | 03/22 | PHILADELPHIA | L 2-3 | 25-38-12 |
| 36 | 12/26 | ST. LOUIS | L 1-4 | 9-23-4 | 76 | 03/25 | @ Boston | L 3-6 | 25-39-12 |
| 37 | 12/28 | MINNESOTA | W 4-3 | 10-23-4 | 77 | 03/26 | CALGARY | L 5-7 | 25-40-12 |
| 38 | 12/31 | @ NY Rangers | L 1-4 | 10-24-4 | 78 | 03/29 | QUEBEC | W 3-1 | 26-40-12 |
| 39 | 01/01 | TORONTO | T 3-3 | 10-24-5 | 79 | 04/01 | @ Hartford | L 1-6 | 26-41-12 |
| 40 | 01/07 | @ Washington | L 3-6 | 10-25-5 | 80 | 04/02 | TORONTO | W 4-3 | 27-41-12 |

| PLAYER | GP | G | A | PTS | PIM | PLAYER | GP | G | A | PTS | PIM |
|--------------------|----|----|----|-----|-----|------------------|----|---|---|-----|-----|
| LARMER, STEVE | 80 | 43 | 44 | 87 | 54 | DOYON, MARIO | 7 | 1 | 1 | 2 | 6 |
| SAVARD, DENIS | 58 | 23 | 59 | 82 | 110 | CASSIDY, BRUCE | 9 | 0 | 2 | 2 | 4 |
| GRAHAM, DIRK | 80 | 33 | 45 | 78 | 89 | TORKKI, JARI | 4 | 1 | 0 | 1 | 0 |
| WILSON, DOUG | 66 | 15 | 47 | 62 | 69 | LUZIK, STEVE | 6 | 1 | 0 | 1 | 8 |
| MANSON, DAVE | 79 | 18 | 36 | 54 | 352 | WATSON, BILL | 3 | 0 | 1 | 1 | 4 |
| MURRAY, TROY | 79 | 21 | 30 | 51 | 115 | STAPLETON, MIKE | 7 | 0 | 1 | 1 | 7 |
| THOMAS, STEVE | 45 | 21 | 19 | 40 | 69 | BELFOUR, ED | 23 | 0 | 1 | 1 | 6 |
| PRESLEY, WAYNE | 71 | 21 | 19 | 40 | 100 | *GILBERT, GREG | 4 | 0 | 0 | 0 | 0 |
| *CREIGHTON, ADAM | 43 | 15 | 14 | 29 | 92 | *CHEVRIER, ALAIN | 27 | 0 | 0 | 0 | 0 |
| #VAIVE, RICK | 30 | 12 | 13 | 25 | 60 | CLIFFORD, CHRIS | 1 | 0 | 0 | 0 | 0 |
| YAWNEY, TRENT | 69 | 5 | 19 | 24 | 116 | PAYNTER, KENT | 1 | 0 | 0 | 0 | 2 |
| HUDSON, MIKE | 41 | 7 | 16 | 23 | 20 | RUCINSKI, MIKE | 1 | 0 | 0 | 0 | 0 |
| *BASSEN, BOB | 49 | 4 | 12 | 16 | 62 | RYCHEL, WARREN | 2 | 0 | 0 | 0 | 17 |
| ROENICK, JEREMY | 20 | 9 | 9 | 18 | 4 | PLAYFAIR, JIM | 7 | 0 | 0 | 0 | 28 |
| *KONROYD, STEVE | 57 | 5 | 7 | 12 | 40 | *VAN DORP, WAYNE | 8 | 0 | 0 | 0 | 28 |
| BROWN, KEITH | 74 | 2 | 16 | 18 | 84 | WAITE, JIMMY | 11 | 0 | 0 | 0 | 0 |
| SUTTER, DUANE | 75 | 7 | 9 | 16 | 214 | #BERGEVIN, MARC | 11 | 0 | 0 | 0 | 18 |
| EAGLES, BRIAN | 47 | 5 | 11 | 16 | 44 | #COCHRANE, GLEN | 6 | 0 | 0 | 0 | 13 |
| NOONAN, BRIAN | 45 | 4 | 12 | 16 | 28 | | | | | | |
| VINCELETTE, DAN | 66 | 11 | 4 | 15 | 119 | | | | | | |
| SANIPETSE, EVERETT | 50 | 6 | 9 | 15 | 167 | | | | | | |
| MURRAY, BOB | 15 | 2 | 4 | 6 | 25 | | | | | | |
| #NYLUND, GARY | 23 | 3 | 2 | 5 | 63 | | | | | | |
| MC GILL, BOB | 68 | 0 | 4 | 4 | 155 | | | | | | |
| MACKEY, DAVE | 23 | 1 | 2 | 3 | 78 | | | | | | |
| PANG, DARREN | 35 | 0 | 3 | 3 | 4 | | | | | | |
| GARDNER, BILL | 6 | 1 | 1 | 2 | 0 | | | | | | |

| GOALIES | GP | W | L | T | MIN | GA | SO | AVG |
|-----------------|----|----|----|---|------|-----|----|------|
| CHEVRIER, ALAIN | 27 | 13 | 11 | 2 | 1573 | 92 | 0 | 3.51 |
| PANG, DARREN | 35 | 10 | 11 | 6 | 1644 | 120 | 0 | 4.38 |
| BELFOUR, ED | 23 | 4 | 12 | 3 | 1148 | 74 | 0 | 3.87 |
| WAITE, JIMMY | 11 | 0 | 7 | 1 | 494 | 43 | 0 | 5.22 |
| CLIFFORD, CHRIS | 1 | 0 | 0 | 0 | 4 | 0 | 0 | 0 |

HISTORY OF THE BLACKHAWKS

1989-90 CHICAGO BLACKHAWKS 41-33-6, 88 POINTS, 1ST NORRIS DIVISION

| GM | DATE | OPPONENT | RESULT | RECORD | GM | DATE | OPPONENT | RESULT | RECORD |
|----|-------|----------------|--------|---------|----|-------|----------------|--------|---------|
| 1 | 10/05 | ST. LOUIS | L 3-8 | 0-1-0 | 41 | 01/03 | EDMONTON | W 3-2 | 23-15-3 |
| 2 | 10/07 | @ Washington | W 3-2 | 1-1-0 | 42 | 01/06 | PHILADELPHIA | W 8-5 | 24-15-3 |
| 3 | 10/08 | NY RANGERS | L 3-5 | 1-2-0 | 43 | 01/10 | @ NY Rangers | T 2-2 | 24-15-4 |
| 4 | 10/12 | TORONTO | W 9-6 | 2-2-0 | 44 | 01/11 | @ Philadelphia | W 5-4 | 25-15-4 |
| 5 | 10/14 | @ St. Louis | L 1-2 | 2-3-0 | 45 | 01/14 | CALGARY | L 5-6 | 25-16-4 |
| 6 | 10/15 | DETROIT | W 3-0 | 3-3-0 | 46 | 01/15 | @ Toronto | L 6-7 | 25-17-4 |
| 7 | 10/17 | @ NY Rangers | T 3-3 | 3-3-1 | 47 | 01/17 | MINNESOTA | W 3-1 | 26-17-4 |
| 8 | 10/19 | QUEBEC | L 3-5 | 3-4-1 | 48 | 01/19 | VANCOUVER | W 5-2 | 27-17-4 |
| 9 | 10/20 | @ Winnipeg | W 4-2 | 4-4-1 | 49 | 01/24 | BUFFALO | L 2-3 | 27-18-4 |
| 10 | 10/22 | LOS ANGELES | W 7-4 | 5-4-1 | 50 | 01/26 | @ Buffalo | W 4-2 | 28-18-4 |
| 11 | 10/24 | @ Detroit | W 5-3 | 6-4-1 | 51 | 01/27 | @ Hartford | L 4-6 | 28-19-4 |
| 12 | 10/26 | MONTREAL | W 5-3 | 7-4-1 | 52 | 02/01 | @ Los Angeles | W 7-4 | 29-19-4 |
| 13 | 10/28 | @ New Jersey | L 2-3 | 7-5-1 | 53 | 02/04 | @ Winnipeg | L 3-7 | 29-20-4 |
| 14 | 10/29 | WASHINGTON | W 1-0 | 8-5-1 | 54 | 02/08 | @ Detroit | W 8-6 | 30-20-4 |
| 15 | 10/31 | @ Quebec | W 5-3 | 9-5-1 | 55 | 02/10 | @ Minnesota | L 4-6 | 30-21-4 |
| 16 | 11/02 | MINNESOTA | W 4-3 | 10-5-1 | 56 | 02/13 | BUFFALO | W 4-1 | 31-21-4 |
| 17 | 11/04 | @ Minnesota | L 0-3 | 10-6-1 | 57 | 02/15 | CALGARY | L 1-4 | 31-22-4 |
| 18 | 11/05 | WINNIPEG | W 4-3 | 11-6-1 | 58 | 02/17 | @ NY Islanders | W 3-1 | 32-22-4 |
| 19 | 11/09 | PITTSBURGH | W 4-3 | 12-6-1 | 59 | 02/18 | PITTSBURGH | W 6-4 | 33-22-5 |
| 20 | 11/11 | @ NY Islanders | W 5-3 | 13-6-1 | 60 | 02/20 | @ St. Louis | W 8-3 | 34-22-5 |
| 21 | 11/12 | HARTFORD | W 4-2 | 14-6-1 | 61 | 02/22 | BOSTON | L 3-6 | 34-23-5 |
| 22 | 11/16 | @ Vancouver | L 3-4 | 14-7-1 | 62 | 02/24 | @ New Jersey | L 2-3 | 34-24-5 |
| 23 | 11/18 | @ Calgary | T 4-4 | 14-7-2 | 63 | 02/25 | PHILADELPHIA | W 4-1 | 35-24-5 |
| 24 | 11/19 | @ Edmonton | L 4-5 | 14-8-2 | 64 | 02/27 | @ Washington | L 0-4 | 35-25-4 |
| 25 | 11/22 | @ Los Angeles | L 3-6 | 14-9-2 | 65 | 03/01 | ST. LOUIS | L 4-6 | 35-26-4 |
| 26 | 11/26 | @ Minnesota | L 3-5 | 14-10-2 | 66 | 03/03 | @ Boston | L 3-4 | 35-27-4 |
| 27 | 11/30 | NY ISLANDERS | L 0-2 | 14-11-2 | 67 | 03/04 | BOSTON | L 1-4 | 35-28-4 |
| 28 | 12/03 | DETROIT | L 3-4 | 14-12-2 | 68 | 03/07 | @ Minnesota | L 4-5 | 35-29-4 |
| 29 | 12/06 | TORONTO | W 6-4 | 15-12-2 | 69 | 03/10 | @ St. Louis | T 2-2 | 35-29-5 |
| 30 | 12/09 | @ Pittsburgh | W 6-4 | 16-12-2 | 70 | 03/11 | ST. LOUIS | L 4-6 | 35-30-5 |
| 31 | 12/10 | VANCOUVER | W 7-1 | 17-12-2 | 71 | 03/13 | DETROIT | T 3-3 | 35-30-6 |
| 32 | 12/13 | @ Montreal | W 3-1 | 18-12-2 | 72 | 03/15 | @ Quebec | W 6-3 | 36-30-6 |
| 33 | 12/15 | @ Detroit | L 4-8 | 18-13-2 | 73 | 03/17 | @ Montreal | L 2-3 | 36-31-6 |
| 34 | 12/17 | EDMONTON | W 6-5 | 19-13-2 | 74 | 03/19 | @ Toronto | W 3-2 | 37-31-6 |
| 35 | 12/20 | ST. LOUIS | W 9-6 | 20-13-2 | 75 | 03/22 | NEW JERSEY | W 6-3 | 38-31-6 |
| 36 | 12/22 | TORONTO | L 3-5 | 20-14-2 | 76 | 03/24 | @ Detroit | L 3-5 | 38-32-6 |
| 37 | 12/23 | @ Toronto | W 7-5 | 21-14-2 | 77 | 03/25 | DETROIT | W 3-2 | 39-32-6 |
| 38 | 12/26 | @ St. Louis | L 3-8 | 21-15-2 | 78 | 03/29 | TORONTO | W 4-2 | 40-32-6 |
| 39 | 12/28 | MINNESOTA | T 1-1 | 21-15-3 | 79 | 03/31 | @ Toronto | L 4-6 | 40-33-6 |
| 40 | 12/30 | HARTFORD | W 7-3 | 22-15-3 | 80 | 04/01 | MINNESOTA | W 4-1 | 41-33-6 |

| PLAYER | GP | G | A | PTS | PIM | PLAYER | GP | G | A | PTS | PIM |
|-------------------|----|----|----|-----|-----|-------------------|----|---|---|-----|-----|
| LARMER, STEVE | 80 | 31 | 59 | 90 | 40 | EAGLES, MIKE | 23 | 1 | 2 | 3 | 34 |
| SAVARD, DENIS | 60 | 27 | 53 | 80 | 56 | CASSIDY, BRUCE | 2 | 1 | 1 | 2 | 0 |
| WILSON, DOUG | 70 | 23 | 50 | 73 | 40 | BASSEN, BOB | 6 | 1 | 1 | 2 | 8 |
| THOMAS, STEVE | 76 | 40 | 30 | 70 | 91 | NOONAN, BRIAN | 8 | 0 | 2 | 2 | 6 |
| CREIGHTON, ADAM | 80 | 34 | 36 | 70 | 224 | RUSSELL, CAM | 19 | 0 | 1 | 1 | 27 |
| ROENICK, JEREMY | 78 | 26 | 40 | 66 | 54 | "MILLEN, GREG | 10 | 0 | 1 | 1 | 0 |
| MURRAY, TROY | 68 | 17 | 38 | 55 | 86 | CLOUTIER, JACQUES | 43 | 0 | 0 | 0 | 8 |
| GRAHAM, DIRK | 73 | 22 | 32 | 54 | 102 | WAITE, JIMMY | 4 | 0 | 0 | 0 | 0 |
| GILBERT, GREG | 70 | 12 | 25 | 37 | 54 | #VINCELLETTE, DAN | 2 | 0 | 0 | 0 | 4 |
| MANSON, DAVE | 59 | 5 | 23 | 28 | 301 | PELUSO, MIKE | 2 | 0 | 0 | 0 | 15 |
| BROWN, KEITH | 67 | 5 | 20 | 25 | 87 | | | | | | |
| MURRAY BOB | 49 | 5 | 19 | 24 | 45 | | | | | | |
| SECORD, AL | 43 | 14 | 7 | 21 | 131 | | | | | | |
| *LEMIEUX, JOCELYN | 39 | 10 | 11 | 21 | 47 | | | | | | |
| HUDSON, MIKE | 49 | 9 | 12 | 21 | 56 | | | | | | |
| YAWNEY, TRENT | 70 | 5 | 15 | 20 | 82 | | | | | | |
| SUTTER, DUANE | 72 | 4 | 14 | 18 | 156 | | | | | | |
| KONROYD, STEVE | 75 | 3 | 14 | 17 | 34 | | | | | | |
| PRESLEY, WAYNE | 49 | 6 | 7 | 13 | 69 | | | | | | |
| MC GILL, BOB | 69 | 2 | 10 | 12 | 204 | | | | | | |
| VAN DORP, WAYNE | 61 | 7 | 4 | 11 | 303 | | | | | | |
| *GOULET, MICHEL | 8 | 4 | 1 | 5 | 9 | | | | | | |
| #SANIAPP, EVERETT | 12 | 2 | 2 | 4 | 17 | | | | | | |

| GOALIES | GP | W | L | T | MIN | GA | SO | AVG |
|-------------------|----|----|----|---|------|-----|----|------|
| CLOUTIER, JACQUES | 43 | 18 | 15 | 2 | 2178 | 112 | 2 | 3.09 |
| MILLEN, GREG | 10 | 5 | 4 | 1 | 575 | 32 | 0 | 3.34 |
| CHEVRIER, ALAIN | 39 | 16 | 14 | 3 | 1894 | 132 | 0 | 4.18 |
| WAITE, JIMMY | 4 | 2 | 0 | 0 | 183 | 14 | 0 | 4.59 |



TOP ROW (L-R): Randy Lingo, Denis Patey, Steve Thomas, Wayne Fleming, Jimmy Rusk, Brian Hansen, Bob Murray, Steve Wilton, Lou Varso.
 SECOND ROW (L-R): Mike Rodden, Steve Roszak, Tom Hansen, Bob Waite, Greg Miller, Duane Sutter, Al Secord, Mike Ryan.
 THIRD ROW (L-R): Alan Douglas, Tom Wilson, Jacques Cloutier, Jacques Chevrier, Steve Linnell, G. Mitchell, Alan Chevrier, Steve Hansen, Wayne Van Dorp.
 BOTTOM ROW (L-R): Matt Stover, Don Graham, Mike Larson, Don Davidson, Bob Padon, Wilton Vito, Michael Wingo, Thomas Lee, W. Frederick Wiro, Denis Saurat, Doug Wilton.

HISTORY




HISTORY OF THE BLACKHAWKS

1990-91 CHICAGO BLACKHAWKS 49-23-8, 106 POINTS, 1ST NORRIS DIVISION

| GM | DATE | OPPONENT | RESULT | RECORD | GM | DATE | OPPONENT | RESULT | RECORD | | |
|----|-------|----------------|--------|--------|---------|------|----------|----------------|--------|-----|---------|
| 1 | 10/04 | NY RANGERS | W | 4-3 | 1-0-0 | 41 | 12/28 | @ Buffalo | L | 0-5 | 25-13-3 |
| 2 | 10/06 | @ St. Louis | W | 5-2 | 2-0-0 | 42 | 12/29 | @ NY Islanders | W | 3-1 | 26-13-3 |
| 3 | 10/07 | NY ISLANDERS | L | 2-4 | 2-1-0 | 43 | 12/31 | @ Detroit | W | 4-0 | 27-13-3 |
| 4 | 10/11 | PITTSBURGH | W | 4-1 | 3-1-0 | 44 | 01/03 | NEW JERSEY | W | 5-3 | 28-13-3 |
| 5 | 10/13 | @ Minnesota | W | 4-1 | 4-1-0 | 45 | 01/06 | LOS ANGELES | L | 1-3 | 28-14-3 |
| 6 | 10/14 | CALGARY | L | 1-3 | 4-2-0 | 46 | 01/10 | TORONTO | W | 7-2 | 29-14-3 |
| 7 | 10/16 | @ Detroit | L | 2-3 | 4-3-0 | 47 | 01/11 | @ Winnipeg | W | 3-1 | 30-14-3 |
| 8 | 10/18 | TORONTO | W | 3-0 | 5-3-0 | 48 | 01/13 | MINNESOTA | W | 5-3 | 31-14-3 |
| 9 | 10/20 | @ Toronto | L | 2-6 | 5-4-0 | 49 | 01/16 | @ New Jersey | T | 2-2 | 31-14-4 |
| 10 | 10/21 | MINNESOTA | W | 7-1 | 6-4-0 | 50 | 01/17 | @ NY Rangers | W | 3-2 | 32-14-4 |
| 11 | 10/25 | WASHINGTON | W | 3-2 | 7-4-0 | 51 | 02/14 | BUFFALO | L | 4-5 | 32-15-4 |
| 12 | 10/27 | @ Boston | L | 4-5 | 7-5-0 | 52 | 01/26 | TORONTO | W | 5-1 | 33-15-4 |
| 13 | 10/28 | MONTREAL | W | 2-1 | 8-5-0 | 53 | 01/28 | @ Vancouver | W | 1-0 | 34-15-4 |
| 14 | 11/01 | QUEBEC | W | 6-2 | 9-5-0 | 54 | 02/01 | @ Edmonton | L | 3-4 | 34-16-4 |
| 15 | 11/03 | @ Philadelphia | W | 3-1 | 10-5-0 | 55 | 02/02 | @ Calgary | L | 1-3 | 34-17-4 |
| 16 | 11/04 | LOS ANGELES | L | 0-2 | 10-6-0 | 56 | 02/06 | @ Montreal | W | 8-3 | 35-17-4 |
| 17 | 11/06 | @ Hartford | T | 1-1 | 10-6-1 | 57 | 02/09 | @ Boston | L | 3-5 | 35-18-4 |
| 18 | 11/08 | EDMONTON | W | 5-3 | 11-6-1 | 58 | 02/10 | @ Hartford | L | 1-3 | 35-19-4 |
| 19 | 11/10 | @ Toronto | W | 5-1 | 12-6-1 | 59 | 02/14 | QUEBEC | W | 2-1 | 36-19-4 |
| 20 | 11/11 | WINNIPEG | T | 3-3 | 12-6-2 | 60 | 02/17 | DETROIT | T | 3-3 | 36-19-5 |
| 21 | 11/14 | @ Detroit | W | 3-2 | 13-6-2 | 61 | 02/18 | @ Philadelphia | L | 3-5 | 36-20-5 |
| 22 | 11/16 | @ Washington | W | 4-3 | 14-6-2 | 62 | 02/21 | BOSTON | W | 4-1 | 37-20-5 |
| 23 | 11/17 | @ Quebec | W | 7-2 | 15-6-2 | 63 | 02/23 | @ Minnesota | T | 3-3 | 37-20-6 |
| 24 | 11/20 | @ Edmonton | W | 3-1 | 16-6-2 | 64 | 02/24 | ST. LOUIS | W | 6-2 | 38-20-6 |
| 25 | 11/21 | @ Vancouver | L | 1-4 | 16-7-2 | 65 | 02/26 | @ St. Louis | L | 1-3 | 38-21-6 |
| 26 | 11/24 | @ Calgary | W | 5-3 | 17-7-2 | 66 | 02/28 | HARTFORD | W | 6-3 | 39-21-6 |
| 27 | 11/29 | DETROIT | L | 1-5 | 17-8-2 | 67 | 03/03 | VANCOUVER | W | 8-0 | 40-21-6 |
| 28 | 12/01 | @ Detroit | L | 3-4 | 17-9-2 | 68 | 03/06 | MONTREAL | L | 3-5 | 40-22-6 |
| 29 | 12/02 | ST. LOUIS | W | 3-2 | 18-9-2 | 69 | 03/08 | @ Buffalo | W | 5-3 | 41-22-6 |
| 30 | 12/06 | NY ISLANDERS | W | 5-2 | 19-9-2 | 70 | 03/10 | NY RANGERS | W | 5-2 | 42-22-6 |
| 31 | 12/08 | @ Toronto | W | 2-1 | 20-9-2 | 71 | 03/14 | @ Los Angeles | W | 6-3 | 43-22-6 |
| 32 | 12/09 | PHILADELPHIA | L | 4-5 | 20-10-2 | 72 | 03/16 | @ St. Louis | W | 3-2 | 44-22-6 |
| 33 | 12/11 | @ Pittsburgh | W | 4-1 | 21-10-2 | 73 | 03/17 | ST. LOUIS | W | 6-4 | 45-22-6 |
| 34 | 12/13 | WINNIPEG | W | 5-4 | 22-10-2 | 74 | 03/21 | NEW JERSEY | T | 2-2 | 45-22-7 |
| 35 | 12/15 | @ Minnesota | L | 1-5 | 22-11-2 | 75 | 03/23 | @ Pittsburgh | W | 7-5 | 46-22-7 |
| 36 | 12/16 | MINNESOTA | W | 5-2 | 23-11-2 | 76 | 03/24 | MINNESOTA | W | 5-4 | 47-22-7 |
| 37 | 12/19 | WASHINGTON | W | 3-2 | 24-11-2 | 77 | 03/26 | @ Toronto | T | 2-2 | 47-22-8 |
| 38 | 12/22 | @ St. Louis | L | 0-5 | 24-12-2 | 78 | 03/28 | TORONTO | W | 5-3 | 48-22-8 |
| 39 | 12/23 | DETROIT | W | 3-2 | 25-12-2 | 79 | 03/30 | @ Minnesota | L | 1-2 | 48-23-8 |
| 40 | 12/26 | ST. LOUIS | T | 6-6 | 25-12-3 | 80 | 03/31 | DETROIT | W | 5-1 | 49-23-8 |

| PLAYER | GP | G | A | PTS | PIM | PLAYER | GP | G | A | PTS | PIM |
|-------------------|----|----|----|-----|-----|--------------------|----|---|---|-----|-----|
| LARMER, STEVE | 80 | 44 | 57 | 101 | 79 | NOONAN, BRIAN | 7 | 0 | 4 | 4 | 2 |
| ROENICK, JEREMY | 79 | 41 | 53 | 94 | 80 | BELFOUR, ED | 74 | 0 | 3 | 3 | 34 |
| GOULET, MICHEL | 74 | 27 | 38 | 65 | 65 | GRIMSON, STU | 35 | 0 | 1 | 1 | 183 |
| CHELIOS, CHRIS | 77 | 12 | 52 | 64 | 192 | STAPLETON, MIKE | 7 | 0 | 1 | 1 | 2 |
| THOMAS, STEVE | 69 | 19 | 35 | 54 | 129 | *MC KEGNEY, TONY | 9 | 0 | 1 | 1 | 4 |
| CREIGHTON, ADAM | 72 | 22 | 29 | 51 | 135 | RUSSELL, CAM | 3 | 0 | 0 | 0 | 5 |
| GRAHAM, DIRK | 80 | 24 | 21 | 45 | 88 | MILLEN, GREG | 3 | 0 | 0 | 0 | 0 |
| WILSON, DOUG | 51 | 11 | 29 | 40 | 32 | WAITE, JIMMY | 1 | 0 | 0 | 0 | 0 |
| MURRAY, TROY | 75 | 14 | 23 | 37 | 74 | HASEK, DOMINIK | 5 | 0 | 0 | 0 | 0 |
| PRESLEY, WAYNE | 71 | 15 | 19 | 34 | 122 | #CLOUTIER, JACQUES | 10 | 0 | 0 | 0 | 2 |
| MANSON, DAVE | 75 | 14 | 15 | 29 | 191 | | | | | | |
| GILBERT, GREG | 72 | 10 | 15 | 25 | 58 | | | | | | |
| HUDSON, MIKE | 55 | 7 | 9 | 16 | 62 | | | | | | |
| YAWNEY, TRENT | 61 | 3 | 13 | 16 | 77 | | | | | | |
| KUCERA, FRANTISEK | 40 | 2 | 12 | 14 | 32 | | | | | | |
| LEMIEUX, JOCELYN | 67 | 6 | 7 | 13 | 119 | | | | | | |
| KONROYD, STEVE | 70 | 0 | 12 | 12 | 40 | | | | | | |
| BROWN, KEITH | 45 | 1 | 10 | 11 | 55 | | | | | | |
| MC GILL, BOB | 77 | 4 | 5 | 9 | 151 | | | | | | |
| PELUSO, MIKE | 53 | 6 | 1 | 7 | 320 | | | | | | |
| #MC NEILL, MIKE | 23 | 2 | 2 | 4 | 6 | | | | | | |
| *GILLIS, PAUL | 13 | 0 | 5 | 5 | 53 | | | | | | |

| GOALIES | GP | W | L | T | MIN | GA | SO | AVG |
|-------------------|----|----|----|---|------|-----|----|------|
| BELFOUR, ED | 74 | 43 | 19 | 7 | 4127 | 170 | 4 | 2.47 |
| CLOUTIER, JACQUES | 10 | 2 | 3 | 0 | 403 | 24 | 0 | 3.57 |
| WAITE, JIMMY | 1 | 1 | 0 | 0 | 60 | 2 | 0 | 2 |
| HASEK, DOMINIK | 5 | 3 | 0 | 1 | 195 | 8 | 0 | 2.46 |
| MILLEN, GREG | 3 | 0 | 1 | 0 | 58 | 4 | 0 | 4.14 |



HISTORY

HISTORY OF THE BLACKHAWKS

1991-92 CHICAGO BLACKHAWKS 36-29-15, 87 POINTS, 2ND NORRIS DIVISION

| GM | DATE | OPPONENT | RESULT | RECORD | GM | DATE | OPPONENT | RESULT | RECORD | |
|----|-------|----------------|--------|--------|----|-------|----------------|--------|--------|-----------|
| 1 | 10/03 | DETROIT | T | 3-3 | 41 | 01/02 | NY RANGERS | L | 3-4 | 15-17-9 |
| 2 | 10/05 | @ Minnesota | L | 2-4 | 41 | 01/04 | @ Toronto | W | 4-2 | 16-17-9 |
| 3 | 10/06 | NEW JERSEY | L | 2-4 | 42 | 01/05 | MINNESOTA | W | 5-2 | 17-17-9 |
| 4 | 10/10 | VANCOUVER | W | 7-6 | 43 | 01/09 | TORONTO | W | 2-0 | 18-17-9 |
| 5 | 10/12 | @ Washington | W | 7-2 | 44 | 01/10 | @ Winnipeg | L | 2-6 | 18-18-9 |
| 6 | 10/13 | SAN JOSE | W | 7-3 | 45 | 01/12 | WASHINGTON | W | 4-2 | 19-18-9 |
| 7 | 10/17 | EDMONTON | W | 4-2 | 46 | 01/14 | @ Philadelphia | T | 1-1 | 19-18-10 |
| 8 | 10/19 | @ St. Louis | T | 4-4 | 47 | 01/16 | TORONTO | W | 4-0 | 20-18-10 |
| 9 | 10/20 | ST. LOUIS | L | 1-4 | 48 | 01/23 | QUEBEC | W | 4-2 | 21-18-10 |
| 10 | 10/22 | @ Pittsburgh | T | 4-4 | 49 | 01/25 | @ Minnesota | W | 2-0 | 22-18-10 |
| 11 | 10/24 | CALGARY | L | 2-5 | 50 | 01/27 | @ Calgary | W | 4-3 | 23-18-10 |
| 12 | 10/26 | @ Hartford | W | 4-2 | 51 | 01/29 | @ Edmonton | W | 4-3 | 24-18-10 |
| 13 | 10/27 | BOSTON | L | 3-6 | 52 | 01/30 | @ Vancouver | L | 1-4 | 24-19-10 |
| 14 | 10/31 | NY ISLANDERS | W | 4-3 | 53 | 02/01 | @ Los Angeles | L | 0-2 | 24-20-10 |
| 15 | 11/02 | @ Minnesota | L | 3-4 | 54 | 02/05 | @ San Jose | L | 2-5 | 24-21-10 |
| 16 | 11/03 | MINNESOTA | T | 4-4 | 55 | 02/08 | @ St. Louis | W | 3-1 | 25-21-10 |
| 17 | 11/07 | QUEBEC | W | 4-2 | 56 | 02/13 | LOS ANGELES | T | 2-2 | 25-21-11 |
| 18 | 11/09 | @ Montreal | L | 2-4 | 57 | 02/16 | CALGARY | T | 5-5 | 25-21-12 |
| 19 | 11/10 | HARTFORD | W | 3-0 | 58 | 02/20 | NEW JERSEY | T | 4-4 | 25-21-13 |
| 20 | 11/14 | TORONTO | W | 3-0 | 59 | 02/22 | @ Detroit | L | 1-2 | 25-22-13 |
| 21 | 11/16 | @ Toronto | T | 2-2 | 60 | 02/23 | ST. LOUIS | W | 4-2 | 26-22-13 |
| 22 | 11/17 | ST. LOUIS | W | 5-1 | 61 | 02/25 | @ NY Rangers | L | 1-4 | 26-23-13 |
| 23 | 11/19 | @ Detroit | L | 1-4 | 62 | 02/27 | DETROIT | W | 4-2 | 27-23-13 |
| 24 | 11/22 | @ Buffalo | L | 0-2 | 63 | 02/29 | @ Toronto | L | 5-6 | 27-24-13 |
| 25 | 11/27 | @ Edmonton | L | 2-6 | 64 | 03/01 | @ Buffalo | W | 3-1 | 28-24-13 |
| 26 | 11/29 | @ Vancouver | L | 2-5 | 65 | 03/05 | NY ISLANDERS | T | 4-4 | 28-24-14 |
| 27 | 12/01 | @ Winnipeg | L | 2-3 | 66 | 03/07 | @ Boston | W | 2-1 | 29-24-14 |
| 28 | 12/05 | LOS ANGELES | W | 6-2 | 67 | 03/08 | BOSTON | W | 4-0 | 30-24-14 |
| 29 | 12/07 | @ NY Islanders | W | 5-2 | 68 | 03/08 | BOSTON | W | 4-0 | 30-24-14 |
| 30 | 12/08 | MINNESOTA | W | 7-2 | 69 | 03/10 | SAN JOSE | W | 5-1 | 31-24-14 |
| 31 | 12/10 | @ Detroit | L | 3-5 | 70 | 03/11 | @ NY Rangers | L | 1-7 | 31-25-14 |
| 32 | 12/14 | @ Philadelphia | T | 1-1 | 71 | 03/15 | PITTSBURGH | L | 3-4 | 31-26-14 |
| 33 | 12/15 | PHILADELPHIA | T | 4-4 | 72 | 03/19 | MINNESOTA | W | 4-1 | 32-26-14 |
| 34 | 12/19 | MONTREAL | W | 6-4 | 73 | 03/21 | @ Toronto | W | 3-1 | 33-26-14 |
| 35 | 12/21 | @ New Jersey | T | 1-1 | 74 | 03/22 | BUFFALO | L | 2-6 | 33-27-14 |
| 36 | 12/22 | ST. LOUIS | W | 5-2 | 75 | 03/26 | @ Quebec | W | 5-4 | 34-27-14 |
| 37 | 12/26 | @ St. Louis | L | 1-3 | 76 | 03/28 | @ Hartford | W | 3-1 | 35-27-14 |
| 38 | 12/27 | WINNIPEG | T | 3-3 | 77 | 03/29 | TORONTO | W | 5-1 | 36-27-14 |
| 39 | 12/29 | DETROIT | L | 4-6 | 78 | 03/31 | @ Detroit | T | 3-3 | 36-27-15 |
| 40 | 12/31 | @ Minnesota | L | 2-6 | 79 | 04/12 | DETROIT | L | 1-2 | 36-28-15 |
| | | | | | 80 | 04/14 | @ St. Louis | L | 3-5 | 36-29-159 |

| PLAYER | GP | G | A | PTS | PIM | PLAYER | GP | G | A | PTS | PIM |
|--------------------|----|----|----|-----|-----|-----------------|----|---|---|-----|-----|
| ROENICK, JEREMY | 80 | 53 | 50 | 103 | 98 | *BUSKAS, ROD | 42 | 0 | 4 | 4 | 80 |
| LARMER, STEVE | 80 | 29 | 45 | 74 | 65 | *HRKAC, TONY | 18 | 1 | 2 | 3 | 6 |
| GOULET, MICHEL | 75 | 22 | 41 | 63 | 69 | MC AMMOND, DEAN | 5 | 0 | 2 | 2 | 0 |
| CHELIOS, CHRIS | 80 | 9 | 47 | 56 | 245 | BELFOUR, ED | 52 | 0 | 2 | 2 | 40 |
| *SUTTER, BRENT | 61 | 18 | 32 | 50 | 30 | #MC GILL, RYAN | 9 | 0 | 2 | 2 | 20 |
| GRAHAM, DIRK | 80 | 17 | 30 | 47 | 89 | WAITE, JIMMY | 17 | 0 | 1 | 1 | 0 |
| NOONAN, BRIAN | 65 | 19 | 12 | 31 | 81 | *LAUER, BRAD | 6 | 0 | 0 | 0 | 4 |
| SMITH, STEVE | 76 | 9 | 21 | 30 | 304 | BYRAM, SHAWN | 1 | 0 | 0 | 0 | 0 |
| HUDSON, MIKE | 76 | 14 | 15 | 29 | 92 | *JACKSON, JEFF | 1 | 0 | 0 | 0 | 2 |
| BROWN, KEITH | 57 | 6 | 10 | 16 | 69 | #LANZ, RICK | 1 | 0 | 0 | 0 | 2 |
| LEMIEUX, JOCELYN | 78 | 6 | 10 | 16 | 80 | WILLIAMS, SEAN | 2 | 0 | 0 | 0 | 4 |
| *BROWN, ROB | 25 | 5 | 11 | 16 | 32 | CONN, ROB | 2 | 0 | 0 | 0 | 2 |
| #KONROYD, STEVE | 49 | 2 | 14 | 16 | 65 | BENNETT, ADAM | 5 | 0 | 0 | 0 | 12 |
| MARCHMENT, BRYAN | 58 | 5 | 10 | 15 | 168 | RUSSELL, CAM | 19 | 0 | 0 | 0 | 34 |
| *MATTEAU, STEPHANE | 20 | 5 | 8 | 13 | 45 | HASEK, DOMINIK | 20 | 0 | 0 | 0 | 8 |
| KUCERA, FRANTISEK | 61 | 3 | 10 | 13 | 36 | LE BLANC, RAY | 1 | 0 | 0 | 0 | 0 |
| GILBERT, GREG | 50 | 7 | 5 | 12 | 35 | #GILLIS, PAUL | 2 | 0 | 0 | 0 | 6 |
| #CREIGHTON, ADAM | 11 | 6 | 6 | 12 | 16 | | | | | | |
| PELLUSO, MIKE | 63 | 6 | 3 | 9 | 408 | | | | | | |
| KRAVCHUK, IGOR | 18 | 1 | 8 | 9 | 4 | | | | | | |
| STAPLETON, MIKE | 19 | 4 | 4 | 8 | 8 | | | | | | |
| VINCELETTE, DAN | 29 | 3 | 5 | 8 | 56 | | | | | | |
| *THOMAS, STEVE | 11 | 2 | 6 | 8 | 26 | | | | | | |
| #TONELLI, JOHN | 33 | 1 | 7 | 8 | 37 | | | | | | |
| *HORACEK, TONY | 12 | 1 | 4 | 5 | 21 | | | | | | |
| GRIMSON, STU | 54 | 2 | 2 | 4 | 234 | | | | | | |
| DYKHUIS, KARL | 6 | 1 | 3 | 4 | 4 | | | | | | |

| GOALIES | GP | W | L | T | MINS | GA | SO | AVG |
|----------------|----|----|----|----|------|-----|----|------|
| BELFOUR, ED | 52 | 21 | 18 | 10 | 2928 | 132 | 5 | 2.7 |
| HASEK, DOMINIK | 20 | 10 | 4 | 1 | 1014 | 44 | 1 | 2.6 |
| WAITE, JIMMY | 17 | 4 | 7 | 4 | 877 | 54 | 0 | 3.69 |
| LEBLANC, RAY | 1 | 1 | 0 | 0 | 60 | 1 | 0 | 1 |

HISTORY




HISTORY OF THE BLACKHAWKS

1992-93 CHICAGO BLACKHAWKS 47-25-12, 106 POINTS, 1ST NORRIS DIVISION

| GM | DATE | OPPONENT | RESULT | RECORD | GM | DATE | OPPONENT | RESULT | RECORD |
|----|-------|------------------|--------|---------|----|-------|----------------|--------|----------|
| 1 | 10/07 | @ Tampa Bay | L 3-7 | 0-1-0 | 43 | 01/07 | EDMONTON | T 3-3 | 23-14-6 |
| 2 | 10/10 | @ St. Louis | W 3-0 | 1-1-0 | 44 | 01/09 | @ St. Louis | L 1-4 | 23-15-6 |
| 3 | 10/11 | TAMPA BAY | T 4-4 | 1-1-1 | 45 | 01/10 | LOS ANGELES | L 4-5 | 23-16-6 |
| 4 | 10/15 | EDMONTON | L 3-4 | 1-2-1 | 46 | 01/12 | @ Minnesota | W 3-1 | 24-16-6 |
| 5 | 10/17 | @ Toronto | L 3-4 | 1-3-1 | 47 | 01/14 | MINNESOTA | W 3-1 | 25-16-6 |
| 6 | 10/18 | VANCOUVER | W 3-1 | 2-3-1 | 48 | 01/16 | @ Toronto | W 5-3 | 26-16-6 |
| 7 | 10/21 | @ Buffalo | L 1-4 | 2-4-1 | 49 | 01/17 | TORONTO | W 5-3 | 27-16-6 |
| 8 | 10/22 | NEW JERSEY | L 5-6 | 2-5-1 | 50 | 01/19 | @ Winnipeg | L 2-5 | 27-17-6 |
| 9 | 10/26 | DETROIT | W 8-2 | 3-5-1 | 51 | 01/21 | WASHINGTON | W 6-2 | 28-17-6 |
| 10 | 10/29 | PHILADELPHIA | T 5-5 | 3-5-2 | 52 | 01/23 | @ Hartford | W 6-2 | 29-17-6 |
| 11 | 10/31 | @ Boston | W 3-2 | 4-5-2 | 53 | 01/24 | VANCOUVER | W 6-2 | 30-17-6 |
| 12 | 11/01 | SAN JOSE | T 4-4 | 4-5-3 | 54 | 01/27 | @ Vancouver | T 4-4 | 30-17-7 |
| 13 | 11/03 | @ Washington (A) | L 1-4 | 4-6-3 | 55 | 01/29 | @ San Jose | W 4-2 | 31-17-7 |
| 14 | 11/05 | TORONTO | W 1-0 | 5-6-3 | 56 | 01/30 | @ Los Angeles | T 2-2 | 31-17-8 |
| 15 | 11/07 | @ Quebec | W 7-4 | 6-6-3 | 57 | 02/03 | @ Detroit | L 0-5 | 31-18-8 |
| 16 | 11/08 | PITTSBURGH | W 7-2 | 7-6-3 | 58 | 02/11 | BOSTON | W 6-3 | 32-18-8 |
| 17 | 11/12 | ST. LOUIS | W 1-0 | 8-6-3 | 59 | 02/13 | @ Pittsburgh | L 1-4 | 32-19-8 |
| 18 | 11/14 | @ Minnesota | L 0-3 | 8-7-3 | 60 | 02/14 | DETROIT | L 3-5 | 32-20-8 |
| 19 | 11/15 | MINNESOTA | W 2-1 | 9-7-3 | 61 | 02/18 | LOS ANGELES | W 7-2 | 33-20-8 |
| 20 | 11/17 | @ Detroit | L 4-5 | 9-8-3 | 62 | 02/21 | CALGARY | W 4-3 | 34-20-8 |
| 21 | 11/19 | @ Los Angeles | L 1-4 | 9-9-3 | 63 | 02/25 | @ Tampa Bay | W 5-1 | 35-20-8 |
| 22 | 11/21 | @ San Jose | W 2-1 | 10-9-3 | 64 | 02/27 | @ Detroit | W 2-1 | 36-20-8 |
| 23 | 11/23 | @ Vancouver | L 2-5 | 10-10-3 | 65 | 02/28 | ST. LOUIS | L 1-7 | 36-21-8 |
| 24 | 11/27 | @ Edmonton | W 8-1 | 11-10-3 | 66 | 03/04 | QUEBEC | T 3-3 | 36-21-9 |
| 25 | 11/28 | @ Calgary | W 5-2 | 12-10-3 | 67 | 03/05 | @ New Jersey | T 1-1 | 36-21-10 |
| 26 | 12/01 | LOS ANGELES (B) | L 3-6 | 12-11-3 | 68 | 03/07 | OTTAWA | W 4-2 | 37-21-10 |
| 27 | 12/03 | TORONTO | W 4-3 | 13-11-3 | 69 | 03/11 | NY RANGERS | L 1-4 | 37-22-10 |
| 28 | 12/05 | @ Toronto | T 2-2 | 13-11-4 | 70 | 03/14 | @ Edmonton | W 5-4 | 38-22-10 |
| 29 | 12/06 | MONTREAL | W 2-0 | 14-11-4 | 71 | 03/16 | @ Calgary | W 1-0 | 39-22-10 |
| 30 | 12/08 | @ Detroit | W 3-2 | 15-11-4 | 72 | 03/20 | @ Montreal | L 2-6 | 39-23-10 |
| 31 | 12/10 | NY ISLANDERS | W 5-3 | 16-11-4 | 73 | 03/21 | TAMPA BAY | W 3-2 | 40-23-10 |
| 32 | 12/12 | @ Minnesota | W 3-0 | 17-11-4 | 74 | 03/25 | BUFFALO | L 4-6 | 40-24-10 |
| 33 | 12/17 | WINNIPEG | W 5-1 | 18-11-4 | 75 | 03/26 | @ NY Rangers | W 3-1 | 41-24-10 |
| 34 | 12/19 | @ Philadelphia | L 1-3 | 18-12-4 | 76 | 03/28 | HARTFORD | L 3-0 | 42-24-10 |
| 35 | 12/20 | MINNESOTA | W 4-0 | 19-12-4 | 77 | 04/01 | DETROIT | L 1-3 | 42-25-10 |
| 36 | 12/23 | @ Ottawa | W 4-2 | 20-12-4 | 78 | 04/03 | @ St. Louis | T 3-3 | 42-25-11 |
| 37 | 12/26 | ST. LOUIS | L 2-3 | 20-13-4 | 79 | 04/04 | ST. LOUIS | W 5-4 | 43-25-11 |
| 38 | 12/27 | DETROIT | L 0-4 | 20-14-4 | 80 | 04/08 | @ NY Islanders | W 3-2 | 44-25-11 |
| 39 | 12/29 | @ Detroit | W 6-3 | 21-14-4 | 81 | 04/10 | @ Tampa Bay | W 4-2 | 45-25-11 |
| 40 | 12/31 | TAMPA BAY | W 5-0 | 22-14-4 | 82 | 04/11 | TAMPA BAY | T 3-3 | 45-25-12 |
| 41 | 01/02 | @ Washington | T 2-2 | 22-14-5 | 83 | 04/13 | @ Minnesota | W 3-2 | 46-25-12 |
| 42 | 01/03 | WINNIPEG | W 4-1 | 23-14-5 | 84 | 04/15 | TORONTO | W 3-2 | 47-25-12 |

| PLAYER | GP | G | A | PTS | PIM | PLAYER | GP | G | A | PTS | PIM |
|-------------------|----|----|----|-----|-----|----------------------|----|---|---|-----|-----|
| ROENICK, JEREMY | 84 | 50 | 57 | 107 | 86 | BENNETT, ADAM | 16 | 0 | 2 | 2 | 8 |
| CHELIOS, CHRIS | 84 | 15 | 58 | 73 | 282 | LAUER, BRAD | 7 | 0 | 1 | 1 | 2 |
| LARMER, STEVE | 84 | 35 | 35 | 70 | 48 | TICHY, MILAN | 13 | 0 | 1 | 1 | 30 |
| SMITH, STEVE | 78 | 10 | 47 | 57 | 214 | *MUNI, CRAIG | 9 | 0 | 0 | 0 | 8 |
| SUTTER, BRENT | 65 | 20 | 34 | 54 | 67 | WAITE, JIMMY | 20 | 0 | 0 | 0 | 0 |
| RJUTTU, CHRISTIAN | 84 | 17 | 37 | 54 | 134 | KRIVOKRASOV, SERGEI | 4 | 0 | 0 | 0 | 2 |
| GOULET, MICHEL | 63 | 23 | 21 | 44 | 43 | ANDRIEVSKI, ALEXANDR | 1 | 0 | 0 | 0 | 0 |
| GRAHAM, DIRK | 84 | 20 | 17 | 34 | 139 | #BANCROFT, STEVE | 1 | 0 | 0 | 0 | 0 |
| MATTEAU, STEPHANE | 79 | 15 | 18 | 33 | 98 | TEPPER, STEPHEN | 1 | 0 | 0 | 0 | 0 |
| GILBERT, GREG | 77 | 13 | 19 | 32 | 57 | BUSKAS, ROD | 4 | 0 | 0 | 0 | 26 |
| LEMIEUX, JOCELYN | 81 | 10 | 21 | 31 | 111 | | | | | | |
| NOONAN, BRIAN | 63 | 16 | 14 | 30 | 82 | | | | | | |
| MARCHMENT, BRYAN | 78 | 5 | 15 | 20 | 313 | | | | | | |
| KUCERA, FRANTISEK | 71 | 5 | 14 | 19 | 59 | | | | | | |
| CHRISTIAN, DAVE | 60 | 4 | 14 | 18 | 12 | | | | | | |
| *MURPHY, JOE | 19 | 7 | 10 | 17 | 18 | | | | | | |
| #KRAVCHUK, IGOR | 38 | 6 | 9 | 15 | 30 | | | | | | |
| BROWN, KEITH | 33 | 2 | 6 | 8 | 39 | | | | | | |
| BROWN, ROB | 15 | 1 | 6 | 7 | 33 | | | | | | |
| #HUDSON, MIKE | 36 | 1 | 6 | 7 | 44 | | | | | | |
| RUSSELL, CAM | 67 | 2 | 4 | 6 | 151 | | | | | | |
| DYKHUIS, KARL | 12 | 0 | 5 | 5 | 0 | | | | | | |
| *MURRAY, TROY | 22 | 1 | 3 | 4 | 25 | | | | | | |
| BELFOUR, ED | 71 | 0 | 3 | 3 | 28 | | | | | | |
| GRIMSON, STU | 78 | 1 | 1 | 2 | 193 | | | | | | |

| GOALIES | GP | W | L | T | MINS | GA | SO | AVG |
|--------------|----|----|----|----|------|-----|----|------|
| BELFOUR, ED | 71 | 41 | 18 | 11 | 4106 | 177 | 7 | 2.59 |
| WAITE, JIMMY | 20 | 6 | 7 | 1 | 996 | 49 | 2 | 2.9 |



HISTORY OF THE BLACKHAWKS

1993-94 CHICAGO BLACKHAWKS 39-36-9, 87 POINTS, 5TH CENTRAL DIVISION

| GM | DATE | OPPONENT | RESULT | RECORD | GM | DATE | OPPONENT | RESULT | RECORD |
|----|-------|----------------|--------|---------|----|-------|----------------|--------|---------|
| 1 | 10/06 | FLORIDA | T 4-4 | 0-0-1 | 43 | 01/13 | TAMPA BAY | W 1-0 | 21-18-4 |
| 2 | 10/09 | @ Toronto | L 1-2 | 0-1-1 | 44 | 01/15 | @ NY Islanders | T 5-5 | 21-18-5 |
| 3 | 10/10 | WINNIPEG | W 4-3 | 1-1-1 | 45 | 01/16 | NY RANGERS | L 1-5 | 21-19-5 |
| 4 | 10/12 | @ Dallas | T 3-3 | 1-1-2 | 46 | 01/25 | @ Detroit | W 5-0 | 22-19-5 |
| 5 | 10/14 | HARTFORD | L 2-6 | 1-2-2 | 47 | 01/27 | DETROIT | L 3-4 | 22-20-5 |
| 6 | 10/16 | @ Winnipeg | L 0-1 | 1-3-2 | 48 | 01/29 | OTTAWA | T 3-3 | 22-20-6 |
| 7 | 10/18 | DALLAS | L 3-5 | 1-4-2 | 49 | 01/31 | @ Ottawa | W 1-0 | 23-20-6 |
| 8 | 10/21 | QUEBEC | W 3-2 | 2-4-2 | 50 | 02/02 | @ Vancouver | L 4-6 | 23-21-6 |
| 9 | 10/23 | DETROIT | W 4-2 | 3-4-2 | 51 | 02/04 | @ Edmonton | W 3-1 | 24-21-6 |
| 10 | 10/26 | ST. LOUIS | W 9-2 | 4-4-2 | 52 | 02/06 | @ Anaheim | W 3-2 | 25-21-6 |
| 11 | 10/28 | TORONTO | L 2-4 | 4-5-2 | 53 | 02/08 | @ San Jose (A) | L 3-4 | 25-22-6 |
| 12 | 10/30 | @ Pittsburgh | L 3-4 | 4-6-2 | 54 | 02/09 | @ Los Angeles | L 2-4 | 25-23-6 |
| 13 | 10/31 | PHILADELPHIA | L 6-9 | 4-7-2 | 55 | 02/11 | @ San Jose | L 3-4 | 25-24-6 |
| 14 | 11/04 | NY ISLANDERS | W 4-2 | 5-7-2 | 56 | 02/13 | @ San Jose | L 0-1 | 25-25-6 |
| 15 | 11/07 | EDMONTON | W 3-0 | 6-7-2 | 57 | 02/14 | @ Calgary | W 4-2 | 26-25-6 |
| 16 | 11/11 | PITTSBURGH | W 4-1 | 7-7-2 | 58 | 02/17 | VANCOUVER | L 2-4 | 26-26-6 |
| 17 | 11/13 | @ Toronto | W 3-2 | 8-7-2 | 59 | 02/18 | @ Winnipeg | W 7-2 | 27-26-6 |
| 18 | 11/14 | DALLAS | W 4-1 | 9-7-2 | 60 | 02/20 | NEW JERSEY | T 1-1 | 27-26-7 |
| 19 | 11/18 | @ Florida | W 3-2 | 10-7-2 | 61 | 02/24 | WINNIPEG | W 6-3 | 28-26-7 |
| 20 | 11/20 | @ Tampa Bay | L 3-4 | 10-8-2 | 62 | 02/25 | @ Buffalo | W 3-1 | 29-26-7 |
| 21 | 11/24 | @ Edmonton | W 3-1 | 11-8-2 | 63 | 02/27 | BOSTON | L 0-4 | 29-27-7 |
| 22 | 11/26 | @ Calgary | W 6-3 | 12-8-2 | 64 | 03/03 | CALGARY | W 4-2 | 30-27-7 |
| 23 | 11/29 | @ Vancouver | L 1-2 | 12-9-2 | 65 | 03/06 | LOS ANGELES | T 3-3 | 30-27-8 |
| 24 | 12/04 | @ New Jersey | T 2-2 | 12-9-3 | 66 | 03/08 | ANAHEIM (B) | W 3-0 | 31-27-8 |
| 25 | 12/07 | @ St. Louis | L 2-3 | 12-10-3 | 67 | 03/09 | @ Los Angeles | W 4-0 | 32-27-8 |
| 26 | 12/11 | @ Boston | W 5-4 | 13-10-3 | 68 | 03/11 | @ Anaheim | W 3-2 | 33-27-8 |
| 27 | 12/12 | SAN JOSE | W 2-1 | 14-10-3 | 69 | 03/13 | VANCOUVER | W 5-2 | 34-27-8 |
| 28 | 12/15 | @ Dallas | W 3-2 | 15-10-3 | 70 | 03/14 | @ Quebec | L 1-5 | 34-28-8 |
| 29 | 12/18 | @ Philadelphia | T 2-2 | 15-10-4 | 71 | 03/16 | @ Montreal | L 3-5 | 34-29-8 |
| 30 | 12/19 | ANAHEIM | W 2-0 | 16-10-4 | 72 | 03/18 | @ NY Rangers | W 7-3 | 35-29-8 |
| 31 | 12/21 | @ Detroit | L 1-5 | 16-11-4 | 73 | 03/20 | ST. LOUIS | L 3-4 | 35-30-8 |
| 32 | 12/23 | SAN JOSE | W 5-3 | 17-11-4 | 74 | 03/22 | @ Detroit | L 1-3 | 35-31-8 |
| 33 | 12/26 | @ St. Louis | L 2-3 | 17-12-4 | 75 | 03/24 | MONTREAL | T 5-5 | 35-31-9 |
| 34 | 12/27 | TORONTO | W 5-2 | 18-12-4 | 76 | 03/27 | DETROIT | L 1-3 | 35-32-9 |
| 35 | 12/29 | @ Winnipeg | L 2-3 | 18-13-4 | 77 | 03/30 | @ Hartford | L 2-3 | 35-33-9 |
| 36 | 12/31 | DALLAS | L 2-5 | 18-14-4 | 78 | 03/31 | WASHINGTON | L 3-6 | 35-34-9 |
| 37 | 01/02 | WINNIPEG | W 5-1 | 19-14-4 | 79 | 04/03 | CALGARY | W 2-1 | 36-34-9 |
| 38 | 01/04 | @ Dallas | W 2-1 | 20-14-4 | 80 | 04/05 | @ St. Louis | L 1-5 | 36-35-9 |
| 39 | 01/06 | ANAHEIM | L 2-6 | 20-15-4 | 81 | 04/08 | ST. LOUIS | W 6-1 | 37-35-9 |
| 40 | 01/08 | @ Washington | L 1-4 | 20-16-4 | 82 | 04/10 | LOS ANGELES | W 2-1 | 38-35-9 |
| 41 | 01/09 | EDMONTON | L 2-4 | 20-17-4 | 83 | 04/12 | @ Toronto | W 4-3 | 39-35-9 |
| 42 | 01/11 | BUFFALO | L 2-5 | 20-18-4 | 84 | 04/14 | TORONTO | L 4-6 | 39-36-9 |

| PLAYER | GP | G | A | PTS | PIM | PLAYER | GP | G | A | PTS | PIM |
|---------------------|----|----|----|-----|-----|---------------------|----|---|---|-----|-----|
| ROENICK, JEREMY | 84 | 46 | 61 | 107 | 125 | #MARCHMENT, BRYAN | 13 | 1 | 4 | 5 | 42 |
| MURPHY, JOE | 81 | 31 | 39 | 70 | 111 | *AMONTE, TONY | 7 | 1 | 3 | 4 | 6 |
| CHELIOS, CHRIS | 76 | 16 | 44 | 60 | 212 | #MUNI, CRAIG | 9 | 0 | 4 | 4 | 4 |
| SUTTER, BRENT | 73 | 9 | 29 | 38 | 43 | BELFOUR, ED | 70 | 0 | 4 | 4 | 61 |
| #NOONAN, BRIAN | 64 | 14 | 21 | 35 | 57 | CHRISTIAN, DAVE | 9 | 0 | 3 | 3 | 0 |
| GRAHAM, DIRK | 67 | 15 | 18 | 33 | 45 | KRIVOKRASOV, SERGEI | 9 | 1 | 0 | 1 | 4 |
| #MATTEAU, STEPHANE | 65 | 15 | 16 | 31 | 55 | DROPPA, IVAN | 12 | 0 | 1 | 1 | 12 |
| GOULET, MICHEL | 56 | 16 | 14 | 30 | 26 | HACKETT, JEFF | 22 | 0 | 1 | 1 | 2 |
| RUUTU, CHRISTIAN | 54 | 9 | 20 | 29 | 68 | #MURRAY, TROY | 12 | 0 | 1 | 1 | 6 |
| SMITH, STEVE | 57 | 5 | 22 | 27 | 174 | SOUCY, CHRISTIAN | 1 | 0 | 0 | 0 | 0 |
| SUTTER, RICH | 83 | 12 | 14 | 26 | 108 | HORACEK, TONY | 7 | 0 | 0 | 0 | 53 |
| *WEINRICH, ERIC | 54 | 3 | 23 | 26 | 31 | *DIRK, ROBERT | 6 | 0 | 0 | 0 | 26 |
| *POULIN, PATRICK | 58 | 12 | 13 | 25 | 40 | *SMYTH, GREG | 38 | 0 | 0 | 0 | 108 |
| #LEMIEUX, JOCELYN | 66 | 12 | 8 | 20 | 63 | | | | | | |
| #KUCERA, FRANTISEK | 60 | 4 | 13 | 17 | 34 | | | | | | |
| SHANTZ, JEFF | 52 | 3 | 13 | 16 | 30 | | | | | | |
| WILKINSON, NEIL | 72 | 3 | 9 | 12 | 116 | | | | | | |
| #TODD, KEVIN | 35 | 5 | 6 | 11 | 76 | | | | | | |
| *YSEBAERT, PAUL | 11 | 5 | 3 | 8 | 8 | | | | | | |
| *CARNEY, KEITH | 30 | 3 | 5 | 8 | 35 | | | | | | |
| DUBINSKY, STEVE | 27 | 2 | 6 | 8 | 16 | | | | | | |
| RUSSEL, CAM | 67 | 1 | 7 | 8 | 200 | | | | | | |
| *CUNNEYWORTH, RANDY | 16 | 4 | 3 | 7 | 13 | | | | | | |
| KIMBLE, DARIN | 65 | 4 | 2 | 6 | 133 | | | | | | |
| *SUTER, GARY | 16 | 2 | 3 | 5 | 18 | | | | | | |

| GOALIES | GP | W | L | T | MIN | GA | SO | AVG |
|------------------|----|----|----|---|------|-----|----|------|
| SOUCY, CHRISTIAN | 1 | 0 | 0 | 0 | 3 | 0 | 0 | 0 |
| BELFOUR, ED | 70 | 37 | 24 | 6 | 3998 | 178 | 7 | 2.67 |
| HACKETT, JEFF | 22 | 2 | 12 | 3 | 1084 | 62 | 0 | 3.43 |



HISTORY



HISTORY OF THE BLACKHAWKS

1994-95 CHICAGO BLACKHAWKS 24-19-5, 53 POINTS, 3RD CENTRAL DIVISION

| GM | DATE | OPPONENT | RESULT | RECORD | GM | DATE | OPPONENT | RESULT | RECORD |
|----|-------|---------------|--------|---------|----|-------|-------------|--------|---------|
| 1 | 01/20 | @ Detroit | L 1-4 | 0-1-0 | 42 | 04/21 | WINNIPEG | L 1-2 | 19-19-5 |
| 2 | 01/23 | @ Winnipeg | L 3-5 | 0-2-0 | 43 | 04/23 | @ St. Louis | T 2-2 | 19-19-5 |
| 3 | 01/25 | EDMONTON | W 5-1 | 1-2-0 | 44 | 04/25 | VANCOUVER | W 4-3 | 20-19-5 |
| 4 | 01/27 | TORONTO | W 4-1 | 2-2-0 | 45 | 04/27 | DALLAS | W 5-1 | 21-19-5 |
| 5 | 01/29 | @ Los Angeles | W 6-3 | 3-2-0 | 46 | 04/30 | @ Detroit | W 4-0 | 22-19-5 |
| 6 | 01/30 | @ San Jose | L 1-2 | 3-3-0 | 47 | 05/01 | WINNIPEG | W 3-2 | 23-19-5 |
| 7 | 02/01 | @ Edmonton | W 7-0 | 4-3-0 | 48 | 05/03 | LOS ANGELES | W 5-1 | 24-19-5 |
| 8 | 02/03 | @ Calgary | W 4-3 | 5-3-0 | | | | | |
| 9 | 02/05 | @ Vancouver | W 9-4 | 6-3-0 | | | | | |
| 10 | 02/07 | @ Anaheim | W 3-0 | 7-3-0 | | | | | |
| 11 | 02/09 | @ St. Louis | W 5-0 | 8-3-0 | | | | | |
| 12 | 02/13 | @ Toronto | L 2-4 | 8-4-0 | | | | | |
| 13 | 02/16 | CALGARY | T 2-2 | 8-4-1 | | | | | |
| 14 | 02/19 | EDMONTON | W 4-1 | 9-4-1 | | | | | |
| 15 | 02/20 | SAN JOSE | W 3-2 | 10-4-1 | | | | | |
| 16 | 02/23 | DETROIT | L 2-4 | 10-5-1 | | | | | |
| 17 | 02/26 | @ Dallas | W 2-1 | 11-5-1 | | | | | |
| 18 | 02/28 | @ Los Angeles | W 8-4 | 12-5-1 | | | | | |
| 19 | 03/01 | @ Anaheim | L 1-3 | 12-6-1 | | | | | |
| 20 | 03/03 | @ Edmonton | W 5-2 | 13-6-1 | | | | | |
| 21 | 03/05 | ANAHEIM | W 3-0 | 14-6-1 | | | | | |
| 22 | 03/07 | CALGARY | L 3-6 | 14-7-1 | | | | | |
| 23 | 03/09 | LOS ANGELES | L 3-4 | 14-8-1 | | | | | |
| 24 | 03/11 | @ Toronto | T 2-2 | 14-8-2 | | | | | |
| 25 | 03/13 | @ Dallas | L 2-4 | 14-9-2 | | | | | |
| 26 | 03/16 | VANCOUVER | W 9-2 | 15-9-2 | | | | | |
| 27 | 03/19 | @ Winnipeg | W 3-2 | 16-9-2 | | | | | |
| 28 | 03/21 | @ San Jose | W 7-3 | 17-9-2 | | | | | |
| 29 | 03/23 | @ Vancouver | W 3-1 | 18-9-2 | | | | | |
| 30 | 03/26 | ANAHEIM | W 5-2 | 19-9-2 | | | | | |
| 31 | 03/29 | ST. LOUIS | L 1-3 | 19-10-2 | | | | | |
| 32 | 03/31 | TORONTO | T 3-3 | 19-10-3 | | | | | |
| 33 | 04/02 | DALLAS | L 1-2 | 19-11-3 | | | | | |
| 34 | 04/04 | @ Calgary | L 2-3 | 19-12-3 | | | | | |
| 35 | 04/05 | @ Winnipeg | L 1-4 | 19-13-3 | | | | | |
| 36 | 04/09 | DETROIT | L 1-4 | 19-14-3 | | | | | |
| 37 | 04/12 | SAN JOSE | L 2-3 | 19-15-3 | | | | | |
| 38 | 04/14 | DETROIT | L 1-3 | 19-16-3 | | | | | |
| 39 | 04/16 | @ Dallas | L 0-2 | 19-17-3 | | | | | |
| 40 | 04/17 | TORONTO | L 1-3 | 19-18-3 | | | | | |
| 41 | 04/19 | ST. LOUIS | T 2-2 | 19-18-4 | | | | | |

NOTE: 1994-95 season shortened to 48 games due to 104-day lockout (Oct. 1, 1994 - Jan. 11, 1995).



HISTORY

| PLAYER | GP | G | A | PTS | PIM | PLAYER | GP | G | A | PTS | PIM |
|---------------------|----|----|----|-----|-----|------------------|----|---|---|-----|-----|
| NICHOLLS, BERNIE | 48 | 22 | 29 | 51 | 32 | CARNEY, KEITH | 18 | 1 | 0 | 1 | 11 |
| MURPHY, JOE | 40 | 23 | 18 | 41 | 89 | HORACEK, TONY | 19 | 0 | 1 | 1 | 25 |
| CHELIOS, CHRIS | 48 | 5 | 33 | 38 | 72 | *WAITE, JIMMY | 2 | 0 | 0 | 0 | 0 |
| SUTER, GARY | 48 | 10 | 27 | 37 | 42 | GAUTHIER, DANIEL | 5 | 0 | 0 | 0 | 0 |
| AMONTE, TONY | 48 | 15 | 20 | 35 | 41 | HACKETT, JEFF | 7 | 0 | 0 | 0 | 0 |
| ROENICK, JEREMY | 33 | 10 | 24 | 34 | 14 | KIMBLE, DARIN | 14 | 0 | 0 | 0 | 30 |
| POULIN, PATRICK | 45 | 15 | 15 | 30 | 53 | #SUTTER, RICH | 15 | 0 | 0 | 0 | 28 |
| KRIVOKRASOV, SERGEI | 41 | 12 | 7 | 19 | 33 | DUBINSKY, STEVE | 16 | 0 | 0 | 0 | 8 |
| SHANTZ, JEFF | 45 | 6 | 12 | 18 | 33 | | | | | | |
| SUTTER, BRENT | 47 | 7 | 8 | 15 | 51 | | | | | | |
| GRAHAM, DIRK | 40 | 4 | 9 | 13 | 42 | | | | | | |
| WEINRICH, ERIC | 48 | 3 | 10 | 13 | 33 | | | | | | |
| SMITH, STEVE | 48 | 1 | 12 | 13 | 128 | | | | | | |
| #YSEBAERT, PAUL | 15 | 4 | 5 | 9 | 6 | | | | | | |
| *SAVARD, DENIS | 12 | 4 | 4 | 8 | 8 | | | | | | |
| *CRAVEN, MURRAY | 16 | 4 | 3 | 7 | 2 | | | | | | |
| #RUUTTU, CHRISTIAN | 20 | 2 | 5 | 7 | 6 | | | | | | |
| GRIEVE, BRENT | 24 | 1 | 5 | 6 | 23 | | | | | | |
| *CUMMINS, JIM | 27 | 3 | 1 | 4 | 117 | | | | | | |
| *DIDUCK, GERALD | 13 | 1 | 0 | 1 | 48 | | | | | | |
| RUSSELL, CAM | 33 | 1 | 3 | 4 | 88 | | | | | | |
| SMYTH, GREG | 22 | 0 | 3 | 3 | 33 | | | | | | |
| BELFOUR, ED | 42 | 0 | 3 | 3 | 11 | | | | | | |
| DAZE, ERIC | 4 | 1 | 1 | 2 | 2 | | | | | | |
| JOHANSON, ROGER | 11 | 1 | 0 | 1 | 6 | | | | | | |

| GOALIES | GP | W | L | T | MINs | GA | SO | AVG |
|---------------|----|----|----|---|------|----|----|------|
| BELFOUR, ED | 42 | 22 | 15 | 3 | 2450 | 93 | 5 | 2.28 |
| HACKETT, JEFF | 7 | 1 | 3 | 2 | 328 | 13 | 0 | 2.38 |
| WAITE, JIMMY | 2 | 1 | 1 | 0 | 119 | 5 | 0 | 2.52 |

HISTORY OF THE BLACKHAWKS

1995-96 CHICAGO BLACKHAWKS 40-28-14, 94 POINTS, 2ND CENTRAL DIVISION

| GM | DATE | OPPONENT | RESULT | RECORD | GM | DATE | OPPONENT | RESULT | RECORD |
|----|-------|---------------|--------|---------|----|-------|----------------|--------|----------|
| 1 | 10/07 | @ San Jose | W 4-3 | 1-0-0 | 42 | 01/06 | @ Detroit | L 0-3 | 20-14-8 |
| 2 | 10/10 | @ Los Angeles | L 5-6 | 1-1-0 | 43 | 01/07 | DALLAS | W 5-2 | 21-14-8 |
| 3 | 10/12 | PITTSBURGH | W 5-1 | 2-1-0 | 44 | 01/09 | @ NY Islanders | T 3-3 | 21-14-9 |
| 4 | 10/14 | @ Hartford | L 2-3 | 2-2-0 | 45 | 01/12 | ANAHEIM | W 3-0 | 22-14-9 |
| 5 | 10/15 | CALGARY | T 1-1 | 2-2-1 | 46 | 01/14 | LOS ANGELES | W 5-2 | 23-14-9 |
| 6 | 10/17 | @ Florida | W 6-3 | 3-2-1 | 47 | 01/17 | WASHINGTON | L 2-3 | 23-15-9 |
| 7 | 10/19 | TAMPA BAY | L 1-4 | 3-3-1 | 48 | 01/22 | @ Ottawa | W 7-3 | 24-15-9 |
| 8 | 10/21 | @ St. Louis | W 4-1 | 4-3-1 | 49 | 01/24 | @ Toronto | T 2-2 | 24-15-10 |
| 9 | 10/22 | PHILADELPHIA | W 5-4 | 5-3-1 | 50 | 01/25 | SAN JOSE | W 2-1 | 25-15-10 |
| 10 | 10/26 | TORONTO | L 1-2 | 5-4-1 | 51 | 01/27 | DETROIT | T 5-5 | 25-15-11 |
| 11 | 10/28 | @ Montreal | L 3-5 | 5-5-1 | 52 | 01/31 | @ Edmonton | W 4-0 | 26-15-11 |
| 12 | 10/29 | BUFFALO | W 6-3 | 6-5-1 | 53 | 02/03 | @ San Jose | W 4-1 | 27-15-11 |
| 13 | 11/01 | @ Dallas | T 1-1 | 6-5-2 | 54 | 02/04 | @ Anaheim | W 4-1 | 28-15-11 |
| 14 | 11/05 | COLORADO | L 3-7 | 6-6-2 | 55 | 02/06 | @ Los Angeles | W 5-2 | 29-15-11 |
| 15 | 11/09 | VANCOUVER | W 5-2 | 7-6-2 | 56 | 02/08 | @ St. Louis | W 6-1 | 30-15-11 |
| 16 | 11/11 | @ Washington | W 4-1 | 8-6-2 | 57 | 02/10 | @ Pittsburgh | L 3-6 | 30-16-11 |
| 17 | 11/12 | EDMONTON | T 4-4 | 8-6-3 | 58 | 02/15 | BOSTON | W 3-0 | 31-16-11 |
| 18 | 11/14 | @ Winnipeg | L 5-6 | 8-7-3 | 59 | 02/18 | EDMONTON | W 4-1 | 32-16-11 |
| 19 | 11/16 | NY RANGERS | W 3-1 | 9-7-3 | 60 | 02/22 | ST. LOUIS | L 3-4 | 32-17-11 |
| 20 | 11/19 | SAN JOSE | L 2-3 | 9-8-3 | 61 | 02/23 | @ Winnipeg | L 0-1 | 32-18-11 |
| 21 | 11/22 | @ Colorado | L 2-6 | 9-9-3 | 62 | 02/25 | @ Philadelphia | L 2-3 | 32-19-11 |
| 22 | 11/24 | @ Anaheim | W 5-4 | 10-9-3 | 63 | 02/29 | COLORADO | W 4-3 | 33-19-11 |
| 23 | 11/26 | @ Calgary | T 2-2 | 10-9-4 | 64 | 03/01 | @ Colorado | L 3-5 | 33-20-11 |
| 24 | 11/28 | @ Edmonton | W 5-3 | 11-9-4 | 65 | 03/03 | DETROIT | L 2-6 | 33-21-11 |
| 25 | 11/29 | @ Vancouver | T 2-2 | 11-9-5 | 66 | 03/05 | @ Tampa Bay | L 0-2 | 33-22-11 |
| 26 | 12/02 | @ Winnipeg | T 2-2 | 11-9-6 | 67 | 03/08 | LOS ANGELES | L 2-4 | 33-23-11 |
| 27 | 12/06 | @ NY Rangers | T 5-5 | 11-9-7 | 68 | 03/11 | FLORIDA | W 8-4 | 34-23-11 |
| 28 | 12/07 | OTTAWA | L 2-5 | 11-10-7 | 69 | 03/14 | VANCOUVER | W 5-1 | 35-23-11 |
| 29 | 12/10 | HARTFORD | W 4-1 | 12-10-7 | 70 | 03/17 | NY ISLANDERS | W 5-1 | 36-23-11 |
| 30 | 12/13 | @ Detroit | L 1-3 | 12-11-7 | 71 | 03/20 | CALGARY | L 2-3 | 36-24-11 |
| 31 | 12/15 | MONTREAL | L 1-4 | 12-12-7 | 72 | 03/22 | @ New Jersey | W 4-2 | 37-24-11 |
| 32 | 12/17 | WINNIPEG | W 3-1 | 13-12-7 | 73 | 03/24 | ANAHEIM | T 2-2 | 37-24-12 |
| 33 | 12/20 | @ Toronto | W 4-2 | 14-12-7 | 74 | 03/27 | @ Calgary | L 0-1 | 37-25-12 |
| 34 | 12/21 | TORONTO | T 3-3 | 14-12-8 | 75 | 03/29 | @ Vancouver | L 2-4 | 37-26-12 |
| 35 | 12/23 | @ Dallas | W 2-0 | 15-12-8 | 76 | 03/31 | DALLAS | W 5-3 | 38-26-12 |
| 36 | 12/26 | DALLAS | W 5-3 | 16-12-8 | 77 | 04/03 | @ Toronto | W 5-2 | 39-26-12 |
| 37 | 12/28 | WINNIPEG | W 4-3 | 17-12-8 | 78 | 04/05 | @ Dallas | T 3-3 | 39-26-13 |
| 38 | 12/29 | @ Buffalo | W 5-2 | 18-12-8 | 79 | 04/07 | DETROIT | L 1-4 | 39-27-13 |
| 39 | 12/31 | NEW JERSEY | W 5-0 | 19-12-8 | 80 | 04/11 | TORONTO | W 5-2 | 40-27-13 |
| 40 | 01/02 | @ Boston | W 5-2 | 20-12-8 | 81 | 04/12 | @ Detroit | L 3-5 | 40-28-13 |
| 41 | 01/04 | ST. LOUIS | L 1-3 | 20-13-8 | 82 | 04/14 | ST. LOUIS | T 2-2 | 40-28-14 |

| PLAYER | GP | G | A | PTS | PIM | PLAYER | GP | G | A | PTS | PIM |
|---------------------|----|----|----|-----|-----|------------------|----|---|---|-----|-----|
| CHELIOS, CHRIS | 81 | 14 | 58 | 72 | 140 | MOREAU, ETHAN | 8 | 0 | 1 | 1 | 4 |
| ROENICK, JEREMY | 66 | 32 | 35 | 67 | 109 | "CICCONI, ENRICO | 11 | 0 | 1 | 1 | 48 |
| SUTER, GARY | 82 | 20 | 47 | 67 | 80 | HACKETT, JEFF | 35 | 0 | 1 | 1 | 8 |
| AMONTE, TONY | 81 | 31 | 32 | 63 | 62 | WAITE, JIMMY | 1 | 0 | 0 | 0 | 0 |
| NICHOLLS, BERNIE | 59 | 19 | 41 | 60 | 60 | COLE, DANTON | 2 | 0 | 0 | 0 | 0 |
| DAZE, ERIC | 80 | 30 | 23 | 53 | 18 | DROPPA, IVAN | 7 | 0 | 0 | 0 | 2 |
| MURPHY, JOE | 70 | 22 | 29 | 51 | 86 | WERENKA, BRAD | 9 | 0 | 0 | 0 | 8 |
| SAVARD, DENIS | 69 | 13 | 35 | 48 | 102 | PROKOPEC, MIKE | 9 | 0 | 0 | 0 | 5 |
| CRAVEN, MURRAY | 66 | 18 | 29 | 47 | 36 | | | | | | |
| PROBERT, BOB | 78 | 19 | 21 | 40 | 237 | | | | | | |
| SUTTER, BRENT | 80 | 13 | 27 | 40 | 56 | | | | | | |
| SHANTZ, JEFF | 78 | 6 | 14 | 20 | 24 | | | | | | |
| CARNEY, KEITH | 82 | 5 | 14 | 19 | 94 | | | | | | |
| KRIVOKRASOV, SERGEI | 46 | 6 | 10 | 16 | 32 | | | | | | |
| #POULIN, PATRICK | 38 | 7 | 8 | 15 | 16 | | | | | | |
| WEINRICH, ERIC | 77 | 5 | 10 | 15 | 65 | | | | | | |
| #JULANOV, IGOR | 53 | 1 | 8 | 9 | 92 | | | | | | |
| SMITH, STEVE | 37 | 0 | 9 | 9 | 71 | | | | | | |
| BLACK, JAMES | 13 | 3 | 3 | 6 | 16 | | | | | | |
| GRIEVE, BRENT | 28 | 2 | 4 | 6 | 180 | | | | | | |
| CUMMINS, JIM | 52 | 2 | 4 | 6 | 180 | | | | | | |
| DUBINSKY, STEVE | 43 | 2 | 3 | 5 | 14 | | | | | | |
| MILLER, KIP | 10 | 1 | 4 | 5 | 2 | | | | | | |
| RUSSELL, CAM | 61 | 2 | 2 | 4 | 128 | | | | | | |
| BEUFORD, ED | 50 | 0 | 2 | 2 | 36 | | | | | | |

| GOALIES | GP | W | L | T | MINS | GA | SO | AVG |
|---------------|----|----|----|----|------|-----|----|------|
| BEUFORD, ED | 50 | 22 | 17 | 10 | 2956 | 135 | 1 | 2.74 |
| HACKETT, JEFF | 35 | 18 | 11 | 4 | 2000 | 80 | 4 | 2.4 |
| WAITE, JIMMY | 1 | 0 | 0 | 0 | 31 | 0 | 0 | 0 |

HISTORY



HISTORY OF THE BLACKHAWKS

1996-97 CHICAGO BLACKHAWKS 34-35-13, 81 POINTS, 5TH CENTRAL DIVISION

| GM | DATE | OPPONENT | RESULT | RECORD | GM | DATE | OPPONENT | RESULT | RECORD |
|----|-------|----------------|--------|---------|----|-------|----------------|--------|----------|
| 1 | 10/05 | @ Washington | W 5-2 | 1-0-0 | 42 | 01/02 | PHOENIX | L 2-4 | 15-21-6 |
| 2 | 10/06 | @ St. Louis | W 4-1 | 2-0-0 | 43 | 01/05 | DETROIT | T 5-5 | 15-21-7 |
| 3 | 10/09 | ANAHEIM | L 0-2 | 2-1-0 | 44 | 01/08 | EDMONTON | W 4-1 | 16-21-7 |
| 4 | 10/11 | COLORADO | L 0-2 | 2-2-0 | 45 | 01/10 | @ New Jersey | T 3-3 | 16-21-8 |
| 5 | 10/13 | DALLAS | L 3-5 | 2-3-0 | 46 | 01/11 | @ Detroit | W 3-1 | 17-21-8 |
| 6 | 10/15 | @ Toronto | W 3-1 | 3-3-0 | 47 | 01/13 | TAMPA BAY | L 0-2 | 17-22-8 |
| 7 | 10/17 | DETROIT | W 2-1 | 4-3-0 | 48 | 01/20 | @ Buffalo | L 1-2 | 17-23-8 |
| 8 | 10/20 | LOS ANGELES | W 2-1 | 5-3-0 | 49 | 01/22 | VANCOUVER | L 3-4 | 17-24-8 |
| 9 | 10/24 | ST. LOUIS | W 6-4 | 6-3-0 | 50 | 01/24 | TORONTO | L 1-2 | 17-25-8 |
| 10 | 10/25 | @ Detroit | T 2-2 | 6-3-1 | 51 | 01/25 | @ NY Islanders | L 2-3 | 17-26-8 |
| 11 | 10/27 | SAN JOSE | L 2-6 | 6-4-1 | 52 | 01/27 | @ NY Rangers | W 2-1 | 18-26-8 |
| 12 | 10/29 | @ Tampa Bay | T 2-2 | 6-4-2 | 53 | 02/01 | @ Los Angeles | W 3-2 | 19-26-8 |
| 13 | 10/30 | @ Florida | L 2-3 | 6-5-2 | 54 | 02/03 | @ San Jose | W 4-2 | 20-26-8 |
| 14 | 11/01 | @ Dallas | W 3-2 | 7-5-2 | 55 | 02/06 | @ Phoenix | L 2-3 | 20-27-8 |
| 15 | 11/03 | EDMONTON | W 4-2 | 8-5-2 | 56 | 02/08 | @ Colorado | W 4-2 | 21-27-8 |
| 16 | 11/07 | NEW JERSEY | L 2-4 | 8-6-2 | 57 | 02/13 | SAN JOSE | W 7-3 | 22-27-8 |
| 17 | 11/09 | @ Philadelphia | W 4-1 | 9-6-2 | 58 | 02/15 | NY RANGERS | W 2-0 | 23-27-8 |
| 18 | 11/10 | OTTAWA | W 2-0 | 10-6-2 | 59 | 02/17 | @ St. Louis | L 2-4 | 23-28-8 |
| 19 | 11/14 | CALGARY | L 1-2 | 10-7-2 | 60 | 02/20 | BOSTON | W 5-3 | 24-28-8 |
| 20 | 11/15 | @ Ottawa | L 3-4 | 10-8-2 | 61 | 02/22 | @ Pittsburgh | W 5-2 | 25-28-8 |
| 21 | 11/17 | LOS ANGELES | L 2-4 | 10-9-2 | 62 | 02/25 | DALLAS | L 0-1 | 25-29-8 |
| 22 | 11/19 | @ Edmonton | T 4-4 | 10-9-3 | 63 | 02/26 | @ Hartford | T 2-2 | 25-29-9 |
| 23 | 11/21 | @ Vancouver | L 1-2 | 10-10-3 | 64 | 03/01 | @ Colorado | L 1-2 | 25-30-9 |
| 24 | 11/22 | @ Calgary | W 5-2 | 11-10-3 | 65 | 03/02 | @ Phoenix | W 4-0 | 26-30-9 |
| 25 | 11/27 | @ San Jose | L 2-3 | 11-11-3 | 66 | 03/05 | @ Vancouver | T 1-1 | 26-30-10 |
| 26 | 11/29 | @ Anaheim | L 0-2 | 11-12-3 | 67 | 03/08 | PHOENIX | L 0-2 | 26-31-10 |
| 27 | 11/30 | @ Los Angeles | W 5-3 | 12-12-3 | 68 | 03/10 | VANCOUVER | T 2-2 | 26-31-11 |
| 28 | 12/06 | MONTREAL | L 1-3 | 12-13-3 | 69 | 03/12 | @ Toronto | W 3-2 | 27-31-11 |
| 29 | 12/07 | @ Montreal | L 2-3 | 12-14-3 | 70 | 03/14 | @ Dallas | T 4-4 | 27-31-12 |
| 30 | 12/09 | TORONTO | L 1-3 | 12-15-3 | 71 | 03/16 | NY ISLANDERS | W 5-4 | 28-31-12 |
| 31 | 12/12 | @ Detroit | L 2-6 | 12-16-3 | 72 | 03/20 | PHOENIX | L 2-4 | 28-32-12 |
| 32 | 12/13 | @ St. Louis | W 4-1 | 13-16-3 | 73 | 03/23 | DETROIT | W 5-3 | 29-32-12 |
| 33 | 12/16 | PITTSBURGH | W 2-1 | 14-16-3 | 74 | 03/26 | WASHINGTON | W 5-3 | 30-32-12 |
| 34 | 12/18 | DALLAS | L 2-3 | 14-17-3 | 75 | 03/28 | ANAHEIM | L 3-4 | 30-33-12 |
| 35 | 12/20 | FLORIDA | L 1-3 | 14-18-3 | 76 | 03/30 | BUFFALO | W 3-2 | 31-33-12 |
| 36 | 12/22 | PHILADELPHIA | T 2-2 | 14-18-4 | 77 | 04/01 | @ Anaheim | T 3-3 | 31-33-13 |
| 37 | 12/23 | @ Boston | T 3-3 | 14-18-5 | 78 | 04/03 | @ Edmonton | L 2-4 | 31-34-13 |
| 38 | 12/26 | ST. LOUIS | T 4-4 | 14-18-6 | 79 | 04/06 | @ Calgary | W 2-1 | 32-34-13 |
| 39 | 12/28 | @ Toronto | L 4-5 | 14-19-6 | 80 | 04/09 | ST. LOUIS | L 0-1 | 32-35-13 |
| 40 | 12/29 | HARTFORD | W 4-3 | 15-19-6 | 81 | 04/11 | CALGARY | W 7-3 | 33-35-13 |
| 41 | 12/31 | COLORADO | L 1-4 | 15-20-6 | 82 | 04/13 | @ Dallas | W 5-2 | 34-35-13 |

| PLAYER | GP | G | A | PTS | PIM | PLAYER | GP | G | A | PTS | PIM |
|---------------------|----|----|----|-----|-----|-------------------|----|---|---|-----|-----|
| AMONTE, TONY | 81 | 41 | 36 | 77 | 64 | HACKETT, JEFF | 41 | 0 | 1 | 1 | 6 |
| ZHAMNOV, ALEX | 74 | 20 | 42 | 62 | 56 | KLIMOVICH, SERGEI | 1 | 0 | 0 | 0 | 2 |
| CHELIOS, CHRIS | 72 | 10 | 38 | 48 | 112 | WAITE, JIMMY | 2 | 0 | 0 | 0 | 0 |
| DAZE, ERIC | 71 | 22 | 19 | 41 | 16 | DUBINSKY, STEVE | 5 | 0 | 0 | 0 | 0 |
| CRAVEN, MURRAY | 75 | 8 | 27 | 35 | 12 | #PROKOPEC, MIKE | 6 | 0 | 0 | 0 | 6 |
| WEINRICH, ERIC | 81 | 7 | 25 | 32 | 62 | *TERRERI, CHRIS | 7 | 0 | 0 | 0 | 0 |
| MOREAU, ETHAN | 82 | 15 | 16 | 31 | 123 | CHYZOWSKI, DAVE | 8 | 0 | 0 | 0 | 6 |
| MILLER, KEVIN | 69 | 14 | 17 | 31 | 41 | MC RAE, BASIL | 8 | 0 | 0 | 0 | 12 |
| SHANTZ, JEFF | 69 | 9 | 21 | 30 | 28 | SMITH, STEVE | 21 | 0 | 0 | 0 | 29 |
| SUTER, GARY | 82 | 7 | 21 | 28 | 70 | #BELFOUR, ED | 33 | 0 | 0 | 0 | 26 |
| SAVARD, DENIS | 69 | 9 | 18 | 27 | 60 | | | | | | |
| KRIVOKRASOV, SERGEI | 67 | 13 | 11 | 24 | 42 | | | | | | |
| BLACK, JAMES | 64 | 12 | 11 | 23 | 20 | | | | | | |
| PROBERT, BOB | 82 | 9 | 14 | 23 | 326 | | | | | | |
| CARNEY, KEITH | 81 | 3 | 15 | 18 | 62 | | | | | | |
| SUTTER, BRENT | 39 | 7 | 7 | 14 | 18 | | | | | | |
| *DAHLEN, ULF | 30 | 6 | 8 | 14 | 10 | | | | | | |
| CUMMINS, JIM | 65 | 6 | 6 | 12 | 199 | | | | | | |
| *SYKORA, MICHAL | 28 | 1 | 9 | 10 | 10 | | | | | | |
| CICCONI, ENRICO | 67 | 2 | 2 | 4 | 233 | | | | | | |
| CREIGHTON, ADAM | 19 | 1 | 2 | 3 | 13 | | | | | | |
| RUSSELL, CAM | 44 | 1 | 1 | 2 | 65 | | | | | | |
| LEROUX, JEAN-YVES | 1 | 0 | 1 | 1 | 5 | | | | | | |
| LAFLAMME, CHRISTIAN | 4 | 0 | 1 | 1 | 2 | | | | | | |
| GRONMAN, TUOMAS | 16 | 0 | 1 | 1 | 13 | | | | | | |

| GOALIES | GP | W | L | T | MINS | GA | SO | AVG |
|----------------|----|----|----|---|------|----|----|------|
| BELFOUR, ED | 33 | 11 | 15 | 6 | 1966 | 88 | 1 | 2.69 |
| HACKETT, JEFF | 41 | 19 | 18 | 4 | 2473 | 89 | 2 | 2.16 |
| TERRERI, CHRIS | 7 | 4 | 1 | 2 | 429 | 19 | 0 | 2.66 |
| WAITE, JIMMY | 2 | 0 | 1 | 1 | 105 | 7 | 0 | 4 |



HISTORY OF THE BLACKHAWKS

1997-98 CHICAGO BLACKHAWKS 30-39-13, 73 POINTS, 5TH CENTRAL DIVISION

| GM | DATE | OPPONENT | RESULT | RECORD | GM | DATE | OPPONENT | RESULT | RECORD |
|----|-------|------------------|--------|---------|----|-------|----------------|--------|----------|
| 1 | 10/01 | @ Phoenix | L 2-6 | 0-1-0 | 42 | 01/05 | CALGARY | T 1-1 | 15-18-9 |
| 2 | 10/04 | @ San Jose | L 2-3 | 0-2-0 | 43 | 01/09 | PHOENIX | L 2-4 | 15-19-9 |
| 3 | 10/09 | TAMPA BAY | L 1-4 | 0-3-0 | 44 | 01/10 | @ Toronto | W 4-3 | 16-19-9 |
| 4 | 10/10 | @ Dallas | L 0-7 | 0-4-0 | 45 | 01/12 | VANCOUVER | W 3-2 | 17-19-9 |
| 5 | 10/13 | @ Phoenix | L 1-2 | 0-5-0 | 46 | 01/14 | @ Carolina | W 4-1 | 18-18-9 |
| 6 | 10/15 | WASHINGTON | L 0-2 | 0-6-0 | 47 | 01/15 | @ Washington | L 2-3 | 18-20-9 |
| 7 | 10/17 | ST. LOUIS | L 0-2 | 0-7-0 | 48 | 01/20 | NY ISLANDERS | W 5-2 | 19-20-9 |
| 8 | 10/19 | BUFFALO | W 5-2 | 1-7-0 | 49 | 01/22 | TORONTO | L 0-3 | 19-21-9 |
| 9 | 10/22 | @ N.Y. Rangers | W 1-0 | 2-7-0 | 50 | 01/24 | ST. LOUIS | W 5-4 | 20-21-9 |
| 10 | 10/24 | DALLAS | L 0-2 | 2-8-0 | 51 | 01/29 | @ San Jose | W 3-0 | 21-21-9 |
| 11 | 10/26 | CAROLINA | L 2-3 | 2-9-0 | 52 | 01/31 | @ Los Angeles | L 0-3 | 21-22-9 |
| 12 | 10/27 | @ Montreal | L 2-4 | 2-10-0 | 53 | 02/01 | @ Anaheim | L 3-4 | 21-23-9 |
| 13 | 10/29 | VANCOUVER | W 3-0 | 3-10-0 | 54 | 02/03 | @ Phoenix | W 4-2 | 22-23-9 |
| 14 | 10/31 | SAN JOSE | W 5-3 | 4-10-0 | 55 | 02/05 | @ Colorado | L 2-4 | 22-24-9 |
| 15 | 11/02 | PITTSBURGH | W 3-1 | 5-10-0 | 56 | 02/07 | @ Dallas | L 1-3 | 22-25-9 |
| 16 | 11/06 | ST. LOUIS | W 2-1 | 6-10-0 | 57 | 02/26 | LOS ANGELES | L 4-7 | 22-26-9 |
| 17 | 11/08 | @ N.Y. Islanders | W 4-2 | 7-10-0 | 58 | 02/28 | @ Colorado | W 4-0 | 23-26-9 |
| 18 | 11/10 | CALGARY | T 1-1 | 7-10-1 | 59 | 03/01 | DALLAS | T 2-2 | 23-26-10 |
| 19 | 11/11 | @ Toronto | L 2-5 | 7-11-1 | 60 | 03/03 | @ St. Louis | L 3-5 | 23-27-10 |
| 20 | 11/13 | TORONTO | L 1-2 | 7-12-1 | 61 | 03/05 | @ Pittsburgh | T 2-2 | 23-27-11 |
| 21 | 11/16 | DETROIT | T 3-3 | 7-12-2 | 62 | 03/07 | @ Boston | W 2-1 | 24-27-11 |
| 22 | 11/19 | @ Anaheim | W 4-0 | 8-12-2 | 63 | 03/09 | EDMONTON | L 3-4 | 24-28-11 |
| 23 | 11/20 | @ Los Angeles | L 3-4 | 8-13-2 | 64 | 03/12 | @ Detroit | L 0-3 | 24-29-11 |
| 24 | 11/22 | @ Vancouver | W 5-4 | 9-13-2 | 65 | 03/14 | @ Tampa Bay | L 0-1 | 24-30-11 |
| 25 | 11/25 | @ Edmonton | T 2-2 | 9-13-3 | 66 | 03/15 | @ Florida | W 8-4 | 25-30-11 |
| 26 | 11/27 | @ Calgary | T 2-2 | 9-13-4 | 67 | 03/17 | @ Buffalo | W 5-3 | 26-30-11 |
| 27 | 11/29 | @ Ottawa | W 3-2 | 10-13-4 | 68 | 03/19 | MONTREAL | W 1-0 | 27-30-11 |
| 28 | 12/04 | COLORADO | L 1-2 | 10-14-4 | 69 | 03/22 | BOSTON | W 1-0 | 28-30-11 |
| 29 | 12/07 | EDMONTON | T 3-3 | 10-14-5 | 70 | 03/23 | @ Detroit | T 5-5 | 28-30-12 |
| 30 | 12/10 | PHOENIX | T 3-3 | 10-14-6 | 71 | 03/25 | ANAHEIM | L 2-3 | 28-31-12 |
| 31 | 12/12 | PHILADELPHIA | L 2-3 | 10-15-6 | 72 | 03/27 | OTTAWA | W 2-1 | 29-31-12 |
| 32 | 12/14 | SAN JOSE | L 1-2 | 10-16-6 | 73 | 03/29 | FLORIDA | L 0-4 | 29-32-12 |
| 33 | 12/16 | @ Calgary | L 3-4 | 10-17-6 | 74 | 03/31 | @ Philadelphia | L 2-3 | 29-33-12 |
| 34 | 12/17 | @ Edmonton | T 0-0 | 10-17-7 | 75 | 04/02 | COLORADO | W 2-1 | 30-33-12 |
| 35 | 12/20 | @ Vancouver | W 5-0 | 11-17-7 | 76 | 04/04 | DETROIT | L 2-3 | 30-34-12 |
| 36 | 12/22 | LOS ANGELES | L 0-1 | 11-18-7 | 77 | 04/05 | NY RANGERS | L 1-2 | 30-35-12 |
| 37 | 12/26 | @ St. Louis | W 4-1 | 12-18-7 | 78 | 04/09 | @ St. Louis | L 2-3 | 30-36-12 |
| 38 | 12/28 | ANAHEIM | W 2-0 | 13-18-7 | 79 | 04/12 | PHOENIX | L 1-2 | 30-37-12 |
| 39 | 12/30 | @ New Jersey | W 6-2 | 14-18-7 | 80 | 04/15 | @ Toronto | L 2-3 | 30-38-12 |
| 40 | 01/01 | TORONTO | T 3-3 | 14-18-8 | 81 | 04/16 | NEW JERSEY | T 1-1 | 30-38-13 |
| 41 | 01/04 | DETROIT | W 3-1 | 15-18-8 | 82 | 04/18 | @ Dallas | L 1-3 | 30-39-13 |

| PLAYER | GP | G | A | PTS | PIM | PLAYER | GP | G | A | PTS | PIM |
|---------------------|----|----|----|-----|-----|----------------------|----|---|---|-----|-----|
| AMONTE, TONY | 82 | 31 | 42 | 73 | 66 | *MORE, JAY | 17 | 0 | 2 | 2 | 8 |
| ZHAMNOV, ALEX | 70 | 21 | 28 | 49 | 61 | #CUMMINS, JIM | 65 | 0 | 2 | 2 | 178 |
| DAZE, ERIC | 80 | 31 | 11 | 42 | 22 | WHITE, TODD | 7 | 1 | 0 | 1 | 2 |
| SUTER, GARY | 73 | 14 | 28 | 42 | 74 | YAWNEY, TRENT | 45 | 1 | 0 | 1 | 76 |
| CHELIOS, CHRIS | 81 | 3 | 39 | 42 | 151 | *VANDENBUSSCHE, RYAN | 4 | 0 | 1 | 1 | 5 |
| *JOHNSON, GREG | 69 | 11 | 22 | 33 | 38 | *SKALDE, JARROD | 7 | 0 | 1 | 1 | 4 |
| SHANTZ, JEFF | 61 | 11 | 20 | 31 | 36 | TERRERI, CHRIS | 21 | 0 | 1 | 1 | 2 |
| KRIVOKRASOV, SERGEI | 58 | 10 | 13 | 23 | 33 | HUSKA, RYAN | 1 | 0 | 0 | 0 | 0 |
| WEINRICH, ERIC | 82 | 2 | 21 | 23 | 106 | VARIS, PETRI | 1 | 0 | 0 | 0 | 0 |
| MOREAU, ETHAN | 54 | 9 | 9 | 18 | 73 | GENDRON, MARTIN | 2 | 0 | 0 | 0 | 0 |
| DUBINSKY, STEVE | 82 | 5 | 13 | 18 | 57 | TREFILOV, ANDREI | 6 | 0 | 0 | 0 | 0 |
| BLACK, JAMES | 52 | 10 | 5 | 15 | 8 | CLEARY, DAN | 6 | 0 | 0 | 0 | 0 |
| #CARNEY, KEITH | 60 | 2 | 13 | 15 | 73 | HACKETT, JEFF | 58 | 0 | 0 | 0 | 8 |
| LEROUX, JEAN-YVES | 66 | 6 | 7 | 13 | 55 | | | | | | |
| *KILGER, CHAD | 22 | 3 | 8 | 11 | 6 | | | | | | |
| NABOKOV, DMITRI | 25 | 7 | 4 | 11 | 10 | | | | | | |
| MILLER, KEVIN | 37 | 4 | 7 | 11 | 8 | | | | | | |
| LAFLAMME, CHRISTIAN | 72 | 0 | 11 | 11 | 59 | | | | | | |
| SUTTER, BRENT | 52 | 2 | 6 | 8 | 28 | | | | | | |
| *SIMPSON, REID | 38 | 3 | 2 | 5 | 102 | | | | | | |
| FELSNER, BRIAN | 12 | 1 | 3 | 4 | 12 | | | | | | |
| SYKORA, MICHAL | 28 | 1 | 3 | 4 | 12 | | | | | | |
| PROBERT, BOB | 14 | 2 | 1 | 3 | 48 | | | | | | |
| MILLS, CRAIG | 20 | 0 | 3 | 3 | 34 | | | | | | |
| RUSSELL, CAM | 41 | 1 | 1 | 2 | 79 | | | | | | |

| GOALIES | GP | W | L | T | MINs | GA | SO | AVG |
|------------------|----|----|----|----|------|-----|----|------|
| HACKETT, JEFF | 58 | 21 | 25 | 11 | 3441 | 126 | 8 | 2.2 |
| TERRERI, CHRIS | 21 | 8 | 10 | 2 | 1222 | 49 | 2 | 2.41 |
| TRETILOV, ANDREI | 6 | 1 | 4 | 0 | 299 | 17 | 0 | 3.41 |





HISTORY OF THE BLACKHAWKS

1998-99 CHICAGO BLACKHAWKS 29-41-12, 70 POINTS, 3RD CENTRAL DIVISION

| GM | DATE | OPPONENT | RESULT | RECORD | GM | DATE | OPPONENT | RESULT | RECORD |
|----|-------|----------------|--------|---------|----|-------|---------------|--------|----------|
| 1 | 10/10 | NEW JERSEY | W 5-2 | 1-0-0 | 42 | 01/12 | @ Colorado | L 1-4 | 11-25-6 |
| 2 | 10/13 | @ Dallas | L 1-3 | 1-1-0 | 43 | 01/15 | @ NY Rangers | W 3-1 | 12-25-6 |
| 3 | 10/15 | ANAHEIM | L 3-5 | 1-2-0 | 44 | 01/17 | PHOENIX | T 1-1 | 12-25-7 |
| 4 | 10/17 | DALLAS | W 4-3 | 2-2-0 | 45 | 01/21 | MONTREAL | W 3-0 | 13-25-7 |
| 5 | 10/19 | @ Montreal | W 2-1 | 3-2-0 | 46 | 01/27 | @ Edmonton | W 4-3 | 14-25-7 |
| 6 | 10/22 | SAN JOSE | T 2-2 | 3-2-1 | 47 | 01/28 | @ Calgary | T 6-6 | 14-25-8 |
| 7 | 10/24 | NASHVILLE | W 5-4 | 4-2-1 | 48 | 01/30 | @ Vancouver | L 2-3 | 14-26-8 |
| 8 | 10/28 | @ Carolina | L 0-2 | 4-3-1 | 49 | 02/01 | @ San Jose | L 1-5 | 14-27-8 |
| 9 | 10/30 | FLORIDA | L 3-7 | 4-4-1 | 50 | 02/03 | @ Anaheim | L 0-3 | 14-28-8 |
| 10 | 11/01 | CALGARY | L 1-4 | 4-5-1 | 51 | 02/04 | @ Los Angeles | L 2-3 | 14-29-8 |
| 11 | 11/04 | @ Florida | L 1-2 | 4-6-1 | 52 | 02/06 | @ Phoenix | L 0-3 | 14-30-8 |
| 12 | 11/06 | @ Tampa Bay | T 2-2 | 4-6-2 | 53 | 02/10 | SAN JOSE | L 2-5 | 14-31-8 |
| 13 | 11/08 | EDMONTON | L 2-3 | 4-7-2 | 54 | 02/12 | DETROIT | L 1-2 | 14-32-8 |
| 14 | 11/10 | @ St. Louis | L 2-5 | 4-8-2 | 55 | 02/13 | @ Toronto | W 6-2 | 15-32-8 |
| 15 | 11/12 | TORONTO | L 3-10 | 4-9-2 | 56 | 02/15 | @ Ottawa | L 2-6 | 15-33-8 |
| 16 | 11/14 | @ Buffalo | L 1-6 | 4-10-2 | 57 | 02/17 | VANCOUVER | W 4-0 | 16-33-8 |
| 17 | 11/15 | OTTAWA | T 2-2 | 4-10-3 | 58 | 02/19 | @ Dallas | L 1-5 | 16-34-8 |
| 18 | 11/17 | @ Nashville | W 2-1 | 5-10-3 | 59 | 02/21 | BOSTON | L 3-6 | 16-35-8 |
| 19 | 11/21 | @ Los Angeles | L 0-5 | 5-11-3 | 60 | 02/24 | @ St. Louis | W 3-1 | 17-35-8 |
| 20 | 11/22 | @ Anaheim | L 1-4 | 5-12-3 | 61 | 02/26 | LOS ANGELES | L 1-2 | 17-36-8 |
| 21 | 11/24 | @ Phoenix | L 2-3 | 5-13-3 | 62 | 02/28 | ST. LOUIS | L 1-3 | 17-37-8 |
| 22 | 11/28 | @ Calgary | L 4-5 | 5-14-3 | 63 | 03/06 | @ San Jose | W 4-0 | 18-37-8 |
| 23 | 11/29 | @ Edmonton | W 3-2 | 6-14-3 | 64 | 03/07 | @ Vancouver | T 2-2 | 18-37-9 |
| 24 | 12/03 | ANAHEIM | W 4-1 | 7-14-3 | 65 | 03/10 | NASHVILLE | W 5-2 | 19-37-9 |
| 25 | 12/06 | TAMPA BAY | W 7-5 | 8-14-3 | 66 | 03/12 | @ Nashville | L 3-5 | 19-38-9 |
| 26 | 12/08 | @ Detroit | L 2-3 | 8-15-3 | 67 | 03/14 | ST. LOUIS | L 2-5 | 19-39-9 |
| 27 | 12/09 | EDMONTON | W 3-1 | 9-15-3 | 68 | 03/17 | CALGARY | W 3-1 | 20-39-9 |
| 28 | 12/11 | TORONTO | L 2-3 | 9-16-3 | 69 | 03/20 | @ Colorado | T 5-5 | 20-39-10 |
| 29 | 12/13 | DALLAS | T 2-2 | 9-16-4 | 70 | 03/21 | COLORADO | W 4-3 | 21-39-10 |
| 30 | 12/17 | WASHINGTON | L 1-3 | 9-17-4 | 71 | 03/23 | @ Pittsburgh | L 2-5 | 21-40-10 |
| 31 | 12/19 | @ Philadelphia | L 2-3 | 9-18-4 | 72 | 03/25 | @ Boston | T 3-3 | 21-40-11 |
| 32 | 12/20 | LOS ANGELES | L 1-4 | 9-19-4 | 73 | 03/27 | @ New Jersey | T 4-4 | 21-40-12 |
| 33 | 12/23 | PHOENIX | W 4-3 | 10-19-4 | 74 | 03/28 | ST. LOUIS | W 3-1 | 22-40-12 |
| 34 | 12/26 | PHILADELPHIA | L 1-3 | 10-20-4 | 75 | 03/31 | BUFFALO | W 2-1 | 23-40-12 |
| 35 | 12/31 | NY ISLANDERS | W 1-0 | 11-20-4 | 76 | 04/02 | @ Detroit | L 3-5 | 23-41-12 |
| 36 | 01/02 | @ Detroit | L 2-5 | 11-21-4 | 77 | 04/03 | CAROLINA | W 2-1 | 24-41-12 |
| 37 | 01/03 | DETROIT | L 1-3 | 11-22-4 | 78 | 04/05 | VANCOUVER | W 2-1 | 25-41-12 |
| 38 | 01/05 | @ NY Islanders | T 1-1 | 11-22-5 | 79 | 04/08 | NY RANGERS | W 6-2 | 26-41-12 |
| 39 | 01/07 | @ St. Louis | L 2-4 | 11-23-5 | 80 | 04/12 | @ Washington | W 4-2 | 27-41-12 |
| 40 | 01/09 | @ Nashville | T 3-3 | 11-23-6 | 81 | 04/15 | NASHVILLE | W 4-2 | 28-41-12 |
| 41 | 01/10 | COLORADO | L 2-3 | 11-24-6 | 82 | 04/17 | DETROIT | W 3-2 | 29-41-12 |

| PLAYER | GP | G | A | PTS | PIM | PLAYER | GP | G | A | PTS | PIM |
|---------------------|----|----|----|-----|-----|--------------------|----|---|---|-----|-----|
| AMONTE, TONY | 82 | 44 | 31 | 75 | 60 | #COFFEY, PAUL | 10 | 0 | 4 | 4 | 0 |
| ZHAMNOV, ALEX | 76 | 20 | 41 | 61 | 50 | #SHANTZ, JEFF | 7 | 1 | 0 | 1 | 4 |
| GILMOUR, DOUG | 72 | 16 | 40 | 56 | 56 | JAANSSENS, MARK | 60 | 1 | 0 | 1 | 65 |
| DAZE, ERIC | 72 | 22 | 20 | 42 | 22 | FITZPATRICK, MARK | 27 | 0 | 1 | 1 | 8 |
| #CHELIOS, CHRIS | 65 | 8 | 26 | 34 | 89 | *THIBAUT, JOCELYN | 52 | 0 | 1 | 1 | 2 |
| #KILGER, CHAD | 64 | 14 | 11 | 25 | 30 | #DUBINSKY, STEVE | 1 | 0 | 0 | 0 | 0 |
| OLCZYK, EDDIE | 61 | 10 | 15 | 25 | 29 | #TREFLOV, ANDREI | 1 | 0 | 0 | 0 | 0 |
| PROBERT, BOB | 78 | 7 | 14 | 21 | 206 | *VOPAT, ROMAN | 3 | 0 | 0 | 0 | 4 |
| #MANSON, DAVE | 64 | 6 | 15 | 21 | 107 | *MURRAY, CHRIS | 4 | 0 | 0 | 0 | 14 |
| DUMONT, JEAN-PIERRE | 25 | 9 | 6 | 15 | 10 | VANDENBUSSCH, RYAN | 6 | 0 | 0 | 0 | 17 |
| #MOREAU, ETHAN | 66 | 9 | 6 | 15 | 84 | CLOUTIER, SYLVAIN | 7 | 0 | 0 | 0 | 0 |
| #EMERSON, NELSON | 27 | 4 | 10 | 14 | 13 | MILLS, CRAIG | 7 | 0 | 0 | 0 | 2 |
| ZMOLEK, DOUG | 62 | 0 | 14 | 14 | 102 | *BICANEK, RADIM | 7 | 0 | 0 | 0 | 6 |
| WHITE, TODD | 35 | 5 | 8 | 13 | 20 | #RUSSELL, CAM | 7 | 0 | 0 | 0 | 10 |
| #LAFAMME, CHRISTIAN | 62 | 2 | 11 | 13 | 70 | #NASREDDINE, ALAIN | 7 | 0 | 0 | 0 | 19 |
| SIMPSON, REID | 53 | 5 | 4 | 9 | 145 | JONES, TY | 8 | 0 | 0 | 0 | 12 |
| #CLEARY, DAN | 35 | 4 | 5 | 9 | 24 | #HACKETT, JEFF | 10 | 0 | 0 | 0 | 6 |
| *MIRONOV, BORIS | 12 | 0 | 9 | 9 | 27 | #BONVIE, DENNIS | 11 | 0 | 0 | 0 | 44 |
| LEROUX, JEAN-YVES | 40 | 3 | 5 | 8 | 21 | ROYER, REMI | 18 | 0 | 0 | 0 | 67 |
| *BROWN, BRAD | 61 | 1 | 7 | 8 | 184 | YAWNEY, TRENT | 20 | 0 | 0 | 0 | 32 |
| *ERIKSSON, ANDERS | 11 | 0 | 8 | 8 | 0 | | | | | | |
| #MANELUK, MIKE | 28 | 4 | 3 | 7 | 8 | | | | | | |
| *MARHA, JOSEF | 22 | 2 | 5 | 7 | 4 | | | | | | |
| *MCAMMOND, DEAN | 12 | 1 | 4 | 5 | 2 | | | | | | |
| *MUJR, BRIAN | 53 | 1 | 4 | 5 | 50 | | | | | | |
| ALLISON, JAMIE | 39 | 2 | 2 | 4 | 62 | | | | | | |
| #WEINRICH, ERIC | 14 | 1 | 3 | 4 | 12 | | | | | | |

| GOALIES | GP | W | L | T | MINS | GA | SO | AVG |
|-------------------|----|----|----|---|------|-----|----|------|
| THIBAUT, JOCELYN | 52 | 21 | 26 | 5 | 3014 | 136 | 4 | 2.71 |
| FITZPATRICK, MARK | 27 | 6 | 8 | 6 | 1403 | 64 | 0 | 2.74 |
| HACKETT, JEFF | 10 | 2 | 6 | 1 | 524 | 33 | 0 | 3.78 |
| TREFLOV, ANDREI | 1 | 0 | 1 | 0 | 20 | 4 | 0 | 9.6 |


HISTORY OF THE BLACKHAWKS

1999-2000 CHICAGO BLACKHAWKS 33-37-10-2, 78 POINTS, 3RD CENTRAL DIVISION

| GM | DATE | OPPONENT | RESULT | RECORD | GM | DATE | OPPONENT | RESULT | RECORD |
|----|-------|----------------|--------|--------|------------|------|----------|--------|--------|
| 1 | 10/04 | @ San Jose | L | 1-7 | 0-1-0-0 | | | | |
| 2 | 10/06 | @ Vancouver | L | 4-5 | 0-2-0-0 | | | | |
| 3 | 10/08 | PHOENIX | T* | 3-3 | 0-2-1-0 | | | | |
| 4 | 10/10 | NASHVILLE | T* | 3-3 | 0-2-2-0 | | | | |
| 5 | 10/15 | TORONTO | L | 1-2 | 0-3-2-0 | | | | |
| 6 | 10/16 | @ Pittsburgh | T* | 3-3 | 0-3-3-0 | | | | |
| 7 | 10/21 | ANAHEIM | T* | 5-5 | 0-3-4-0 | | | | |
| 8 | 10/23 | DETROIT | L | 0-1 | 0-4-4-0 | | | | |
| 9 | 10/27 | @ Montreal | W | 1-0 | 1-4-4-0 | | | | |
| 10 | 10/29 | @ Detroit | W | 4-2 | 2-4-4-0 | | | | |
| 11 | 10/30 | LOS ANGELES | L | 1-3 | 2-5-4-0 | | | | |
| 12 | 11/04 | BUFFALO | OTL* | 4-5 | 2-5-4-1 | | | | |
| 13 | 11/05 | @ Nashville | W | 3-1 | 3-5-4-1 | | | | |
| 14 | 11/07 | NY RANGERS | L | 1-3 | 3-6-4-1 | | | | |
| 15 | 11/10 | NASHVILLE | L | 2-4 | 3-9-4-1 | | | | |
| 16 | 11/12 | NY ISLANDERS | W | 5-0 | 4-9-4-1 | | | | |
| 17 | 11/14 | EDMONTON | L | 3-6 | 4-8-4-1 | | | | |
| 18 | 11/16 | @ Los Angeles | L | 2-3 | 4-9-4-1 | | | | |
| 19 | 11/19 | @ Anaheim | L | 2-4 | 4-10-4-1 | | | | |
| 20 | 11/20 | @ Phoenix | L | 1-3 | 4-11-4-1 | | | | |
| 21 | 11/24 | @ Edmonton | W | 3-2 | 5-11-4-1 | | | | |
| 22 | 11/25 | @ Calgary | OTL* | 1-2 | 5-11-4-2 | | | | |
| 23 | 11/27 | @ St. Louis | L | 3-8 | 5-12-4-2 | | | | |
| 24 | 11/30 | @ Ottawa | L | 1-2 | 5-13-4-2 | | | | |
| 25 | 12/03 | DETROIT | L | 4-7 | 5-14-4-2 | | | | |
| 26 | 12/04 | @ Boston | W | 9-3 | 6-14-4-2 | | | | |
| 27 | 12/06 | EDMONTON | W | 5-1 | 7-14-4-2 | | | | |
| 28 | 12/09 | NEW JERSEY | L | 0-4 | 7-15-4-2 | | | | |
| 29 | 12/10 | @ Buffalo | L | 1-2 | 7-16-4-2 | | | | |
| 30 | 12/12 | CALGARY | L | 1-2 | 7-17-4-2 | | | | |
| 31 | 12/14 | @ San Jose | W | 5-2 | 8-17-4-2 | | | | |
| 32 | 12/17 | @ Anaheim | L | 0-2 | 8-18-4-2 | | | | |
| 33 | 12/18 | @ Los Angeles | W | 8-4 | 9-18-4-2 | | | | |
| 34 | 12/23 | DALLAS | W | 5-2 | 10-18-4-2 | | | | |
| 35 | 12/26 | PITTSBURGH | L | 2-4 | 10-19-4-2 | | | | |
| 36 | 12/27 | @ Washington | T* | 2-2 | 10-19-5-2 | | | | |
| 37 | 12/30 | FLORIDA | W | 2-1 | 11-19-5-2 | | | | |
| 38 | 12/31 | @ Detroit | T* | 4-4 | 11-19-6-2 | | | | |
| 39 | 01/02 | SAN JOSE | L | 1-4 | 11-20-6-2 | | | | |
| 40 | 01/06 | CALGARY | W | 5-2 | 12-20-6-2 | | | | |
| 41 | 01/08 | @ Nashville | L | 3-6 | 12-21-6-2 | | | | |
| 42 | 01/09 | COLORADO | W | 5-3 | 13-21-6-2 | | | | |
| 43 | 01/12 | VANCOUVER | W* | 3-2 | 14-21-6-2 | | | | |
| 44 | 01/13 | @ Detroit | W | 5-3 | 15-21-6-2 | | | | |
| 45 | 01/15 | @ Colorado | L | 1-3 | 15-22-6-2 | | | | |
| 46 | 01/17 | SAN JOSE | W* | 5-4 | 16-22-6-2 | | | | |
| 47 | 01/19 | @ New Jersey | L | 1-4 | 16-23-6-2 | | | | |
| 48 | 01/21 | ST. LOUIS | L | 0-3 | 16-24-6-2 | | | | |
| 49 | 01/23 | DALLAS | L | 2-3 | 16-25-6-2 | | | | |
| 50 | 01/27 | COLORADO | W | 6-4 | 17-25-6-2 | | | | |
| 51 | 01/30 | @ Vancouver | W | 3-1 | 18-25-6-2 | | | | |
| 52 | 02/02 | @ Edmonton | L | 1-4 | 18-26-6-2 | | | | |
| 53 | 02/03 | @ Calgary | T* | 5-5 | 18-26-7-2 | | | | |
| 54 | 02/12 | @ Atlanta | W | 4-3 | 19-26-7-2 | | | | |
| 55 | 02/14 | ANAHEIM | L | 3-4 | 19-27-7-2 | | | | |
| 56 | 02/16 | LOS ANGELES | L | 1-4 | 19-28-7-2 | | | | |
| 57 | 02/18 | WASHINGTON | L | 4-5 | 19-29-7-2 | | | | |
| 58 | 02/20 | DETROIT | W | 6-4 | 20-29-7-2 | | | | |
| 59 | 02/22 | @ Philadelphia | L | 1-3 | 20-30-7-2 | | | | |
| 60 | 02/23 | NASHVILLE | L | 2-4 | 20-31-7-2 | | | | |
| 61 | 02/25 | @ Dallas | W* | 4-3 | 21-31-7-2 | | | | |
| 62 | 02/27 | @ St. Louis | W | 4-1 | 22-31-7-2 | | | | |
| 63 | 03/01 | MONTREAL | L | 1-4 | 22-32-7-2 | | | | |
| 64 | 03/03 | TAMPA BAY | W | 5-1 | 23-32-7-2 | | | | |
| 65 | 03/05 | PHOENIX | W | 7-3 | 24-32-7-2 | | | | |
| 66 | 03/07 | @ Nashville | L | 1-3 | 24-33-7-2 | | | | |
| 67 | 03/08 | @ Carolina | L | 1-4 | 24-34-7-2 | | | | |
| 68 | 03/11 | @ Florida | W | 5-2 | 25-34-7-2 | | | | |
| 69 | 03/12 | @ Tampa Bay | W | 4-1 | 26-34-7-2 | | | | |
| 70 | 03/15 | @ Toronto | W | 5-2 | 27-34-7-2 | | | | |
| 71 | 03/16 | BOSTON | W* | 5-4 | 28-34-7-2 | | | | |
| 72 | 03/18 | DALLAS | T* | 2-2 | 28-34-8-2 | | | | |
| 73 | 03/21 | @ Phoenix | W | 3-0 | 29-34-8-2 | | | | |
| 74 | 03/24 | @ Dallas | L | 1-5 | 29-35-8-2 | | | | |
| 75 | 03/26 | ST. LOUIS | T* | 1-1 | 29-35-9-2 | | | | |
| 76 | 03/27 | @ Colorado | L | 1-3 | 29-36-9-2 | | | | |
| 77 | 03/30 | TORONTO | W | 4-0 | 30-36-9-2 | | | | |
| 78 | 04/01 | @ NY Islanders | T* | 2-2 | 30-36-10-2 | | | | |
| 79 | 04/02 | VANCOUVER | L | 2-3 | 30-37-10-2 | | | | |
| 80 | 04/05 | ANAHEIM | W | 5-2 | 31-37-10-2 | | | | |
| 81 | 04/07 | @ St. Louis | W* | 4-3 | 32-37-10-2 | | | | |
| 82 | 04/09 | ST. LOUIS | W | 3-1 | 33-37-10-2 | | | | |

| PLAYER | GP | G | A | PTS | PIM | PLAYER | GP | G | A | PTS | PIM |
|----------------------|----|----|----|-----|-----|---------------------|----|---|---|-----|-----|
| AMONTE, TONY | 82 | 43 | 41 | 84 | 48 | BICANEK, RADIM | 11 | 0 | 3 | 3 | 4 |
| *SULLIVAN, STEVE | 73 | 22 | 42 | 64 | 52 | MC CARTHY, STEVE | 5 | 1 | 1 | 2 | 4 |
| ZHAMNOV, ALEX | 71 | 23 | 37 | 60 | 61 | *CLARK, WENDEL | 13 | 2 | 0 | 2 | 13 |
| #GILMOUR, DOUG | 63 | 22 | 34 | 56 | 51 | CALDER, KYLE | 8 | 1 | 1 | 2 | 2 |
| *NYLANDER, MICHAEL | 66 | 23 | 28 | 51 | 26 | *PLANTE, DEREK | 17 | 1 | 1 | 2 | 2 |
| MIRONOV, BORIS | 58 | 9 | 28 | 37 | 72 | VANDENBUSSCHE, RYAN | 52 | 0 | 1 | 1 | 143 |
| DAZE, ERIC | 59 | 23 | 13 | 36 | 28 | #WHITE, TODD | 1 | 0 | 0 | 0 | 0 |
| MCAMMOND, DEAN | 59 | 14 | 18 | 32 | 72 | LAMOTHE, MARC | 2 | 0 | 0 | 0 | 0 |
| ERIKSSON, ANDERS | 73 | 3 | 25 | 28 | 20 | HERPERGER, CHRIS | 9 | 0 | 0 | 0 | 5 |
| MCCABE, BRYAN | 79 | 6 | 19 | 25 | 139 | PASSMORE, STEVE | 24 | 0 | 0 | 0 | 9 |
| #COTE, SYLVAIN | 45 | 6 | 18 | 22 | 14 | THIBAUT, JOCELYN | 60 | 0 | 0 | 0 | 2 |
| MARHA, JOSEF | 81 | 10 | 12 | 22 | 18 | | | | | | |
| #DUMONT, JEAN-PIERRE | 47 | 10 | 8 | 18 | 18 | | | | | | |
| PROBERT, BOB | 69 | 4 | 11 | 15 | 114 | | | | | | |
| ATCHEYNUM, BLAIR | 47 | 5 | 7 | 12 | 6 | | | | | | |
| *DEAN, KEVIN | 27 | 2 | 8 | 10 | 12 | | | | | | |
| ZMOLEK, DOUG | 43 | 2 | 7 | 9 | 60 | | | | | | |
| BROWN, BRAD | 57 | 0 | 9 | 9 | 134 | | | | | | |
| LEROUX, JEAN-YVES | 54 | 2 | 5 | 8 | 43 | | | | | | |
| #MANSON, DAVE | 37 | 0 | 7 | 7 | 40 | | | | | | |
| *GROSEK, MICHAL | 14 | 2 | 4 | 6 | 12 | | | | | | |
| JANSENS, MARK | 36 | 0 | 6 | 6 | 73 | | | | | | |
| #MUJR, BRYAN | 11 | 2 | 3 | 5 | 13 | | | | | | |
| OLCZYK, EDDIE | 33 | 2 | 2 | 4 | 12 | | | | | | |
| ALLISON, JAMIE | 59 | 1 | 3 | 4 | 102 | | | | | | |

| GOALIES | GP | W | L | T | MINS | GA | SO | AVG |
|------------------|----|----|----|---|------|-----|----|------|
| PASSMORE, STEVE | 24 | 7 | 12 | 3 | 1388 | 63 | 1 | 2.72 |
| THIBAUT, JOCELYN | 60 | 25 | 26 | 7 | 3438 | 158 | 3 | 2.76 |
| LAMOTHE, MARC | 2 | 1 | 1 | 0 | 116 | 10 | 0 | 5.17 |



HISTORY



HISTORY OF THE BLACKHAWKS

2000-01 CHICAGO BLACKHAWKS 29-40-8-5, 71 POINTS, 4TH CENTRAL DIVISION

| GM | DATE | OPPONENT | RESULT | RECORD | GM | DATE | OPPONENT | RESULT | RECORD | | |
|----|-------|-------------|--------|--------|-----------|------|----------|----------------|--------|-----|-----------|
| 1 | 10/05 | @ Buffalo | L | 2-4 | 0-1-0-0 | 42 | 01/09 | @ NY Islanders | W | 6-3 | 17-20-3-2 |
| 2 | 10/07 | @ Columbus | W | 5-3 | 1-1-0-0 | 43 | 01/12 | @ Columbus | W | 3-1 | 18-20-3-2 |
| 3 | 10/12 | DETROIT | L | 0-4 | 1-2-0-0 | 44 | 01/14 | COLORADO | T* | 2-2 | 18-20-4-2 |
| 4 | 10/14 | @ Montreal | OTL* | 4-5 | 1-2-0-1 | 45 | 01/17 | FLORIDA | W | 5-0 | 19-20-4-2 |
| 5 | 10/15 | COLUMBUS | W | 2-1 | 2-2-0-1 | 46 | 01/19 | WASHINGTON | W | 3-1 | 20-20-4-2 |
| 6 | 10/18 | NY RANGERS | L | 2-4 | 2-3-0-1 | 47 | 01/21 | PITTSBURGH | L | 0-4 | 20-21-4-2 |
| 7 | 10/20 | DALLAS | L | 1-5 | 2-4-0-1 | 48 | 01/25 | PHILADELPHIA | L | 1-5 | 20-22-4-2 |
| 8 | 10/21 | @ St. Louis | L | 0-1 | 2-5-0-1 | 49 | 01/26 | @ Colorado | L | 2-5 | 20-23-4-2 |
| 9 | 10/26 | COLORADO | L | 0-2 | 2-6-0-1 | 50 | 01/28 | @ Vancouver | W | 6-2 | 21-23-4-2 |
| 10 | 10/28 | BUFFALO | L | 1-3 | 2-7-0-1 | 51 | 01/31 | @ Edmonton | L | 2-3 | 21-24-4-2 |
| 11 | 10/29 | @ Minnesota | W | 3-2 | 3-7-0-1 | 52 | 02/01 | @ Calgary | L | 3-5 | 21-25-4-2 |
| 12 | 11/02 | @ Boston | L | 4-5 | 3-8-0-1 | 53 | 02/06 | @ Los Angeles | T* | 3-3 | 21-25-5-2 |
| 13 | 11/03 | @ Detroit | W | 6-1 | 4-8-0-1 | 54 | 02/07 | @ Anaheim | W | 3-2 | 22-25-5-2 |
| 14 | 11/05 | ANAHEIM | W | 4-2 | 5-8-0-1 | 55 | 02/10 | @ San Jose | OTL* | 2-3 | 22-25-5-3 |
| 15 | 11/08 | SAN JOSE | OTL* | 2-3 | 5-8-0-2 | 56 | 02/11 | @ Phoenix | L | 2-3 | 22-26-5-3 |
| 16 | 11/10 | MINNESOTA | L | 2-5 | 5-9-0-2 | 57 | 02/14 | SAN JOSE | L | 0-7 | 22-27-5-3 |
| 17 | 11/11 | @ Toronto | T* | 3-3 | 5-9-1-2 | 58 | 02/16 | ST. LOUIS | W | 6-2 | 23-27-5-3 |
| 18 | 11/14 | @ Vancouver | L | 2-4 | 5-10-1-2 | 59 | 02/18 | LOS ANGELES | W | 3-0 | 24-27-5-3 |
| 19 | 11/16 | @ Calgary | W | 5-2 | 6-10-1-2 | 60 | 02/19 | @ NY Rangers | L | 2-4 | 24-28-5-3 |
| 20 | 11/17 | @ Edmonton | T* | 3-3 | 6-10-2-2 | 61 | 02/21 | DETROIT | L | 3-7 | 24-29-5-3 |
| 21 | 11/21 | @ Phoenix | W | 4-1 | 7-10-2-2 | 62 | 02/23 | ATLANTA | W | 1-0 | 25-29-5-3 |
| 22 | 11/22 | @ San Jose | L | 1-4 | 7-11-2-2 | 63 | 02/25 | TORONTO | W | 6-4 | 26-29-5-3 |
| 23 | 11/24 | @ Minnesota | L | 0-2 | 7-12-2-2 | 64 | 02/27 | @ Washington | W | 3-2 | 27-29-5-3 |
| 24 | 11/27 | @ Detroit | W* | 6-5 | 8-12-2-2 | 65 | 03/01 | LOS ANGELES | T* | 2-2 | 27-29-6-3 |
| 25 | 11/30 | NASHVILLE | L | 0-3 | 8-13-2-2 | 66 | 03/04 | CAROLINA | L | 3-6 | 27-30-6-3 |
| 26 | 12/01 | @ Nashville | W | 2-1 | 9-13-2-2 | 67 | 03/07 | @ Dallas | W | 4-1 | 28-30-6-3 |
| 27 | 12/03 | COLUMBUS | W | 5-0 | 10-13-2-2 | 68 | 03/09 | @ Anaheim | L | 1-3 | 28-31-6-3 |
| 28 | 12/07 | MINNESOTA | L | 2-4 | 10-14-2-2 | 69 | 03/10 | @ Los Angeles | T* | 2-2 | 28-31-7-3 |
| 29 | 12/09 | @ St. Louis | L | 4-6 | 10-15-2-2 | 70 | 03/13 | DALLAS | L | 0-3 | 28-32-7-3 |
| 30 | 12/10 | ST. LOUIS | L | 1-6 | 10-16-2-2 | 71 | 03/15 | NASHVILLE | W | 3-2 | 29-32-7-3 |
| 31 | 12/13 | @ Atlanta | L | 1-3 | 10-17-2-2 | 72 | 03/18 | ANAHEIM | L | 1-4 | 29-33-7-3 |
| 32 | 12/15 | @ Dallas | L | 1-4 | 10-18-2-2 | 73 | 03/22 | NASHVILLE | OTL* | 1-2 | 29-33-7-4 |
| 33 | 12/16 | @ Nashville | W | 3-0 | 11-18-2-2 | 74 | 03/24 | @ St. Louis | L | 1-5 | 29-34-7-4 |
| 34 | 12/21 | VANCOUVER | W | 6-4 | 12-18-2-2 | 75 | 03/25 | CALGARY | L | 1-3 | 29-35-7-4 |
| 35 | 12/23 | @ Ottawa | W | 3-2 | 13-18-2-2 | 76 | 03/28 | OTTAWA | L | 2-5 | 29-36-7-4 |
| 36 | 12/27 | PHOENIX | T* | 1-1 | 13-18-3-2 | 77 | 03/29 | @ Pittsburgh | L | 2-5 | 29-37-7-4 |
| 37 | 12/29 | DETROIT | W* | 3-2 | 14-18-3-2 | 78 | 04/01 | EDMONTON | T* | 3-3 | 29-37-8-4 |
| 38 | 12/31 | @ Carolina | L | 1-2 | 14-19-3-2 | 79 | 04/02 | @ New Jersey | L | 3-4 | 29-38-8-4 |
| 39 | 01/03 | VANCOUVER | W | 6-0 | 15-19-3-2 | 80 | 04/04 | CALGARY | L | 2-5 | 29-39-8-4 |
| 40 | 01/05 | EDMONTON | L | 1-2 | 15-20-3-2 | 81 | 04/06 | TORONTO | L | 0-1 | 29-40-8-4 |
| 41 | 01/07 | TAMPA BAY | W | 7-4 | 16-20-3-2 | 82 | 04/08 | @ Columbus | OTL* | 3-4 | 29-40-8-5 |

| PLAYER | GP | G | A | PTS | PIM | PLAYER | GP | G | A | PTS | PIM |
|------------------------|----|----|----|-----|-----|--------------------|----|---|---|-----|-----|
| SULLIVAN, STEVE | 81 | 34 | 41 | 75 | 54 | ATCHEYNUM, BLAIR | 19 | 1 | 2 | 3 | 2 |
| AMONTE, TONY | 82 | 35 | 29 | 64 | 54 | MARHA, JOSEF | 15 | 0 | 3 | 3 | 6 |
| NYLANDER, MICHAEL | 82 | 25 | 39 | 64 | 32 | THIBAUT, JOCELYN | 66 | 0 | 3 | 3 | 2 |
| DAZE, ERIC | 79 | 33 | 24 | 57 | 16 | KING, KRIS | 13 | 1 | 0 | 1 | 8 |
| ZHAMNOV, ALEX | 63 | 13 | 36 | 49 | 40 | HANKINSON, CASEY | 11 | 0 | 1 | 1 | 9 |
| #MCAMMOND, DEAN | 61 | 10 | 16 | 26 | 43 | BELL, MARK | 13 | 0 | 1 | 1 | 4 |
| HERPERGER, CHRIS | 61 | 10 | 15 | 25 | 20 | LAROCQUE, MICHEL | 3 | 0 | 0 | 0 | 0 |
| SPACEK, JAROSLAV | 50 | 5 | 18 | 23 | 20 | DOWNEY, AARON | 3 | 0 | 0 | 0 | 6 |
| MIRONOV, BORIS | 66 | 5 | 17 | 22 | 42 | *PASSMORE, STEVE | 6 | 0 | 0 | 0 | 4 |
| PROBERT, BOB | 79 | 7 | 12 | 19 | 103 | BAUMGARTNER, NOLAN | 8 | 0 | 0 | 0 | 6 |
| QUINTAL, STEPHANE | 72 | 1 | 18 | 19 | 60 | TALLAS, ROBBIE | 12 | 0 | 0 | 0 | 0 |
| CALDER, KYLE | 43 | 5 | 10 | 15 | 14 | JANSENS, MARK | 28 | 0 | 0 | 0 | 33 |
| KARPOVITSEV, ALEXANDER | 53 | 2 | 13 | 15 | 39 | | | | | | |
| DEAN, KEVIN | 69 | 0 | 11 | 11 | 30 | | | | | | |
| DUBINSKY, STEVE | 60 | 6 | 4 | 10 | 33 | | | | | | |
| LEROUX, JEAN-YVES | 59 | 4 | 4 | 8 | 22 | | | | | | |
| ZELEPUKIN, VALERI | 36 | 3 | 4 | 7 | 18 | | | | | | |
| VANDENBUSSCHE, RYAN | 64 | 2 | 5 | 7 | 146 | | | | | | |
| MCALPINE, CHRIS | 50 | 0 | 6 | 6 | 32 | | | | | | |
| #ERIKSSON, ANDERS | 13 | 2 | 3 | 5 | 2 | | | | | | |
| POAPST, STEVE | 36 | 2 | 3 | 5 | 12 | | | | | | |
| MCCARTHY, STEVE | 44 | 0 | 5 | 5 | 8 | | | | | | |
| VON ARX, RETO | 19 | 3 | 1 | 4 | 4 | | | | | | |
| ALLISON, JAMIE | 44 | 1 | 3 | 4 | 53 | | | | | | |

| GOALIES | GP | W | L | T | MIN | GA | SO | AVG |
|------------------|----|----|----|---|------|-----|----|------|
| PASSMORE, STEVE | 6 | 0 | 4 | 1 | 340 | 14 | 0 | 2.47 |
| THIBAUT, JOCELYN | 66 | 27 | 32 | 7 | 3844 | 180 | 6 | 2.81 |
| TALLAS, ROBBIE | 12 | 2 | 7 | 0 | 627 | 35 | 0 | 3.35 |
| LAROCQUE, MICHEL | 3 | 0 | 2 | 0 | 152 | 9 | 0 | 3.55 |



HISTORY OF THE BLACKHAWKS

2001-02 CHICAGO BLACKHAWKS

41-27-13-1, 96 POINTS, 3RD CENTRAL DIVISION

| GM | DATE | OPPONENT | RESULT | RECORD | GM | DATE | OPPONENT | RESULT | RECORD | | |
|----|-------|---------------|--------|--------|-----------|------|----------|----------------|--------|-----|------------|
| 1 | 10/04 | @ Vancouver | W | 5-4 | 1-0-0-0 | 42 | 12/30 | Anaheim | W | 2-1 | 22-12-8-0 |
| 2 | 10/06 | @ Calgary | L | 0-4 | 1-1-0-0 | 43 | 12/31 | @ Ottawa | W* | 5-4 | 23-12-8-0 |
| 3 | 10/09 | @ Edmonton | L | 0-1 | 1-2-0-0 | 44 | 01/04 | Tampa Bay | W | 2-0 | 24-12-8-0 |
| 4 | 10/11 | Phoenix | W | 3-0 | 2-2-0-0 | 45 | 01/06 | Pittsburgh | W | 2-0 | 25-12-8-0 |
| 5 | 10/12 | @ Minnesota | L | 4-6 | 2-3-0-0 | 46 | 01/09 | @ Colorado | L | 3-7 | 25-13-8-0 |
| 6 | 10/14 | Columbus | T* | 2-2 | 2-3-1-0 | 47 | 01/10 | Columbus | W | 2-1 | 26-13-8-0 |
| 7 | 10/18 | @ Nashville | W | 5-3 | 3-3-1-0 | 48 | 01/12 | @ Columbus | L | 4-5 | 26-14-8-0 |
| 8 | 10/20 | @ Dallas | T* | 2-2 | 3-3-2-0 | 49 | 01/14 | Edmonton | w | 2-1 | 27-14-8-0 |
| 9 | 10/21 | Colorado | W | 4-2 | 4-3-2-0 | 50 | 01/16 | @ Florida | W | 3-0 | 28-14-8-0 |
| 10 | 10/23 | Calgary | W | 6-3 | 5-3-2-0 | 51 | 01/18 | @ Tampa Bay | T | 2-2 | 28-14-9-0 |
| 11 | 10/25 | San Jose | W | 4-2 | 6-3-2-0 | 52 | 01/20 | Dallas | W | 3-2 | 29-14-9-0 |
| 12 | 10/28 | Boston | T* | 3-3 | 6-3-3-0 | 53 | 01/23 | Phoenix | L | 1-4 | 29-15-9-0 |
| 13 | 10/30 | Los Angeles | W | 5-1 | 7-3-3-0 | 54 | 01/25 | St. Louis | W | 2-1 | 30-15-9-0 |
| 14 | 11/01 | @ Los Angeles | W | 3-2 | 8-3-3-0 | 55 | 01/28 | @ Boston | L | 1-2 | 30-16-9-0 |
| 15 | 11/02 | @ Anaheim | L | 2-5 | 8-4-3-0 | 56 | 01/30 | @ New Jersey | L | 1-3 | 30-17-9-0 |
| 16 | 11/04 | Detroit | W | 5-4 | 9-4-3-0 | 57 | 02/06 | @ Phoenix | W | 5-2 | 31-17-9-0 |
| 17 | 11/06 | Philadelphia | W | 2-1 | 10-4-3-0 | 58 | 02/08 | @ San Jose | L | 2-4 | 31-18-9-0 |
| 18 | 11/09 | Vancouver | W | 3-1 | 11-4-3-0 | 59 | 02/09 | @ Colorado | W | 3-2 | 32-18-9-0 |
| 19 | 11/11 | San Jose | W* | 3-2 | 12-4-3-0 | 60 | 02/13 | Florida | W | 5-4 | 33-18-9-0 |
| 20 | 11/13 | @ Vancouver | L | 2-3 | 12-5-3-0 | 61 | 02/26 | @ Philadelphia | L | 4-5 | 33-19-9-0 |
| 21 | 11/15 | @ Calgary | T* | 2-2 | 12-5-4-0 | 62 | 02/27 | Montreal | L | 2-3 | 33-20-9-0 |
| 22 | 11/16 | @ Edmonton | L | 1-7 | 12-6-4-0 | 63 | 03/3 | Anaheim | W | 2-1 | 34-20-9-0 |
| 23 | 11/21 | @ Nashville | L | 3-4 | 12-7-4-0 | 64 | 03/5 | Carolina | oil* | 1-2 | 34-20-9-1 |
| 24 | 11/23 | @ Columbus | T* | 2-2 | 12-7-5-0 | 65 | 03/07 | NY Rangers | W | 5-1 | 35-20-9-1 |
| 25 | 11/25 | @ Detroit | T* | 4-4 | 12-7-6-0 | 66 | 03/11 | @ Los Angeles | L | 1-2 | 35-21-9-1 |
| 26 | 11/28 | Vancouver | T* | 3-3 | 12-7-7-0 | 67 | 03/12 | @ Phoenix | L | 1-3 | 35-22-9-1 |
| 27 | 11/30 | Toronto | L | 1-2 | 12-8-7-0 | 68 | 03/15 | @ Anaheim | T* | 1-1 | 35-22-10-1 |
| 28 | 12/01 | @ Toronto | L | 1-4 | 12-9-7-0 | 69 | 03/16 | @ San Jose | T* | 2-2 | 35-22-11-1 |
| 29 | 12/03 | @ Montreal | W | 3-2 | 13-9-7-0 | 70 | 03/18 | Dallas | T* | 2-2 | 35-22-12-1 |
| 30 | 12/05 | Minnesota | W | 4-2 | 14-9-7-0 | 71 | 03/20 | New Jersey | L | 1-3 | 35-23-12-1 |
| 31 | 12/07 | NY Islanders | W | 4-3 | 15-9-7-0 | 72 | 03/24 | St. Louis | W* | 4-3 | 36-23-12-1 |
| 32 | 12/09 | Los Angeles | L | 2-5 | 15-10-7-0 | 73 | 03/27 | Nashville | W | 4-1 | 37-23-12-1 |
| 33 | 12/12 | St. Louis | T* | 2-2 | 15-10-8-0 | 74 | 03/29 | @ Minnesota | W | 3-1 | 38-23-12-1 |
| 34 | 12/14 | @ Atlanta | W | 3-1 | 16-10-8-0 | 75 | 03/31 | Minnesota | W | 2-1 | 39-23-12-1 |
| 35 | 12/15 | @ Nashville | L | 2-5 | 16-11-8-0 | 76 | 04/03 | Nashville | L | 1-3 | 39-24-12-1 |
| 36 | 12/17 | @ Detroit | W | 2-0 | 17-11-8-0 | 77 | 04/05 | @ St. Louis | L | 1-5 | 39-25-12-1 |
| 37 | 12/19 | @ Buffalo | W | 6-5 | 18-11-8-0 | 78 | 04/07 | Calgary | W | 3-2 | 40-25-12-1 |
| 38 | 12/21 | Edmonton | W | 5-1 | 19-11-8-0 | 79 | 04/09 | @ Washington | L | 1-3 | 40-26-12-1 |
| 39 | 12/23 | Detroit | L | 0-5 | 19-12-8-0 | 80 | 04/10 | @ Detroit | T* | 3-3 | 40-26-13-1 |
| 40 | 12/26 | @ St. Louis | W | 3-1 | 20-12-8-0 | 81 | 04/12 | @ Dallas | L | 1-3 | 40-27-13-1 |
| 41 | 12/27 | Colorado | W | 3-1 | 21-12-8-0 | 82 | 04/14 | Columbus | W | 2-0 | 41-27-13-1 |

| PLAYER | GP | G | A | PTS | PIM | PLAYER | GP | G | A | PTS | PIM |
|-----------------------|----|----|----|-----|-----|------------------|----|---|---|-----|-----|
| DAZE, ERIC | 82 | 38 | 32 | 70 | 36 | REEKIE, JOE | 17 | 0 | 2 | 2 | 28 |
| ZHAMNOV, ALEX | 77 | 22 | 45 | 67 | 67 | #RHEAUME, PASCAL | 19 | 0 | 2 | 2 | 4 |
| AMONTE, TONY | 82 | 27 | 39 | 66 | 67 | #DUBINSKY, STEVE | 3 | 1 | 0 | 1 | 4 |
| NYLANDER, MICHAEL | 82 | 15 | 46 | 61 | 50 | DOWNEY, AARON | 36 | 1 | 0 | 1 | 76 |
| SULLIVAN, STEVE | 78 | 21 | 39 | 60 | 67 | HENDERSON, MATT | 4 | 0 | 1 | 1 | 0 |
| CALDER, KYLE | 81 | 17 | 36 | 53 | 47 | PASSMORE, STEVE | 23 | 0 | 1 | 1 | 2 |
| HOUSLEY, PHIL | 80 | 15 | 24 | 39 | 34 | HANKINSON, CASEY | 3 | 0 | 0 | 0 | 0 |
| KOROLEV, IGOR | 82 | 9 | 20 | 29 | 20 | MCCARTHY, STEVE | 3 | 0 | 0 | 0 | 2 |
| BELL, MARK | 80 | 12 | 16 | 28 | 124 | THIBAUT, JOCELYN | 67 | 0 | 0 | 0 | 2 |
| KLEMM, JON | 82 | 4 | 16 | 20 | 42 | | | | | | |
| MIRONOV, BORIS | 64 | 4 | 14 | 18 | 68 | | | | | | |
| THOMAS, STEVE | 34 | 11 | 4 | 15 | 17 | | | | | | |
| #SPACEK, JAROSLAV | 60 | 3 | 10 | 13 | 29 | | | | | | |
| KARPOVSEV, ALEXANDER | 65 | 1 | 9 | 10 | 40 | | | | | | |
| POAPST, STEVE | 56 | 1 | 7 | 8 | 30 | | | | | | |
| PELLUSO, MIKE | 37 | 4 | 2 | 6 | 19 | | | | | | |
| WHITE, PETER | 48 | 3 | 3 | 6 | 10 | | | | | | |
| ARNASON, TYLER | 21 | 3 | 1 | 4 | 4 | | | | | | |
| *FITZGERALD, TOM | 15 | 1 | 3 | 4 | 6 | | | | | | |
| PROBERT, BOB | 61 | 1 | 3 | 4 | 176 | | | | | | |
| VANDENBUSSCHE, RYAN | 50 | 1 | 2 | 3 | 103 | | | | | | |
| MCALPINE, CHRIS | 40 | 0 | 3 | 3 | 36 | | | | | | |
| CAMPBELL, JIM | 9 | 1 | 1 | 2 | 4 | | | | | | |
| *ODELEIN, LYLE | 12 | 0 | 2 | 2 | 4 | | | | | | |
| CHEBATURKIN, VLADIMIR | 13 | 0 | 2 | 2 | 6 | | | | | | |

| GOALIES | GP | W | L | T | MINS | GA | SO | AVG |
|------------------|----|----|----|---|------|-----|----|------|
| PASSMORE, STEVE | 23 | 8 | 5 | 4 | 1142 | 43 | 0 | 2.26 |
| THIBAUT, JOCELYN | 67 | 33 | 23 | 9 | 3838 | 159 | 6 | 2.49 |





HISTORY OF THE BLACKHAWKS


2002-03 CHICAGO BLACKHAWKS 30-33-13-6, 79 POINTS, 3RD CENTRAL DIVISION

| GM | DATE | OPPONENT | RESULT | RECORD | GM | DATE | OPPONENT | RESULT | RECORD |
|----|-------|----------------|--------|--------|------------|------|----------|--------|--------|
| 1 | 10/10 | @ Columbus | L | 1-2 | 0-1-0-0 | | | | |
| 2 | 10/13 | Buffalo | W | 3-0 | 1-1-0-0 | | | | |
| 3 | 10/17 | Florida | W | 4-1 | 2-1-0-0 | | | | |
| 4 | 10/19 | Calgary | L | 2-5 | 2-2-0-0 | | | | |
| 5 | 10/24 | Minnesota | L | 2-3 | 2-3-0-0 | | | | |
| 6 | 10/26 | @ Carolina | T* | 3-3 | 2-3-1-0 | | | | |
| 7 | 10/27 | San Jose | W | 3-2 | 3-3-1-0 | | | | |
| 8 | 10/29 | Columbus | W | 3-2 | 4-3-1-0 | | | | |
| 9 | 10/31 | Los Angeles | W* | 2-1 | 5-3-1-0 | | | | |
| 10 | 11/02 | @ New Jersey | L | 1-5 | 5-4-1-0 | | | | |
| 11 | 11/03 | Edmonton | L | 1-4 | 5-5-1-0 | | | | |
| 12 | 11/05 | @ Detroit | W | 2-0 | 6-5-1-0 | | | | |
| 13 | 11/07 | Atlanta | W | 5-0 | 7-5-1-0 | | | | |
| 14 | 11/09 | @ Tampa Bay | W* | 3-2 | 8-5-1-0 | | | | |
| 15 | 11/11 | @ Florida | T* | 2-2 | 8-5-2-0 | | | | |
| 16 | 11/15 | Washington | T* | 2-2 | 8-5-3-0 | | | | |
| 17 | 11/17 | Nashville | W | 4-2 | 9-5-3-0 | | | | |
| 18 | 11/19 | @ Edmonton | L | 1-3 | 9-6-3-0 | | | | |
| 19 | 11/20 | @ Vancouver | L | 3-5 | 9-7-3-0 | | | | |
| 20 | 11/23 | @ Calgary | L | 1-3 | 9-8-3-0 | | | | |
| 21 | 11/25 | @ Colorado | L | 0-1 | 9-9-3-0 | | | | |
| 22 | 11/28 | @ Phoenix | W | 4-2 | 10-9-3-0 | | | | |
| 23 | 11/30 | @ Los Angeles | L | 1-4 | 10-10-3-0 | | | | |
| 24 | 12/01 | @ Anaheim | L | 2-3 | 10-11-3-0 | | | | |
| 25 | 12/04 | Ottawa | W | 1-0 | 11-11-3-0 | | | | |
| 26 | 12/06 | Anaheim | L | 3-4 | 11-12-3-0 | | | | |
| 27 | 12/08 | Tampa Bay | W | 3-1 | 12-12-3-0 | | | | |
| 28 | 12/10 | @ NY Islanders | W | 3-2 | 13-12-3-0 | | | | |
| 29 | 12/11 | @ NY Rangers | W | 4-3 | 14-12-3-0 | | | | |
| 30 | 12/13 | @ Buffalo | T* | 1-1 | 14-12-4-0 | | | | |
| 31 | 12/15 | Dallas | L | 0-5 | 14-13-4-0 | | | | |
| 32 | 12/17 | Vancouver | W | 3-2 | 15-13-4-0 | | | | |
| 33 | 12/20 | Columbus | W | 3-1 | 16-13-4-0 | | | | |
| 34 | 12/22 | Los Angeles | W | 3-1 | 17-13-4-0 | | | | |
| 35 | 12/26 | Minnesota | T* | 2-2 | 17-13-5-0 | | | | |
| 36 | 12/28 | @ San Jose | T* | 3-3 | 17-13-6-0 | | | | |
| 37 | 12/30 | @ Los Angeles | W | 2-0 | 18-13-6-0 | | | | |
| 38 | 01/02 | @ St. Louis | W | 4-1 | 19-13-6-0 | | | | |
| 39 | 01/04 | @ Nashville | T* | 3-3 | 19-13-7-0 | | | | |
| 40 | 01/05 | Detroit | OTL* | 3-4 | 19-13-7-1 | | | | |
| 41 | 01/08 | Phoenix | T* | 0-0 | 19-13-8-1 | | | | |
| 42 | 01/09 | @ Dallas | OTL* | 3-4 | 19-13-8-2 | | | | |
| 43 | 01/12 | Nashville | W | 2-0 | 20-13-8-2 | | | | |
| 44 | 01/13 | @ Detroit | OTL* | 4-5 | 20-13-8-3 | | | | |
| 45 | 01/15 | Detroit | W | 4-1 | 21-13-8-3 | | | | |
| 46 | 01/17 | Vancouver | L | 2-4 | 21-14-8-3 | | | | |
| 47 | 01/18 | @ St. Louis | L | 2-4 | 21-15-8-3 | | | | |
| 48 | 01/20 | @ Columbus | L | 1-5 | 21-16-8-3 | | | | |
| 49 | 01/23 | St. Louis | T* | 3-3 | 21-16-9-3 | | | | |
| 50 | 01/25 | @ Pittsburgh | L | 3-5 | 21-17-9-3 | | | | |
| 51 | 01/26 | @ Montreal | L | 3-4 | 21-18-9-3 | | | | |
| 52 | 01/30 | @ Boston | W | 3-1 | 22-18-9-3 | | | | |
| 53 | 02/05 | @ Minnesota | L | 1-2 | 22-19-9-3 | | | | |
| 54 | 02/06 | @ Calgary | T* | 2-2 | 22-19-10-3 | | | | |
| 55 | 02/08 | @ Edmonton | W | 3-0 | 23-19-10-3 | | | | |
| 56 | 02/10 | @ Vancouver | L | 1-2 | 23-20-10-3 | | | | |
| 57 | 02/12 | Toronto | L | 1-3 | 23-21-10-3 | | | | |
| 58 | 02/14 | San Jose | L | 2-4 | 23-22-10-3 | | | | |
| 59 | 02/15 | @ Columbus | W | 7-1 | 24-22-10-3 | | | | |
| 60 | 02/17 | Colorado | L | 4-5 | 24-23-10-3 | | | | |
| 61 | 02/20 | Phoenix | L | 1-2 | 24-24-10-3 | | | | |
| 62 | 02/23 | Dallas | L | 0-3 | 24-25-10-3 | | | | |
| 63 | 02/25 | Philadelphia | L | 0-2 | 24-26-10-3 | | | | |
| 64 | 02/27 | @ Philadelphia | L | 2-5 | 24-27-10-3 | | | | |
| 65 | 03/01 | @ Nashville | OTL* | 4-5 | 24-27-10-4 | | | | |
| 66 | 03/02 | Colorado | OTL* | 2-3 | 24-27-10-5 | | | | |
| 67 | 03/05 | @ Dallas | L | 4-7 | 24-28-10-5 | | | | |
| 68 | 03/07 | Calgary | L | 0-2 | 24-29-10-5 | | | | |
| 69 | 03/09 | Boston | W | 8-5 | 25-29-10-5 | | | | |
| 70 | 03/12 | @ Anaheim | L | 2-5 | 25-30-10-5 | | | | |
| 71 | 03/14 | @ Phoenix | W | 4-0 | 26-30-10-5 | | | | |
| 72 | 03/17 | @ San Jose | W* | 3-2 | 27-30-10-5 | | | | |
| 73 | 03/19 | Anaheim | L | 3-4 | 27-31-10-5 | | | | |
| 74 | 03/22 | @ Colorado | L | 1-8 | 27-32-10-5 | | | | |
| 75 | 03/23 | Pittsburgh | T* | 1-1 | 27-32-11-5 | | | | |
| 76 | 03/25 | NY Islanders | L | 2-9 | 27-33-11-5 | | | | |
| 77 | 03/27 | Nashville | W | 4-1 | 28-33-11-5 | | | | |
| 78 | 03/28 | @ Minnesota | OTL* | 3-4 | 28-33-11-6 | | | | |
| 79 | 03/30 | Edmonton | T* | 4-4 | 28-33-12-6 | | | | |
| 80 | 04/03 | @ St. Louis | W | 6-4 | 29-33-12-6 | | | | |
| 81 | 04/04 | St. Louis | T | 2-2 | 29-33-13-6 | | | | |
| 82 | 04/06 | Detroit | W* | 4-3 | 30-33-13-6 | | | | |

| PLAYER | GP | G | A | PTS | PIM |
|------------------------|----|----|----|-----|-----|
| SULLIVAN, STEVE | 82 | 26 | 35 | 61 | 42 |
| ZHAMNOV, ALEX | 74 | 15 | 43 | 58 | 70 |
| DAZE, ERIC | 54 | 22 | 22 | 44 | 14 |
| CALDER, KYLE | 82 | 15 | 27 | 42 | 40 |
| ARNASON, TYLER | 82 | 19 | 20 | 39 | 20 |
| FLEURY, THEONEN | 54 | 12 | 21 | 33 | 77 |
| #BEREZIN, SERGEI | 66 | 18 | 13 | 31 | 8 |
| BELL, MARK | 82 | 14 | 15 | 29 | 113 |
| #HUSLEY, PHIL | 57 | 6 | 23 | 29 | 24 |
| DEMPSEY, NATHAN | 67 | 5 | 23 | 28 | 26 |
| *NIKOLISHIN, ANDREI | 60 | 6 | 15 | 21 | 26 |
| *SIMON, CHRIS | 61 | 12 | 6 | 18 | 125 |
| #THOMAS, STEVE | 69 | 4 | 13 | 17 | 51 |
| KLEMM, JON | 70 | 2 | 14 | 16 | 44 |
| KARPOVITSEV, ALEXANDER | 40 | 4 | 10 | 14 | 12 |
| POAPST, STEVE | 75 | 2 | 11 | 13 | 50 |
| *EASTWOOD, MIKE | 53 | 2 | 10 | 12 | 24 |
| #ODELEIN, ILYE | 65 | 7 | 4 | 11 | 76 |
| KOROLEV, IGOR | 48 | 4 | 5 | 9 | 30 |
| RADULOV, IGOR | 7 | 5 | 0 | 5 | 4 |
| STRUDLOV, JASON | 48 | 2 | 3 | 5 | 87 |
| MCCARTHY, STEVE | 57 | 1 | 4 | 5 | 23 |
| #MIRONOV, BORIS | 20 | 3 | 1 | 4 | 22 |
| #NYLANDER, MICHAEL | 9 | 0 | 4 | 4 | 4 |

| PLAYER | GP | G | A | PTS | PIM |
|---------------------|----|---|---|-----|-----|
| THORNTON, SHAWN | 13 | 1 | 1 | 2 | 31 |
| HENRY, BURKE | 16 | 0 | 2 | 2 | 9 |
| GILL, TODD | 5 | 0 | 1 | 1 | 0 |
| WHITE, PETER | 6 | 0 | 1 | 1 | 0 |
| *HELENIUS, SAMI | 10 | 0 | 1 | 1 | 28 |
| VALK, GARRY | 16 | 0 | 1 | 1 | 6 |
| MCLEAN, BRETT | 2 | 0 | 0 | 0 | 0 |
| DEBRUSK, LOUIE | 4 | 0 | 0 | 0 | 7 |
| ANDERSON, CRAIG | 6 | 0 | 0 | 0 | 0 |
| LEIGHTON, MICHAEL | 8 | 0 | 0 | 0 | 0 |
| PASSMORE, STEVE | 11 | 0 | 0 | 0 | 4 |
| VANDENBUSSCHE, RYAN | 22 | 0 | 0 | 0 | 58 |
| THIBAUT, JOCELYN | 62 | 0 | 0 | 0 | 4 |

| GOALIES | GP | W | L | T | MIN | GA | SO | AVG |
|-------------------|----|----|----|---|------|-----|----|------|
| THIBAUT, JOCELYN | 62 | 26 | 28 | 7 | 3650 | 144 | 8 | 2.37 |
| LEIGHTON, MICHAEL | 8 | 2 | 3 | 2 | 447 | 21 | 1 | 2.82 |
| PASSMORE, STEVE | 11 | 2 | 5 | 2 | 617 | 38 | 0 | 3.70 |
| ANDERSON, CRAIG | 6 | 0 | 3 | 2 | 270 | 18 | 0 | 4.00 |



HISTORY OF THE BLACKHAWKS

2003-04 CHICAGO BLACKHAWKS 20-43-11-8, 59 POINTS, 5TH CENTRAL DIVISION

| GM | DATE | OPPONENT | RESULT | RECORD | GM | DATE | OPPONENT | RESULT | RECORD | | |
|----|-------|----------------|--------|--------|-----------|------|----------|----------------|--------|-----|------------|
| 1 | 10/08 | MINNESOTA | W | 1-0 | 1-0-0-0 | 42 | 01/07 | @ Minnesota | L | 4-7 | 10-21-7-4 |
| 2 | 10/10 | @ Colorado | L | 0-5 | 1-1-0-0 | 43 | 01/08 | CALGARY | W | 3-1 | 11-21-7-4 |
| 3 | 10/12 | LOS ANGELES | L | 2-4 | 1-2-0-0 | 44 | 01/11 | COLORADO | OTL | 4-5 | 11-21-7-5 |
| 4 | 10/16 | @ Columbus | L | 1-2 | 1-3-0-0 | 45 | 01/12 | @ St. Louis | L | 4-7 | 11-22-7-5 |
| 5 | 10/18 | @ Atlanta | L | 2-7 | 1-4-0-0 | 46 | 01/14 | @ Detroit | L | 2-4 | 11-23-7-5 |
| 6 | 10/19 | NASHVILLE | W | 3-1 | 2-4-0-0 | 47 | 01/18 | LOS ANGELES | L | 1-2 | 11-24-7-5 |
| 7 | 10/23 | @ San Jose | T* | 3-3 | 2-4-1-0 | 48 | 01/21 | @ Minnesota | L | 2-4 | 11-25-7-5 |
| 8 | 10/25 | @ Los Angeles | W | 3-2 | 3-4-1-0 | 49 | 01/22 | COLUMBUS | W | 7-0 | 12-25-7-5 |
| 9 | 10/26 | @ Anaheim | T* | 1-1 | 3-4-2-0 | 50 | 01/24 | @ Columbus | L | 3-4 | 12-26-7-5 |
| 10 | 10/28 | @ Phoenix | T* | 2-2 | 3-4-3-0 | 51 | 01/27 | @ Vancouver | L | 2-3 | 12-27-7-5 |
| 11 | 10/30 | PITTSBURGH | L | 0-1 | 3-5-3-0 | 52 | 01/29 | @ Edmonton | L | 2-5 | 12-28-7-5 |
| 12 | 11/01 | @ St. Louis | W | 3-2 | 4-5-3-0 | 53 | 01/30 | @ Calgary | W | 5-3 | 13-28-7-5 |
| 13 | 11/02 | ANAHEIM | W | 3-1 | 5-5-3-0 | 54 | 02/01 | @ Montreal | L | 4-6 | 13-29-7-5 |
| 14 | 11/07 | @ Nashville | W | 2-1 | 6-5-3-0 | 55 | 02/03 | @ Toronto | W | 4-1 | 14-29-7-5 |
| 15 | 11/09 | COLORADO | OTL | 3-4 | 6-5-3-1 | 56 | 02/11 | NASHVILLE | W | 5-2 | 15-29-7-5 |
| 16 | 11/10 | @ Detroit | L | 0-3 | 6-6-3-1 | 57 | 02/14 | BOSTON | W* | 2-1 | 16-29-7-5 |
| 17 | 11/12 | CALGARY | L | 2-6 | 6-7-3-1 | 58 | 02/15 | WASHINGTON | L | 0-4 | 16-30-7-5 |
| 18 | 11/14 | DETROIT | OTL | 3-4 | 6-7-3-2 | 59 | 02/19 | SAN JOSE | L | 3-6 | 16-31-7-5 |
| 19 | 11/16 | NY RANGERS | T | 2-2 | 6-7-4-2 | 60 | 02/22 | ST. LOUIS | W* | 3-2 | 17-31-7-5 |
| 20 | 11/18 | @ Edmonton | L | 2-5 | 6-8-4-2 | 61 | 02/24 | @ Philadelphia | L | 1-3 | 17-32-7-5 |
| 21 | 11/20 | @ Vancouver | OTL | 2-3 | 6-8-4-3 | 62 | 02/25 | @ Columbus | W | 4-3 | 18-32-7-5 |
| 22 | 11/22 | @ Calgary | L | 1-2 | 6-9-4-3 | 63 | 02/27 | COLUMBUS | L | 3-4 | 18-33-7-5 |
| 23 | 11/26 | @ San Jose | L | 2-3 | 6-10-4-3 | 64 | 02/29 | FLORIDA | T* | 2-2 | 18-33-8-5 |
| 24 | 11/28 | @ Anaheim | L | 3-4 | 6-11-4-3 | 65 | 03/01 | @ Nashville | T* | 2-2 | 18-33-9-5 |
| 25 | 11/29 | @ Los Angeles | L | 1-3 | 6-12-4-3 | 66 | 03/03 | TAMPA BAY | L | 3-5 | 18-34-9-5 |
| 26 | 12/03 | BUFFALO | L | 2-3 | 6-13-4-3 | 67 | 03/05 | ANAHEIM | L | 2-5 | 18-35-9-5 |
| 27 | 12/06 | @ NY Islanders | L | 2-5 | 6-14-4-3 | 68 | 03/07 | EDMONTON | OTL | 3-4 | 18-35-9-6 |
| 28 | 12/07 | PHOENIX | T* | 2-2 | 6-14-5-3 | 69 | 03/11 | @ New Jersey | L | 4-6 | 18-36-9-6 |
| 29 | 12/11 | DETROIT | W* | 4-3 | 7-14-5-3 | 70 | 03/12 | @ Washington | W | 4-3 | 19-36-9-6 |
| 30 | 12/12 | @ Dallas | L | 0-1 | 7-15-5-3 | 71 | 03/14 | DALLAS | L | 0-4 | 19-37-9-6 |
| 31 | 12/14 | DALLAS | T* | 1-1 | 7-15-6-3 | 72 | 03/17 | CAROLINA | L | 2-3 | 19-38-9-6 |
| 32 | 12/18 | @ Ottawa | L | 1-6 | 7-16-6-3 | 73 | 03/19 | VANCOUVER | W* | 4-3 | 20-38-9-6 |
| 33 | 12/19 | @ Detroit | L | 2-3 | 7-17-6-3 | 74 | 03/21 | PHOENIX | T* | 2-2 | 20-38-10-6 |
| 34 | 12/21 | NEW JERSEY | T* | 2-2 | 7-17-7-3 | 75 | 03/23 | @ Colorado | T* | 2-2 | 20-38-11-6 |
| 35 | 12/23 | ST. LOUIS | W | 3-0 | 8-17-7-3 | 76 | 03/25 | MINNESOTA | L | 2-8 | 20-39-11-6 |
| 36 | 12/26 | COLUMBUS | L | 1-4 | 8-18-7-3 | 77 | 03/27 | @ St. Louis | OTL | 3-4 | 20-39-11-7 |
| 37 | 12/28 | DETROIT | W | 3-0 | 9-18-7-3 | 78 | 03/28 | ST. LOUIS | L | 1-3 | 20-40-11-7 |
| 38 | 12/29 | @ Pittsburgh | L | 0-1 | 9-19-7-3 | 79 | 03/30 | @ Nashville | L | 2-5 | 20-41-11-7 |
| 39 | 12/31 | VANCOUVER | OTL | 3-4 | 9-19-7-4 | 80 | 04/01 | NASHVILLE | L | 1-3 | 20-42-11-7 |
| 40 | 01/02 | SAN JOSE | W | 2-1 | 10-19-7-4 | 81 | 04/03 | @ Phoenix | OTL | 1-2 | 20-42-11-8 |
| 41 | 01/04 | EDMONTON | L | 3-4 | 10-20-7-4 | 82 | 04/04 | @ Dallas | L | 2-5 | 20-43-11-8 |

| PLAYER | GP | G | A | PTS | PIM | PLAYER | GP | G | A | PTS | PIM |
|-------------------------|----|----|----|-----|-----|-------------------|----|---|---|-----|-----|
| ARNASON, TYLER | 82 | 22 | 33 | 55 | 16 | MCCARTHY, STEVE | 25 | 1 | 3 | 4 | 8 |
| BERARD, BRYAN | 58 | 13 | 34 | 47 | 53 | STRUDWICK, JASON | 54 | 1 | 3 | 4 | 73 |
| BELL, MARK | 82 | 21 | 24 | 45 | 106 | *NICKULAS, ERIC | 21 | 1 | 1 | 2 | 8 |
| RUUTU, TUOMO | 82 | 23 | 21 | 44 | 58 | BABCHUK, ANTON | 5 | 0 | 2 | 2 | 2 |
| #SULLIVAN, STEVE | 56 | 15 | 28 | 43 | 36 | LEIGHTON, MICHAEL | 34 | 0 | 2 | 2 | 2 |
| CALDER, KYLE | 66 | 21 | 18 | 39 | 29 | THORNTON, SHAWN | 8 | 1 | 0 | 1 | 23 |
| MCLEAN, BRETT | 76 | 11 | 20 | 31 | 54 | LAING, QUINTIN | 3 | 0 | 1 | 1 | 0 |
| #DEMPSEY, NATHAN | 58 | 8 | 17 | 25 | 30 | BARINKA, MICHAL | 9 | 0 | 1 | 1 | 6 |
| #ZHAMNOV, ALEX | 23 | 6 | 12 | 18 | 14 | ELLISON, MATT | 10 | 0 | 1 | 1 | 0 |
| NICHOL, SCOTT | 75 | 7 | 11 | 18 | 145 | KUKKONEN, LASSE | 10 | 0 | 1 | 1 | 4 |
| KOROLEV, IGOR | 62 | 3 | 10 | 13 | 22 | #KLEMM, JON | 19 | 0 | 1 | 1 | 20 |
| #NIEMINEN, VILLE | 60 | 2 | 11 | 13 | 40 | AITKEN, JOHNATHAN | 41 | 0 | 1 | 1 | 70 |
| *VANDERMEER, JIM | 23 | 2 | 10 | 12 | 58 | UNDERHILL, MATT | 1 | 0 | 0 | 0 | 0 |
| *ROBIDAS, STEPHANE | 45 | 2 | 10 | 12 | 33 | MUNRO, ADAM | 7 | 0 | 0 | 0 | 2 |
| DAZE, ERIC | 19 | 4 | 7 | 11 | 0 | PASSMORE, STEVE | 9 | 0 | 0 | 0 | 0 |
| RADULOV, IGOR | 36 | 4 | 7 | 11 | 18 | THIBAUT, JOCELYN | 14 | 0 | 0 | 0 | 0 |
| QUINT, DERON | 51 | 4 | 7 | 11 | 18 | ANDERSON, CRAIG | 21 | 0 | 0 | 0 | 4 |
| YAKUBOV, MIKHAIL | 30 | 1 | 7 | 8 | 8 | | | | | | |
| #KARPOVITSEV, ALEXANDER | 24 | 0 | 7 | 7 | 14 | | | | | | |
| MOEN, TRAVIS | 82 | 4 | 2 | 6 | 142 | | | | | | |
| HENRY, BURKE | 23 | 2 | 4 | 6 | 24 | | | | | | |
| VANDENBUSSCHE, RYAN | 65 | 4 | 1 | 5 | 120 | | | | | | |
| KEITH, MATT | 20 | 2 | 3 | 5 | 10 | | | | | | |
| POAPST, STEVE | 53 | 2 | 2 | 4 | 26 | | | | | | |
| VOROBIEV, PAVEL | 18 | 1 | 3 | 4 | 4 | | | | | | |

| GOALIES | GP | W | L | T | MINS | GA | SO | AVG |
|-------------------|----|---|----|---|------|----|----|------|
| ANDERSON, CRAIG | 21 | 6 | 14 | 0 | 1205 | 57 | 1 | 2.84 |
| THIBAUT, JOCELYN | 14 | 5 | 7 | 2 | 821 | 39 | 1 | 2.85 |
| PASSMORE, STEVE | 9 | 2 | 6 | 0 | 478 | 23 | 0 | 2.89 |
| LEIGHTON, MICHAEL | 34 | 6 | 18 | 8 | 1988 | 99 | 2 | 2.99 |
| MUNRO, ADAM | 7 | 1 | 5 | 1 | 426 | 26 | 0 | 3.66 |
| UNDERHILL, MATT | 1 | 0 | 1 | 0 | 61 | 4 | 0 | 3.93 |

HISTORY

HISTORY OF THE BLACKHAWKS

2005-06 CHICAGO BLACKHAWKS 26-43-13, 65 POINTS, 4TH CENTRAL DIVISION

| GM | DATE | OPPONENT | RESULT | RECORD | GM | DATE | OPPONENT | RESULT | RECORD |
|----|-------|---------------|-------------|---------|----|-------|---------------|-------------|-----------|
| 1 | 10/05 | ANAHEIM | L 3-5 | 0-1-0 | 42 | 01/10 | @ Washington | W* 4-3 | 14-24-4 |
| 2 | 10/07 | SAN JOSE | W 6-3 | 1-1-0 | 43 | 01/11 | PHILADELPHIA | L 2-5 | 14-25-4 |
| 3 | 10/09 | COLUMBUS | L 2-3 | 1-2-0 | 44 | 01/13 | PITTSBURGH | W 4-1 | 15-25-4 |
| 4 | 10/11 | @ St. Louis | L 1-4 | 1-3-0 | 45 | 01/15 | NEW JERSEY | O* (SO) 2-3 | 15-25-5 |
| 5 | 10/14 | @ Colorado | W* (SO) 3-2 | 2-3-0 | 46 | 01/17 | NY ISLANDERS | O* 1-2 | 15-25-6 |
| 6 | 10/15 | @ San Jose | L 3-4 | 2-4-0 | 47 | 01/19 | COLORADO | W 4-2 | 16-25-6 |
| 7 | 10/18 | @ Vancouver | L 2-6 | 2-5-0 | 48 | 01/20 | @ Minnesota | L 1-4 | 16-26-6 |
| 8 | 10/23 | MINNESOTA | W 4-2 | 3-5-0 | 49 | 01/22 | MINNESOTA | L 2-3 | 16-27-6 |
| 9 | 10/25 | @ Nashville | L 3-5 | 3-6-0 | 50 | 01/26 | CALGARY | W 2-0 | 17-27-6 |
| 10 | 10/27 | @ Detroit | L 2-5 | 3-7-0 | 51 | 01/29 | CALGARY | L 3-5 | 17-28-6 |
| 11 | 10/29 | DETROIT | L 2-4 | 3-8-0 | 52 | 02/02 | @ St. Louis | O* (SO) 5-6 | 17-28-7 |
| 12 | 11/01 | @ Detroit | L 1-4 | 3-9-0 | 53 | 02/04 | @ Nashville | L 0-6 | 17-29-7 |
| 13 | 11/02 | @ St. Louis | W* 6-5 | 4-9-0 | 54 | 02/07 | @ Phoenix | W 3-1 | 18-29-7 |
| 14 | 11/04 | @ Dallas | L 1-9 | 4-10-0 | 55 | 02/08 | @ San Jose | L 1-2 | 18-30-7 |
| 15 | 11/06 | PHOENIX | W* 2-1 | 5-10-0 | 56 | 02/11 | @ Los Angeles | O* 4-5 | 18-30-8 |
| 16 | 11/10 | @ St. Louis | W 4-2 | 6-10-0 | 57 | 02/12 | @ Anaheim | L 1-4 | 18-31-8 |
| 17 | 11/11 | LOS ANGELES | L 2-4 | 6-11-0 | 58 | 03/01 | NASHVILLE | W 3-0 | 19-31-8 |
| 18 | 11/13 | EDMONTON | W 3-1 | 7-11-0 | 59 | 03/03 | VANCOUVER | O* (SO) 4-5 | 19-31-9 |
| 19 | 11/18 | @ Calgary | W 5-2 | 8-11-0 | 60 | 03/05 | DALLAS | L 2-7 | 19-32-9 |
| 20 | 11/19 | @ Edmonton | W 4-3 | 9-11-0 | 61 | 03/07 | @ Columbus | W 3-1 | 20-32-9 |
| 21 | 11/22 | @ Vancouver | L 1-3 | 9-12-0 | 62 | 03/09 | COLORADO | L 1-2 | 20-33-9 |
| 22 | 11/26 | @ Los Angeles | L 2-3 | 9-13-0 | 63 | 03/11 | @ Detroit | L 4-6 | 20-34-9 |
| 23 | 11/27 | @ Anaheim | L 1-3 | 9-14-0 | 64 | 03/12 | DETROIT | L 3-5 | 20-35-9 |
| 24 | 11/30 | LOS ANGELES | W 3-2 | 10-14-0 | 65 | 03/15 | COLUMBUS | W 3-2 | 21-35-9 |
| 25 | 12/02 | @ Tampa Bay | O* (SO) 2-3 | 10-14-1 | 66 | 03/17 | ANAHEIM | L 1-2 | 21-36-9 |
| 26 | 12/03 | @ Florida | O* 3-4 | 10-14-2 | 67 | 03/19 | PHOENIX | L 2-3 | 21-37-9 |
| 27 | 12/07 | NY RANGERS | W* 2-1 | 11-14-2 | 68 | 03/23 | @ Phoenix | L 3-4 | 21-38-9 |
| 28 | 12/11 | @ Atlanta | W* (SO) 5-4 | 12-14-2 | 69 | 03/24 | @ Dallas | O* (SO) 2-3 | 21-38-10 |
| 29 | 12/13 | @ Carolina | L 3-5 | 12-15-2 | 70 | 03/26 | SAN JOSE | O* 4-5 | 21-38-11 |
| 30 | 12/15 | @ Nashville | L 3-5 | 12-16-2 | 71 | 03/29 | ST. LOUIS | W* 3-2 | 22-38-11 |
| 31 | 12/16 | ST. LOUIS | W 5-1 | 13-16-2 | 72 | 03/31 | @ Detroit | W* 3-2 | 23-38-11 |
| 32 | 12/18 | DALLAS | L 3-5 | 13-17-2 | 73 | 04/01 | @ Columbus | L 2-5 | 23-39-11 |
| 33 | 12/21 | NASHVILLE | L 1-6 | 13-18-2 | 74 | 04/03 | @ Colorado | L 3-4 | 23-40-11 |
| 34 | 12/23 | DETROIT | O* 2-3 | 13-18-3 | 75 | 04/05 | NASHVILLE | W 4-3 | 24-40-11 |
| 35 | 12/26 | @ Columbus | O* 3-4 | 13-18-4 | 76 | 04/07 | EDMONTON | O* 3-4 | 24-40-12 |
| 36 | 12/28 | ST. LOUIS | L 1-2 | 13-19-4 | 77 | 04/08 | @ Nashville | O* (SO) 1-2 | 24-40-13 |
| 37 | 12/30 | COLUMBUS | L 2-3 | 13-20-4 | 78 | 04/11 | @ Minnesota | L 0-2 | 24-41-13 |
| 38 | 01/02 | @ Calgary | L 2-3 | 13-21-4 | 79 | 04/13 | DETROIT | L 3-7 | 24-42-13 |
| 39 | 01/03 | @ Edmonton | L 0-5 | 13-22-4 | 80 | 04/15 | @ Columbus | L 2-5 | 24-43-13 |
| 40 | 01/05 | VANCOUVER | L 2-3 | 13-23-4 | 81 | 04/16 | COLUMBUS | W 4-3 | 25-43-13 |
| 41 | 01/08 | NASHVILLE | L 1-5 | 13-24-4 | 82 | 04/18 | ST. LOUIS | W* 3-2 | 26-43-138 |

| PLAYER | GP | G | A | PTS | PIM | PLAYER | GP | G | A | PTS | PIM |
|---------------------|----|----|----|-----|-----|--------------------|----|---|---|-----|-----|
| CALDER, KYLE | 79 | 26 | 33 | 59 | 52 | #BABCHUK, ANTON | 17 | 2 | 3 | 5 | 16 |
| BELL, MARK | 82 | 25 | 23 | 48 | 107 | BYFUGLIEN, DUSTIN | 25 | 3 | 2 | 5 | 24 |
| *ARNASON, TYLER | 60 | 13 | 28 | 41 | 40 | RUUTU, TUOMO | 15 | 2 | 3 | 5 | 31 |
| *VRBATA, RADIM | 45 | 13 | 21 | 34 | 16 | #YAKUBOV, MIKHAIL | 10 | 1 | 2 | 3 | 8 |
| BOURQUE, RENE | 77 | 16 | 18 | 34 | 56 | #SIMPSON, TODD | 45 | 0 | 3 | 3 | 116 |
| SEABROOK, BRENT | 69 | 5 | 27 | 32 | 60 | MORGAN, JASON | 7 | 1 | 1 | 2 | 6 |
| LAPOINTE, MARTIN | 82 | 14 | 17 | 31 | 106 | BROWN, MIKE | 2 | 0 | 1 | 1 | 9 |
| *SHARP, PATRICK | 50 | 9 | 14 | 23 | 36 | *RICHMOND, DANNY | 10 | 0 | 0 | 0 | 18 |
| *BARNAB, MATTHEW | 82 | 8 | 20 | 28 | 178 | BARINKA, MICHAL | 25 | 0 | 1 | 1 | 20 |
| #SPACEK, JAROSLAV | 45 | 7 | 17 | 24 | 72 | KEITH, MATT | 2 | 0 | 0 | 0 | 0 |
| VANDERMEER, JIM | 76 | 6 | 18 | 24 | 116 | DAZE, ERIC | 1 | 0 | 0 | 0 | 2 |
| VOROBIEV, PAVEL | 39 | 9 | 12 | 21 | 34 | ST. PIERRE, MARTIN | 2 | 0 | 0 | 0 | 0 |
| KEITH, DUNCAN | 81 | 9 | 12 | 21 | 79 | BARKER, CAM | 1 | 0 | 0 | 0 | 0 |
| HOLMQUIST, MICHAEL | 72 | 10 | 10 | 20 | 16 | THORNTON, SHAWN | 10 | 0 | 0 | 0 | 16 |
| *BOCHENSKI, BRANDON | 20 | 2 | 2 | 4 | 8 | | | | | | |
| CULLEN, MARK | 29 | 7 | 9 | 16 | 2 | | | | | | |
| #DOWD, JIM | 60 | 3 | 12 | 15 | 38 | | | | | | |
| BROWN, CURTIS | 71 | 5 | 10 | 15 | 38 | | | | | | |
| #ELLISON, MATT | 26 | 3 | 9 | 12 | 17 | | | | | | |
| *HILBERT, ANDY | 28 | 5 | 4 | 9 | 22 | | | | | | |
| WISNIEWSKI, JAMES | 19 | 2 | 5 | 7 | 36 | | | | | | |
| CULLIMORE, JASSEN | 54 | 1 | 6 | 7 | 53 | | | | | | |
| *BARTOVIC, MILAN | 24 | 1 | 6 | 7 | 8 | | | | | | |
| AUCOIN, ADRIAN | 33 | 1 | 5 | 6 | 38 | | | | | | |

| GOALIES | GP | W | L | T | MINS | GA | SO | AVG |
|---------------------|----|----|----|---|------|-----|----|------|
| KHABIBULIN, NIKOLAI | 50 | 17 | 26 | 6 | 2815 | 157 | 0 | .886 |
| ANDERSON, CRAIG | 29 | 6 | 12 | 4 | 1553 | 86 | 1 | .886 |
| MUNRO, ADAM | 10 | 3 | 5 | 2 | 501 | 25 | 1 | .893 |
| CRAWFORD, COREY | 2 | 0 | 0 | 1 | 86 | 5 | 0 | .878 |

HISTORY OF THE BLACKHAWKS

2006-07 CHICAGO BLACKHAWKS 31-42-9, 71 POINTS, 5TH CENTRAL DIVISION

| GM | DATE | OPPONENT | RESULT | RECORD | GM | DATE | OPPONENT | RESULT | RECORD |
|----|-------|----------------|----------|--------|---------|------|----------|--------|--------|
| 1 | 10/05 | @ Nashville | W | 4-6 | 1-0-0 | | | | |
| 2 | 10/07 | COLUMBUS | L | 4-5 | 1-1-0 | | | | |
| 3 | 10/12 | NASHVILLE | W | 3-1 | 2-1-0 | | | | |
| 4 | 10/14 | @ St. Louis | L | 3-4 | 2-2-0 | | | | |
| 5 | 10/16 | @ Colorado | W | 5-3 | 3-2-0 | | | | |
| 6 | 10/18 | MONTREAL | W | 2-1 | 4-2-0 | | | | |
| 7 | 10/20 | @ Dallas | L | 4-5 | 4-3-0 | | | | |
| 8 | 10/21 | ST. LOUIS | L | 3-4 | 4-4-0 | | | | |
| 9 | 10/25 | VANCOUVER | L | 0-5 | 4-5-0 | | | | |
| 10 | 10/28 | ANAHEIM | L | 0-3 | 4-6-0 | | | | |
| 11 | 10/30 | @ Philadelphia | L | 0-3 | 4-7-0 | | | | |
| 12 | 10/31 | @ NY Islanders | L | 2-5 | 4-8-0 | | | | |
| 13 | 11/02 | DETROIT | L | 1-2 | 4-9-0 | | | | |
| 14 | 11/09 | @ New Jersey | OTL (SO) | 1-2 | 4-9-1 | | | | |
| 15 | 11/10 | ST. LOUIS | W | 3-1 | 5-9-1 | | | | |
| 16 | 11/12 | COLUMBUS | W | 1-0 | 6-9-1 | | | | |
| 17 | 11/16 | @ Phoenix | OTL (SO) | 2-3 | 6-9-2 | | | | |
| 18 | 11/17 | @ Anaheim | W (SO) | 4-3 | 7-9-2 | | | | |
| 19 | 11/19 | @ Vancouver | L | 1-2 | 7-10-2 | | | | |
| 20 | 11/22 | @ Calgary | L | 1-4 | 7-11-2 | | | | |
| 21 | 11/24 | @ Edmonton | L | 1-5 | 7-12-2 | | | | |
| 22 | 11/29 | DALLAS | W | 2-1 | 8-12-2 | | | | |
| 23 | 12/01 | ST. LOUIS | W | 5-2 | 9-12-2 | | | | |
| 24 | 12/02 | @ Nashville | W* | 4-3 | 10-12-2 | | | | |
| 25 | 12/05 | @ Minnesota | OTL (SO) | 2-3 | 10-12-3 | | | | |
| 26 | 12/07 | PHOENIX | OTL (SO) | 1-2 | 10-12-4 | | | | |
| 27 | 12/09 | @ Minnesota | OTL* | 4-5 | 10-12-5 | | | | |
| 28 | 12/10 | EDMONTON | W | 4-1 | 11-12-5 | | | | |
| 29 | 12/12 | @ St. Louis | W | 3-2 | 12-12-5 | | | | |
| 30 | 12/14 | DETROIT | L | 2-3 | 12-13-5 | | | | |
| 31 | 12/16 | @ Columbus | W | 6-4 | 13-13-5 | | | | |
| 32 | 12/17 | COLORADO | W | 2-1 | 14-13-5 | | | | |
| 33 | 12/20 | NASHVILLE | L | 1-2 | 14-14-5 | | | | |
| 34 | 12/22 | TORONTO | W | 3-1 | 15-14-5 | | | | |
| 35 | 12/23 | @ Colorado | L | 2-3 | 15-15-5 | | | | |
| 36 | 12/26 | DALLAS | W | 2-1 | 16-15-5 | | | | |
| 37 | 12/29 | BOSTON | L | 3-5 | 16-16-5 | | | | |
| 38 | 12/31 | @ Columbus | L | 1-3 | 16-17-5 | | | | |
| 39 | 01/02 | @ St. Louis | W | 4-1 | 17-17-5 | | | | |
| 40 | 01/04 | @ St. Louis | L | 0-2 | 17-18-5 | | | | |
| 41 | 01/05 | NASHVILLE | L | 3-8 | 17-19-5 | | | | |
| 42 | 01/07 | PHOENIX | L | 2-4 | 17-20-5 | | | | |
| 43 | 01/10 | BUFFALO | L | 1-2 | 17-21-5 | | | | |
| 44 | 01/13 | @ Detroit | L | 3-6 | 17-22-5 | | | | |
| 45 | 01/14 | MINNESOTA | OTL (SO) | 3-4 | 17-22-6 | | | | |
| 46 | 01/16 | COLUMBUS | OTL* | 4-5 | 17-22-7 | | | | |
| 47 | 01/19 | MINNESOTA | L | 0-3 | 17-23-7 | | | | |
| 48 | 01/20 | @ Nashville | L | 3-6 | 17-24-7 | | | | |
| 49 | 01/26 | NASHVILLE | L | 1-3 | 17-25-7 | | | | |
| 50 | 01/28 | CALGARY | W* | 4-3 | 18-25-7 | | | | |
| 51 | 02/01 | @ Los Angeles | W* | 3-2 | 19-25-7 | | | | |
| 52 | 02/03 | @ San Jose | L | 2-4 | 19-26-7 | | | | |
| 53 | 02/06 | @ Calgary | W* (SO) | 3-2 | 20-26-7 | | | | |
| 54 | 02/07 | @ Vancouver | W | 3-0 | 21-26-7 | | | | |
| 55 | 02/09 | @ Edmonton | L | 1-2 | 21-27-7 | | | | |
| 56 | 02/11 | @ Columbus | W | 5-4 | 22-27-7 | | | | |
| 57 | 02/14 | @ Pittsburgh | OTL (SO) | 4-5 | 22-27-8 | | | | |
| 58 | 02/16 | VANCOUVER | OTL (SO) | 1-2 | 22-27-9 | | | | |
| 59 | 02/18 | @ NY Rangers | L | 1-2 | 22-28-9 | | | | |
| 60 | 02/21 | @ Detroit | L | 2-4 | 22-29-9 | | | | |
| 61 | 02/22 | SAN JOSE | L | 0-2 | 22-30-9 | | | | |
| 62 | 02/25 | ST. LOUIS | W | 5-1 | 23-30-9 | | | | |
| 63 | 02/27 | DETROIT | L | 1-4 | 23-31-9 | | | | |
| 64 | 03/01 | COLORADO | L | 1-6 | 23-32-9 | | | | |
| 65 | 03/02 | @ Detroit | L | 2-6 | 23-33-9 | | | | |
| 66 | 03/04 | OTTAWA | W* (SO) | 4-3 | 24-33-9 | | | | |
| 67 | 03/06 | LOS ANGELES | W | 3-0 | 25-33-9 | | | | |
| 68 | 03/10 | @ Phoenix | W | 7-5 | 26-33-9 | | | | |
| 69 | 03/13 | @ San Jose | L | 1-7 | 26-34-9 | | | | |
| 70 | 03/15 | @ Los Angeles | W* (SO) | 4-3 | 27-34-9 | | | | |
| 71 | 03/16 | @ Anaheim | L | 2-5 | 27-35-9 | | | | |
| 72 | 03/20 | @ Columbus | L | 2-5 | 27-36-9 | | | | |
| 73 | 03/21 | SAN JOSE | L | 1-4 | 27-37-9 | | | | |
| 74 | 03/23 | LOS ANGELES | L | 1-2 | 27-38-9 | | | | |
| 75 | 03/25 | CALGARY | L | 2-3 | 27-39-9 | | | | |
| 76 | 03/28 | ANAHEIM | L | 1-3 | 27-40-9 | | | | |
| 77 | 03/30 | COLUMBUS | W | 3-1 | 28-40-9 | | | | |
| 78 | 04/01 | EDMONTON | W | 2-1 | 29-40-9 | | | | |
| 79 | 04/03 | @ Nashville | W* (SO) | 3-2 | 30-40-9 | | | | |
| 80 | 04/05 | DETROIT | W* (SO) | 3-2 | 31-40-9 | | | | |
| 81 | 04/07 | @ Detroit | L | 2-7 | 31-41-9 | | | | |
| 82 | 04/08 | @ Dallas | L | 2-3 | 31-42-9 | | | | |

| PLAYER | GP | G | A | PTS | PIM | PLAYER | GP | G | A | PTS | PIM |
|---------------------|----|----|----|-----|-----|--------|----|---|---|-----|-----|
| HAVLAT, MARTIN | 56 | 25 | 32 | 57 | 28 | | | | | | |
| VRBATA, RADIM | 77 | 14 | 27 | 41 | 26 | | | | | | |
| HAMILTON, JEFF | 70 | 18 | 21 | 39 | 22 | | | | | | |
| RUTU, TUOMO | 71 | 17 | 21 | 38 | 95 | | | | | | |
| SMOLINSKI, BRYAN | 62 | 14 | 23 | 37 | 29 | | | | | | |
| SHARP, PATRICK | 80 | 20 | 15 | 35 | 74 | | | | | | |
| KEITH, DUNCAN | 82 | 2 | 29 | 31 | 76 | | | | | | |
| ARKHIPOV, DENIS | 79 | 10 | 17 | 27 | 54 | | | | | | |
| LAPOINTE, MARTIN | 82 | 13 | 11 | 24 | 98 | | | | | | |
| SEABROOK, BRENT | 81 | 4 | 20 | 24 | 104 | | | | | | |
| BOURQUE, RENE | 44 | 7 | 10 | 17 | 38 | | | | | | |
| SALMELAINEN, TONY | 57 | 6 | 11 | 17 | 26 | | | | | | |
| AUCOIN, ADRIAN | 59 | 4 | 12 | 16 | 50 | | | | | | |
| *BONDRA, PETER | 37 | 5 | 9 | 14 | 26 | | | | | | |
| #KUKKONEN, LASSE | 54 | 5 | 9 | 14 | 30 | | | | | | |
| HOLMQUIST, MICHAEL | 63 | 6 | 7 | 13 | 31 | | | | | | |
| WISNIEWSKI, JAMES | 50 | 2 | 8 | 10 | 39 | | | | | | |
| HANDZUS, MICHAL | 8 | 3 | 5 | 8 | 6 | | | | | | |
| BARKER, CAM | 35 | 1 | 7 | 8 | 44 | | | | | | |
| VANDERMEER, JIM | 46 | 1 | 6 | 7 | 53 | | | | | | |
| CULLIMORE, JASSEN | 65 | 1 | 6 | 7 | 64 | | | | | | |
| *WILLIAMS, JASON | 20 | 4 | 2 | 6 | 20 | | | | | | |
| MACDONALD, CRAIG | 25 | 3 | 2 | 5 | 14 | | | | | | |
| *STEWART, KARL | 37 | 2 | 3 | 5 | 43 | | | | | | |
| ST. PIERRE, MARTIN | 14 | 1 | 3 | 4 | 8 | | | | | | |
| BYFUGLIEN, DUSTIN | 9 | 1 | 2 | 3 | 10 | | | | | | |
| BICKELL, BRYAN | 3 | 2 | 0 | 2 | 0 | | | | | | |
| #BOCHENSKI, BRANDON | 10 | 2 | 0 | 2 | 2 | | | | | | |
| *ALEXEEV, NIKITA | 15 | 2 | 0 | 2 | 0 | | | | | | |
| NORDQVIST, JONAS | 3 | 0 | 2 | 2 | 2 | | | | | | |
| RICHMOND, DANNY | 22 | 0 | 2 | 2 | 48 | | | | | | |
| CORAZZINI, CARL | 7 | 0 | 1 | 1 | 2 | | | | | | |
| *PARENTEAU, PIERRE | 5 | 0 | 1 | 1 | 2 | | | | | | |
| BOLLAND, DAVID | 1 | 0 | 0 | 0 | 0 | | | | | | |
| FRASER, COLIN | 1 | 0 | 0 | 0 | 2 | | | | | | |
| #KEITH, MATT | 2 | 0 | 0 | 0 | 4 | | | | | | |
| LOW, REED | 6 | 0 | 0 | 0 | 31 | | | | | | |
| BLUNDEN, MICHAEL | 9 | 0 | 0 | 0 | 10 | | | | | | |
| BURISH, ADAM | 9 | 0 | 0 | 0 | 2 | | | | | | |
| KOCI, DAVID | 9 | 0 | 0 | 0 | 88 | | | | | | |
| BROUWER, TROY | 10 | 0 | 0 | 0 | 7 | | | | | | |

| GOALIES | GP | W | L | T | MINS | GA | SO | AVG |
|----------------------|----|----|----|---|------|-----|----|------|
| #CARON, SEBASTIEN | 1 | 1 | 0 | 0 | 60 | 1 | 0 | 1.00 |
| #KHABIBULIN, NIKOLAI | 60 | 25 | 26 | 5 | 3425 | 163 | 1 | 2.86 |
| LALIME, PATRICK | 12 | 4 | 6 | 1 | 645 | 33 | 1 | 3.07 |
| #BOUCHER, BRIAN | 15 | 1 | 10 | 3 | 827 | 45 | 1 | 3.26 |

* ACQUIRED IN SEASON.

TRADED IN SEASON.



HISTORY OF THE BLACKHAWKS

2007-08 CHICAGO BLACKHAWKS 40-34-8, 88 POINTS, 3RD CENTRAL DIVISION

| GM | DATE | OPPONENT | RESULT | RECORD | GM | DATE | OPPONENT | RESULT | RECORD | | |
|----|-------|---------------|--------|----------|----------|------|----------|---------------|--------|----------|----------|
| 1 | 10/04 | @ Minnesota | L | 0-1 | 00-01-00 | 42 | 01/08 | @ Montreal | O* | 3-4 | 19-19-04 |
| 2 | 10/06 | DETROIT | W | (SO) 4-3 | 01-01-00 | 43 | 01/09 | DALLAS | L | 1-3 | 19-20-04 |
| 3 | 10/10 | SAN JOSE | L | 1-2 | 01-02-00 | 44 | 01/11 | MINNESOTA | L | 2-5 | 19-21-04 |
| 4 | 10/12 | @ Detroit | W | 3-2 | 02-02-00 | 45 | 01/13 | @ Nashville | W | (SO) 3-2 | 20-21-04 |
| 5 | 10/13 | DALLAS | W* | 2-1 | 03-02-00 | 46 | 01/16 | ST. LOUIS | W | 6-1 | 21-21-04 |
| 6 | 10/17 | ST. LOUIS | L | 1-3 | 03-03-00 | 47 | 01/18 | @ Colorado | W | (SO) 2-1 | 22-21-04 |
| 7 | 10/19 | COLORADO | W | 5-3 | 04-03-00 | 48 | 01/19 | @ Phoenix | W | (SO) 2-1 | 23-21-04 |
| 8 | 10/20 | @ Toronto | W | 6-4 | 05-03-00 | 49 | 01/22 | @ San Jose | L | 2-3 | 23-22-04 |
| 9 | 10/23 | COLUMBUS | L | 4-7 | 05-04-00 | 50 | 01/24 | COLUMBUS | L | 0-1 | 23-23-04 |
| 10 | 10/25 | @ Boston | L | 1-3 | 05-05-00 | 51 | 01/30 | @ Colorado | L | 3-6 | 23-24-04 |
| 11 | 10/27 | ATLANTA | L | 2-3 | 05-06-00 | 52 | 02/02 | @ San Jose | O* | (SO) 2-3 | 23-24-05 |
| 12 | 10/31 | @ Dallas | W | 5-4 | 06-06-00 | 53 | 02/06 | @ Edmonton | L | 1-4 | 23-25-05 |
| 13 | 11/03 | @ St. Louis | W | 3-2 | 07-06-00 | 54 | 02/07 | @ Calgary | W | 3-1 | 24-25-05 |
| 14 | 11/04 | NASHVILLE | L | 2-5 | 07-07-00 | 55 | 02/10 | @ Vancouver | O* | (SO) 2-3 | 24-25-06 |
| 15 | 11/07 | COLUMBUS | W | 5-2 | 08-07-00 | 56 | 02/13 | @ Columbus | W | 7-2 | 25-25-06 |
| 16 | 11/09 | ST. LOUIS | W | 4-2 | 09-07-00 | 57 | 02/14 | @ Nashville | W | 6-1 | 26-25-06 |
| 17 | 11/11 | DETROIT | W | 3-2 | 10-07-00 | 58 | 02/17 | COLORADO | W | 2-1 | 27-25-06 |
| 18 | 11/14 | @ Columbus | L | 2-4 | 10-08-00 | 59 | 02/19 | @ St. Louis | L | 1-5 | 27-26-06 |
| 19 | 11/15 | @ Nashville | O* | 4-5 | 10-08-01 | 60 | 02/20 | MINNESOTA | W | 3-0 | 28-26-06 |
| 20 | 11/17 | @ Detroit | W | 5-3 | 11-08-01 | 61 | 02/23 | @ Los Angeles | W* | 6-5 | 29-26-06 |
| 21 | 11/22 | @ Calgary | W | 2-1 | 12-08-01 | 62 | 02/24 | @ Anaheim | L | 3-6 | 29-27-06 |
| 22 | 11/24 | @ Edmonton | O* | (SO) 2-3 | 12-08-02 | 63 | 02/27 | PHOENIX | W | 1-0 | 30-27-06 |
| 23 | 11/25 | @ Vancouver | L | 0-2 | 12-09-02 | 64 | 02/28 | @ Dallas | L | 4-7 | 30-28-06 |
| 24 | 11/28 | TAMPA BAY | W | 5-1 | 13-09-02 | 65 | 03/02 | VANCOUVER | W | 4-1 | 31-28-06 |
| 25 | 11/30 | PHOENIX | W | 6-1 | 14-09-02 | 66 | 03/04 | @ Minnesota | W | 4-2 | 32-28-06 |
| 26 | 12/01 | @ St. Louis | L | 1-3 | 14-10-02 | 67 | 03/05 | ANAHEIM | W | 3-0 | 33-28-06 |
| 27 | 12/05 | VANCOUVER | L | 2-3 | 14-11-02 | 68 | 03/07 | SAN JOSE | L | 2-3 | 33-29-06 |
| 28 | 12/07 | ANAHEIM | L | 3-5 | 14-12-02 | 69 | 03/09 | EDMONTON | O* | 5-6 | 33-29-07 |
| 29 | 12/09 | CALGARY | L | 2-3 | 14-13-02 | 70 | 03/11 | @ Detroit | L | 1-3 | 33-30-07 |
| 30 | 12/12 | LOS ANGELES | W | 6-3 | 15-13-02 | 71 | 03/12 | CAROLINA | L | 0-3 | 33-31-07 |
| 31 | 12/15 | @ Buffalo | L | 1-3 | 15-14-02 | 72 | 03/14 | @ Columbus | W | 6-3 | 34-31-07 |
| 32 | 12/16 | FLORIDA | L | 1-3 | 15-15-02 | 73 | 03/16 | CALGARY | L | 2-4 | 34-32-07 |
| 33 | 12/19 | NASHVILLE | W | 5-2 | 16-15-02 | 74 | 03/19 | WASHINGTON | W | 5-0 | 35-32-07 |
| 34 | 12/22 | @ Ottawa | W* | 4-3 | 17-15-02 | 75 | 03/22 | @ Nashville | O* | (SO) 1-2 | 35-32-08 |
| 35 | 12/23 | EDMONTON | W | 3-2 | 18-15-02 | 76 | 03/23 | ST. LOUIS | W* | 4-3 | 36-32-08 |
| 36 | 12/26 | NASHVILLE | W | 5-2 | 19-15-02 | 77 | 03/26 | @ Columbus | L | 0-4 | 36-33-08 |
| 37 | 12/30 | LOS ANGELES | O* | 2-3 | 19-15-03 | 78 | 03/29 | @ St. Louis | W | 4-3 | 37-33-08 |
| 38 | 01/01 | @ Los Angeles | L | 2-9 | 19-16-03 | 79 | 03/30 | COLUMBUS | W* | (SO) 5-4 | 38-33-08 |
| 39 | 01/03 | @ Phoenix | L | 2-4 | 19-17-03 | 80 | 04/02 | DETROIT | W | 6-2 | 39-33-08 |
| 40 | 01/04 | @ Anaheim | L | 1-2 | 19-18-03 | 81 | 04/04 | NASHVILLE | W | 3-1 | 40-33-08 |
| 41 | 01/06 | DETROIT | L | 1-3 | 19-19-03 | 82 | 04/06 | @ Detroit | L | 1-4 | 40-34-08 |

| PLAYER | GP | G | A | PTS | PIM | PLAYER | GP | G | A | PTS | PIM |
|------------------|----|----|----|-----|-----|--------------------|----|---|---|-----|-----|
| PATRICK KANE | 82 | 21 | 51 | 72 | 52 | ANDREI ZYUZIN | 32 | 2 | 3 | 5 | 38 |
| PATRICK SHARP | 80 | 36 | 26 | 62 | 55 | PETRI KONTIOLA | 12 | 0 | 5 | 5 | 6 |
| JONATHAN TOEWS | 64 | 24 | 30 | 54 | 44 | KRIS VERSTEEG | 13 | 2 | 2 | 4 | 6 |
| ROBERT LANG | 76 | 21 | 33 | 54 | 50 | JORDAN HENDRY | 40 | 1 | 3 | 4 | 22 |
| DUSTIN BYFUGLIEN | 67 | 19 | 17 | 36 | 59 | #MAGNUS JOHANSSON | 18 | 0 | 4 | 4 | 4 |
| JASON WILLIAMS | 43 | 13 | 23 | 36 | 22 | #SERGEI SAMSONOV | 23 | 0 | 4 | 4 | 6 |
| DUNCAN KEITH | 82 | 12 | 20 | 32 | 56 | JAKE DOWELL | 19 | 2 | 1 | 3 | 10 |
| BRENT SEABROOK | 82 | 9 | 23 | 32 | 90 | *BEN EAGER | 9 | 0 | 2 | 2 | 27 |
| MARTIN HAVLAT | 35 | 10 | 17 | 27 | 22 | KEVYN ADAMS | 27 | 0 | 2 | 2 | 13 |
| JAMES WISNIEWSKI | 68 | 7 | 19 | 26 | 103 | NIKOLAI KHABIBULIN | 50 | 0 | 2 | 2 | 4 |
| RENE BOURQUE | 62 | 10 | 14 | 24 | 42 | TROY BROUWER | 2 | 0 | 1 | 1 | 0 |
| #TUOMO RUUTU | 60 | 6 | 15 | 21 | 75 | NIKLAS HJALMARSSON | 13 | 0 | 1 | 1 | 13 |
| BRENT SOPEL | 58 | 1 | 19 | 20 | 28 | MIKE BLUNDEN | 1 | 0 | 0 | 0 | 0 |
| CAM BARKER | 45 | 6 | 12 | 18 | 52 | ADAM BERTI | 2 | 0 | 0 | 0 | 0 |
| DAVE BOLLAND | 39 | 4 | 13 | 17 | 28 | BRYAN BICKELL | 4 | 0 | 0 | 0 | 2 |
| YANIC PERREAU | 53 | 9 | 5 | 14 | 24 | COLIN FRASER | 5 | 0 | 0 | 0 | 7 |
| *ANDREW LADD | 20 | 5 | 7 | 12 | 4 | MARTIN ST. PIERRE | 5 | 0 | 0 | 0 | 0 |
| #JIM VANDERMEER | 26 | 2 | 7 | 9 | 44 | COREY CRAWFORD | 5 | 0 | 0 | 0 | 0 |
| ADAM BURISH | 81 | 4 | 4 | 8 | 214 | DANNY RICHMOND | 7 | 0 | 0 | 0 | 2 |
| #MARTIN LAPOINTE | 52 | 3 | 4 | 7 | 47 | DAVID KOCI | 18 | 0 | 0 | 0 | 68 |
| *CRAIG ADAMS | 35 | 2 | 4 | 6 | 24 | PATRICK LALIME | 32 | 0 | 0 | 0 | 8 |
| JACK SKILLE | 16 | 3 | 2 | 5 | 0 | | | | | | |

| GOALIES | GP | W | L | T | MIN | GA | SO | AVG |
|---------------------|----|----|----|---|------|-----|----|------|
| KHABIBULIN, NIKOLAI | 50 | 23 | 20 | 6 | 2892 | 127 | 2 | 2.63 |
| LALIME, PATRICK | 32 | 16 | 12 | 2 | 1828 | 86 | 1 | 2.82 |
| CRAWFORD, COREY | 5 | 1 | 2 | 0 | 224 | 8 | 1 | 2.14 |

* ACQUIRED IN SEASON.
TRADED IN SEASON.



ALL-TIME ROSTER

| | GP | G | A | PTS | PIM | POS | UNIFORM NO. | YEARS |
|-----------------------|------------|-----------|-----------|-----------|------------|----------|--------------|----------------|
| ABEL, CLARENCE | 223 | 8 | 12 | 20 | 212 | D | 2 | 1929-34 |
| ABEL, SID | 42 | 5 | 4 | 9 | 10 | F | 19,20,21 | 1952-54 |
| ADAMS, CRAIG | 71 | 4 | 8 | 12 | 46 | F | 28 | 2008-09 |
| ADAMS, KEVYN | 27 | 0 | 2 | 2 | 13 | F | 17 | 2006-08 |
| ADAMS, STEWART | 88 | 9 | 24 | 33 | 60 | F | 16 | 1929-32 |
| AHLIN, TONY | 1 | 0 | 0 | 0 | 0 | F | — | 1937-38 |
| AITKEN, JONATHAN | 41 | 0 | 1 | 1 | 70 | D | 56 | 2003-04 |
| ALEXEEV, NIKITA | 15 | 2 | 0 | 2 | 0 | R | 34 | 2006-07 |
| ALLEN, GEORGE | 269 | 69 | 95 | 164 | 147 | D | 6 | 1939-44, 45-46 |
| ALLISON, JAMIE | 142 | 4 | 8 | 12 | 217 | D | 38,33 | 1998-01 |
| ALLUM, BILL | 1 | 0 | 0 | 0 | 0 | D | — | 1939-40 |
| ALMAS, RALPH | 1 | 0 | 0 | 0 | 0 | G | 1 | 1950-51 |
| AMONTE, TONY | 627 | 268 | 273 | 541 | 468 | F | 10 | 1994-02 |
| ANDERSON, CRAIG | 56 | 0 | 1 | 1 | 18 | G | 31 | 2002-06 |
| ANDRIEVSKI, ALEXANDR | 1 | 0 | 0 | 0 | 0 | F | 56 | 1992-93 |
| ANGOTTI, LOU | 370 | 51 | 96 | 147 | 126 | F | 6 | 1965-67, 69-73 |
| ANHOLT, DARREL | 1 | 0 | 0 | 0 | 0 | D | 33 | 1983-84 |
| ARBOUR, AL | 180 | 6 | 17 | 23 | 192 | D | 2 | 1958-61 |
| ARBOUR, TY | 159 | 21 | 20 | 41 | 102 | F | 8 | 1927-31 |
| ARCHAMBAULT, MICHEL | 3 | 0 | 0 | 0 | 0 | F | 27 | 1976-77 |
| ARKHIPOV, DENIS | 79 | 10 | 17 | 27 | 54 | C | 19 | 2006-07 |
| ARNASON, TYLER | 245 | 57 | 82 | 139 | 80 | F | 39 | 2002-06 |
| ATCHEYNUM, BLAIR | 66 | 6 | 9 | 15 | 8 | F | 34, 15 | 1999-01 |
| ASHWORTH, FRANK | 18 | 5 | 4 | 9 | 2 | F | 6 | 1946-47 |
| AUCOIN, ADRIAN | 92 | 5 | 17 | 22 | 88 | D | 33 | 2005-07 |
| BABANDO, PETE | 147 | 34 | 37 | 71 | 75 | F | 10 | 1950-53 |
| BABCHUK, ANTON | 22 | 2 | 5 | 7 | 18 | D | 6 | 2003-06 |
| BACKSTROM, RALPH | 16 | 6 | 3 | 9 | 2 | F | 14 | 1972-73 |
| BAILEY, BOB | 28 | 3 | 6 | 9 | 38 | F | 20 | 1957-58 |
| BALDWIN, DOUG | 5 | 0 | 0 | 0 | 2 | D | 3 | 1947-48 |
| BALFOUR, EARL | 208 | 16 | 16 | 32 | 30 | F | 20 | 1958-61 |
| BALFOUR, MURRAY | 286 | 66 | 87 | 153 | 361 | F | 8 | 1959-64 |
| BANCROFT, STEVE | 1 | 0 | 0 | 0 | 0 | D | 42 | 1992-93 |
| BANNERMAN, MURRAY | 288 | 0 | 10 | 10 | 37 | G | 30 | 1980-87 |
| BARINKA, MICHAL | 34 | 0 | 2 | 2 | 26 | D | 42 | 2003-06 |
| BARKER, CAM | 149 | 13 | 53 | 66 | 161 | D | 25 | 2005- |
| BARKLEY, DOUG | 6 | 0 | 0 | 0 | 2 | D | 6, 19 | 1957-58, 59-60 |
| BARNABY, MATTHEW | 82 | 8 | 20 | 28 | 178 | F | 36 | 2005-06 |
| BARTOVIC, MILAN | 24 | 1 | 6 | 7 | 8 | F | 26 | 2005-06 |
| BASSEN, BOB | 55 | 5 | 13 | 18 | -70 | F | 15, 22 | 1988-90 |
| BASSEN, HENRY | 33 | 0 | 0 | 0 | 2 | G | 1 | 1954-56 |
| BAUMGARTNER, NOLAN | 8 | 0 | 0 | 0 | 6 | D | 38 | 2000-01 |
| BEDARD, JIM | 22 | 1 | 1 | 2 | 8 | D | 2, 21 | 1949-51 |
| BELFOUR, ED | 415 | 0 | 18 | 18 | 242 | G | 30, 31, 1 | 1988-97 |
| BELL, MARK | 339 | 72 | 79 | 151 | 454 | F | 28 | 2000-06 |
| BENNETT, ADAM | 21 | 0 | 2 | 2 | 20 | D | 47 | 1991-93 |
| BENTLEY, DOUG | 545 | 217 | 314 | 531 | 215 | F | 14, 7 | 1939-44, 45-52 |
| BENTLEY, MAX | 234 | 109 | 147 | 256 | 28 | F | 18, 4, 5 | 1940-43, 45-48 |
| BENTLEY, REG | 11 | 1 | 2 | 3 | 2 | F | 14, 19 | 1942-43 |
| BERARD, BRYAN | 58 | 13 | 34 | 47 | 53 | D | 3, 4 | 2003-04 |
| BEREZIN, SERGEI | 66 | 18 | 13 | 31 | 8 | F | 94 | 2002-03 |
| BERGEVIN, MARC | 266 | 12 | 29 | 41 | 271 | D | 2, 32 | 1984-89 |
| BERTI, ADAM | 2 | 0 | 0 | 0 | 0 | F | 46 | 2008- |
| BESLER, PHIL | 17 | 1 | 3 | 4 | 16 | D/F | 14 | 1938-39 |
| BIBEAULT, PAUL | 41 | 0 | 0 | 0 | 2 | G | 1 | 1946-47 |
| BICANEK, RADIM | 18 | 0 | 3 | 3 | 10 | D | 32 | 1999-00 |
| BICKELL, BRYAN | 7 | 2 | 0 | 2 | 2 | L | 38 | 2006- |
| BLACK, JAMES | 129 | 25 | 19 | 44 | 44 | F | 38, 34 | 1995-98 |
| BLACK, STEVE | 39 | 4 | 6 | 10 | 22 | F | 17 | 1950-51 |
| BLADE, HANK | 24 | 2 | 3 | 5 | 2 | F | 11, 19, 18 | 1946-48 |
| BLAIR, ANDY | 43 | 0 | 3 | 3 | 33 | F | 15 | 1936-37 |
| BLINCO, RUSSELL | 47 | 3 | 12 | 15 | 2 | F | 9 | 1938-39 |
| BLUNDEN, MICHAEL | 10 | 0 | 0 | 0 | 10 | R | 28 | 2006-09 |
| BOCHENSKI, BRANDON | 30 | 4 | 2 | 6 | 10 | F | 20 | 2005-07 |
| BODNAR, GUS | 398 | 87 | 142 | 229 | 123 | F | 5, 12 | 1947-54 |
| BOLDIREV, IVAN | 384 | 140 | 195 | 335 | 186 | F | 12 | 1974-79 |
| BOLLAND, DAVID | 121 | 23 | 41 | 64 | 80 | C | 36 | 2006- |
| BONDRA, PETER | 37 | 5 | 9 | 14 | 26 | R | 12 | 2006-07 |
| BONVIE, DENNIS | 11 | 0 | 0 | 0 | 44 | F | 37, 44, 46 | 1998-99 |
| BORDELEAU, CHRIS | 25 | 6 | 8 | 14 | 6 | F | 23 | 1971-72 |
| BORDELEAU, J.P. | 519 | 97 | 126 | 223 | 143 | F | 22, 23, 25 | 1969-80 |
| BOSTROM, HELGE | 96 | 3 | 3 | 6 | 58 | D | 9, 17, 10, 3 | 1929-33 |
| BOUCHER, BRIAN | 15 | 0 | 0 | 0 | 0 | G | 35 | 2006-07 |
| BOUCHER, GEORGE | 43 | 1 | 5 | 6 | 50 | D | 15 | 1931-32 |

HISTORY

ALL-TIME ROSTER

| | GP | G | A | PTS | PIM | POS | UNIFORM NO. | YEARS |
|--------------------------|------------|-----------|-----------|-----------|------------|-------------|---------------|----------------|
| BOUDREAU, BRUCE | 7 | 1 | 0 | 1 | 2 | D | 32 | 1985-86 |
| BOUDRAIS, ANDRE | 20 | 4 | 10 | 14 | 4 | F | 18 | 1968-69 |
| BOURQUE, RENE | 183 | 33 | 42 | 75 | 136 | F | 14 | 2005-08 |
| BOWMAN, KIRK | 88 | 11 | 17 | 28 | 19 | F | 28, 16 | 1976-79 |
| BOYD, RANDY | 26 | 0 | 4 | 4 | 22 | D | 2, 32 | 1983-85 |
| BOYER, WALLY | 42 | 5 | 6 | 11 | 15 | F | 19 | 1966-67 |
| BRAYSHAW, RUSS | 43 | 5 | 9 | 14 | 14 | F | 16 | 1944-45 |
| BRENNEMAN, JOHN | 17 | 1 | 0 | 1 | 2 | F | 12 | 1964-65 |
| BRENT, TIM | 2 | 0 | 0 | 0 | 2 | F | 56 | 2009 |
| BRETTO, JOE | 3 | 0 | 0 | 0 | 4 | D | 2 | 1944-45 |
| BRIMSEK, FRANK | 70 | 0 | 0 | 0 | 2 | G | 1 | 1949-50 |
| BRINK, MILT | 5 | 0 | 0 | 0 | 0 | F | 11 | 1936-37 |
| BRODEUR, MIKE | 0 | 0 | 0 | 0 | 0 | 0 | 60 | 2007-08 |
| BROUWER, TROY | 81 | 10 | 17 | 27 | 57 | R | 29, 22 | 2006- |
| BROWN, ADAM | 210 | 38 | 61 | 99 | 246 | F | 11, 18, 19 | 1946-51 |
| BROWN, BRAD | 118 | 1 | 16 | 17 | 318 | D | 2, 3 | 1998-00 |
| BROWN, CURTIS | 71 | 5 | 10 | 15 | 38 | F | 37 | 2005-06 |
| BROWN, KEITH | 812 | 64 | 266 | 330 | 854 | D | 4, 25 | 1979-93 |
| BROWN, KEN | 1 | 0 | 0 | 0 | 0 | G | 30 | 1970-71 |
| BROWN, MIKE | 2 | 0 | 1 | 1 | 9 | F | 56 | 2005-06 |
| BROWN, ROB | 40 | 6 | 17 | 23 | 67 | F | 22, 44 | 1991-93 |
| BROWNE, CECIL | 13 | 2 | 0 | 2 | 4 | F | 9 | 1927-28 |
| BRYDSON, GLENN | 71 | 14 | 14 | 28 | 56 | F | 3 | 1935-38 |
| BUCHANAN, MIKE | 1 | 0 | 0 | 0 | 0 | D | 6 | 1961-62 |
| BULLEY, TED | 349 | 94 | 102 | 196 | 645 | F | 29 | 1976-82 |
| BURCH, BILL | 24 | 2 | 0 | 2 | 2 | F | 4 | 1932-33 |
| BURKE, MARTY | 150 | 3 | 8 | 11 | 114 | D | 4 | 1934-38 |
| BURISH, ADAM | 156 | 10 | 7 | 14 | 309 | R | 37 | 2006- |
| BURNS, BOBBY | 20 | 1 | 0 | 1 | 8 | F | 16 | 1927-30 |
| BUSKAS, ROD | 46 | 0 | 4 | 4 | 106 | D | 25, 17 | 1991-93 |
| BUTLER, DICK | 7 | 2 | 0 | 2 | 0 | F | 8 | 1947-48 |
| BUTTREY, GORDON | 10 | 0 | 0 | 0 | 0 | F | 16 | 1943-44 |
| BYFUGLIEN, DUSTIN | 178 | 38 | 37 | 75 | 174 | R, D | 52, 33 | 2005- |
| BYRAM, SHAWN | 1 | 0 | 0 | 0 | 0 | F | 46 | 1991-92 |
| CAFFERY, TERRY | 6 | 0 | 0 | 0 | 0 | F | 14 | 1969-70 |
| CALDER, KYLE | 359 | 85 | 125 | 210 | 184 | F | 25, 22, 19 | 1999-06 |
| CAMAZZOLA, JIM | 3 | 0 | 0 | 0 | 0 | F | 15, 25 | 1983-84, 86-87 |
| CAMPBELL, BRIAN | 82 | 7 | 45 | 52 | 22 | D | 51 | 2008- |
| CAMPBELL, BRYAN | 167 | 23 | 51 | 74 | 48 | F | 14 | 1969-72 |
| CAMPBELL, DON | 17 | 1 | 3 | 4 | 8 | F | 9 | 1943-44 |
| CAMPBELL, JIM | 9 | 1 | 1 | 2 | 4 | F | 15 | 2001-02 |
| CARBOL, LEO | 6 | 0 | 1 | 1 | 4 | D | 14 | 1942-43 |
| CARNEY, KEITH | 271 | 14 | 47 | 61 | 275 | D | 4 | 1993-98 |
| CARON, SEBASTIEN | 1 | 0 | 0 | 0 | 0 | G | 29 | 2006-07 |
| CARSE, BILL | 123 | 28 | 42 | 70 | 38 | F | 9 | 1939-42 |
| CARSE, BOB | 145 | 29 | 52 | 81 | 36 | F | 16, 19 | 1939-43 |
| CASSIDY, BRUCE | 36 | 4 | 13 | 17 | 10 | D | 3, 34, 37, 2 | 1983-84, 85-90 |
| CHABOT, LORNE | 48 | 0 | 0 | 0 | 0 | G | 1 | 1934-35 |
| CHAD, JOHN | 80 | 15 | 22 | 37 | 29 | F | 19, 16, 17 | 1939-41, 45-46 |
| CHEVRIER, ALAIN | 66 | 0 | 2 | 2 | 6 | G | 30 | 1988-90 |
| CHEBATURKIN, VLADIMIR | 13 | 0 | 2 | 2 | 6 | D | 45 | 2001-02 |
| CHECK, LUDE | 26 | 6 | 2 | 8 | 4 | F | 7 | 1944-45 |
| CHELIOS, CHRIS | 664 | 92 | 395 | 487 | 1495 | D | 7 | 1990-99 |
| CHRISTIAN, DAVE | 69 | 4 | 17 | 21 | 12 | F | 25 | 1992-94 |
| CHYZOWSKI, DAVE | 8 | 0 | 0 | 0 | 6 | F | 54 | 1996-97 |
| CICCONE, ENRICO | 78 | 2 | 3 | 5 | 281 | D | 39 | 1996-97 |
| CIESLA, HANK | 140 | 18 | 31 | 49 | 50 | F | 20 | 1955-57 |
| CLARK, WENDEL | 13 | 2 | 0 | 2 | 13 | F | 17 | 1999-00 |
| CLEARY, DANIEL | 41 | 4 | 5 | 9 | 24 | F | 32, 25 | 1997-99 |
| CLIFFORD, CHRIS | 2 | 0 | 0 | 0 | 0 | G | 34, 50 | 1984-85, 88-89 |
| CLOUTIER, JACQUES | 53 | 0 | 0 | 0 | 8 | G | 31 | 1989-91 |
| CLOUTIER, SYLVAIN | 7 | 0 | 0 | 0 | 0 | F | 14 | 1998-99 |
| COCHRANE, GLEN | 79 | 1 | 8 | 9 | 217 | D | 5 | 1987-89 |
| COFFEY, PAUL | 10 | 0 | 4 | 4 | 0 | D | 77 | 1998-99 |
| COFLIN, HUGH | 31 | 0 | 3 | 3 | 33 | D | 2 | 1950-51 |
| COLE, DANTON | 2 | 0 | 0 | 0 | 0 | F | 19 | 1995-96 |
| CONACHER, JIM | 178 | 48 | 71 | 119 | 41 | F | 11, 14 | 1948-52 |
| CONACHER, LIONEL | 48 | 10 | 13 | 23 | 87 | F | 3 | 1933-34 |
| CONACHER, PETE | 131 | 26 | 20 | 46 | 32 | F | 9, 19 | 1951-55 |
| CONACHER, ROY | 264 | 102 | 125 | 227 | 44 | F | 8, 9 | 1947-52 |
| CONN, ROB | 2 | 0 | 0 | 0 | 2 | F | 42 | 1991-92 |
| CONNELLY, BERT | 17 | 1 | 2 | 3 | 4 | F | 18 | 1937-38 |
| COOK, TOM | 298 | 75 | 94 | 169 | 184 | F | 11 | 1929-37 |
| COOPER, JOE | 266 | 25 | 53 | 78 | 306 | D | 8 | 1938-42, 43-46 |



ALL-TIME ROSTER

| | GP | G | A | PTS | PIM | POS | UNIFORM NO. | YEARS |
|------------------------|-----------|-----------|----------|-----------|------------|----------|------------------------|-----------------------|
| CORAZZINI, CARL | 7 | 0 | 1 | 1 | 2 | C | 49 | 2006-07 |
| CORCORAN, NORMAN | 23 | 1 | 3 | 4 | 19 | F | 18 | 1955-56 |
| COSTELLO, MURRAY | 40 | 3 | 2 | 5 | 6 | F | 20 | 1953-54 |
| COTE, SYLVAIN | 45 | 6 | 18 | 24 | 14 | D | 6 | 1999-00 |
| COULTER, ART | 178 | 12 | 15 | 27 | 211 | D | 17, 18 | 1931-36 |
| COULTER, TOMMY | 2 | 0 | 0 | 0 | 0 | D | 15 | 1933-34 |
| COUTURE, GERRY | 110 | 25 | 23 | 48 | 36 | D | 15 | 1952-54 |
| COUTURE, ROSIE | 304 | 48 | 55 | 103 | 184 | F | 7 | 1928-35 |
| CRAVEN, MURRAY | 153 | 30 | 59 | 89 | 50 | F | 32 | 1995-97 |
| CRAWFORD, COREY | 7 | 0 | 0 | 0 | 0 | G | 50 | 2005- |
| CREIGHTON, ADAM | 225 | 78 | 87 | 165 | 480 | F | 22 | 1988-92, 96-97 |
| CREIGHTON, DAVE | 49 | 7 | 7 | 14 | 6 | F | 16 | 1954-55 |
| CROSSMAN, DOUG | 159 | 25 | 70 | 95 | 72 | D | 23, 28, 31, 3 | 1980-83 |
| CUDE, WILF | 1 | 0 | 0 | 0 | 0 | G | 1 | 1931-32 |
| CULLEN, MARK | 29 | 7 | 9 | 16 | 2 | F | 48 | 2005-06 |
| CULLIMORE, JASSEN | 119 | 2 | 12 | 14 | 117 | D | 5 | 2005-07 |
| CUMMINS, JIM | 199 | 11 | 13 | 24 | 674 | F | 15 | 1995-98 |
| CUNNEYWORTH, RANDY | 16 | 4 | 3 | 7 | 13 | F | 19 | 1993-94 |
| CUNNINGHAM, LES | 37 | 6 | 11 | 17 | 2 | F | 3 | 1939-40 |
| CUSHENAN, IAN | 72 | 2 | 8 | 10 | 80 | D | 3, 6 | 1956-58 |
| CYR, DENIS | 87 | 19 | 21 | 40 | 21 | F | 11 | 1982-84 |
| DAHLEN, ULF | 30 | 6 | 8 | 14 | 10 | F | 22 | 1996-97 |
| DAHLSTROM, CARL | 342 | 88 | 118 | 206 | 58 | F | 15, 21 | 1937-45 |
| DAIGLE, ALAIN | 389 | 56 | 50 | 106 | 122 | F | 17 | 1974-80 |
| DAVIS, LORNE | 8 | 0 | 0 | 0 | 0 | F | 14 | 1954-55 |
| DAZE, ERIC | 601 | 226 | 172 | 398 | 176 | F | 55 | 1995-06 |
| DEA, BILL | 34 | 5 | 8 | 13 | 4 | F | 17 | 1957-58, 66-67 |
| DEAN, KEVIN | 96 | 2 | 19 | 21 | 42 | D | 6 | 1999-01 |
| DEBRUSK, LOUIE | 4 | 0 | 0 | 0 | 7 | F | 33 | 2002-03 |
| DEJORDY, DENIS | 198 | 0 | 2 | 2 | 2 | G | 1, 30 | 1962-70 |
| DEMARCO, AB, SR. | 20 | 1 | 5 | 6 | 17 | F | 16 | 1938-40 |
| DEMPSEY, NATHAN | 125 | 13 | 40 | 53 | 56 | D | 43 | 2002-04 |
| DENNENY, CORBETT | 18 | 5 | 0 | 5 | 12 | F | 6 | 1927-28 |
| DESILETS, JOFFRE | 48 | 11 | 13 | 24 | 28 | F | 19 | 1938-40 |
| DESJARDINS, GERRY | 32 | 0 | 1 | 1 | 6 | G | 1, 30 | 1969-72 |
| DESJARDINS, VICTOR | 38 | 3 | 12 | 15 | 11 | F | 18 | 1930-31 |
| DEWSBURY, AL | 313 | 26 | 75 | 101 | 351 | D | 5, 22 | 1950-56 |
| DICK, HARRY | 12 | 0 | 1 | 1 | 12 | D | 17 | 1946-47 |
| DICKENS, ERNIE | 253 | 9 | 39 | 48 | 86 | D | 3, 4 | 1947-51 |
| DICKIE, BILL | 1 | 0 | 0 | 0 | 0 | G | 1 | 1941-42 |
| DIDUCK, GERALD | 13 | 1 | 0 | 1 | 48 | D | 6 | 1994-95 |
| DIETRICH, DON | 17 | 0 | 5 | 5 | 0 | D | 32 | 1983-84 |
| DINEEN, BILL | 41 | 4 | 9 | 13 | 10 | F | 20 | 1957-58 |
| DIRK, ROBERT | 6 | 0 | 0 | 0 | 26 | D | 32, 6 | 1993-94 |
| DONALDSON, GARY | 1 | 0 | 0 | 0 | 0 | D | 26 | 1973-74 |
| DONNELLY, DAVE | 71 | 6 | 12 | 18 | 81 | D | 10 | 1986-87 |
| DORATY, KEN | 20 | 0 | 0 | 0 | 0 | F | 14 | 1926-27 |
| DOWD, JIM | 60 | 3 | 12 | 15 | 38 | F | 34 | 2005-06 |
| DOWELL, JACOB | 20 | 2 | 1 | 3 | 12 | C | 49 | 2008- |
| DOWNNEY, AARON | 39 | 1 | 0 | 1 | 82 | R | 49, 44 | 2000-02 |
| DOYON, MARIO | 7 | 1 | 1 | 2 | 6 | D | 2 | 1988-89 |
| DROPPA, IVAN | 19 | 0 | 1 | 1 | 14 | D | 58, 6, 3 | 1993-94, 95-96 |
| DRYDEN, DAVE | 68 | 0 | 1 | 1 | 0 | G | 1, 30 | 1965-66, 67-69 |
| DUBINSKY, STEVE | 237 | 16 | 26 | 42 | 132 | F | 42, 29, 32, 22, 14, 16 | 1993-99, 00-02 |
| DUMAS, MICHEL | 8 | 0 | 1 | 1 | 0 | G | 1, 30 | 1974-75, 76-77 |
| DUMONT, JEAN-PIERRE | 72 | 19 | 14 | 33 | 28 | F | 17, 12 | 1998-00 |
| DUPONT, JEROME | 201 | 7 | 29 | 36 | 445 | D | 25 | 1981-86 |
| DUKOWSKI, DUKE | 83 | 11 | 15 | 26 | 92 | D | 3 | 1926-27, 29-31, 33-34 |
| DYE, CECIL | 51 | 25 | 5 | 30 | 14 | F | 4 | 1926-28 |
| DYKHUIS, KARL | 18 | 1 | 8 | 9 | 4 | D | 19, 45 | 1991-93 |
| DYTE, JOHN | 27 | 1 | 0 | 1 | 21 | D | 8 | 1943-44 |
| EAGER, BEN | 84 | 11 | 6 | 17 | 188 | L | 55 | 2007- |
| EAGLES, MIKE | 70 | 6 | 13 | 19 | 78 | F | 11 | 1988-90 |
| EASTWOOD, MIKE | 53 | 2 | 10 | 12 | 24 | F | 20 | 2002-03 |
| ELLISON, MATT | 36 | 3 | 10 | 13 | 17 | F | 16 | 2003-06 |
| EMERSON, NELSON | 27 | 4 | 10 | 14 | 13 | F | 11 | 1998-99 |
| ERICKSON, AUTREY | 34 | 0 | 1 | 1 | 42 | D | 12, 20 | 1962-64 |
| ERIKSSON, ANDERS | 97 | 5 | 36 | 41 | 22 | D | 6, 8 | 1999-00 |
| ESPOSITO, PHIL | 235 | 74 | 100 | 174 | 135 | F | 7, 15 | 1963-67 |
| ESPOSITO, TONY | 873 | 0 | 25 | 25 | 31 | G | 1, 35 | 1969-84 |
| EVANS, JACK | 345 | 4 | 42 | 46 | 319 | D | 5 | 1958-63 |
| FARRANT, WALT | 1 | 0 | 0 | 0 | 0 | F | 17 | 1943-44 |
| FASHOWAY, GORDON | 13 | 3 | 2 | 5 | 14 | F | 11 | 1950-51 |
| FEAMSTER, DAVE | 169 | 13 | 24 | 37 | 154 | D | 3, 32 | 1981-85 |

HISTORY



ALL-TIME ROSTER

| | GP | G | A | PTS | PIM | POS | UNIFORM NO. | YEARS |
|----------------------|-----|-----|-----|-----|-----|-----|-------------|----------------|
| FELSNER, BRIAN | 12 | 1 | 3 | 4 | 12 | F | 54, 44 | 1997-98 |
| FERGUSON, LORNE | 105 | 13 | 19 | 32 | 68 | F | 11 | 1957-59 |
| FIDLER, MIKE | 4 | 2 | 1 | 3 | 4 | F | 8 | 1982-83 |
| FIELD, WILFRED | 39 | 3 | 4 | 7 | 22 | D | 11, 2 | 1944-45 |
| FIELDER, GUY | 3 | 0 | 0 | 0 | 0 | F | 16 | 1950-51 |
| FINNEY, SID | 59 | 10 | 7 | 17 | 4 | F | 14, 15, 7 | 1951-54 |
| FITZGERALD, TOM | 15 | 1 | 3 | 4 | 6 | F | 20, 12 | 2001-02 |
| FITZPATRICK, MARK | 27 | 0 | 1 | 1 | 8 | G | 30 | 1998-99 |
| FLEMING, REG | 261 | 21 | 26 | 47 | 455 | F | 6 | 1960-64 |
| FLEURY, THEOREN | 54 | 12 | 21 | 33 | 77 | F | 14 | 2002-03 |
| FOGOLIN, LEE | 302 | 5 | 37 | 42 | 437 | D | 3, 20 | 1950-56 |
| FOLEY, RICK | 2 | 0 | 1 | 1 | 8 | D | 24 | 1970-71 |
| FOWLER, TOMMY | 24 | 0 | 1 | 1 | 18 | F | 6 | 1946-47 |
| FOX, GREG | 339 | 9 | 69 | 78 | 450 | D | 2, 18 | 1978-84 |
| FRANCIS, EMILE | 73 | 0 | 0 | 0 | 6 | G | 1 | 1946-48 |
| FRASER, COLIN | 87 | 6 | 11 | 17 | 55 | C | 46 | 2006 |
| FRASER, CURT | 303 | 94 | 120 | 214 | 535 | F | 8 | 1982-88 |
| FRASER, GORDON | 44 | 14 | 6 | 20 | 89 | D | 10 | 1926-28 |
| FRASER, JAMES HARVEY | 21 | 5 | 4 | 9 | 0 | F | 15 | 1944-45 |
| FRAWLEY, DAN | 33 | 4 | 3 | 7 | 64 | F | 10, 31, 32 | 1983-85 |
| FREDRICK, RAY | 5 | 0 | 0 | 0 | 0 | G | 1 | 1954-55 |
| FRIG, LEN | 66 | 4 | 10 | 14 | 35 | D | 6 | 1972-74 |
| GADSBY, BILL | 468 | 54 | 130 | 184 | 648 | D | 4, 16 | 1946-55 |
| GAGNON, GERMAINE | 99 | 19 | 49 | 68 | 27 | F | 14 | 1973-76 |
| GAMBLE, DICK | 14 | 2 | 0 | 2 | 6 | F | 20 | 1954-55 |
| GARDINER, BERT | 50 | 0 | 0 | 0 | 0 | G | 1 | 1942-43 |
| GARDINER, CHARLES | 316 | 0 | 0 | 0 | 2 | G | 1 | 1927-34 |
| GARDINER, HERB | 5 | 0 | 0 | 0 | 0 | D | 2 | 1928-29 |
| GARDNER, BILL | 348 | 71 | 105 | 176 | 64 | F | 31, 34, 14 | 1980-86, 87-89 |
| GARDNER, CAL | 70 | 11 | 24 | 35 | 60 | F | 16 | 1952-53 |
| GAUTHIER, DANIEL | 5 | 0 | 0 | 0 | 0 | F | 23 | 1994-95 |
| GEE, GEORGE | 365 | 94 | 130 | 224 | 257 | F | 9, 16, 17 | 1945-49, 51-54 |
| GELINEAU, JACK | 2 | 0 | 0 | 0 | 0 | G | 1 | 1953-54 |
| GENDRON, MARTIN | 2 | 0 | 0 | 0 | 0 | F | 16 | 1997-98 |
| GILBERT, GREG | 273 | 42 | 64 | 106 | 204 | F | 14 | 1988-93 |
| GILL, TODD | 5 | 0 | 1 | 1 | 0 | D | 46 | 2002-03 |
| GILLIS, PAUL | 15 | 0 | 5 | 5 | 59 | F | 12 | 1990-92 |
| GILMOUR, DOUG | 135 | 38 | 74 | 112 | 107 | F | 93 | 1998-00 |
| GLOVER, FRED | 31 | 4 | 2 | 6 | 37 | F | 14 | 1952-53 |
| GLOVER, HOWARD | 13 | 0 | 1 | 1 | 2 | F | 18 | 1958-59 |
| GOLDHAM, BOB | 165 | 5 | 29 | 34 | 138 | D | 2, 3 | 1947-50 |
| GOLDSWORTHY, LEROY | 34 | 3 | 3 | 5 | 2 | F/D | 8, 10 | 1933-35 |
| GOODMAN, PAUL | 52 | 0 | 0 | 0 | 0 | G | 1 | 1937-41 |
| GOTTSELIG, JOHNNY | 589 | 176 | 195 | 371 | 203 | F | 7, 14 | 1928-41, 42-45 |
| GOULET, MICHEL | 276 | 92 | 115 | 207 | 212 | F | 16 | 1989-94 |
| GOYER, GERRY | 40 | 1 | 2 | 3 | 4 | F | 8 | 1967-68 |
| GRACIE, BOB | 31 | 4 | 6 | 10 | 27 | F | 18 | 1938-39 |
| GRAHAM, DIRK | 546 | 152 | 190 | 342 | 665 | F | 8, 33 | 1988-95 |
| GRAHAM, TED | 185 | 5 | 20 | 25 | 166 | D | 3, 12 | 1927-28, 29-33 |
| GRIEVE, BRENT | 52 | 3 | 9 | 12 | 51 | F | 19, 26 | 1994-96 |
| GRIGOR, GEORGE | 2 | 1 | 0 | 1 | 0 | F | 17 | 1943-44 |
| GRIMSON, STU | 167 | 3 | 4 | 7 | 610 | F | 23 | 1990-93 |
| GRONMAN, TUOMAS | 16 | 0 | 1 | 1 | 13 | D | 46 | 1996-97 |
| GROSEK, MICHAL | 14 | 2 | 4 | 6 | 12 | F | 17 | 1999-00 |
| GROSSO, DON | 68 | 16 | 16 | 32 | 21 | F | 6, 11 | 1944-46 |
| GUIDOLIN, BEP | 262 | 46 | 91 | 137 | 292 | F | 16 | 1948-52 |
| HACKETT, JEFF | 173 | 0 | 3 | 3 | 30 | G | 31, 29 | 1993-98 |
| HALL, GLENN | 618 | 0 | 6 | 6 | 52 | G | 1 | 1957-67 |
| HALL, MURRAY | 25 | 2 | 0 | 2 | 4 | F | 7, 19 | 1961-62, 63-64 |
| HAMILL, RED | 360 | 112 | 80 | 192 | 140 | F | 3, 12, 15 | 1941-43, 45-51 |
| HAMILTON, JEFF | 70 | 18 | 21 | 39 | 22 | R | 51 | 2006-07 |
| HAMILTON, REG | 58 | 1 | 10 | 11 | 33 | D | 4 | 1945-47 |
| HANDZUS, MICHAL | 8 | 3 | 5 | 8 | 6 | C | 26 | 2006-07 |
| HANKINSON, CASEY | 14 | 0 | 1 | 1 | 9 | L | 40, 20 | 2000-02 |
| HANSON, OSCAR | 8 | 0 | 0 | 0 | 0 | D | 14 | 1937-38 |
| HARMS, JOHN | 44 | 5 | 5 | 10 | 21 | F | 9 | 1943-45 |
| HARRISON, JIM | 107 | 24 | 36 | 60 | 150 | F | 8 | 1976-79 |
| HASEK, DOMINIK | 25 | 0 | 0 | 0 | 8 | G | 34, 31 | 1990-92 |
| HASSARD, BOB | 17 | 0 | 0 | 0 | 4 | F | 12 | 1954-55 |
| HAVLAT, MARTIN | 172 | 64 | 97 | 161 | 80 | R | 24 | 2006-09 |
| HAY, BILL | 506 | 113 | 273 | 386 | 244 | F | 8, 11 | 1959-67 |
| HAY, GEORGE | 35 | 14 | 8 | 22 | 12 | F | — | 1926-27 |
| HELENIUS, SAMI | 10 | 0 | 1 | 1 | 28 | D | 4 | 2002-03 |
| HENDERSON, MATT | 4 | 0 | 1 | 1 | 1 | F | 16 | 2001-02 |



ALL-TIME ROSTER

| | GP | G | A | PTS | PIM | POS | UNIFORM NO. | YEARS |
|------------------------|------|-----|-----|------|-----|-----|---------------|-----------------------|
| HENDRY, JORDAN | 49 | 1 | 3 | 4 | 26 | D | 42, 6 | 2008- |
| HENRY, BURKE | 39 | 2 | 6 | 8 | 33 | D | 44 | 2002-04 |
| HENRY, CAMILLE | 22 | 5 | 3 | 8 | 2 | F | 8 | 1964-65 |
| HENRY, JIM | 60 | 0 | 0 | 0 | 0 | G | 1 | 1948-49 |
| HERGESHEIMER, PHIL | 121 | 21 | 41 | 62 | 17 | F | 10 | 1939-43 |
| HERGESHEIMER, WALLY | 41 | 2 | 8 | 10 | 12 | F | 7 | 1956-57 |
| HERPERGER, CHRIS | 70 | 10 | 15 | 25 | 25 | F | 36 | 1999-01 |
| HEYLIGER, VIC | 34 | 2 | 3 | 5 | 2 | F | 9, 18 | 1937-38, 43-44 |
| HICKS, DOUG | 57 | 2 | 15 | 17 | 17 | D | 28 | 1977-79 |
| HICKS, WAYNE | 1 | 0 | 0 | 0 | 0 | F | 8 | 1960-61 |
| HIGGINS, TIM | 358 | 79 | 106 | 185 | 335 | F | 15 | 1978-84 |
| HIGHTON, HEC | 24 | 0 | 0 | 0 | 0 | G | 1 | 1943-44 |
| HILBERT, ANDY | 28 | 5 | 4 | 9 | 22 | F | 20 | 2005-06 |
| HILDEBRAND, IKE | 10 | 1 | 4 | 5 | 4 | F | 14 | 1953-55 |
| HILLMAN, WAYNE | 164 | 4 | 12 | 16 | 147 | D | 18, 20 | 1961-65 |
| HINTON, DAN | 14 | 0 | 0 | 0 | 16 | F | 14, 25 | 1976-77 |
| HJALMARSSON, NIKLAS | 34 | -1 | 2 | -3 | 13 | D | 41, 4 | 2008- |
| HODGE, KEN | 133 | 16 | 42 | 58 | 108 | F | 14 | 1964-67 |
| HOFFMEYER, BOB | 11 | 0 | 3 | 3 | 17 | D | 26, 28 | 1977-79 |
| HOLLINGWORTH, GORD | 70 | 3 | 9 | 12 | 135 | D | 6 | 1954-55 |
| HOLMES, LOUIS | 56 | 2 | 4 | 6 | 8 | F | 9 | 1931-33 |
| HOLMQUIST, MICHAEL | 135 | 16 | 17 | 33 | 47 | F | 17 | 2005-07 |
| HOLT, RANDY | 42 | 0 | 4 | 4 | 60 | D | 2, 4, 6 | 1974-78 |
| HORACEK, TONY | 38 | 1 | 5 | 6 | 99 | F | 34 | 1991-92, 93-95 |
| HORECK, PETE | 118 | 44 | 43 | 87 | 90 | F | 11, 19 | 1944-47, 51-52 |
| HORVATH, BRONCO | 68 | 17 | 29 | 46 | 21 | F | 9 | 1961-62 |
| HOUSLEY, PHIL | 137 | 21 | 47 | 68 | 58 | D | 6 | 2001-03 |
| HRKAC, TONY | 18 | 1 | 2 | 3 | 6 | F | 11 | 1991-92 |
| HRYMNAK, STEVE | 18 | 2 | 1 | 3 | 4 | D | 19 | 1951-52 |
| HUCUL, FRED | 121 | 9 | 17 | 26 | 83 | D | 6, 11, 15, 19 | 1950-54 |
| HUDSON, MIKE | 257 | 38 | 58 | 96 | 274 | F | 20, 43 | 1988-93 |
| HUET, CRISTOBAL | 41 | 0 | 0 | 0 | 2 | G | 38, 39 | 2008- |
| HULL, BOBBY | 1036 | 604 | 549 | 1153 | 640 | F | 7, 9, 16 | 1957-72 |
| HULL, DENNIS | 904 | 298 | 342 | 640 | 255 | F | 2, 10 | 1964-77 |
| HUSKA, RYAN | 1 | 0 | 0 | 0 | 0 | F | 56 | 1997-98 |
| HUTCHISON, DAVE | 163 | 7 | 32 | 39 | 443 | D | 5 | 1979-82 |
| INGRAM, FRANK | 98 | 24 | 16 | 40 | 69 | F | 15 | 1929-32 |
| INGRAM, RON | 45 | 1 | 6 | 7 | 21 | D | 3, 19 | 1956-57, 62-63 |
| IRVIN, DICK | 94 | 29 | 23 | 52 | 78 | F | 2 | 1926-29 |
| JACKSON, DOUG | 6 | 0 | 0 | 0 | 0 | G | 1 | 1947-48 |
| JACKSON, HAROLD | 42 | 1 | 3 | 4 | 6 | D | 3, 9 | 1936-38 |
| JACKSON, JOHN | 48 | 2 | 5 | 7 | 38 | D | 19 | 1946-47 |
| JACKSON, JEFF | 1 | 0 | 0 | 0 | 2 | F | 42, 45 | 1991-92 |
| JANECYK, BOB | 8 | 0 | 0 | 0 | 2 | G | 31 | 1983-84 |
| JANKOWSKI, LOU | 107 | 18 | 15 | 33 | 15 | F | 10, 19 | 1953-55 |
| JANSENS, MARK | 124 | 1 | 6 | 7 | 171 | F | 20 | 1998-01 |
| JARRETT, DOUG | 721 | 38 | 178 | 216 | 608 | D | 20, 4 | 1964-75 |
| JENKINS, ROGER | 155 | 7 | 22 | 29 | 109 | D | 8, 9, 16, 18 | 1930-31, 32-34, 37-39 |
| JOHANNSON, ROGER | 11 | 1 | 0 | 1 | 6 | D | 26 | 1994-95 |
| JOHANSSON, MAGNUS | 18 | 0 | 4 | 4 | 4 | D | 6 | 2007-08 |
| JOHNSON, AARON | 38 | 3 | 5 | 8 | 33 | D | 23 | 2008- |
| JOHNSON, GREG | 69 | 11 | 22 | 33 | 38 | F | 22 | 1997-98 |
| JOHNSON, NORM | 46 | 3 | 17 | 20 | 33 | F | 6 | 1958-60 |
| JOHNSON, VIRGIL | 75 | 2 | 9 | 11 | 27 | D | 10, 18, 19 | 1937-38, 43-45 |
| JOHNSTON, ED | 4 | 0 | 0 | 0 | 0 | G | 30 | 1977-78 |
| JOHNSTON, GEORGE | 58 | 20 | 12 | 32 | 2 | F | 6, 9 | 1941-43, 45-47 |
| JOHNSTON, JOEY | 32 | 0 | 5 | 5 | 6 | F | 8 | 1975-76 |
| JONES, TY | 8 | 0 | 0 | 0 | 12 | F | 27 | 1998-99 |
| KACHUR, ED | 96 | 10 | 14 | 24 | 35 | F | 8 | 1956-58 |
| KALETA, ALEX | 205 | 60 | 84 | 144 | 118 | F | 4, 14 | 1941-42, 45-48 |
| KANE, PATRICK | 162 | 46 | 96 | 142 | 94 | R | 88 | 2007- |
| KARAKAS, MIKE | 209 | 0 | 0 | 0 | 4 | G | 1, 18 | 1935-40, 43-46 |
| KARPOVTSSEV, ALEXANDER | 182 | 7 | 39 | 46 | 105 | D | 52, 25 | 2000-04 |
| KEATS, DUKE | 35 | 14 | 9 | 23 | 55 | F | 5 | 1927-29 |
| KEITH, DUNCAN | 322 | 31 | 97 | 128 | 271 | D | 2 | 2005- |
| KEITH, MATT | 24 | 2 | 3 | 5 | 14 | F | 11, 12 | 2003-07 |
| KELLY, BOB | 138 | 9 | 16 | 25 | 180 | F | 25 | 1977-79 |
| KELLY, REGIS | 50 | 18 | 7 | 25 | 7 | F | 3, 10 | 1936-37, 40-41 |
| KENDALL, BILL | 95 | 11 | 6 | 17 | 34 | F | 9, 10 | 1933-38 |
| KENNEDY, FORBES | 69 | 8 | 13 | 21 | 102 | F | 10 | 1956-57 |
| KENNY, ED | 5 | 0 | 0 | 0 | 18 | D | 10 | 1934-35 |
| KERR, REG | 253 | 66 | 92 | 158 | 162 | F | 10 | 1977-82 |
| KHABIBULIN, NIKOLAI | 202 | 0 | 5 | 5 | 30 | G | 39 | 2005-09 |
| KILGER, CHAD | 86 | 17 | 19 | 36 | 36 | F | 15 | 1998-99 |



HISTORY

ALL-TIME ROSTER

| | GP | G | A | PTS | PIM | POS | UNIFORM NO. | YEARS |
|---------------------|-----|-----|-----|-----|------|-----|-------------|----------------|
| KIMBLE, DARIN | 79 | 4 | 2 | 6 | 163 | F | 20, 29 | 1993-95 |
| KING, KRIS | 13 | 1 | 0 | 1 | 8 | L | 16, 12 | 2000 |
| KLEMM, JON | 171 | 6 | 31 | 37 | 106 | D | 42 | 2001-04 |
| KLIMOVICH, SERGEI | 1 | 0 | 0 | 0 | 2 | F | 17 | 1996-97 |
| KLINGBEIL, IKE | 5 | 1 | 2 | 3 | 2 | D | 5 | 1936-37 |
| KOCI, DAVID | 27 | 0 | 0 | 0 | 156 | L | 48 | 2006-08 |
| KONROYD, STEVE | 251 | 10 | 47 | 57 | 179 | D | 5 | 1988-92 |
| KONTIOLA, PETRI | 12 | 0 | 5 | 5 | 6 | C | 34 | 2007-09 |
| KORAB, JERRY | 196 | 25 | 34 | 59 | 341 | D | 22 | 1970-73 |
| KOROLEV, IGOR | 192 | 16 | 35 | 51 | 72 | F | 22 | 2001-04 |
| KOROLL, CLIFF | 814 | 208 | 254 | 462 | 359 | F | 20 | 1969-80 |
| KRAVCHUK, IGOR | 56 | 7 | 17 | 24 | 34 | D | 3 | 1991-93 |
| KRIVOKRASOV, SERGEI | 225 | 42 | 41 | 83 | 146 | F | 58, 55, 25 | 1992-98 |
| KRYSKOW, DAVE | 83 | 8 | 12 | 20 | 22 | F | 14, 17 | 1972-74 |
| KRYZNOWSKI, ED | 5 | 0 | 0 | 0 | 0 | F | 6 | 1952-53 |
| KUCERA, FRANTISEK | 232 | 14 | 49 | 63 | 161 | D | 6 | 1990-94 |
| KUKKONEN, LASSE | 64 | 5 | 10 | 15 | 34 | D | 47, 6 | 2003-07 |
| KURYLUK, MERV | 2 | 0 | 0 | 0 | 0 | F | 20 | 1961-62 |
| L'ABBE, MAURICE | 5 | 0 | 1 | 1 | 0 | F | 18 | 1972-73 |
| LACROIX, ANDRE | 51 | 4 | 7 | 11 | 6 | F | 18 | 1971-72 |
| LADD, ANDREW | 102 | 20 | 41 | 61 | 32 | L | 16 | 2008- |
| LAFLAMME, CHRISTIAN | 138 | 2 | 23 | 25 | 131 | D | 44, 3 | 1997-99 |
| LAFRANCE, LEO | 14 | 1 | 0 | 1 | 4 | F | 14 | 1927-28 |
| LAING, QUINTIN | 3 | 0 | 1 | 1 | 0 | F | 45 | 2003-04 |
| LALANDE, HEC | 139 | 21 | 37 | 58 | 120 | F | 17, 19 | 1953-54, 55-58 |
| LALIME, PATRICK | 44 | 0 | 0 | 0 | 8 | G | 40 | 2006-08 |
| LAMOTHE, MARC | 2 | 0 | 0 | 0 | 0 | G | 31 | 1999-00 |
| LANG, ROBERT | 76 | 21 | 33 | 54 | 50 | C | 20 | 2007-08 |
| LANZ, RICK | 1 | 0 | 0 | 0 | 2 | D | 42 | 1991-92 |
| LAPOINTE, MARTIN | 216 | 30 | 32 | 62 | 251 | F | 22 | 2005-2008 |
| LAPRAIRIE, BENJAMIN | 7 | 0 | 0 | 0 | 0 | D | 3 | 1936-37 |
| LARMER, JEFF | 45 | 9 | 13 | 22 | 20 | F | 10 | 1983-86 |
| LARMER, STEVE | 891 | 406 | 517 | 923 | 475 | F | 28, 31 | 1980-93 |
| LAROCHELLE, WILDOR | 70 | 11 | 11 | 22 | 14 | F | 14 | 1935-37 |
| LAROCQUE, MICHEL | 3 | 0 | 0 | 0 | 0 | G | 30 | 2000-01 |
| LAUER, BRAD | 13 | 0 | 1 | 1 | 6 | F | 11, 15 | 1991-93 |
| LAVARRE, MARK | 78 | 9 | 16 | 25 | 58 | F | 7, 15 | 1985-88 |
| LEBLANC, J.P. | 6 | 1 | 2 | 3 | 0 | F | 22 | 1968-69 |
| LEBLANC, RAY | 1 | 0 | 0 | 0 | 0 | G | 50 | 1991-92 |
| LECUYER, DOUG | 69 | 4 | 10 | 14 | 100 | F | 7 | 1978-81 |
| LEDINGHAM, WALT | 9 | 0 | 1 | 1 | 4 | F | 24 | 1972-73 |
| LEHMAN, HUGH | 48 | 0 | 0 | 0 | 0 | G | 1, 16 | 1926-28 |
| LEIER, ED | 16 | 2 | 1 | 3 | 2 | F | 18 | 1949-51 |
| LEIGHTON, MICHAEL | 42 | 0 | 2 | 2 | 2 | G | 30, 49 | 2002-04 |
| LEMIEUX, JOCELYN | 331 | 44 | 57 | 101 | 420 | F | 26 | 1989-94 |
| LEROUX, JEAN-YVES | 220 | 16 | 22 | 38 | 164 | F | 37, 23 | 1997-01 |
| LESIEUR, ART | 2 | 0 | 0 | 0 | 0 | D | 12 | 1928-29 |
| LESWICK, JACK | 37 | 1 | 7 | 8 | 16 | F | 9 | 1933-34 |
| LESWICK, TONY | 70 | 11 | 11 | 22 | 71 | F | 8 | 1955-56 |
| LEVINSKY, ALEX | 197 | 8 | 24 | 32 | 171 | D | 8 | 1934-39 |
| LEWICKI, DANNY | 58 | 8 | 14 | 22 | 4 | F | 8 | 1958-59 |
| LINDSAY, TED | 206 | 44 | 79 | 123 | 385 | F | 7 | 1957-60 |
| LITZENBERGER, ED | 438 | 145 | 199 | 344 | 241 | F | 12 | 1954-61 |
| LOCKING, NORMAN | 52 | 2 | 6 | 8 | 26 | F | 9 | 1934-36 |
| LOGAN, DAVE | 178 | 4 | 24 | 28 | 348 | D | 2, 4, 6, 14 | 1975-80 |
| LOPRESTI, SAM | 74 | 0 | 0 | 0 | 0 | G | 1 | 1940-42 |
| LOUGHLIN, CLEM | 24 | 0 | 1 | 1 | 16 | D | 2 | 1928-29 |
| LOW, REED | 6 | 0 | 0 | 0 | 31 | R | 34 | 2006-07 |
| LOWREY, GERRY | 48 | 8 | 3 | 11 | 32 | F | 8 | 1931-32 |
| LUDZIK, STEVE | 413 | 46 | 92 | 138 | 327 | F | 29, 31 | 1981-89 |
| LUMLEY, HARRY | 134 | 0 | 0 | 0 | 6 | G | 1 | 1950-52 |
| LUNDE, LEN | 84 | 10 | 29 | 39 | 34 | F | 18 | 1962-63, 65-66 |
| LUNDY, PAT | 61 | 9 | 9 | 18 | 9 | F | 9, 14, 18 | 1950-51 |
| LYNN, VIC | 40 | 1 | 10 | 11 | 25 | D | 10 | 1952-54 |
| LYSIK, TOM | 474 | 137 | 275 | 412 | 240 | F | 12 | 1978-86 |
| MACDONALD, CRAIG | 25 | 2 | 3 | 5 | 14 | C | 27 | 2006-07 |
| MACKAY, DAVE | 27 | 3 | 0 | 3 | 26 | D | 4, 11 | 1940-41 |
| MACKAY, MICKIEY | 70 | 31 | 12 | 43 | 46 | F | 6 | 1926-28 |
| MACKENZIE, BILL | 101 | 2 | 3 | 5 | 70 | D | 4, 9 | 1932-33, 37-40 |
| MACKIEY, DAVE | 46 | 2 | 5 | 7 | 149 | F | 26 | 1987-89 |
| MAC MILLAN, BOB | 36 | 5 | 7 | 12 | 12 | F | 11 | 1984-85 |
| MACNEIL, AL | 260 | 10 | 46 | 56 | 344 | D | 19 | 1962-66 |
| MAGGS, DARYL | 76 | 7 | 4 | 11 | 8 | D/F | 17, 4 | 1971-73 |
| MAGNUSON, KEITH | 589 | 14 | 125 | 139 | 1442 | D | 3 | 1969-80 |



ALL-TIME ROSTER

| | GP | G | A | PTS | PIM | POS | UNIFORM NO. | YEARS |
|----------------------|------|-----|-----|------|------|-----|------------------|----------------|
| MAKI, CHICO | 841 | 143 | 292 | 435 | 345 | F | 16, 18 | 1961-74, 75-76 |
| MAKI, WAYNE | 50 | 5 | 5 | 10 | 32 | F | 14 | 1967-69 |
| MALONEY, DAN | 131 | 25 | 31 | 56 | 237 | F | 19 | 1970-71, 72-73 |
| MALONEY, PHIL | 45 | 8 | 6 | 14 | 6 | F | 18 | 1958-60 |
| MANELUK, MIKE | 28 | 4 | 3 | 7 | 8 | F | 14 | 1998-99 |
| MANSON, DAVE | 431 | 45 | 110 | 155 | 1322 | D | 3, 8, 11, 14, 22 | 1986-91, 98-00 |
| MARCH, HAROLD "MUSH" | 759 | 153 | 230 | 383 | 540 | F | 5 | 1928-45 |
| MARCHMENT, BRYAN | 149 | 11 | 29 | 40 | 523 | D | 2 | 1991-94 |
| MARHA, JOSEF | 118 | 12 | 20 | 32 | 28 | F | 44, 11 | 1998-01 |
| MARIUCCI, JOHNNY | 223 | 11 | 34 | 45 | 308 | D | 2, 11 | 1940-42, 45-48 |
| MARKS, JOHN | 657 | 112 | 163 | 275 | 330 | F | 11 | 1972-82 |
| MAROIS, JEAN | 2 | 0 | 0 | 0 | 0 | G | 1 | 1953-54 |
| MAROTTE, GILLES | 192 | 10 | 63 | 73 | 294 | D | 2 | 1967-70 |
| MARSH, PETER | 197 | 24 | 44 | 68 | 156 | D | 17 | 1980-84 |
| MARTIN, CLARE | 31 | 1 | 2 | 3 | 8 | D | 6 | 1951-52 |
| MARTIN, FRANK | 200 | 8 | 27 | 35 | 78 | D | 4, 19, 20 | 1954-58 |
| MARTIN, PIT | 740 | 243 | 384 | 627 | 439 | F | 7 | 1967-78 |
| MASNICK, PAUL | 11 | 1 | 0 | 1 | 8 | F | 18 | 1954-55 |
| MASON, BOB | 41 | 0 | 2 | 2 | 0 | G | 31 | 1987-88 |
| MASON, CHARLEY | 13 | 1 | 3 | 4 | 0 | F | 14 | 1938-39 |
| MATTE, JOE | 12 | 0 | 2 | 2 | 8 | D | 11 | 1942-43 |
| MATTEAU, STEPHANE | 164 | 35 | 42 | 77 | 198 | F | 32 | 1991-94 |
| MAZUR, ED | 15 | 0 | 1 | 1 | 4 | F | 19 | 1956-57 |
| MCALPINE, CHRIS | 90 | 0 | 9 | 9 | 68 | D | 39, 4 | 2000-02 |
| MCAMMOND, DEAN | 154 | 25 | 40 | 65 | 117 | F | 19, 34 | 1991-92, 99-01 |
| MCBURNEY, JIM | 1 | 0 | 1 | 1 | 0 | F | 18 | 1952-53 |
| MCCABE, BRYAN | 79 | 6 | 19 | 25 | 139 | D | 44 | 1999-00 |
| MCCAIG, DOUG | 171 | 3 | 12 | 15 | 138 | D | 6 | 1948-51 |
| MCCALMON, ED | 21 | 2 | 0 | 2 | 8 | F | 11 | 1927-28 |
| MCCARTHY, STEVE | 134 | 3 | 13 | 16 | 45 | D | 5 | 1999-04 |
| MCCORMACK, JOHN | 63 | 5 | 7 | 12 | 8 | F | 17 | 1954-55 |
| MCDILL, JEFF | 1 | 0 | 0 | 0 | 0 | F | 27 | 1976-77 |
| MCDONALD, AB | 265 | 73 | 107 | 180 | 61 | F | 14 | 1960-64 |
| MCDONALD, BRIAN | 8 | 0 | 0 | 0 | 2 | F | 17 | 1967-68 |
| MCDONALD, BYRON | 26 | 6 | 13 | 19 | 0 | F | 16 | 1944-45 |
| MCFADDEN, JIM | 159 | 36 | 48 | 84 | 49 | F | 18 | 1951-54 |
| MCFARLANE, GORDON | 2 | 0 | 0 | 0 | 0 | D | 12 | 1926-27 |
| MCFADYEN, DON | 164 | 12 | 33 | 45 | 77 | F | 15 | 1932-36 |
| MCGILL, BOB | 281 | 10 | 26 | 36 | 641 | D | 25 | 1987-91 |
| MCGILL, RYAN | 9 | 0 | 2 | 2 | 20 | D | 45 | 1991-92 |
| MCINTYRE, JACK | 231 | 52 | 39 | 91 | 100 | F | 11, 20 | 1953-58 |
| MCKAY, RAY | 28 | 0 | 1 | 1 | 35 | D | 5, 17 | 1968-71 |
| MCKEGNEY, IAN | 3 | 0 | 0 | 0 | 2 | D | 24 | 1976-77 |
| MCKEGNEY, TONY | 9 | 0 | 1 | 1 | 4 | F | 11 | 1990-91 |
| MCKENZIE, JOHN | 128 | 20 | 23 | 43 | 118 | F | 18, 21 | 1958-59, 63-65 |
| MCKINNON, ALEX | 44 | 1 | 1 | 2 | 56 | F | 6 | 1928-29 |
| MCLEAN, BRETT | 78 | 11 | 20 | 31 | 54 | E | 53 | 2002-04 |
| MCMAHON, MIKE | 20 | 0 | 8 | 8 | 6 | D | 4 | 1968-69 |
| MCMURCHY, TOM | 46 | 4 | 3 | 7 | 57 | F | 22, 23 | 1983-86 |
| MONEILL, MIKE | 23 | 2 | 2 | 4 | 6 | F | 41 | 1990-91 |
| MCRAE, BASIL | 8 | 0 | 0 | 0 | 12 | F | 17 | 1996-97 |
| MCVEIGH, CHARLES | 82 | 18 | 11 | 29 | 33 | F | 7 | 1926-28 |
| MELNYK, GERRY | 63 | 5 | 16 | 21 | 6 | F | 12 | 1961-62, 64-65 |
| MELOCHE, GILLES | 2 | 0 | 0 | 0 | 0 | G | 30 | 1970-71 |
| MENARD, HILLARY | 1 | 0 | 0 | 0 | 0 | D | 6 | 1953-54 |
| MENARD, HOWIE | 19 | 2 | 3 | 5 | 8 | F | 19 | 1969-70 |
| MICHALUK, ART | 5 | 0 | 0 | 0 | 0 | D | 4, 20 | 1947-48 |
| MICHALUK, JOHN | 1 | 0 | 0 | 0 | 0 | F | 17 | 1950-51 |
| MICKEY, LARRY | 1 | 0 | 0 | 0 | 0 | F | 6 | 1964-65 |
| MICKOSKI, NICK | 220 | 50 | 65 | 115 | 138 | F | 9 | 1954-58 |
| MIKITA, STAN | 1394 | 541 | 926 | 1467 | 1270 | F | 21 | 1958-80 |
| MILLEN, GREG | 13 | 0 | 1 | 1 | 0 | G | 29 | 1989-91 |
| MILLER, EARL | 94 | 16 | 11 | 27 | 114 | F | 9, 15 | 1927-32 |
| MILLER, JACK | 17 | 0 | 0 | 0 | 4 | F | 11, 14 | 1949-51 |
| MILLER, KEVIN | 106 | 18 | 24 | 42 | 49 | F | 16, 17 | 1996-98 |
| MILLER, KIP | 10 | 1 | 4 | 5 | 2 | F | 14, 23 | 1995-96 |
| MILLS, CRAIG | 27 | 0 | 3 | 3 | 36 | F | 46, 39, 22 | 1997-99 |
| MIRONOV, BORIS | 220 | 21 | 69 | 90 | 231 | D | 3, 2 | 1999-03 |
| MISZUK, JOHN | 5 | 1 | 1 | 2 | 2 | D | 4, 10 | 1965-67 |
| MITCHELL, RED | 83 | 4 | 5 | 9 | 67 | D | 8, 20 | 1941-43, 44-45 |
| MOEN, TRAVIS | 82 | 4 | 2 | 6 | 142 | F | 59 | 2003-04 |
| MOHNS, DOUG | 415 | 116 | 163 | 279 | 367 | D/F | 2, 11 | 1964-71 |
| MOORE, ALFIE | 1 | 0 | 0 | 0 | 0 | G | 1 | 1937-38 |
| MORAN, AMBY | 21 | 1 | 1 | 2 | 14 | D | 12 | 1927-28 |

HISTORY



ALL-TIME ROSTER

| | GP | G | A | PTS | PIM | POS | UNIFORM NO. | YEARS |
|---------------------|----------|----------|----------|----------|----------|----------|----------------|----------------|
| MORE, JAY | 17 | 0 | 2 | 2 | 8 | D | 4 | 1997-98 |
| MOREAU, ETHAN | 210 | 33 | 32 | 65 | 284 | F | 40, 23, 19, 17 | 1996-99 |
| MORENZ, HOWIE | 71 | 12 | 36 | 48 | 41 | F | 3 | 1934-36 |
| MORGAN, JASON | 7 | 1 | 1 | 2 | 6 | F | 38 | 2005-06 |
| MORRISON, DON | 59 | 8 | 12 | 20 | 6 | F | 5 | 1950-51 |
| MORTSON, GUS | 390 | 25 | 80 | 105 | 649 | D | 2 | 1952-58 |
| MOSDELL, KEN | 25 | 2 | 4 | 6 | 10 | F | 18 | 1956-57 |
| MOSIENKO, BILL | 711 | 258 | 282 | 540 | 121 | F | 8, 10 | 1941-55 |
| MUIR, BRYAN | 64 | 3 | 7 | 10 | 63 | D | 37, 45 | 1998-99 |
| MULVEY, GRANT | 574 | 148 | 133 | 281 | 797 | F | 22 | 1974-83 |
| MUNI, CRAIG | 18 | 0 | 4 | 4 | 12 | D | 3 | 1992-94 |
| MUNRO, ADAM | 17 | 0 | 1 | 1 | 2 | G | 30 | 2003-06 |
| MURPHY, JOE | 210 | 83 | 96 | 179 | 304 | F | 17 | 1992-96 |
| MURPHY, RON | 459 | 105 | 127 | 232 | 233 | F | 10 | 1957-64 |
| MURRAY, BOB | 1008 | 132 | 382 | 514 | 873 | D | 6 | 1975-90 |
| MURRAY, CHRIS | 4 | 0 | 0 | 0 | 14 | F | 15 | 1998-99 |
| MURRAY, TROY | 688 | 197 | 291 | 488 | 707 | F | 19 | 1981-91, 92-94 |
| NABOKOV, DMITRI | 25 | 7 | 4 | 11 | 10 | F | 46 | 1997-98 |
| NASREDDINE, ALAIN | 7 | 0 | 0 | 0 | 19 | D | 32 | 1998-99 |
| NATTRASS, RALPH | 223 | 18 | 38 | 56 | 308 | D | 5, 17 | 1946-50 |
| NESTERENKO, ERIC | 1013 | 207 | 288 | 495 | 1012 | F | 15 | 1956-72 |
| NICHOL, SCOTT | 75 | 7 | 11 | 18 | 145 | F | 12 | 2003-04 |
| NICHOLLS, BERNIE | 107 | 41 | 70 | 111 | 92 | F | 92 | 1994-96 |
| NICHOLSON, HICKEY | 2 | 1 | 0 | 1 | 0 | F | 14 | 1937-38 |
| NICKULAS, ERIC | 21 | 1 | 1 | 2 | 8 | F | 20 | 2003-04 |
| NIEMI, ANTTI | 3 | 0 | 0 | 0 | 0 | G | 31 | 2009- |
| NIEMINEN, VILLE | 60 | 2 | 11 | 12 | 40 | F | 20 | 2003-04 |
| NIKOLISHIN, ANDREI | 60 | 6 | 15 | 21 | 26 | F | 11 | 2002-03 |
| NOONAN, BRIAN | 329 | 63 | 85 | 148 | 300 | F | 10 | 1987-94 |
| NORDQVIST, JONAS | 3 | 0 | 2 | 2 | 2 | C | 32 | 2006-07 |
| NORRIS, JACK | 10 | 0 | 0 | 0 | 0 | G | 30 | 1967-69 |
| NORTHCOTT, LAWRENCE | 46 | 5 | 7 | 12 | 9 | F | 11 | 1938-39 |
| NYLANDER, MICHAEL | 239 | 63 | 117 | 180 | 112 | F | 37, 92 | 1999-03 |
| NYLUND, GARY | 179 | 14 | 37 | 51 | 461 | D | 22 | 1986-89 |
| O'CALLAHAN, JACK | 303 | 15 | 64 | 79 | 393 | D | 5 | 1982-87 |
| O'CONNELL, MIKE | 166 | 18 | 61 | 79 | 106 | D | 14 | 1977-81 |
| ODELEIN, LYLE | 77 | 7 | 6 | 13 | 80 | D | 7 | 2002-03 |
| O'SHEA, DANNY | 66 | 10 | 16 | 26 | 38 | F | 11 | 1970-72 |
| OGLIVIE, BRIAN | 12 | 1 | 2 | 3 | 4 | F | 18 | 1972-73 |
| OLCZYK, ED | 322 | 77 | 132 | 209 | 274 | F | 16 | 1984-87, 98-00 |
| OLMSTEAD, BERT | 94 | 22 | 32 | 54 | 44 | F | 14, 19 | 1948-51 |
| ORBAN, BILL | 84 | 7 | 8 | 15 | 50 | F | 6 | 1967-69 |
| ORR, BOBBY | 26 | 6 | 21 | 27 | 29 | D | 4 | 1976-77, 78-79 |
| OUELLETTE, EDDIE | 45 | 3 | 2 | 5 | 11 | F | 16 | 1935-36 |
| PAHLSSON, SAMUEL | 13 | 2 | 1 | 3 | 2 | C | 26 | 2009 |
| PALANGIO, PETE | 49 | 10 | 10 | 20 | 20 | F | 18 | 1936-38 |
| PALMER, ROB | 16 | 0 | 3 | 3 | 2 | F | 14 | 1973-76 |
| PANG, DARREN | 81 | 0 | 9 | 9 | 6 | G | 34, 40 | 1984-85, 87-89 |
| PAPIKE, JOE | 20 | 3 | 3 | 6 | 4 | F | 11, 14 | 1940-42, 44-45 |
| PAPPIN, JIM | 488 | 216 | 228 | 444 | 447 | F | 8 | 1968-75 |
| PARENTEAU, PIERRE | 5 | 0 | 1 | 1 | 2 | L | 58 | 2006-07 |
| PASSMORE, STEVE | 93 | 0 | 1 | 1 | 19 | G | 29, 37 | 1999-00, 01-04 |
| PATERSON, RICK | 430 | 50 | 43 | 93 | 136 | F | 8, 26, 27 | 1979-87 |
| PAYNTER, KENT | 3 | 0 | 0 | 0 | 4 | D | 7, 33, 38 | 1987-89 |
| PELENSKY, PERRY | 4 | 0 | 0 | 0 | 5 | F | 34 | 1983-84 |
| PELLETIER, MARCEL | 6 | 0 | 0 | 0 | 2 | G | 1 | 1950-51 |
| PELLETIER, PASCAL | 7 | 0 | 0 | 0 | 0 | L | 27 | 2008-09 |
| PELUSO, MIKE | 118 | 12 | 4 | 16 | 743 | F/D | 26, 44 | 1989-92 |
| PELUSO, MIKE | 37 | 4 | 2 | 6 | 19 | F | 17 | 2001-02 |
| PERRAULT, YANIC | 53 | 9 | 5 | 14 | 24 | C | 94 | 2007-08 |
| PETERS, JIM | 185 | 43 | 44 | 87 | 53 | F | 7, 14, 15 | 1951-54 |
| PHILLIPOFF, HAROLD | 23 | 0 | 4 | 4 | 26 | F | 19 | 1978-80 |
| PILOTE, PIERRE | 821 | 77 | 400 | 477 | 1205 | D | 3, 21, 22 | 1955-68 |
| PINDER, GERRY | 149 | 32 | 38 | 70 | 76 | F | 18 | 1969-71 |
| PLANTE, DEREK | 17 | 1 | 1 | 2 | 2 | F | 12 | 1999-00 |
| PLANTE, PIERRE | 77 | 10 | 18 | 28 | 59 | F | 15 | 1977-78 |
| PLAYFAIR, JIM | 19 | 1 | 3 | 4 | 49 | D | 20, 37, 39 | 1987-89 |
| POAPST, STEVE | 220 | 7 | 23 | 30 | 118 | D | 42, 8 | 2000-04 |
| POETA, TONY | 1 | 0 | 0 | 0 | 0 | F | 34 | 1951-52 |
| POILE, BUD | 58 | 23 | 29 | 52 | 16 | F | 11, 19 | 1947-49 |
| PORTLAND, JACK | 21 | 1 | 4 | 5 | 24 | D | 11 | 1939-41 |
| POSA, VICTOR | 2 | 0 | 0 | 0 | 2 | F | 34 | 1985-86 |
| POULIN, PATRICK | 141 | 34 | 36 | 70 | 109 | F | 44 | 1993-96 |
| POWELL, RAY | 31 | 7 | 15 | 22 | 2 | F | 12, 18 | 1950-51 |

HISTORY



ALL-TIME ROSTER

| | GP | G | A | PTS | PIM | POS | UNIFORM NO. | YEARS |
|---------------------|-----|-----|-----|------|------|-----|--------------|----------------|
| POWIS, GEOFFREY | 2 | 0 | 0 | 0 | 0 | F | 5 | 1967-68 |
| POWIS, LYNN | 57 | 8 | 13 | 21 | 6 | F | 12 | 1973-74 |
| PRESTLEY, WAYNE | 354 | 93 | 93 | 186 | 495 | F | 17 | 1984-91 |
| PRESTON, RICH | 356 | 88 | 118 | 206 | 238 | F | 11, 16 | 1979-84, 86-87 |
| PRICE, JACK | 57 | 4 | 6 | 10 | 24 | D | 9, 19 | 1951-54 |
| PROBERT, BOB | 461 | 49 | 76 | 125 | 1210 | F | 24 | 1995-02 |
| PROKOPEC, MIKE | 15 | 0 | 0 | 0 | 11 | F | 23 | 1995-97 |
| PRYSTAI, METRO | 243 | 60 | 56 | 116 | 111 | F | 4, 6, 17 | 1947-50, 54-56 |
| PURPUR, CLIFF | 119 | 24 | 33 | 57 | 38 | F | 3, 4 | 1941-45 |
| QUACKENBUSH, MAX | 14 | 0 | 1 | 1 | 4 | D | 19, 20 | 1951-52 |
| QUINT, DERON | 51 | 4 | 7 | 11 | 18 | D | 2 | 2003-04 |
| QUINTAL, STEPHANE | 72 | 1 | 18 | 19 | 60 | D | 4 | 2000-01 |
| RADULOV, IGOR | 43 | 9 | 7 | 16 | 22 | F | 50 | 2002-04 |
| RAGLAN, CLARENCE | 67 | 1 | 8 | 9 | 38 | D | 3, 6, 19 | 1951-53 |
| RAMSEY, LES | 11 | 2 | 2 | 4 | 2 | F | 15 | 1944-45 |
| RAVLICH, MATT | 245 | 5 | 47 | 52 | 254 | D | 5 | 1964-69 |
| REDMOND, DICK | 341 | 71 | 156 | 227 | 218 | D | 15 | 1972-77 |
| REEKIE, JOE | 17 | 0 | 2 | 2 | 28 | D | 23 | 2001-02 |
| REIBEL, EARL | 40 | 4 | 12 | 16 | 6 | F | 9 | 1957-58 |
| REID, TOM | 86 | 0 | 7 | 7 | 37 | D | 4 | 1967-69 |
| REISE, LEO, Jr. | 23 | 0 | 0 | 0 | 24 | D | 8 | 1945-47 |
| RHEAUME, PASCAL | 19 | 0 | 2 | 2 | 4 | F | 15 | 2001-02 |
| RIBBLE, PAT | 35 | 2 | 5 | 7 | 22 | D | 5 | 1978-80 |
| RICHARDSON, DAVE | 3 | 0 | 0 | 0 | 2 | F | 6 | 1965-66 |
| RICHMOND, DANNY | 39 | 0 | 2 | 2 | 68 | D | 44 | 2005-08 |
| RILEY, JIM | 15 | 0 | 2 | 2 | 14 | D/F | 14 | 1926-27 |
| RIPLEY, VIC | 177 | 41 | 24 | 65 | 126 | F | 4 | 1928-33 |
| ROBERTS, MOE | 1 | 0 | 0 | 0 | 0 | G | 1 | 1951-52 |
| ROBIDAS, STEPHANE | 45 | 2 | 10 | 12 | 33 | D | 17 | 2003-04 |
| ROBIDOUX, FLORENT | 52 | 7 | 4 | 11 | 75 | F | 19, 22, 25 | 1980-82, 83-84 |
| ROBINSON, DOUG | 40 | 2 | 9 | 11 | 8 | F | 5, 14 | 1964-65 |
| ROBINSON, EARL | 47 | 9 | 6 | 15 | 13 | F | 10 | 1938-39 |
| RODDEN, EDDIE | 28 | 3 | 5 | 8 | 6 | F | 8 | 1926-28 |
| ROENICK, JEREMY | 524 | 267 | 329 | 596 | 570 | F | 51, 27 | 1988-96 |
| ROLLINS, AL | 308 | 0 | 1 | 1 | 39 | G | 1 | 1952-57 |
| ROMANBYCH, LARRY | 10 | 0 | 2 | 2 | 2 | F | 28 | 1970-71 |
| ROMNES, ELWYN 'DOC' | 309 | 61 | 119 | 180 | 42 | F | 12, 17, 19 | 1930-39 |
| ROTA, DARCY | 448 | 117 | 110 | 227 | 450 | F | 18 | 1973-79 |
| ROYER, REMI | 18 | 0 | 0 | 0 | 67 | D | 6 | 1998-99 |
| RUCINSKI, MIKE | 1 | 0 | 0 | 0 | 0 | F | 36 | 1988-89 |
| RUSKOWSKI, TERRY | 211 | 30 | 138 | 168 | 609 | F | 8 | 1979-83 |
| RUSSELL, CAM | 361 | 8 | 18 | 26 | 788 | D | 52, 8 | 1969-98 |
| RUSSELL, PHIL | 504 | 53 | 176 | 229 | 1288 | D | 5 | 1972-79 |
| RUUTU, TUOMO | 228 | 48 | 60 | 108 | 259 | F | 15 | 2003-2008 |
| RUUTTU, CHRISTIAN | 158 | 28 | 62 | 90 | 208 | F | 22 | 1992-95 |
| RYCHEL, WARREN | 2 | 0 | 0 | 0 | 17 | F | 23, 42 | 1988-89, 90-91 |
| SALMELAINEN, TONY | 57 | 6 | 1 | 17 | 26 | L | 8 | 2006-07 |
| SAMSONOV, SERGEI | 23 | 0 | 4 | 4 | 6 | F | 14 | 2007-08 |
| SANDFORD, ED | 57 | 12 | 9 | 21 | 56 | F | 10 | 1955-56 |
| SANIPASS, EVERETT | 126 | 17 | 26 | 43 | 309 | F | 7 | 1986-90 |
| SASAKAMOOSSE, FRED | 11 | 0 | 0 | 0 | 6 | F | 21 | 1953-54 |
| SAUVE, BOB | 84 | 0 | 5 | 5 | 33 | G | 31, 40 | 1985-87 |
| SAVARD, DENIS | 881 | 377 | 719 | 1096 | 1005 | F | 18 | 1980-90, 95-97 |
| SAVARD, JEAN | 42 | 7 | 12 | 19 | 29 | F | 27 | 1977-79 |
| SCEVIOUR, DARIN | 1 | 0 | 0 | 0 | 0 | F | 32 | 1986-87 |
| SCHAEFFER, PAUL | 5 | 0 | 0 | 0 | 6 | D | 15 | 1936-37 |
| SCHMAUTZ, BOBBY | 76 | 12 | 9 | 21 | 43 | F | 19 | 1967-69 |
| SCLSIZZU, ENIO | 14 | 0 | 2 | 2 | 0 | F | 14 | 1952-53 |
| SEABROOK, BRENT | 314 | 26 | 88 | 114 | 316 | D | 7 | 2005- |
| SECORD, AL | 466 | 213 | 159 | 372 | 1426 | F | 14, 20 | 1980-87, 89-90 |
| SEDLBAUER, RON | 84 | 25 | 13 | 38 | 26 | F | 19 | 1979-81 |
| SEIBERT, EARL | 477 | 57 | 131 | 188 | 387 | D | 17 | 1935-45 |
| SHANTZ, JEFF | 312 | 36 | 80 | 116 | 155 | F | 11 | 1993-98 |
| SHARP, PATRICK | 271 | 91 | 73 | 164 | 206 | F | 10 | 2005- |
| SHARPLEY, GLEN | 71 | 19 | 23 | 42 | 23 | F | 7 | 1980-82 |
| SHEA, PAT | 10 | 1 | 0 | 1 | 0 | D | 10 | 1931-32 |
| SHEEHAN, BOBBY | 78 | 11 | 20 | 31 | 18 | F | 27 | 1975-76 |
| SHELTON, DOUG | 5 | 0 | 1 | 1 | 2 | F | 19 | 1967-68 |
| SHEPPARD, JOHN | 38 | 3 | 4 | 7 | 4 | F | 4 | 1933-34 |
| SHILL, JACK | 51 | 6 | 7 | 13 | 12 | D | 3 | 1937-39 |
| SHMYR, PAUL | 84 | 2 | 16 | 18 | 75 | D | 3, 4, 23, 24 | 1968-71 |
| SIMON, CHRIS | 61 | 12 | 6 | 18 | 125 | F | 17 | 2002-03 |
| SIMON, JOHN | 29 | 0 | 1 | 1 | 9 | D | 17 | 1944-45 |
| SIMPSON, REID | 91 | 8 | 6 | 14 | 247 | F | 33 | 1997-99 |

HISTORY



ALL-TIME ROSTER

| | GP | G | A | PTS | PIM | POS | UNIFORM NO. | YEARS |
|----------------------|-----|-----|-----|-----|-----|-----|-------------|------------------|
| SIMPSON, TODD | 45 | 0 | 3 | 3 | 116 | D | 27 | 2005-06 |
| SKALDE, JARROD | 7 | 0 | 1 | 1 | 4 | F | 16 | 1997-98 |
| SKILLE, JACK | 24 | 4 | 2 | 6 | 5 | R | 11, 20 | 2007 |
| SKORODENSKI, WARREN | 32 | 0 | 0 | 0 | 2 | G | 1 | 1981-82, 84-87 |
| SKOV, GLEN | 346 | 44 | 75 | 119 | 150 | F | 14 | 1955-60 |
| SLEAVER, JOHN | 13 | 1 | 0 | 1 | 6 | F | 15 | 1953-54, 56-57 |
| SLOAN, TOD | 196 | 58 | 78 | 136 | 181 | F | 9 | 1958-61 |
| SMITH, CLINT | 202 | 81 | 121 | 202 | 12 | F | 2, 3 | 1943-47 |
| SMITH, DES | 24 | 1 | 4 | 5 | 27 | D | 11 | 1939-40 |
| SMITH, GARY | 51 | 0 | 0 | 0 | 5 | G | 1 | 1971-73 |
| SMITH, GLEN | 2 | 0 | 0 | 0 | 0 | F | 1 | 1950-51 |
| SMITH, STEVE | 317 | 25 | 111 | 136 | 920 | D | 3, 5 | 1991-97 |
| SMITH, WAYNE | 2 | 1 | 1 | 2 | 2 | D | 5 | 1966-67 |
| SMOLINSKI, BRYAN | 62 | 14 | 23 | 37 | 29 | C | 11 | 2006-07 |
| SMYTH, GREG | 60 | 0 | 3 | 3 | 141 | D | 3 | 1993-95 |
| SOLHEIM, KEN | 5 | 2 | 0 | 2 | 0 | F | 5 | 1980-81 |
| SOMERS, ART | 77 | 14 | 19 | 33 | 107 | F | 6 | 1929-31 |
| SOPEL, BRENT | 81 | 2 | 20 | 22 | 36 | D | 5 | 2007 |
| SOUCY, CHRISTIAN | 1 | 0 | 0 | 0 | 0 | G | 50 | 1993-94 |
| SPACEK, JAROSLAV | 155 | 15 | 45 | 60 | 97 | D | 3, 6 | 2000-02, 2005-06 |
| ST. LAURENT, DOLLARD | 269 | 10 | 51 | 61 | 190 | D | 19 | 1958-62 |
| ST. PIERRE, MARTIN | 21 | 1 | 3 | 4 | 8 | F | 47 | 2005-08 |
| STANFIELD, FRED | 107 | 10 | 12 | 22 | 16 | F | 6, 18 | 1964-67 |
| STANFIELD, JACK | 1 | 0 | 0 | 0 | 0 | F | 10 | 1965-66 |
| STANLEY, ALLAN | 111 | 14 | 29 | 43 | 92 | D | 4 | 1954-56 |
| STANLEY, BARNEY | 2 | 0 | 0 | 0 | 0 | F | 14 | 1927-28 |
| STAPLETON, MIKE | 125 | 9 | 21 | 30 | 82 | F | 12, 15, 16 | 1986-89, 90-92 |
| STAPLETON, PAT | 545 | 41 | 286 | 327 | 303 | D | 12 | 1965-73 |
| STASIUK, VIC | 37 | 6 | 4 | 10 | 8 | F | 17, 18 | 1949-51 |
| STEVENSON, DOUG | 4 | 0 | 0 | 0 | 0 | G | 1 | 1944-46 |
| STEWART, GAYE | 178 | 70 | 66 | 136 | 174 | F | 10, 15 | 1947-50 |
| STEWART, JACK | 63 | 1 | 5 | 6 | 61 | D | 2 | 1950-52 |
| STEWART, KARL | 37 | 2 | 3 | 5 | 43 | L | 57 | 2006-07 |
| STEWART, KEN | 6 | 1 | 1 | 2 | 0 | D | 10 | 1941-42 |
| STRATTON, ART | 2 | 0 | 0 | 0 | 0 | F | 10 | 1965-66 |
| STRUDWICK, JASON | 102 | 3 | 6 | 9 | 160 | F/D | 34 | 2002-04 |
| SULLIVAN, FRANK | 2 | 0 | 0 | 0 | 0 | D | — | 1954-56 |
| SULLIVAN, RED | 132 | 33 | 68 | 101 | 109 | F | 7, 8, 21 | 1954-56 |
| SULLIVAN, STEVE | 370 | 118 | 185 | 303 | 251 | F | 15, 26 | 1999-04 |
| SUOMI, AL | 5 | 0 | 0 | 0 | 0 | F | 14 | 1936-37 |
| SUTER, GARY | 301 | 53 | 126 | 179 | 284 | D | 6, 20 | 1993-98 |
| SUTTER, BRENT | 417 | 76 | 143 | 219 | 293 | F | 12 | 1991-98 |
| SUTTER, DARRYL | 406 | 161 | 118 | 279 | 286 | F | 27 | 1979-87 |
| SUTTER, DUANE | 184 | 18 | 32 | 50 | 440 | F | 12, 16 | 1987-90 |
| SUTTER, RICH | 98 | 12 | 14 | 26 | 136 | F | 15 | 1993-95 |
| SYKORA, MICHAL | 56 | 2 | 12 | 14 | 22 | D | 6 | 1997-98 |
| TALLAS, ROBBIE | 12 | 0 | 0 | 0 | 0 | G | 32 | 2000-01 |
| TALLON, DALE | 325 | 44 | 112 | 156 | 296 | D | 19 | 1973-78 |
| TANTI, TONY | 3 | 1 | 0 | 1 | 0 | F | 8, 11 | 1981-83 |
| TAYLOR, HARRY | 15 | 1 | 1 | 2 | 0 | D | 9, 15 | 1951-52 |
| TAYLOR, RALPH | 77 | 2 | 1 | 3 | 137 | D | 12 | 1927-30 |
| TEPPER, STEPHEN | 1 | 0 | 0 | 0 | 0 | F | 68 | 1992-93 |
| TERBENCHE, PAUL | 68 | 3 | 7 | 10 | 8 | D | 18 | 1967-68 |
| TERRERI, CHRIS | 28 | 0 | 1 | 1 | 2 | G | 40 | 1997-98 |
| THIBAUT, JOCELYN | 321 | 0 | 4 | 4 | 12 | G | 41 | 1998-04 |
| THOMAS, CY | 6 | 1 | 0 | 1 | 8 | F | 15 | 1947-48 |
| THOMAS, STEVE | 334 | 110 | 120 | 230 | 423 | F | 32 | 1987-92, 2001-03 |
| THOMPSON, PAUL | 365 | 118 | 146 | 264 | 192 | F | 6 | 1931-39 |
| THOMS, BILL | 252 | 63 | 112 | 175 | 57 | F | 12 | 1938-45 |
| THOMSON, BILL | 1 | 0 | 0 | 0 | 0 | F | 16 | 1943-44 |
| THOMSON, JIM | 70 | 4 | 7 | 11 | 75 | D | 5 | 1957-58 |
| THORNTON, SHAWN | 31 | 2 | 1 | 3 | 70 | F | 49, 33, 29 | 2002-06 |
| TICHY, MILAN | 13 | 0 | 1 | 1 | 30 | D | 43 | 1992-93 |
| TIMGREN, RAY | 14 | 1 | 1 | 2 | 2 | F | 16, 19 | 1954-55 |
| TODD, KEVIN | 35 | 5 | 6 | 11 | 16 | F | 14 | 1993-94 |
| TOEWS, JONATHAN | 146 | 58 | 65 | 123 | 95 | C | 19 | 2007 |
| TONELLI, JOHN | 33 | 1 | 7 | 8 | 37 | F | 72 | 1991-92 |
| TOPPAZZINI, JERRY | 84 | 14 | 21 | 35 | 77 | F | 19 | 1953-55 |
| TOPPAZZINI, ZELLIO | 7 | 0 | 0 | 0 | 0 | F | 15 | 1956-57 |
| TORKKI, JARI | 4 | 1 | 0 | 1 | 0 | F | 44 | 1988-89 |
| TOUPIN, JAUQUES | 8 | 1 | 2 | 3 | 0 | F | 9 | 1943-44 |
| TOWNSEND, ART | 4 | 0 | 0 | 0 | 0 | D | 11 | 1926-27 |
| TRAPP, BOB | 78 | 4 | 4 | 8 | 129 | D | 2 | 1926-28 |
| TRAUB, PERCY | 37 | 0 | 2 | 2 | 93 | D | — | 1926-27 |



ALL-TIME ROSTER

| | GP | G | A | PTS | PIM | POS | UNIFORM NO. | YEARS |
|-----------------------|-----------|-----------|-----------|-----------|-----------|----------|--------------------|----------------|
| TREFILOV, ANDREI | 7 | 0 | 0 | 0 | 0 | G | 45, 29 | 1997-98 |
| TRIMPER, TIM | 30 | 6 | 10 | 16 | 10 | F | 28, 38 | 1979-80 |
| TRUDEL, LOUIS | 211 | 27 | 46 | 73 | 94 | F | 11, 16 | 1933-38 |
| TURNER, BOB | 139 | 11 | 5 | 16 | 72 | D | 2 | 1961-63 |
| TUTEN, AUDLEY | 39 | 4 | 8 | 12 | 48 | D | 2 | 1941-43 |
| UBRIACO, GENE | 21 | 1 | 1 | 2 | 2 | F | 19 | 1969-70 |
| ULANOV, IGOR | 53 | 1 | 8 | 9 | 92 | D | 6, 45 | 1995-96 |
| UNDERHILL, MATT | 1 | 0 | 0 | 0 | 0 | G | 40 | 2003-04 |
| VAIVE, RICK | 106 | 55 | 39 | 94 | 168 | F | 27 | 1987-89 |
| VALK, GARRY | 16 | 0 | 1 | 1 | 6 | F | 15 | 2002-03 |
| VANDENBUSSCHE, RYAN | 263 | 7 | 10 | 17 | 592 | F | 34, 32, 19, 14, 23 | 1998-04 |
| VANDERMEER, JIM | 171 | 11 | 41 | 52 | 271 | D | 23 | 2003-2007 |
| VAN DORP, WAYNE | 69 | 7 | 4 | 11 | 326 | F | 23 | 1988-90 |
| VAN IMPE, ED | 61 | 8 | 11 | 19 | 111 | D | 2 | 1966-67 |
| VARIS, PETRI | 1 | 0 | 0 | 0 | 0 | F | 17 | 1997-98 |
| VASKO, ELMER | 641 | 32 | 153 | 185 | 606 | D | 4, 22 | 1956-66 |
| VAYDIK, GREG | 5 | 0 | 0 | 0 | 0 | F | 24 | 1976-77 |
| VEISOR, MIKE | 62 | 0 | 2 | 2 | 0 | G | 1 | 1973-75, 76-80 |
| VILLEMURE, GILLES | 21 | 0 | 0 | 0 | 0 | G | 1 | 1975-77 |
| VERSTEEG, KRIS | 91 | 24 | 33 | 57 | 61 | R | 32 | 2007- |
| VINCELETTE, DAN | 166 | 20 | 20 | 40 | 288 | F | 11, 16, 17, 29, 32 | 1987-90, 91-92 |
| VOKES, ED | 5 | 0 | 0 | 0 | 0 | F | 8 | 1930-31 |
| VON ARX, RETO | 19 | 3 | 1 | 4 | 4 | C | 17 | 2000-01 |
| VOPAT, ROMAN | 3 | 0 | 0 | 0 | 4 | F | 14 | 1998-99 |
| VOROBIEV, PAVEL | 57 | 10 | 15 | 25 | 38 | F | 32 | 2003-07 |
| VOSS, CARL | 34 | 3 | 8 | 11 | 0 | F | 14 | 1937-38 |
| VRBATA, RADIM | 122 | 27 | 48 | 75 | 42 | D | 16 | 2005-07 |
| WAITE, JIMMY | 58 | 0 | 1 | 1 | 0 | G | 29, 30, 36, 49, 60 | 1988-93, 94-97 |
| WALKER, MATT | 65 | 1 | 13 | 14 | 79 | D | 8 | 2008-09 |
| WALTON, MIKE | 26 | 6 | 3 | 9 | 4 | F | 16 | 1978-79 |
| WARD, DON | 3 | 0 | 0 | 0 | 0 | D | 4 | 1957-58 |
| WARES, EDDIE | 105 | 8 | 18 | 26 | 55 | D/F | 15 | 1945-47 |
| WASNIE, NICK | 15 | 1 | 0 | 1 | 22 | F | 13 | 1927-28 |
| WATSON, BILL | 115 | 23 | 36 | 59 | 12 | F | 11, 14 | 1985-89 |
| WATSON, HARRY | 168 | 36 | 49 | 85 | 19 | F | 5 | 1954-57 |
| WEINRICH, ERIC | 356 | 21 | 92 | 113 | 309 | D | 2 | 1993-98 |
| WENTWORTH, CY | 216 | 17 | 14 | 41 | 145 | D | 10 | 1927-32 |
| WERENKA, BRAD | 9 | 0 | 0 | 0 | 8 | D | 3 | 1995-96 |
| WHARRAM, KEN | 766 | 252 | 281 | 533 | 222 | F | 11, 17, 21 | 1951-56, 58-69 |
| WHITE, BILL | 415 | 30 | 149 | 179 | 336 | D | 2 | 1969-76 |
| WHITE, PETER | 54 | 3 | 4 | 7 | 10 | F | 11, 16 | 2001-03 |
| WHITE, TODD | 43 | 6 | 8 | 14 | 22 | C | 26 | 1997-00 |
| WIEBE, ART | 414 | 14 | 27 | 41 | 201 | D | 2, 10, 11 | 1932-44 |
| WILKINSON, NEIL | 72 | 3 | 9 | 12 | 116 | D/F | 23 | 1993-94 |
| WILLIAMS, JASON | 63 | 17 | 25 | 42 | 42 | C | 29 | 2006-08 |
| WILLIAMS, SEAN | 2 | 0 | 0 | 0 | 4 | F | 53 | 1991-92 |
| WILSON, BEHN | 262 | 39 | 105 | 144 | 607 | D | 23 | 1983-86, 87-88 |
| WILSON, CULLY | 39 | 8 | 4 | 12 | 40 | F | — | 1926-27 |
| WILSON, DOUG | 938 | 225 | 554 | 779 | 764 | D | 24 | 1977-91 |
| WILSON, JOHNNY | 140 | 42 | 39 | 81 | 36 | F | 16 | 1955-57 |
| WILSON, LARRY | 131 | 21 | 44 | 65 | 63 | F | 7, 16 | 1953-56 |
| WILSON, RIK | 14 | 4 | 5 | 9 | 6 | D | 3, 44 | 1987-88 |
| WILSON, ROBERT | 1 | 0 | 0 | 0 | 0 | D | — | 1953-54 |
| WILSON, ROGER | 7 | 0 | 2 | 2 | 6 | D | 6 | 1974-75 |
| WISNIEWSKI, JAMES | 168 | 13 | 43 | 56 | 192 | D | 43 | 2005-09 |
| WISTE, JIM | 29 | 0 | 8 | 8 | 8 | F | 18, 22 | 1968-70 |
| WITLUK, STEVE | 33 | 3 | 8 | 11 | 14 | F | 9, 15 | 1951-52 |
| WOIT, BEN | 72 | 1 | 8 | 9 | 48 | D | 6 | 1955-57 |
| WYLIE, DUANE | 14 | 3 | 3 | 6 | 2 | F | 24, 27 | 1974-75, 76-77 |
| YAKUBOV, MIKHAIL | 40 | 2 | 9 | 11 | 16 | F | 36, 12 | 2003-06 |
| YAREMCHUK, KEN | 188 | 30 | 43 | 73 | 78 | F | 7, 15 | 1983-86 |
| YAWNEY, TRENT | 280 | 16 | 55 | 71 | 398 | D | 8, 5 | 1987-91, 97-99 |
| YOUNG, BRIAN | 8 | 0 | 2 | 2 | 6 | D | 25 | 1980-81 |
| YOUNG, HOWIE | 96 | 3 | 14 | 17 | 166 | D | 2, 3 | 1963-64, 68-69 |
| YSEBAERT, PAUL | 26 | 9 | 8 | 17 | 14 | F | 14 | 1993-95 |
| ZOBOROSKY, MARTY | 1 | 0 | 0 | 0 | 2 | D | 3 | 1944-45 |
| ZAHARKO, MILES | 58 | 4 | 13 | 17 | 58 | D | 7, 8, 26 | 1978-79, 80-82 |
| ZEIDEL, LARRY | 64 | 1 | 6 | 7 | 102 | D | 6 | 1953-54 |
| ZELEPUKIN, VALERI | 36 | 3 | 4 | 7 | 18 | L | 29 | 2000-01 |
| ZHAMNOV, ALEX | 528 | 140 | 284 | 424 | 419 | C | 26, 36, 13 | 1996-04 |
| ZMOLEK, DOUG | 105 | 2 | 21 | 23 | 162 | D | 4 | 1998-00 |
| ZYUZIN, ANDREI | 32 | 2 | 3 | 5 | 38 | D | 27 | 2007-08 |

HISTORY



ALL-TIME GOALIE REGISTER

| GOALTENDER | GP | W | L | T | OT | SO | MINS | GA | AVG. | A | PIM |
|-----------------------|--------------|--------------|--------------|------------|-----------|------------|----------------|---------------|-------------|------------|------------|
| TONY ESPOSITO | 873 | 418 | 302 | 148 | - | 74* | 51839 | 2529 | 2.92 | 25 | 31 |
| GLENN HALL | 618 | 275 | 229 | 106 | - | 51 | 36621 | 1599 | 2.62 | 6 | 52 |
| ED BELFOUR | 415 | 201 | 138 | 56 | - | 30 | 23679 | 1047 | 2.65 | 17 | 242 |
| JOCELYN THIBAUT | 321 | 137 | 142 | 37 | - | 28 | 18605 | 816 | 2.63 | 4 | 12 |
| MURRAY BANNERMAN | 288 | 116 | 125 | 33 | - | 8 | 16450 | 1051 | 3.83 | 10 | 37 |
| MIKE KARAKAS | 331 | 114 | 165 | 52 | - | 28 | 20276 | 984 | 2.91 | 1 | 9 |
| CHARLIE GARDINER | 316 | 112 | 151 | 52 | - | 42 | 19687 | 664 | 2.02 | 0 | 2 |
| DENIS DEJORDY | 198 | 90 | 69 | 32 | - | 13 | 11206 | 517 | 2.77 | 2 | 2 |
| NIKOLAI KHABIBULIN | 202 | 90 | 80 | - | 24 | 6 | 11598 | 543 | 2.81 | 5 | 23 |
| AL ROLLINS | 308 | 81 | 171 | 56 | - | 17 | 18480 | 937 | 3.04 | 1 | 39 |
| JEFF HACKETT | 173 | 63 | 75 | 25 | - | 14 | 9850 | 403 | 2.45 | 3 | 30 |
| BOB SAUVE | 84 | 38 | 32 | 7 | - | 1 | 4759 | 297 | 3.74 | 4 | 33 |
| SAM LOPRESTI | 74 | 30 | 38 | 6 | - | 4 | 4530 | 236 | 3.13 | 0 | 0 |
| ALAIN CHEVRIER | 66 | 29 | 25 | 5 | - | 0 | 3467 | 224 | 3.88 | 2 | 6 |
| HARRY LUMLEY | 134 | 29 | 85 | 19 | - | 5 | 7965 | 487 | 3.67 | 0 | 6 |
| DARREN PANG | 81 | 27 | 35 | 7 | - | 0 | 4252 | 287 | 4.05 | 9 | 6 |
| LORNE CHABOT | 48 | 26 | 17 | 5 | - | 8 | 2940 | 88 | 1.83 | 0 | 0 |
| GARY SMITH | 51 | 24 | 15 | 8 | - | 5 | 2880 | 141 | 2.94 | 0 | 5 |
| EMILE FRANCIS | 73 | 24 | 43 | 6 | - | 1 | 4380 | 287 | 3.93 | 0 | 6 |
| PAUL GOODMAN | 52 | 23 | 20 | 9 | - | 6 | 3240 | 117 | 2.17 | 0 | 0 |
| FRANK BRIMSEK | 70 | 22 | 38 | 10 | - | 5 | 4200 | 244 | 3.49 | 0 | 2 |
| JIM HENRY | 60 | 21 | 31 | 8 | - | 0 | 3600 | 211 | 3.52 | 0 | 0 |
| DAVE DRYDEN | 68 | 21 | 23 | 8 | - | 4 | 3200 | 171 | 3.21 | 2 | 0 |
| CRISTOBAL HUET | 41 | 20 | 15 | - | 4 | 3 | 2350 | 99 | 2.53 | 0 | 2 |
| HUGH LEHMAN | 48 | 20 | 24 | 4 | - | 6 | 3047 | 136 | 2.68 | 0 | 0 |
| JACQUES CLOUTIER | 53 | 20 | 18 | 2 | - | 2 | 2581 | 136 | 3.16 | 0 | 10 |
| MIKE VEISOR | 62 | 20 | 24 | 15 | - | 3 | 3577 | 197 | 3.30 | 2 | 0 |
| STEVE PASSMORE | 73 | 19 | 32 | 10 | - | 1 | 3966 | 181 | 2.74 | 1 | 19 |
| GERRY DESJARDINS | 32 | 17 | 8 | 5 | - | 0 | 1817 | 78 | 2.57 | 1 | 6 |
| BERT GARDINER | 50 | 17 | 18 | 15 | - | 1 | 3020 | 180 | 3.58 | 0 | 0 |
| JIMMY WAITE | 58 | 14 | 23 | 7 | - | 2 | 2865 | 174 | 3.64 | 1 | 0 |
| DOMINIK HASEK | 25 | 13 | 4 | 2 | - | 1 | 1209 | 52 | 2.58 | 0 | 8 |
| BOB MASON | 41 | 13 | 18 | 8 | - | 0 | 2312 | 160 | 4.15 | 2 | 0 |
| PAUL BIBEAULT | 41 | 13 | 25 | 3 | - | 1 | 2460 | 170 | 4.15 | 0 | 2 |
| CHRIS TERRERI | 28 | 12 | 11 | 4 | - | 2 | 1651 | 68 | 2.47 | 1 | 2 |
| CRAIG ANDERSON | 56 | 12 | 29 | 2 | 4 | 2 | 3028 | 161 | 3.19 | 1 | 18 |
| WARREN SKORODENSKI | 32 | 12 | 11 | 4 | - | 2 | 1671 | 93 | 3.34 | 0 | 2 |
| HEC HIGHTON | 24 | 10 | 14 | 0 | - | 0 | 1440 | 108 | 4.50 | 0 | 0 |
| MICHAEL LEIGHTON | 42 | 8 | 21 | 10 | - | 3 | 2435 | 120 | 2.96 | 2 | 2 |
| MARK FITZPATRICK | 27 | 6 | 8 | 6 | - | 0 | 1403 | 64 | 2.74 | 1 | 8 |
| HANK BASSEN | 33 | 6 | 18 | 9 | - | 1 | 1980 | 105 | 3.18 | 0 | 2 |
| GREG MILLEN | 13 | 5 | 5 | 1 | - | 0 | 633 | 36 | 3.41 | 1 | 0 |
| PATRICK LALIME | 12 | 4 | 6 | - | 1 | 1 | 645 | 33 | 3.07 | 0 | 0 |
| ADAM MUNRO | 17 | 4 | 10 | 1 | 2 | 1 | 927 | 51 | 3.30 | 1 | 2 |
| JACK NORRIS | 10 | 3 | 3 | 0 | - | 1 | 434 | 32 | 4.42 | 0 | 0 |
| GILLES MELOCHE | 2 | 2 | 0 | 0 | - | 0 | 120 | 6 | 3.00 | 0 | 0 |
| DOUG STEVENSON | 4 | 2 | 2 | 0 | - | 0 | 240 | 19 | 4.75 | 0 | 0 |
| DOUG JACKSON | 6 | 2 | 3 | 1 | - | 0 | 360 | 42 | 7.00 | 0 | 0 |
| MICHEL DUMAS | 8 | 2 | 1 | 2 | - | 0* | 362 | 24 | 3.98 | 1 | 0 |
| BOB JANECKY | 8 | 2 | 3 | 1 | - | 0 | 412 | 28 | 4.08 | 0 | 2 |
| ROBBIE TALLAS | 12 | 2 | 7 | 0 | - | 0 | 627 | 35 | 3.35 | 0 | 0 |
| GILLES VILLEMURE | 21 | 2 | 11 | 6 | - | 0 | 1109 | 85 | 4.60 | 0 | 0 |
| SEBASTIEN CARON | 1 | 1 | 0 | - | 0 | 0 | 60 | 1 | 1.00 | 0 | 0 |
| RAY LE BLANC | 1 | 1 | 0 | 0 | - | 0 | 60 | 1 | 1.00 | 0 | 0 |
| BILL DICKIE | 1 | 1 | 0 | 0 | - | 0 | 60 | 3 | 3.00 | 0 | 0 |
| MARC LAMOTHE | 2 | 1 | 1 | 0 | - | 0 | 116 | 10 | 5.17 | 0 | 0 |
| ED JOHNSTON | 4 | 1 | 3 | 0 | - | 0 | 240 | 17 | 4.25 | 0 | 0 |
| ANDREI TREFILOV | 7 | 1 | 5 | 0 | - | 0 | 324 | 21 | 3.88 | 0 | 0 |
| MARCEL PELLETIER | 6 | 1 | 5 | 0 | - | 0 | 355 | 29 | 4.90 | 0 | 2 |
| BRIAN BOUCHER | 15 | 1 | 10 | - | 3 | 1 | 827 | 45 | 3.26 | 0 | 0 |
| ANTTI NIEMI | 3 | 1 | 1 | - | 1 | 0 | 141 | 8 | 3.40 | 0 | 0 |
| COREY CRAWFORD | 7 | 1 | 2 | - | 1 | 1 | 310 | 13 | 2.51 | 0 | 0 |
| RAY FREDERICK | 5 | 0 | 4 | 1 | - | 0 | 300 | 22 | 4.40 | 0 | 0 |
| MATT UNDERHILL | 1 | 0 | 1 | 0 | - | 0 | 61 | 4 | 3.93 | 0 | 0 |
| RALPH ALMAS | 1 | 0 | 1 | 0 | - | 0 | 60 | 5 | 5.00 | 0 | 0 |
| WILF CUDE | 1 | 0 | 1 | 0 | - | 0 | 41 | 9 | 13.17 | 0 | 0 |
| KENNETH BROWN | 1 | 0 | 0 | 0 | - | 0 | 18 | 1 | 3.33 | 0 | 0 |
| MOE ROBERTS | 1 | 0 | 0 | 0 | - | 0 | 20 | 0 | 0.00 | 0 | 0 |
| CHRISTIAN SOUCY | 1 | 0 | 0 | 0 | - | 0 | 3 | 0 | 0.00 | 0 | 0 |
| CHRIS CLIFFORD | 2 | 0 | 0 | 0 | - | 0 | 24 | 0 | 0.00 | 0 | 0 |
| JOHN GELINEAU | 2 | 0 | 2 | 0 | - | 0 | 120 | 18 | 9.00 | 0 | 0 |
| JEAN MAROIS | 2 | 0 | 2 | 0 | - | 0 | 120 | 11 | 5.50 | 0 | 0 |
| MICHEL LAROCQUE | 3 | 0 | 2 | 0 | - | 0 | 152 | 9 | 3.55 | 0 | 0 |
| EMPTY NET GOALS | | | | | | | 203 | | | | |
| TOTALS | 5,625 | 2,303 | 2,461 | 814 | 40 | 386 | 339,963 | 16,936 | 2.99 | 106 | 630 |

HISTORY

MINORS



Handwritten signature



ROCKFORD ICEHOGS DIRECTORY

CLUB INFORMATION

Founded: 1999
 Home Arena: Rockford MetroCentre
 Address: 300 Elm St., Rockford, Ill., 61101
 Phone: 815.986.6465
 Fax: 815.963.0974
 Web Site: icehogs.com
 Colonial Cup (UHL): 2007
 2008-09 Record: 40-34-6
 2008-09 Finish: 4th West Division
 2008-09 Playoffs: West Division Semifinals
 Def. by Milwaukee, 4-0



2009-2010 STAFF DIRECTORY MANAGEMENT

GM of Minor League Affiliates/President..... Mark Bernard
 Vice President of Corporate Partnerships..... Doug Mark
 Vice President of Ticket Sales..... Jason Dawbin
 Vice President of Communications..... Mike Peck

HOCKEY OPERATIONS

Head Coach..... Bill Peters
 Assistant Coach..... Ted Dent
 Head Athletic Trainer..... D.J. Jones, MS, ATC
 Head Equipment Manager..... Russ Holden
 Assistant Equipment Manager..... Tim Clive
 Strength and Conditioning Coach..... Jared Schomburg

BUSINESS OPERATIONS

Merchandise Director..... Jennifer Johnson
 Dir. of Season Ticket Retention..... Andrew Wright
 Director of Communications..... Chris Etheridge
 Dir. of Game Ops. & Corporate Comm. Executive..... Ben Boese
 Video Service Manager..... Samantha Henwood
 Corporate Partnership & Premium Seating Exec. .. Chandler Hess
 .. Jon Thorsen
 Season Ticket Sales Executive..... Ryan Woodrow
 Ticket Sales Executive..... Travis Gortman
 .. Josh Rusnak
 Inside Sales Representative..... Shannon Pyrz

PARKING

There is a \$5 fee for parking in the garage between Court and Church streets on Chestnut for all Rockford IceHogs games. For premium games, a \$5 fee will also be applied at many of the other Event Parking Lots.

DIRECTIONS TO METROCENTRE

FROM BELLOIT (NORTH): Follow I-90 East (portions toll) to the East State Street exit (East Business U.S. 20) and follow it for about seven miles into downtown Rockford. Cross the Rock River and take a left at Church Street, which will be the second light. Look for the MetroCentre on the left side of the street. Parking is available in the deck opposite the MetroCentre.

FROM FREEPORT (WEST): From U.S. 20, follow Business U.S. 20 (West State Street) into Rockford. Turn right on Church Street and look for the MetroCentre on the left side of the street. Parking is available in the deck opposite the MetroCentre.

FROM THE CHICAGO AREA (EAST): Follow I-90 West (Northwest Tollway) to Bypass U.S. 20 West (towards Freeport). Follow the U.S. 20 for about seven miles to the North Main Street exit. Once you reach downtown Rockford, turn left on West State Street and left again on Church Street. Parking is available in the deck opposite the MetroCentre.

FROM ROCHELLE (SOUTH): Take Ill. 251 (11th Street) north into Rockford. Turn left on Charles Street, which will become Jefferson Street. Cross the Rock River and turn left on Church Street in two blocks. Parking is available in the deck opposite the MetroCentre.

ICEHOGS COACHING STAFF



BILL PETERS **HEAD COACH**

Bill Peters enters his second season as the Rockford IceHogs' head coach after being named the eighth head coach in franchise history on August 1, 2008.

In his first professional coaching season, Peters continued the Blackhawks organization's institutional success as the IceHogs posted another 40-win season and earned a berth in the Calder Cup Playoffs for the second straight year.

Prior to joining the IceHogs, Peters achieved great success at the junior hockey level. Peters spent three years as the bench boss for the Western Hockey League's Spokane Chiefs, leading the team to the 2008 Memorial Cup Championship, the highest award for a team in Canadian junior hockey. That

season, Spokane tied a franchise record with 50 wins and set another franchise mark with 107 points.

In his three seasons with as Chiefs head coach, Peters finished third on the franchise's all-time coaching list with 111 wins in just 216 games. Under his leadership, the Chiefs improved in wins and points each season, including a 14-win and 27-point jump between 2006-07 and 2007-08.

In July 2008, the 43-year-old was named the head coach of the Under-18 Canadian National Team, leading Canada's sweep of the 2008 Ivan Hlinka Memorial Tournament. Canada beat Russia 6-3 on Aug. 16, 2008 in the Gold Medal Game after outscoring their opponents 19-8 in the primary round.

The Three Hills, Alberta native started his hockey operations career as a scout with the Spokane Chiefs before joining the Chiefs' coaching staff before the 1999-2000 season under then-head coach Mike Babcock. After three years with the University of Lethbridge (2002-05), Peters returned to Spokane as head coach.

Peters and his wife, Denise, have two children, Aleze and Ayden.



TED DENT **ASSISTANT COACH**

Ted Dent enters his third season with the Rockford IceHogs and his fourth as the assistant coach for the Blackhawks' AHL Affiliate. Working alongside head coaches Mike Haviland and Bill Peters in Norfolk and Rockford, Dent was instrumental in developing 23 players who graduated to the NHL from Rockford over the past two seasons. Since Dent joined the Blackhawks organization, Chicago's AHL affiliates have compiled a record of 134-82-10-14 and qualified for the Calder Cup Playoffs every season.

Prior to joining the organization, Dent held several other positions in various levels of professional hockey. Dent worked with the Washington Capitals as the team's video coordinator (1999-2004), preparing and breaking down video for upcoming contests. Dent served as the assistant coach of the ECHL's Trenton Titans (2004-05) before being named head coach of the league's Columbia Inferno (2005-06).

The Toronto native played professional hockey for parts of four seasons (1992-95, '96-97). During the 1993-94 season – his best campaign – the centerman tallied 84 points (30 goals and 54 assists) in 67 games with the ECHL's Johnstown Chiefs. In 194 career professional contests, Dent registered 198 total points (69 goals, 129 assists).

Dent played college hockey at St. Lawrence University, graduating with a B.S. in Sports Management in 1992. During his time at St. Lawrence, the Saints won the two ECAC Championships (1989 and 1992), advancing to the NCAA Tournament both times.

Dent and his wife, Katherine, have three children: Dylan, Morgan and Paige and reside in Roscoe.

2008-09 REGULAR SEASON STATS

| # | Player | GP | G | A | PTS | +/- | PIM | PP | SH | S | S% |
|----|--------------------------|----|-----|-----|-----|-----|------|----|----|------|-------|
| 56 | Tim Brent | 64 | 20 | 42 | 62 | -5 | 59 | 5 | 4 | 151 | 0.132 |
| 9 | Pascal Pelletier | 71 | 29 | 26 | 55 | -6 | 45 | 8 | 0 | 204 | 0.142 |
| 20 | Petri Kontiola | 61 | 15 | 38 | 53 | 3 | 22 | 7 | 1 | 114 | 0.132 |
| 12 | Jack Skille | 58 | 20 | 25 | 45 | 10 | 56 | 8 | 1 | 214 | 0.093 |
| 4 | Danny Groulx | 80 | 6 | 34 | 40 | 18 | 58 | 2 | 0 | 202 | 0.030 |
| 7 | Evan Brophy | 79 | 16 | 23 | 39 | 14 | 65 | 4 | 0 | 137 | 0.117 |
| 37 | Rob Klinkhammer | 76 | 15 | 18 | 33 | 14 | 32 | 0 | 0 | 128 | 0.117 |
| 18 | Tim Hambly | 79 | 4 | 25 | 29 | 8 | 51 | 0 | 0 | 73 | 0.055 |
| 10 | Adam Pineault (total) | 70 | 10 | 16 | 26 | -6 | 52 | 4 | 0 | 174 | 0.057 |
| | SYR | 29 | 5 | 7 | 12 | -5 | 36 | 3 | 0 | 88 | 0.057 |
| | RFD | 41 | 5 | 9 | 14 | -1 | 16 | 1 | 0 | 86 | 0.058 |
| 15 | Pete MacArthur | 64 | 14 | 11 | 25 | -3 | 27 | 2 | 0 | 149 | 0.094 |
| 33 | Mike Radja | 57 | 11 | 12 | 23 | 8 | 20 | 1 | 0 | 97 | 0.113 |
| 28 | Jake Dowell | 75 | 6 | 14 | 20 | 4 | 128 | 1 | 2 | 87 | 0.069 |
| 26 | Niklas Hjalmarsson | 52 | 2 | 16 | 18 | 12 | 53 | 2 | 0 | 57 | 0.035 |
| 40 | Tyler Mosienko (total) | 24 | 5 | 10 | 15 | 4 | 4 | 4 | 0 | 34 | 0.147 |
| 17 | Bryan Bickell | 42 | 6 | 8 | 14 | 8 | 60 | 0 | 0 | 74 | 0.081 |
| 23 | Adam Hobson | 41 | 5 | 9 | 14 | 7 | 50 | 0 | 0 | 45 | 0.111 |
| 3 | Jimmy Sharrow (total) | 67 | 4 | 10 | 14 | 15 | 44 | 1 | 0 | 79 | 0.051 |
| | MTB | 17 | 1 | 5 | 6 | 4 | 4 | 1 | 0 | 19 | 0.053 |
| | RFD | 50 | 3 | 5 | 8 | 11 | 40 | 0 | 0 | 60 | 0.050 |
| 16 | Nathan Davis | 49 | 5 | 7 | 12 | -12 | 16 | 2 | 0 | 51 | 0.098 |
| 14 | Dan Bertram | 56 | 4 | 6 | 10 | 5 | 63 | 0 | 0 | 47 | 0.085 |
| 15 | Michael Blunden | 37 | 3 | 7 | 10 | -1 | 42 | 2 | 0 | 89 | 0.034 |
| 6 | Jordan Hendry | 53 | 3 | 6 | 9 | 4 | 45 | 0 | 0 | 73 | 0.041 |
| 22 | Troy Brouwer | 5 | 2 | 6 | 8 | 4 | 20 | 1 | 0 | 13 | 0.154 |
| 39 | Andrew Archer | 36 | 2 | 6 | 8 | 4 | 92 | 0 | 0 | 23 | 0.087 |
| 21 | Logan Stephenson (total) | 60 | 2 | 5 | 7 | -7 | 92 | 1 | 0 | 37 | 0.054 |
| | SA | 19 | 1 | 1 | 2 | -11 | 40 | 1 | 0 | 9 | 0.111 |
| | IOW | 25 | 0 | 2 | 2 | 3 | 21 | 0 | 0 | 11 | 0.000 |
| | RFD | 16 | 1 | 2 | 3 | 1 | 31 | 0 | 0 | 17 | 0.059 |
| 5 | Mike Brennan | 64 | 0 | 6 | 6 | -5 | 77 | 0 | 0 | 35 | 0.000 |
| 25 | Cam Barker | 7 | 3 | 2 | 5 | 3 | 6 | 1 | 0 | 21 | 0.143 |
| 43 | James Wisniewski | 2 | 3 | 1 | 4 | 4 | 0 | 1 | 0 | 5 | 0.600 |
| 27 | Jean-Claude Sawyer | 19 | 3 | 1 | 4 | -1 | 19 | 1 | 0 | 27 | 0.111 |
| 21 | Judd Blackwater | 9 | 3 | 0 | 3 | -1 | 9 | 2 | 0 | 9 | 0.333 |
| 11 | Brian Connelly | 9 | 1 | 2 | 3 | -2 | 6 | 1 | 0 | 6 | 0.167 |
| 19 | Adam Berti | 10 | 1 | 2 | 3 | 2 | 5 | 1 | 0 | 4 | 0.250 |
| 20 | Akim Aliu | 5 | 2 | 0 | 2 | -1 | 14 | 1 | 0 | 9 | 0.222 |
| 11 | Doug Janik | 4 | 0 | 2 | 2 | 2 | 4 | 0 | 0 | 4 | 0.000 |
| 22 | Joe Charlebois | 13 | 0 | 2 | 2 | 0 | 15 | 0 | 0 | 5 | 0.000 |
| 38 | Jeff Christian | 5 | 1 | 0 | 1 | 1 | 4 | 0 | 0 | 4 | 0.250 |
| 12 | Jason Lepine | 1 | 0 | 1 | 1 | 2 | 2 | 0 | 0 | 1 | 0.000 |
| 2 | Aaron Johnson | 2 | 0 | 1 | 1 | 0 | 4 | 0 | 0 | 3 | 0.000 |
| 24 | Brennan Turner | 3 | 0 | 1 | 1 | 1 | 5 | 0 | 0 | 0 | 0.000 |
| 29 | Corey Crawford | 47 | 0 | 1 | 1 | 0 | 4 | 0 | 0 | 0 | 0.000 |
| 11 | Scott Sheppard | 1 | 0 | 0 | 0 | -1 | 0 | 0 | 0 | 1 | 0.000 |
| 39 | Kyle Beach | 2 | 0 | 0 | 0 | 0 | 15 | 0 | 0 | 4 | 0.000 |
| 30 | Joe Fallon | 2 | 0 | 0 | 0 | 0 | 0 | 0 | 0 | 0 | 0.000 |
| 32 | Sean McMorrow | 25 | 0 | 0 | 0 | 0 | 141 | 0 | 0 | 3 | 0.000 |
| 31 | Antti Niemi | 38 | 0 | 0 | 0 | 0 | 4 | 0 | 0 | 0 | 0.000 |
| | BENCH | 80 | 11 | | | | 32 | | | 11 | |
| | TOTALS | 80 | 229 | 384 | 602 | 115 | 1459 | 57 | 8 | 2370 | 0.092 |


| # | Goalie | GP | MINS | W | L | SOL | SO | GA | GAA | Svs | SV% |
|----|----------------|----|------|----|----|-----|----|-----|------|------|-------|
| 30 | Joe Fallon | 2 | 63 | 0 | 0 | 0 | 0 | 1 | 0.95 | 16 | 0.941 |
| 31 | Antti Niemi | 38 | 2095 | 18 | 14 | 3 | 2 | 85 | 2.43 | 890 | 0.913 |
| 29 | Corey Crawford | 47 | 2686 | 22 | 20 | 3 | 2 | 116 | 2.59 | 1286 | 0.917 |
| | TOTALS | 80 | 4844 | 40 | 34 | 6 | 4 | 202 | 2.50 | 2192 | 0.916 |

MINORS



2009-10 SCHEDULE

| DATE | TIME | OPPONENT | DATE | TIME | OPPONENT |
|-------|---------|------------------------|-------|----------|------------------------|
| 10/04 | 3:00 PM | @Peoria Rivermen | 01/08 | 7:30 PM | @Houston Aeros |
| 10/09 | 6:30 PM | @Hamilton Bulldogs | 01/09 | 7:00 PM | @San Antonio Rampage |
| 10/10 | 6:30 PM | @Lake Erie Monsters | 01/10 | 4:00 PM | @Houston Aeros |
| 10/11 | 3:00 PM | @Toronto Marlies | 01/13 | 7:05 PM | Houston Aeros |
| 10/14 | 7:00 PM | @Chicago Wolves | 01/15 | 7:05 PM | Houston Aeros |
| 10/16 | 7:05 PM | Chicago Wolves | 01/16 | 7:00 PM | @Peoria Rivermen |
| 10/17 | 7:05 PM | Peoria Rivermen | 01/17 | 3:00 PM | @Grand Rapids Griffins |
| 10/21 | 7:00 PM | @Peoria Rivermen | 01/22 | 7:00 PM | @Peoria Rivermen |
| 10/23 | 7:05 PM | Milwaukee Admirals | 01/23 | 7:05 PM | Grand Rapids Griffins |
| 10/24 | 7:00 PM | @Peoria Rivermen | 01/27 | 7:05 PM | Hamilton Bulldogs |
| 10/28 | 7:00 PM | @Chicago Wolves | 01/29 | 7:05 PM | Peoria Rivermen |
| 10/30 | 7:00 PM | @Milwaukee Admirals | 01/30 | 6:00 PM | @Grand Rapids Griffins |
| 10/31 | 7:05 PM | Milwaukee Admirals | 02/03 | 7:05 PM | Grand Rapids Griffins |
| 11/01 | 5:00 PM | @Chicago Wolves | 02/05 | 6:30 PM | @Lake Erie Monsters |
| 11/04 | 7:05 PM | San Antonio Rampage | 02/06 | 12:00 PM | @Lake Erie Monsters |
| 11/06 | 9:30 PM | @Abbotsford Heat | 02/12 | 7:00 PM | @Milwaukee Admirals |
| 11/07 | 8:00 PM | @Abbotsford Heat | 02/13 | 7:05 PM | Milwaukee Admirals |
| 11/13 | 7:05 PM | Texas Stars | 02/15 | 2:05 PM | Grand Rapids Griffins |
| 11/14 | 7:05 PM | Abbotsford Heat | 02/19 | 7:05 PM | San Antonio Rampage |
| 11/18 | 7:05 PM | Texas Stars | 02/20 | 7:05 PM | San Antonio Rampage |
| 11/20 | 7:05 PM | Chicago Wolves | 02/21 | 4:00 PM | @Milwaukee Admirals |
| 11/21 | 7:05 PM | Texas Stars | 02/25 | 7:00 PM | @Milwaukee Admirals |
| 11/25 | 7:05 PM | Manitoba Moose | 02/27 | 7:05 PM | Peoria Rivermen |
| 11/27 | 6:00 PM | @Grand Rapids Griffins | 02/28 | 3:00 PM | @Chicago Wolves |
| 11/28 | 7:05 PM | Abbotsford Heat | 03/03 | 7:05 PM | Lake Erie Monsters |
| 12/02 | 7:05 PM | Chicago Wolves | 03/05 | 7:30 PM | @Texas Stars |
| 12/04 | 6:00 PM | @Grand Rapids Griffins | 03/06 | 7:00 PM | @San Antonio Rampage |
| 12/05 | 7:05 PM | Lake Erie Monsters | 03/07 | 3:00 PM | @San Antonio Rampage |
| 12/06 | 4:05 PM | Manitoba Moose | 03/12 | 7:30 PM | @Manitoba Moose |
| 12/11 | 7:30 PM | @Texas Stars | 03/13 | 7:30 PM | @Manitoba Moose |
| 12/12 | 7:00 PM | @Texas Stars | 03/14 | 5:05 PM | Houston Aeros |
| 12/13 | 4:00 PM | @Houston Aeros | 03/19 | 7:05 PM | Peoria Rivermen |
| 12/18 | 7:05 PM | Chicago Wolves | 03/20 | 7:05 PM | Texas Stars |
| 12/19 | 7:05 PM | San Antonio Rampage | 03/26 | 7:05 PM | Peoria Rivermen |
| 12/26 | 7:05 PM | Milwaukee Admirals | 03/27 | 7:05 PM | Chicago Wolves |
| 12/27 | 3:00 PM | @Chicago Wolves | 04/02 | 7:05 PM | Lake Erie Monsters |
| 12/29 | 7:00 PM | @Milwaukee Admirals | 04/03 | 7:05 PM | Milwaukee Admirals |
| 12/31 | 7:05 PM | Houston Aeros | 04/06 | 7:00 PM | @Houston Aeros |
| 01/02 | 7:05 PM | Grand Rapids Griffins | 04/09 | 7:30 PM | @Texas Stars |
| 01/06 | 7:05 PM | Toronto Marlies | 04/10 | 7:00 PM | @San Antonio Rampage |



ANTTI NIEMI

MINORS



TOLEDO WALLEYE DIRECTORY

CLUB INFORMATION

Founded: 2009
 Home Arena: Lucas County Downtown Arena (7,500)
 Address: 401 Jefferson Ave, Toledo, OH 43604
 Phone: 419.725.9255
 Fax: 419.725.4368
 Web Site: toledowalleye.com

2009-2010 STAFF DIRECTORY

FRONT OFFICE STAFF

President/General Manager Joe Napoli
 Assistant GM/Dir. of Marketing, Advertising & Sales Scott Jeffer
 Assistant GM/Dir. of Corporate Partnerships Neil Neukam
 Assistant GM/Ticket Sales & Operations Erik Ibsen
 Head Coach/Dir. of Hockey Operations Nick Vitucci
 Chief Financial Officer Pam Alspach
 Office Manager Carol Hamilton
 Executive Asst. to President/GM Tracy Evans

COACHING STAFF

Head Coach Nick Vitucci
 Assistant Coach Dan Watson
 Craig Furstenuau
 Athletic Trainer Brad Fredrick
 Equipment Manager Dave Aleo

MARKETING & COMMUNICATIONS

Director of Public & Media Relations/Broadcasting Jason Griffin
 Manager, Online Marketing & Ticket Sales Nathan Steinmetz
 Manager, Video Board & TV Production Mike Ramirez
 Manager of Promotions JaMay Edwards
 Assistant Manager of Promotions Bethany Couts
 Graphic Designer Dan Royer

CORPORATE PARTNERSHIPS

Director, Corporate Partnership Development Todd Yunker
 Corporate Sales Associate Ed Sintic
 Corporate Sales Coordinator Megan Hunyor

CORPORATE PARTNERSHIPS

Director of Ticket Sales Brian Perkins
 Manager of Box Office Sales & Services Justin Morelli
 Season Ticket & Group Sales Associate Adam Haman
 Robert Rice
 Sean Walton
 Season Ticket Service Coordinator Jessica Alen

ACCOUNTING

Accounting Manager Sheri Kelly
 Brian Leverenz

WALLEYE SOUVENIRS

Director of Merchandise and Licensing Craig Katz
 Assistant Manager, Souvenir Sales & Services Heidi Srock



DIRECTIONS TO LCDA

FROM THE NORTH: I-75 south to I-280. Exit 10-B (Summit Street). Follow Summit St. to downtown. Seagate Centre is on your right just past Jefferson Ave.

FROM THE SOUTH: Take I-75 north to exit 201-B (downtown). Merge right, then turn left on Erie St. Head to Washington St. Take a right. Go three blocks, turn left at St. Clair St. Seagate Centre is ahead with parking entrance on Monroe St.

FROM THE EAST: Take I-80/90 (Ohio Turnpike). Exit at gate 4-A (I-75 North). Continue north to exit 201-B (Erie St.). Merge to far right hand lane. Take a right at Washington Street, head 3 blocks to St. Clair St., turn left. You will see Seagate Centre with parking lot entrance on Monroe St.

FROM THE WEST: Same as above, taking I-80/90 east to I-75 north.

PARKING

Parking is in a parking garage under the Seagate Centre. Entrance is on Summit St between Radisson and Riverview Inn. Additional parking is available in surrounding lots.

WALLEYE COACHING STAFF



NICK VITUCCI **HEAD COACH/DIRECTOR OF HOCKEY OPERATIONS**

A native of Welland, Ontario, Nick Vitucci has won a record five ECHL championships (four as a player and one as an assistant coach) and has been involved with the league as a player and coach every season since the league's inception.

Named the post-season Most Valuable Player twice (1989 & 1996), he played 14 seasons and is the ECHL career leader among goaltenders in games (479), minutes (27,291), wins (265), 20-win seasons (7), consecutive 30-win seasons (2), and consecutive 20-win seasons (4). Nick is also the ECHL post-season record holder in games among goaltenders (80), minutes (4,841), and wins (43).

Vitucci was named to the ECHL 15th Anniversary Team in 2003. Vitucci played in two ECHL All-Star Games and was named First Team All-ECHL in 1991-92 and 1997-98. Vitucci was named ECHL Goaltender of the Year in 1997-98. He was officially inducted into the ECHL Hall of Fame on January 23, 2008 in Stockton, CA in conjunction with the ECHL All-Star Game. It was the Hall-of-Fame's inaugural class.

Vitucci was head coach of the Toledo Storm from 2003-07 and was named ECHL Coach of the Year in 2004-05. His overall record as head coach of the Toledo Storm was 140-104-18. Prior to his work with the Storm, Vitucci was an Assistant Coach with the Greenville Grrrowl in the ECHL from 2000-2003.

Nick and his wife, Dawn, live in Temperance, MI with their son, Keegan (9).



DAN WATSON **ASSISTANT COACH**

Dan Watson is in his first season as Assistant Coach for the Toledo Walleye. The 30-year-old native of Glencoe, Ontario most recently worked at Puckmasters in Cleveland as Head Coach, teaching kids all the skills necessary for hockey (one-on-one training). Puckmasters is a synthetic ice surface suitable for all-year training.

Watson played three seasons with the Sarnia Sting (OHL) and appeared in 202 consecutive games. He was named the 1998-99 Scholastic Player of the Year at Sarnia and the 1999-00 Defensive Player of the Year (Sarnia). Watson also played in the 1998-99 OHL All-Star Game.

Watson signed as free agent with the Columbus Blue Jackets (May of 2000) and played seven professional seasons in the AHL, UHL, and ECHL. His career statistics include 447 games played, 23 goals, 66 assists, and 394 penalty minutes.

Watson was named the 2004-05 Defensive Player of the Year (Long Beach Ice Dogs, ECHL) and was Captain in Long Beach for 2004-05 and 2005-06 seasons.

Dan is married (Kim) and has a daughter (Kenzi) and they live in North Ridgeville, OH.



CRAIG FURSTENAU **ASSISTANT COACH**

Craig Furstenuau started his coaching career as an assistant at Grosse Ile High School in 1998. After one season, he committed to Oakland University as a player, where he served as team captain until 2001. After his playing days were through, Craig joined the Oakland coaching staff as an assistant in 2002. Halfway through the 2002-03 season, Craig was named Head Coach of the Grizzlies.

In three years at Oakland University, his team compiled a record of 77-15-6. In that time span, he won two regular season titles, two playoff titles, one national title, and one national runner up. He currently has multiple school records for wins in a season (30), wins in a row (20), games without a loss (23), best single season record (30-3-3) and overall best win percentage (.875). In 2004, he was Central Region coach of the Year and a Team USA coaching candidate for the World University games.

He left Oakland University to pursue other coaching endeavors and ended up in the storied Little Caesars organization where he coached from 2006-09. In the three years under his leadership, Little Caesars won eight tournaments, were back-to-back-to-back state finalists (winning two of the three), a national quarter finalists, and national champions at the Midget level in 2008.

2009-10 SCHEDULE



OCTOBER

| Sun | Mon | Tues | Wed | Thurs | Fri | Sat |
|-------------------|-----|------|-----|-----------|-------------------|-------------------|
| | | | | 1 | 2 | 3 |
| 4 | 5 | 6 | 7 | 8 | 9 | 10 CIN 7:00 |
| 11 PHI 4:00 | 12 | 13 | 14 | 15 | 16 FLA 7:00 | 17 FLA 7:00 |
| 18 FLA TBD | 19 | 20 | 21 | 22 | 23 RDG 7:00 | 24 TRN 7:00 |
| 25 | 26 | 27 | 28 | 29 RDG | 30 | 31 KAL |



NOVEMBER

| Sun | Mon | Tues | Wed | Thurs | Fri | Sat |
|------------------|-----|------|-----------------|-------|-------------------|------------------|
| 1 | 2 | 3 | 4 KAL TBD | 5 | 6 CIN | 7 CIN 7:00 |
| 8 | 9 | 10 | 11 FLA | 12 | 13 FLA | 14 FLA |
| 15 | 16 | 17 | 18 | 19 | 20 CIN 7:00 | 21 |
| 22 CIN TBD | 23 | 24 | 25 | 26 | 27 FLA 7:00 | 28 SC 7:00 |
| 29 SC TBD | 30 | | | | | |



DECEMBER

| Sun | Mon | Tues | Wed | Thurs | Fri | Sat |
|------------------|-----|-----------|------------------|-----------|------------------|-------------------|
| | | 1 | 2 FLA 7:00 | 3 | 4 KAL 7:00 | 5 KAL 7:00 |
| 6 WHL | 7 | 8 | 9 WHL 7:00 | 10 | 11 KAL | 12 ELM 7:00 |
| 13 ELM TBD | 14 | 15 CIN | 16 | 17 | 18 JHN | 19 JHN 7:00 |
| 20 | 21 | 22 | 23 | 24 | 25 | 26 CIN |
| 27 JHN TBD | 28 | 29 | 30 | 31 WHL | | |



JANUARY

| Sun | Mon | Tues | Wed | Thurs | Fri | Sat |
|------------------|-----|------|-----|-------|-------------------|-------------------|
| | | | | | 1 KAL 7:00 | 2 KAL |
| 3 | 4 | 5 | 6 | 7 | 8 TRN 7:00 | 9 TRN 7:00 |
| 10 CHA TBD | 11 | 12 | 13 | 14 | 15 WHL | 16 CIN |
| 17 JST TBD | 18 | 19 | 20 | 21 | 22 ELM 7:00 | 23 ELM 7:00 |
| 24 KAL | 25 | 26 | 27 | 28 | 29 | 30 JHN |
| 31 ELM | | | | | | |



FEBRUARY

| Sun | Mon | Tues | Wed | Thurs | Fri | Sat |
|-----------|-----|------|-----------|----------|-------------------|-------------------|
| | 1 | 2 | 3 | 4 CHA | 5 GWN | 6 GWN |
| 7 | 8 | 9 | 10 | 11 | 12 CIN 7:00 | 13 KAL 7:00 |
| 14 KAL | 15 | 16 | 17 CIN | 18 | 19 CHA | 20 SC |
| 21 SC | 22 | 23 | 24 | 25 | 26 JHN | 27 GWT 7:00 |
| 28 | | | | | | |



MARCH/APRIL

| Sun | Mon | Tues | Wed | Thurs | Fri | Sat |
|------------------|-----|------|-----------|-------|-------------------|-------------------|
| | 1 | 2 | 3 | 4 | 5 TRN 7:00 | 6 CHA 7:00 |
| 7 CHA TBD | 8 | 9 | 10 TRN | 11 | 12 TRN | 13 RDG |
| 14 | 15 | 16 | 17 | 18 | 19 CIN 7:00 | 20 CIN |
| 21 WHL | 22 | 23 | 24 | 25 | 26 JHN | 27 WHL 7:00 |
| 28 KAL TBD | 29 | 30 | 31 JHN | 1 | 2 KAL | 3 KAL |

PRESEASON ■ HOME ■ AWAY ■

- CHA Charlotte Checkers
- CIN Cincinnati Cyclones
- ELM Elmira Jackals
- FLA Florida Everblades
- GWN Gwinnett Gladiators
- JHN Johnstown Chiefs
- KAL Kalamazoo Wings
- RDG Reading Royals
- SC South Carolina Stingrays
- TRN Trenton Titans
- WHL Wheeling Nailers

All game times and game dates are subject to change.

Visit the Walleye Online at
TOLEDOWALLEYE.COM

For More Ticket Information Call
419-725-WALL
9 2 5 5

NATIONAL HOCKEY LEAGUE

Roberto Luongo
51



2008-09 NHL STANDINGS

2008-09 NHL REGULAR SEASON STANDINGS

EASTERN CONFERENCE

ATLANTIC DIVISION

| | GP | W | L | OT | GF | GA | PTS |
|--------------|----|----|----|----|-----|-----|-----|
| NEW JERSEY | 82 | 51 | 27 | 4 | 244 | 209 | 106 |
| PITTSBURGH | 82 | 45 | 28 | 9 | 264 | 239 | 99 |
| PHILADELPHIA | 82 | 44 | 27 | 11 | 264 | 238 | 99 |
| NY RANGERS | 82 | 43 | 30 | 9 | 210 | 218 | 95 |
| NY ISLANDERS | 82 | 26 | 47 | 9 | 201 | 279 | 61 |

NORTHEAST DIVISION

| | GP | W | L | OT | GF | GA | PTS |
|----------|----|----|----|----|-----|-----|-----|
| BOSTON | 82 | 53 | 19 | 10 | 274 | 196 | 116 |
| MONTREAL | 82 | 41 | 30 | 11 | 249 | 247 | 93 |
| BUFFALO | 82 | 41 | 32 | 9 | 250 | 234 | 91 |
| OTTAWA | 82 | 36 | 35 | 11 | 217 | 237 | 83 |
| TORONTO | 82 | 34 | 35 | 13 | 250 | 293 | 81 |

SOUTHEAST DIVISION

| | GP | W | L | OT | GF | GA | PTS |
|------------|----|----|----|----|-----|-----|-----|
| WASHINGTON | 82 | 50 | 24 | 8 | 272 | 245 | 108 |
| CAROLINA | 82 | 45 | 30 | 7 | 239 | 226 | 97 |
| FLORIDA | 82 | 41 | 30 | 11 | 234 | 231 | 93 |
| ATLANTA | 82 | 35 | 41 | 6 | 257 | 280 | 76 |
| TAMPA BAY | 82 | 24 | 40 | 18 | 210 | 279 | 66 |

WESTERN CONFERENCE

CENTRAL DIVISION

| | GP | W | L | OT | GF | GA | PTS |
|-----------|----|----|----|----|-----|-----|-----|
| DETROIT | 82 | 51 | 21 | 10 | 295 | 244 | 112 |
| CHICAGO | 82 | 46 | 24 | 12 | 264 | 216 | 104 |
| ST. LOUIS | 82 | 41 | 31 | 10 | 233 | 233 | 92 |
| COLUMBUS | 82 | 41 | 31 | 10 | 226 | 230 | 92 |
| NASHVILLE | 82 | 40 | 34 | 8 | 213 | 233 | 88 |

NORTHWEST DIVISION

| | GP | W | L | OT | GF | GA | PTS |
|-----------|----|----|----|----|-----|-----|-----|
| VANCOUVER | 82 | 45 | 27 | 10 | 246 | 220 | 100 |
| CALGARY | 82 | 46 | 30 | 6 | 254 | 248 | 98 |
| MINNESOTA | 82 | 40 | 33 | 9 | 219 | 200 | 89 |
| EDMONTON | 82 | 38 | 35 | 9 | 234 | 248 | 85 |
| COLORADO | 82 | 32 | 45 | 5 | 199 | 257 | 69 |

PACIFIC DIVISION

| | GP | W | L | OT | GF | GA | PTS |
|-------------|----|----|----|----|-----|-----|-----|
| SAN JOSE | 82 | 53 | 18 | 11 | 257 | 204 | 117 |
| ANAHEIM | 82 | 42 | 33 | 7 | 245 | 238 | 91 |
| DALLAS | 82 | 36 | 35 | 11 | 230 | 257 | 83 |
| PHOENIX | 82 | 36 | 39 | 7 | 208 | 252 | 79 |
| LOS ANGELES | 82 | 34 | 37 | 11 | 207 | 234 | 79 |

2008-09 NHL REGULAR SEASON SCORING LEADERS

| PLAYER | TEAM | GP | G | A | PTS | +/- | PIM | PP | SH | GW | S | S% | TOI/AVG |
|--------------------|------|----|----|----|-----|-----|-----|----|----|----|-----|------|---------|
| EVGENI MALKIN | PIT | 82 | 35 | 78 | 113 | 17 | 80 | 14 | 2 | 4 | 290 | 12.1 | 22:31 |
| ALEXANDER OVECHKIN | WSH | 79 | 56 | 54 | 110 | 8 | 72 | 19 | 1 | 10 | 528 | 10.6 | 23:00 |
| SIDNEY CROSBY | PIT | 77 | 33 | 70 | 103 | 3 | 76 | 7 | 0 | 3 | 238 | 13.9 | 21:56 |
| PAVEL DATSYUK | DET | 81 | 32 | 65 | 97 | 34 | 22 | 11 | 1 | 3 | 248 | 12.9 | 19:12 |
| ZACH PARISE | NJ | 82 | 45 | 49 | 94 | 30 | 24 | 14 | 0 | 8 | 364 | 12.4 | 18:45 |
| ILYA KOVALCHUK | ATL | 79 | 43 | 48 | 91 | -12 | 50 | 12 | 0 | 6 | 275 | 15.6 | 21:48 |
| RYAN GETZLAF | ANA | 81 | 25 | 66 | 91 | 5 | 121 | 9 | 0 | 2 | 227 | 11.0 | 20:07 |
| JAROME IGINLA | CGY | 82 | 35 | 54 | 89 | -2 | 37 | 10 | 0 | 4 | 289 | 12.1 | 21:36 |
| MARC SAVARD | BOS | 82 | 25 | 63 | 88 | 25 | 70 | 9 | 0 | 5 | 213 | 11.7 | 19:32 |
| NICKLAS BACKSTROM | WSH | 82 | 22 | 66 | 88 | 16 | 46 | 14 | 0 | 1 | 174 | 12.6 | 19:56 |
| JOE THORNTON | SJ | 82 | 25 | 61 | 86 | 16 | 56 | 11 | 0 | 3 | 139 | 18.0 | 19:27 |
| JEFF CARTER | PHI | 82 | 46 | 38 | 84 | 23 | 68 | 13 | 4 | 12 | 342 | 13.5 | 20:57 |
| MIKE CAMMALLERI | CGY | 81 | 39 | 43 | 82 | -2 | 44 | 19 | 0 | 6 | 255 | 15.3 | 17:33 |
| DANIEL SEDIN | VAN | 82 | 31 | 51 | 82 | 24 | 36 | 9 | 0 | 7 | 285 | 10.9 | 18:47 |
| HENRIK SEDIN | VAN | 82 | 22 | 60 | 82 | 22 | 48 | 4 | 0 | 8 | 143 | 15.4 | 19:31 |
| MARTIN ST. LOUIS | TB | 82 | 30 | 50 | 80 | 4 | 14 | 8 | 2 | 3 | 262 | 11.5 | 21:17 |
| MIKE RICHARDS | PHI | 79 | 30 | 50 | 80 | 22 | 63 | 8 | 7 | 4 | 238 | 12.6 | 21:44 |
| RICK NASH | CBJ | 78 | 40 | 39 | 79 | 11 | 52 | 6 | 5 | 5 | 263 | 15.2 | 21:09 |
| ALEXANDER SEMIN | WSH | 62 | 34 | 45 | 79 | 25 | 77 | 8 | 0 | 8 | 223 | 15.2 | 19:14 |
| PATRIK ELIAS | NJ | 77 | 31 | 47 | 78 | 18 | 32 | 12 | 2 | 6 | 247 | 12.6 | 18:34 |
| MIKE RIBEIRO | DAL | 82 | 22 | 56 | 78 | -4 | 52 | 7 | 0 | 1 | 163 | 13.5 | 20:57 |
| MARTIN HAVLAT | CHI | 81 | 29 | 48 | 77 | 29 | 30 | 5 | 0 | 5 | 249 | 11.6 | 17:24 |
| RAY WHITNEY | CAR | 82 | 24 | 53 | 77 | 2 | 32 | 7 | 0 | 2 | 219 | 11.0 | 18:24 |
| VYACHESLAV KOZLOV | ATL | 82 | 26 | 50 | 76 | -14 | 44 | 12 | 0 | 3 | 165 | 15.8 | 17:14 |
| ERIC STAAL | CAR | 82 | 40 | 35 | 75 | 15 | 50 | 14 | 1 | 8 | 372 | 10.8 | 21:02 |
| SIMON GAGNE | PHI | 79 | 34 | 40 | 74 | 21 | 42 | 12 | 4 | 3 | 221 | 15.4 | 19:01 |
| DANIEL ALFREDSSON | OTT | 79 | 24 | 50 | 74 | 7 | 24 | 8 | 1 | 3 | 204 | 11.8 | 20:52 |
| JASON SPEZZA | OTT | 82 | 32 | 41 | 73 | -14 | 79 | 13 | 1 | 3 | 246 | 13.0 | 19:41 |

2008-09 NHL STANDINGS

2008-09 NHL INDIVIDUAL LEADERS

GOALS

| NAME | TEAM | GP | G |
|----------------|------|----|----|
| ALEX OVECHKIN | WSH | 79 | 56 |
| JEFF CARTER | PHI | 82 | 46 |
| ZACH PARISE | NJ | 82 | 45 |
| ILYA KOVALCHUK | ATL | 79 | 43 |
| RICH NASH | CBJ | 78 | 40 |
| ERIC STAAL | CAR | 82 | 40 |
| MARIAN HOSSA | DET | 74 | 40 |

ASSISTS

| NAME | TEAM | GP | A |
|-------------------|------|----|----|
| EVGENI MALKIN | PIT | 82 | 78 |
| SIDNEY CROSBY | PIT | 77 | 70 |
| RYAN GETZLAF | ANA | 81 | 66 |
| NICKLAS BACKSTROM | WSH | 82 | 66 |
| PAVEL DATSYUK | DET | 81 | 65 |

POWER PLAY GOALS

| NAME | TEAM | GP | PPG |
|-----------------|------|----|-----|
| THOMAS VANEK | BUF | 73 | 20 |
| ALEX OVECHKIN | WSH | 79 | 19 |
| MIKE CAMMALLERI | CGY | 81 | 19 |
| MIKE GREEN | WSH | 68 | 18 |
| TEEMU SELANNE | ANA | 65 | 16 |
| BRAD BOYES | STL | 82 | 16 |

SHORTHANDED GOALS

| NAME | TEAM | GP | SHG |
|----------------------|------------|-----------|----------|
| MIKE RICHARDS | PHI | 79 | 7 |
| PATRICK MARLEAU | SJ | 76 | 5 |
| RICK NASH | CBJ | 78 | 5 |
| JEFF CARTER | PHI | 82 | 4 |
| KRIS VERSTEEG | CHI | 78 | 4 |
| RADEK DVORAK | FLA | 81 | 4 |

POWER PLAY ASSISTS

| NAME | TEAM | GP | PPA |
|-------------------|------|----|-----|
| SIDNEY CROSBY | PIT | 77 | 33 |
| ANDREI MARKOV | MTL | 78 | 32 |
| VYACHESLAV KOZLOV | ATL | 82 | 31 |
| NICKLAS BACKSTROM | WSH | 82 | 28 |
| RYAN GETZLAF | ANA | 81 | 28 |

SHORTHANDED ASSISTS

| NAME | TEAM | GP | SHA |
|-------------------|------|----|-----|
| MARTY REASONER | ATL | 79 | 5 |
| SCOTT NIEDERMAYER | ANA | 82 | 4 |
| SIMON GAGNE | PHI | 79 | 4 |
| MATT CULLEN | CAR | 69 | 3 |
| SCOTT NICHOL | NSH | 43 | 3 |

POWER PLAY POINTS

| NAME | TEAM | GP | PPP |
|-------------------|------|----|-----|
| ALEX OVECHKIN | WSH | 79 | 46 |
| VYACHESLAV KOZLOV | ATL | 82 | 43 |
| NICKLAS BACKSTROM | WSH | 82 | 42 |
| EVGENI MALKIN | PIT | 82 | 41 |
| SIDNEY CROSBY | PIT | 77 | 40 |

SHORT HAND POINTS

| NAME | TEAM | GP | SHP |
|----------------------|------------|-----------|----------|
| MIKE RICHARDS | PHI | 79 | 9 |
| SIMON GAGNE | PHI | 79 | 8 |
| PATRICK MARLEAU | SJ | 76 | 7 |
| KRIS VERSTEEG | CHI | 78 | 7 |
| RICK NASH | CBJ | 78 | 6 |

GAME WINNING GOALS

| NAME | TEAM | GP | GWG |
|-----------------|------|----|-----|
| JEFF CARTER | PHI | 82 | 12 |
| BRAD BOYES | STL | 82 | 11 |
| PATRICK MARLEAU | SJ | 76 | 10 |
| ALEX OVECHKIN | WSH | 79 | 10 |
| PETR SYKORA | PIT | 76 | 10 |

SHOTS

| NAME | TEAM | GP | S |
|-------------------|------|----|-----|
| ALEX OVECHKIN | WSH | 79 | 528 |
| ERIC STAAL | CAR | 82 | 372 |
| ZACH PARISE | NJ | 82 | 364 |
| JEFF CARTER | PHI | 82 | 342 |
| HENRIK ZETTERBERG | DET | 77 | 309 |

SHOOTING PERCENTAGE

| NAME | TEAM | GP | S% |
|-----------------|------|----|------|
| RYAN MALONE | TB | 70 | 21.0 |
| LOUI ERIKSSON | DAL | 82 | 20.2 |
| KYLE WELLWOOD | VAN | 74 | 19.1 |
| THOMAS VANEK | BUF | 73 | 19.0 |
| ANDREW BRUNETTE | MIN | 80 | 18.6 |

PLUS/MINUS

| NAME | TEAM | GP | +/- |
|---------------------|------------|-----------|-----------|
| DAVID KREJCI | BOS | 82 | 37 |
| BLAKE WHEELER | BOS | 81 | 36 |
| PAVEL DATSYUK | DET | 81 | 34 |
| DUNCAN KEITH | CHI | 77 | 33 |
| TRAVIS ZAJAC | NJ | 82 | 33 |

NHL POSTSEASON AWARDS

HART MEMORIAL TROPHY

(Most Valuable Player)

Winner: Alex Ovechkin, Washington Capitals
Finalists: Pavel Datsyuk, Detroit Red Wings
Evgeni Malkin, Pittsburgh Penguins

ART ROSS TROPHY

(Scoring Leader)

Winner: Evgeni Malkin, Pittsburgh Penguins

MAURICE "ROCKET" RICHARD TROPHY

(Leading Goal Scorer)

Winner: Alex Ovechkin, Washington Capitals

CALDER MEMORIAL TROPHY

(Rookie of the Year)

Winner: Steve Mason, Columbus Blue Jackets
Finalists: **Kris Versteeg**, Chicago Blackhawks
Bobby Ryan, Anaheim Ducks

JAMES NORRIS MEMORIAL TROPHY

(Defensive Player of the Year)

Winner: Zdeno Chara, Boston Bruins
Finalists: Mike Green, Washington Capitals
Nicklas Lidstrom, Detroit Red Wings

VEZINA TROPHY

(Most Valuable Goaltender)

Winner: Tim Thomas, Boston Bruins
Finalists: Niklas Backstrom, Minnesota Wild
Steve Mason, Columbus Blue Jackets

LADY BYNG TROPHY

(Sportsmanship Award)

Winner: Pavel Datsyuk, Detroit Red Wings
Zach Parise, New Jersey Devils
Martin St. Louis, Tampa Bay Lightning

FRANK J. SELKE TROPHY

(Most Valuable Defensive Forward)

Winner: Pavel Datsyuk, Detroit Red Wings
Finalists: Ryan Kesler, Vancouver Canucks
Mike Richards, Philadelphia Flyers

CONN SMYTHE TROPHY

(Playoff Most Valuable Player)

Winner: Evgeni Malkin, Pittsburgh Penguins

JACK ADAMS AWARD

(Coach of the Year)

Winner: Claude Julien, Boston Bruins
Finalists: Todd McLellan, San Jose Sharks
Andy Murray, St. Louis Blues

LESTER B. PEARSON AWARD

(MVP as voted on by NHLPA)

Winner: Alex Ovechkin, Washington Capitals
Finalists: Pavel Datsyuk, Detroit Red Wings
Evgeni Malkin, Pittsburgh Penguins

BILL MASTERTSON MEMORIAL TROPHY

(Perseverance and Dedication Award)

Winner: Steve Sullivan, Nashville Predators
Finalists: Chris Chelios, Detroit Red Wings
Richard Zednik, Florida Panthers


KING CLANCY MEMORIAL TROPHY

(Humanitarian Contribution to Hockey)

Winner: Ethan Moreau, Edmonton Oilers

MARK MESSIER LEADERSHIP AWARD

Winner: Jarome Iginla, Calgary Flames



**KRIS
VERSTEEG**

2009 STANLEY CUP PLAYOFFS

STANLEY CUP FINALS



| | | |
|---|------------|---|
| 4 | Pittsburgh | 4 |
| 2 | Detroit | 3 |

CONF. FINALS



| | | |
|---|------------|---|
| 6 | Carolina | 0 |
| 4 | Pittsburgh | 4 |

| | | |
|---|---------|---|
| 1 | Detroit | 4 |
| 4 | Chicago | 1 |

CONF. SEMIFINALS

| | | |
|---|----------|---|
| 1 | Boston | 3 |
| 6 | Carolina | 4 |

| | | |
|---|------------|---|
| 3 | Washington | 3 |
| 4 | Pittsburgh | 4 |

| | | |
|---|---------|---|
| 1 | Detroit | 4 |
| 8 | Anaheim | 3 |

| | | |
|---|-----------|---|
| 3 | Vancouver | 2 |
| 4 | Chicago | 4 |

EASTERN CONFERENCE

WESTERN CONFERENCE

CONF. QUARTERFINALS

| | | |
|---|----------|---|
| 1 | Boston | 4 |
| 8 | Montreal | 0 |

| | | |
|---|------------|---|
| 3 | New Jersey | 3 |
| 6 | Carolina | 4 |

| | | |
|---|------------|---|
| 2 | Washington | 4 |
| 6 | NY Rangers | 3 |

| | | |
|---|--------------|---|
| 4 | Pittsburgh | 4 |
| 5 | Philadelphia | 2 |

| | | |
|---|----------|---|
| 2 | Detroit | 4 |
| 7 | Columbus | 0 |

| | | |
|---|----------|---|
| 1 | San Jose | 2 |
| 8 | Anaheim | 4 |

| | | |
|---|-----------|---|
| 3 | Vancouver | 4 |
| 6 | St. Louis | 0 |

| | | |
|---|---------|---|
| 4 | Chicago | 4 |
| 5 | Calgary | 2 |

2009 NHL DRAFT RECAP

| Round | Pick | Overall | Player | Drafted By |
|-------|------|---------|--------------------------|-------------------------------|
| 1 | 1 | 1 | John Tavares | NY Islanders |
| 1 | 2 | 2 | Victor Hedman | Tampa Bay |
| 1 | 3 | 3 | Matt Duchene | Colorado |
| 1 | 4 | 4 | Evander Kane | Atlanta |
| 1 | 5 | 5 | Brayden Schenn | Los Angeles |
| 1 | 6 | 6 | Oliver Ekman-Larsson | Phoenix |
| 1 | 7 | 7 | Nazem Kadri | Toronto |
| 1 | 8 | 8 | Scott Glennie | Dallas |
| 1 | 9 | 9 | Jared Cowen | Ottawa |
| 1 | 10 | 10 | Magnus Paajarvi-Svensson | Edmonton |
| 1 | 11 | 11 | Ryan Ellis | Nashville |
| 1 | 12 | 12 | Calvin De Haan | NY Islanders (from Minnesota) |
| 1 | 13 | 13 | Zack Kassian | Buffalo |
| 1 | 14 | 14 | Dmitry Kulikov | Florida |
| 1 | 15 | 15 | Peter Holland | Anaheim |
| 1 | 16 | 16 | Nick Leddy | Minnesota (from Columbus) |
| 1 | 17 | 17 | David Rundblad | St. Louis |
| 1 | 18 | 18 | Louis Leblanc | Montreal |
| 1 | 19 | 19 | Chris Kreider | NY Rangers |
| 1 | 20 | 20 | Jacob Josefson | New Jersey (from Calgary) |
| 1 | 21 | 21 | John Moore | Columbus (from Philadelphia) |
| 1 | 22 | 22 | Jordan Schroeder | Vancouver |
| 1 | 23 | 23 | Tim Erixon | Calgary (from New Jersey) |
| 1 | 24 | 24 | Marcus Johansson | Washington |
| 1 | 25 | 25 | Jordan Caron | Boston |
| 1 | 26 | 26 | Kyle Palmieri | Anaheim (from San Jose) |
| 1 | 27 | 27 | Philippe Paradis | Carolina |
| 1 | 28 | 28 | Dylan Olsen | Chicago |
| 1 | 29 | 29 | Carter Ashton | Tampa Bay (from Detroit) |
| 1 | 30 | 30 | Simon Despres | Pittsburgh |

| Round | Pick | Overall | Player | Drafted By |
|-------|------|---------|----------------------|-------------------------------|
| 2 | 1 | 31 | Mikko Koskinen | NY Islanders |
| 2 | 2 | 32 | Landon Ferraro | Detroit (from Tampa Bay) |
| 2 | 3 | 33 | Ryan O'Reilly | Colorado |
| 2 | 4 | 34 | Cal Klingberg | Atlanta |
| 2 | 5 | 35 | Kyle Clifford | Los Angeles |
| 2 | 6 | 36 | Chris Brown | Phoenix |
| 2 | 7 | 37 | Matt Clark | Anaheim (from Toronto) |
| 2 | 8 | 38 | Alex Chiasson | Dallas |
| 2 | 9 | 39 | Jakob Silfverberg | Ottawa |
| 2 | 10 | 40 | Anton Lander | Edmonton |
| 2 | 11 | 41 | Zach Budish | Nashville |
| 2 | 12 | 42 | Olivier Roussel | Nashville (from Minnesota) |
| 2 | 13 | 43 | William Wrenn | San Jose (from Buffalo) |
| 2 | 14 | 44 | Drew Shore | Florida |
| 2 | 15 | 45 | Jeremy Morin | Atlanta (from Anaheim) |
| 2 | 16 | 46 | Robin Lehner | Ottawa (from Columbus) |
| 2 | 17 | 47 | Ethan Werek | NY Rangers |
| 2 | 18 | 48 | Brett Ponich | St. Louis |
| 2 | 19 | 49 | Stefan Elliott | Colorado (from Montreal) |
| 2 | 20 | 50 | Kenny Ryan | Toronto (from NY Rangers) |
| 2 | 21 | 51 | Brian Dumoulin | Carolina (from Calgary) |
| 2 | 22 | 52 | Richard Panik | Tampa Bay (from Philadelphia) |
| 2 | 23 | 53 | Anton Rodin | Vancouver |
| 2 | 24 | 54 | Eric Gelinas | New Jersey |
| 2 | 25 | 55 | Dmitri Orlov | Washington |
| 2 | 26 | 56 | Kevin Lynch | Columbus (from Boston) |
| 2 | 27 | 57 | Taylor Doherty | San Jose |
| 2 | 28 | 58 | Jesse Blacker | Toronto (from Carolina) |
| 2 | 29 | 59 | Brandon Pirri | Chicago |
| 2 | 30 | 60 | Tomas Tatar | Detroit |
| 2 | 31 | 61 | Phillip Samuelsson | Pittsburgh |

2009-10 CRITICAL DATES

SEPTEMBER

| | |
|----|---|
| 5 | Opening Day of Rookie Camp |
| 12 | Opening Day of NHL Training Camps |
| 14 | Pre-season schedule begins |
| 14 | Kraft Hockeyville Game - NY Islanders vs. Vancouver Canucks |
| 28 | Victoria Cup - Chicago Blackhawks vs. HC Davos |
| 28 | NHL Premiere Challenge (pre-season) |
| 29 | Florida Panthers vs. Tappara Tampere (Tampere, Finland) |
| | Victoria Cup - Chicago Blackhawks vs. Zurich Lions |
| | NHL Premiere Challenge (pre-season) |
| 30 | St. Louis Blues vs. Linköping (Linköping, Sweden) |
| | NHL Premiere Challenge (pre-season) |
| | Detroit Red Wings vs. Farjestad (Karlstad, Sweden) |
| | NHL Premiere Challenge (pre-season) |
| | Florida Panthers vs. Jokerit (Helsinki, Finland) |
| | Opening Day Playing Rosters set (3:00 p.m. ET) |

OCTOBER

| | |
|----|--|
| 1 | Hockey Fights Cancer Awareness Month |
| | Opening Night - 92nd NHL Regular Season begins |
| 1 | San Jose @ Colorado - Joe Sakic's number #19 retired |
| 2 | NY Rangers at Pittsburgh (Stanley Cup Banner raised) |
| 2 | NHL Premiere - Chicago Blackhawks vs. Florida Panthers (Helsinki, Finland) |
| 2 | NHL Premiere - Detroit Red Wings vs. St. Louis Blues (Stockholm, Sweden) |
| 3 | NHL Premiere - Chicago Blackhawks vs. Florida Panthers (Helsinki, Finland) |
| 3 | NHL Premiere - Detroit Red Wings vs. St. Louis Blues (Stockholm, Sweden) |
| 3 | All 30 teams in action |
| 24 | All 30 teams in action |

NOVEMBER

| | |
|-----|---|
| 4-7 | U20 4 Nations Cup |
| 7 | Hockey Hall of Fame Game (Detroit Red Wings at Toronto Maple Leafs) |
| 8 | Hockey Hall of Fame Legends Game (Canada vs. World) |
| 9 | Hockey Hall of Fame Induction Ceremony (Toronto, ON) |

DECEMBER

| | |
|------------|--|
| 1 | Signing deadline for Group 2 free agents |
| 19-27 | Holiday Roster Freeze in effect |
| 24-25 | No scheduled practices - dressing rooms closed |
| 26 - Jan.5 | IIHF World U20 Championship (Saskatoon & Regina, Canada) |

JANUARY

| | |
|-------|---|
| 1 | Bridgestone NHL Winter Classic - Philadelphia at Boston (Fenway Park, Boston) |
| 17 | NHL on NBC (game of the week coverage begins) |
| 29-31 | Hockey Weekend Across America (USA Hockey) |
| 30 | CBC's Hockey Day in Canada (Host: Stratford, ON) |
| | Montreal at Ottawa, Vancouver at Toronto, Edmonton at Calgary |

FEBRUARY

| | |
|-------|--|
| 1 | Hockey is for Everyone Month |
| 14 | Last NHL games before Olympic break |
| 15-23 | 2010 Winter Olympic Break: No scheduled practices |
| 16 | Olympic Hockey tournament begins (Vancouver, Canada) |
| 22 | 30th Anniversary of 'Miracle on Ice' game (1980) |
| 26 | Olympic Bronze medal game |
| 28 | Olympic Gold medal game |

MARCH

| | |
|---|--|
| 1 | NHL Regular season resumes after Olympic break |
| 3 | Trade deadline (3:00 p.m. ET) |

APRIL

| | |
|-------|---|
| 8-10 | NCAA Frozen Four (Ford Field, Detroit) |
| 11 | Last day of 2009-2010 regular season |
| 13-23 | IIHF U18 World Championship (Mogilev & Bobruisk, Belarus) |
| 14 | Stanley Cup Playoffs begin |

MAY

| | |
|-------|---|
| 1-9 | 2010 Royal Bank Cup (Dauphin, MB) |
| 7-23 | IIHF World Championship (Mannheim & Gelsenkirchen, Germany) |
| 14-23 | 2010 Mastercard Memorial Cup (Brandon, MB) |
| 24-29 | NHL Combine (Toronto, ON) |

JUNE


| | |
|-----|---|
| 18 | Last possible day for 2009 Stanley Cup Final |
| TBA | Deadline for first club-elected salary arbitration (later of June 15 or 48 hours after the conclusion of the Stanley Cup Final, 5:00 p.m. ET) |
| TBA | 2010 NHL Awards (Las Vegas, Nevada) |
| TBA | NHL Entry Draft (Location: TBA) |

JULY

| | |
|------------|--|
| 1 | Free Agency period begins |
| 5 | Deadline for player-elected salary arbitration notification (5:00 p.m. ET) |
| 6 | Deadline for club-elected salary arbitration notification (5:00 p.m. ET) |
| 20 - Aug.4 | Salary arbitration hearings held |

AUGUST

| | |
|---|--|
| 6 | Deadline for salary arbitration decisions to be rendered |
|---|--|



BRENT SEABROOK

NHL

2009-10 NHL ON-ICE OFFICIALS

REFEREES

| Name | Sweater # |
|-----------------------------|-----------|
| AUGER, Stephane | 15 |
| *BANFIELD, David | 44 |
| *CHARRON, Frances | 46 |
| *CIAMAGA, Chris | 41 |
| DEVORSKI, Paul | 10 |
| DWYER, Gord | 19 |
| FRASER, Kerry | 2 |
| FURLATT, Eric | 27 |
| HASENFRATZ, Mike | 30 |
| *HEBERT, Ghislain | 49 |
| JACKSON, Dave | 8 |
| JOANNETTE, Marc | 25 |
| KIMMERLY, Greg | 18 |
| KOWAL, Tom | 32 |
| KOZARI, Steve | 40 |
| *L'ECUYER, Frederick | 48 |
| LARUE, Dennis | 14 |
| LEE, Chris | 28 |
| LEGGO, Mike | 3 |
| MAROUELLI, Dan | 6 |
| MARTELL, Rob | 26 |
| MCCAULEY, Wes | 4 |
| McCREARY, Bill | 7 |
| MEIER, Brad | 34 |
| MORTON, Dean | 36 |
| O'HALLORAN, Dan | 13 |
| O'ROURKE, Dan | 9 |
| PEEL, Tim | 20 |
| POCHMARA, Brian | 43 |
| POLLOCK, Kevin | 33 |
| *REHMAN, Kyle | 37 |
| ROONEY, Chris | 5 |
| ST. LAURENT, Francois | 38 |
| ST. PIERRE, Justin | 45 |
| SUTHERLAND, Kelly | 11 |
| VAN MASSENHOVEN, Don | 21 |
| WALKOM, Stephen | 24 |
| WALSH, Ian | 29 |
| WATSON, Brad | 23 |

* minor league official

LINESMEN

| Name | Sweater # |
|-------------------------|-----------|
| AMELL, Derek | 75 |
| BARTON, Steve | 59 |
| BRISEBOIS, David | 96 |
| CAMERON, Lonnie | 74 |
| CHAMPOUX, Pierre | 67 |
| CHERRY, Scott | 50 |
| CORMIER, Michel | 76 |
| CVIK, Mike | 88 |
| DEVORSKI, Greg | 54 |
| DRISCOLL, Scott | 68 |
| GALLOWAY, Ryan | 82 |
| GIBBS, Darren | 66 |
| HENDERSON, Don | 91 |
| HEYER, Shane | 55 |
| KOVACHIK, Brad | 71 |
| LAZAROWICH, Brad | 86 |
| MACH, Brian | 78 |
| McELMAN, Andy | 90 |
| MILLER, Steve | 89 |
| MORIN, Jean | 97 |
| MURPHY, Brian | 93 |
| MURRAY, Jonny | 95 |
| NANSEN, Derek | 70 |
| NELSON, Thor | 80 |
| NOWAK, Tim | 77 |
| *PANCICH, Bryan | 94 |
| PARÉ, Mark | 79 |
| RACICOT, Pierre | 65 |
| RODY, Vaughan | 73 |
| SCHACHTE, Dan | 52 |
| SEITZ, Lyle | 61 |
| SERICOLO, Anthony | 84 |
| SHARRERS, Jay | 57 |
| SHEWCHYK, Mark | 92 |
| WHELER, Mark | 56 |

**TROY
BROUWER**



GATE
3½

NHL DIRECTORY



NATIONAL HOCKEY LEAGUE

NEW YORK

1185 Avenue of the Americas
New York, NY 10036
Phone: 212-789-2000
Fax: 212-789-2020
PR Fax: 212-789-2080

MONTREAL

1800 McGill College Avenue
Suite 2600
Montréal, Québec, H3A 3J6
Phone: 514-841-9220
Fax: 514-841-1070

TORONTO

50 Bay Street, 11th Floor
Toronto, Ontario M5J 2X8
Phone: 416-359-7900
Fax: 416-981-2779
PR Fax: 416-981-2769

EXECUTIVE

Commissioner.....Gary B. Bettman
Deputy Commissioner.....William Daly
Chief Operating Officer.....John Collins
Senior Executive Vice President of Hockey Operations.....Colin Campbell

COMMUNICATIONS

Senior Vice President, Public Relations & Media (Toronto).....Gary Meagher
Senior Vice President, Corporate Communications.....Bernadette Mansur
Group Vice President, Public Relations.....Frank Brown
Vice President, Public Relations & Player Development.....Jamey Horan
Statistician and Information Officer (Toronto).....Benny Ercolani
Senior Director, News Services.....Greg Inglis
Director, Media Relations.....John Dellapina
Director, Public Relations (Toronto).....Julie Young
Senior Publicist, Corporate Communications.....Kerry McGovern
Senior Manager, Public Relations (Toronto).....David Keon
Manager, Public Relations.....Schuyler Baehman
Manager, Public Relations (Toronto).....Jennifer Raimondi
Assistant, Public Relations.....Celeste Velasco



COMMISSIONER GARY B. BETTMAN
NATIONAL HOCKEY LEAGUE

NHL CLUB DIRECTORY

ANAHEIM DUCKS

ducks.nhl.com

Honda Center (17, 174)

2695 Katella Avenue

Anaheim, CA 92806

PH: (714) 940-2900

Fax: (714) 940-2953

General Manager: Bob Murray

Head Coach: Randy Carlyle

Director of Media and Communications: Alex Gilchrist



CAROLINA HURRICANES

hurricanes.nhl.com

RBC Center (18,639)

1400 Edwards Mill Road

Raleigh, NC 27607

PH: (919) 467-7825

Fax: (919) 462-7030

President & GM: Jim Rutherford

Head Coach: Paul Maurice

Director of Media Relations: Mike Sundheim



ATLANTA THRASHERS

thrashers.nhl.com

Phillips Arena (18,545)

101 Marietta Street, Suite 1900

Atlanta, GA 30303

PH: (404) 878-3000

Fax: (404) 878-3712

Exec. V.P. & General Manager: Don Waddell

Head Coach: John Anderson

Senior Director of Public Relations: Rob Koch



CHICAGO BLACKHAWKS

blackhawks.nhl.com

United Center (20,500)

1901 W. Madison Street

Chicago, IL 60612

PH: (312) 455-7000

Fax: (312) 455-7041

GM: Stan Bowman

Head Coach: Joel Quenneville

Director of Media Relations: Brandon Faber



BOSTON BRUINS

bruins.nhl.com

TD Bank North Garden (17,565)

100 Legends Way

Boston, MA 02114

PH: (617) 524-1900

Fax: (617) 523-7184

General Manager: Peter Chiarelli

Head Coach: Claude Julien

Director of Communications: Matthew Chmura



COLORADO AVALANCHE

avalanche.nhl.com

Pepsi Center (18,007)

1000 Chopper Circle

Denver, CO 80204

PH: (303) 405-1100

Fax: (303) 893-0614

GM/Alt. Governor: Greg Sherman

Head Coach: Joe Sacco

Sr. V.P., Communications and Bus. Ops.: Jean Martineau



BUFFALO SABRES

sabres.nhl.com

HSBC Arena (18,690)

One Seymour H. Knox III Plaza

Buffalo, NY 14203

PH: (716) 855-4100

Fax: (716) 855-4162

GM: Darcy Regier

Head Coach: Lindy Ruff

Director of Public Relations: Mike Gilbert



COLUMBUS BLUE JACKETS

bluejackets.nhl.com

Nationwide Arena (18,144)

200 West Nationwide Blvd.

Columbus, OH 43215

PH: (614) 246-4625

Fax: (614) 246-4007

GM: Scott Howson

Head Coach: Ken Hitchcock

V.P. of Public Relations: Todd Sharrack



CALGARY FLAMES

flames.nhl.com

Pengrowth Saddledome (19,289)

Box 1540 Station 'M'

Calgary, Alberta T2P 3B9

Business Phone: (403) 777-2177

Fax: (403) 777-2171

GM: Darryl Sutter

Head Coach: Brent Sutter

V.P., Communications: Peter Hanlon



DALLAS STARS

stars.nhl.com

American Airlines Center (18,532)

2500 Victory Avenue

Dallas, TX 75219

PH: (214) 387-5500

Fax: (214) 387-5564

GM: Joe Nieuwendyk

Head Coach: Marc Crawford

Assistant V.P., Communications: Rob Scichili



DETROIT RED WINGS

redwings.nhl.com

Joe Louis Arena (20,066)
600 Civic Center Drive
Detroit, MI 48226
PH: (313) 396-7544
Fax: (313) 567-0296

Executive V.P./General Manager: Ken Holland
Head Coach: Mike Babcock
Sr. Director of Communications: John Hahn



MONTREAL CANADIENS

canadiens.nhl.com

Bell Centre (21,273)
1260 de La Gauchetiere Street West
Montreal, Quebec H3B 5E8
PH: (514) 932-2582
Fax: (514) 932-8285

Executive Vice President & GM: Bob Gainey
Head Coach: Jacques Martin
V.P. of Communications: Donald Beauchamp



EDMONTON OILERS

oilers.nhl.com

ReXall Place (16,839)
11230—110 Street
Edmonton, Alberta T5G 3H7
PH: (780) 414-4000
Fax: (780) 409-5848

GM: Steve Tambellini
Head Coach: Pat Quinn
V.P. of Communications & Broadcast: Allan Watt



NASHVILLE PREDATORS

predators.nhl.com

Sommet Center (17,113)
501 Broadway
Nashville, TN 37203
PH: (615) 770-2300
Fax: (615) 770-2309

President of Hockey Operations/GM: David Poile
Head Coach: Barry Trotz
Sr. Vice President of Communications: Gerry Helper



FLORIDA PANTHERS

panthers.nhl.com

BankAtlantic Center (19,250)
One Panthers Parkway
Sunrise, FL 33323
PH: (954) 835-7000
Fax: (954) 835-7700

Assistant GM: Randy Sexton
Head Coach: Peter DeBoer
Manager of Communications: Justin Copertino



NEW JERSEY DEVILS

devils.nhl.com

Prudential Center (17,625)
165 Mulberry Street
Newark, NJ 07102
PH: (973) 757-6100
Fax: (201) 935-2127

CEO, Pres. & GM: Lou Lamoriello
Head Coach: Jacques Lemaire
Sr. Vice President of Communications: Mike Levine



LOS ANGELES KINGS

kings.nhl.com

Staples Center (18,118)
1111 S. Figueroa Street
Los Angeles, CA 90015
PH: (213) 742-7100
Fax: (310) 535-4525

Pres. & GM: Dean Lombardi
Head Coach: Terry Murray
Senior Director, Communications: Jeff Moeller



NEW YORK ISLANDERS

islanders.nhl.com

Nassau Veterans Memorial Coliseum (16,234)
1255 Hempstead Turnpike
Uniondale, NY 11553
PH: (516) 501-6700
Fax: (516) 501-6746

GM: Garth Snow
Head Coach: Scott Gordon
Director of Communications: Seth Sylvan



MINNESOTA WILD

wild.nhl.com

Xcel Energy Center (18,064)
317 Washington Street
St. Paul, MN 55102
PH: (651) 602-6000
Fax: (651) 293-9574

GM: Chuck Fletcher
Head Coach: Todd Richards
VP of Communications and Broadcasting: Bill Robertson



NEW YORK RANGERS

newyorkrangers.com

Madison Square Garden (18,200)
2 Penn. Plaza, 14th Floor
New York, NY 10121
PH: (212) 465-6486
Fax: (212) 465-6494

President & GM: Glen Sather
Head Coach: John Tortorella
Director of Public Relations: Brendan McIntyre



NHL CLUB DIRECTORY

OTTAWA SENATORS

senators.nhl.com



Scotiabank Place (19,153)
1000 Palladium Drive
Kanata, Ontario K2V 1A5
PH: (613) 599-0250
Fax: (613) 599-5562
GM: Bryan Murray
Head Coach: Cory Clouston
Vice President, Communications: Phil Legault

SAN JOSE SHARKS

sharks.nhl.com



HP Pavilion at San Jose (17,496)
525 West Santa Clara St.
San Jose, CA 95113
PH: (408) 287-7070
Fax: (408) 999-5797
Exec. V.P. & GM: Doug Wilson
Head Coach: Todd McLellan
Director of Media Relations: Scott Emmert

PHILADELPHIA FLYERS

flyers.nhl.com



Wachovia Center (19,537)
3601 S. Broad Street
Philadelphia, PA 19148
PH: (215) 465-4500
Fax: (215) 389-9403
GM: Paul Holmgren
Coach: John Stevens
Senior Director of Communications: Zack Hill

TAMPA BAY LIGHTNING

lightning.nhl.com



St. Pete Times Forum (19,758)
401 Channelside Drive
Tampa, FL 33602
PH: (813) 301-6500
Fax: (813) 301-1480
Vice President of Hockey Operations: Brian Lawton
Head Coach: Rick Tocchet
Exec. VP of Communications: Bill Wickett

PHOENIX COYOTES

coyotes.nhl.com



Jobing.com Arena (17,125)
9400 W. Maryland Avenue
Glendale, AZ 85303
PH: (623) 772-3200
Fax: (623) 872-2000
GM: Don Maloney
Head Coach: Wayne Gretzky
Director of Media Relations: Sergey Kocharov

TORONTO MAPLE LEAFS

mapleleaves.nhl.com



Air Canada Centre (18,819)
40 Bay Street, Suite 400
Toronto, Ontario M5J 2X2
PH: (416) 815-5700
Fax: (416) 359-9331
President/GM: Brian Burke
Head Coach: Ron Wilson
Director of Media Relations: Pat Park

PITTSBURGH PENGUINS

penguins.nhl.com



Mellon Arena (16,958)
66 Mario Lemieux Place
Pittsburgh, PA 15219
PH: (412) 642-1300
Fax: (412) 642-1322
Exec. V.P. & GM: Ray Shero
Head Coach: Dan Bylsma
V.P. of Communications: Tom McMillan

VANCOUVER CANUCKS

canucks.nhl.com



General Motors Place (18,630)
800 Griffiths Place
Vancouver, British Columbia V6B 6G1
PH: (604) 899-4600
Fax: (604) 899-4640
GM & Alt. Governor: Mike D. Gillis
Head Coach: Alain Vigneault
Director, Media Relations & Team Operations: T.C. Carling

ST. LOUIS BLUES

blues.nhl.com



Scottrade Center (19,022)
1401 Clark Avenue
St. Louis, MO 63103
PH: (314) 622-2500
Fax: (314) 622-2533
Sr. V.P. & GM: Larry Pleau
Head Coach: Andy Murray
V.P. of Public Relations, Team Services: Mike Caruso

WASHINGTON CAPITALS

capitals.nhl.com



Verizon Center (18,277)
601 F Street, NW
Washington, D.C. 20004
PH: (202) 266-2200
Fax: (202) 266-2360
V.P. & GM: George McPhee
Head Coach: Bruce Boudreau
VP of Communications: Kurt Kehl

NHL PLAYOFF ALIGNMENT



WESTERN CONFERENCE

| CENTRAL | PACIFIC | NORTHWEST |
|-----------|-------------|-----------|
| CHICAGO | ANAHEIM | CALGARY |
| COLUMBUS | DALLAS | COLORADO |
| DETROIT | LOS ANGELES | EDMONTON |
| NASHVILLE | PHOENIX | MINNESOTA |
| ST. LOUIS | SAN JOSE | VANCOUVER |

EASTERN CONFERENCE

| ATLANTIC | NORTHEAST | SOUTHEAST |
|--------------|-----------|------------|
| NEW JERSEY | BOSTON | ATLANTA |
| NY ISLANDERS | BUFFALO | CAROLINA |
| NY RANGERS | MONTREAL | FLORIDA |
| PHILADELPHIA | OTTAWA | TAMPA BAY |
| PITTSBURGH | TORONTO | WASHINGTON |

2009-10 SCHEDULING

The NHL's 30 member clubs will each play a total of 82 games, 41 at home and 41 on the road. The NHL has a two conference, six-division setup. The schedule is broken down as follows:

- Each club will play six games against divisional opponents. Each club plays four games against clubs in the other divisions of their conference and plays each non-conference opponent at least once and three non-conference opponents twice.

2010 PLAYOFF FORMAT

Sixteen (16) of the 30 teams will qualify for the Stanley Cup Playoffs. The first place team in each division will qualify for the playoffs (6 teams, 3 from each conference) as well as the next five best teams in each conference. The three division winners in each conference will be seeded first through third (in order of points) for the playoffs and the next five best teams, in order of points, will be seeded fourth through eighth. Teams will be reseeded at the start of each subsequent round.

In each conference, #1 will play #8; #2 vs. #7, #3 vs. #6 and #4 vs. #5 in the best-of-seven Conference Quarterfinals. The Conference Semifinals, Conference Finals and Stanley Cup Finals will also remain best-of-seven series.

Fan's
best friend.



The Most Blackhawks
Games and Team Coverage.

MEDIA INFORMATION





MEDIA INFORMATION

Thank you for your coverage of the Chicago Blackhawks and the National Hockey League. Below are some media guidelines for the 2009-10 season. If at any time you have any questions, or if we can do anything to ease your coverage, please do not hesitate to contact a member of the Blackhawks Media Relations staff.

Brandon Faber
Director, Media Relations
(312) 455-7060
bfaber@chicagoblackhawks.com

Adam Rogowin
Manager, Media Relations
(312) 455-7025
arogowin@chicagoblackhawks.com

Paul Kennedy
Coordinator, Media Relations
(312) 455-7048
pkennedy@chicagoblackhawks.com

CREDENTIALS

The only credentials that will be honored by the United Center and the Chicago Blackhawks are those issued by the NHL or the Blackhawks themselves. We will grant working media credentials for media to cover all practices and games provided the request is made on company letterhead by an accredited news outlet's sports director or editor no later than the end of the last business day before the game or practice (by 5:00 P.M. on Friday for a weekend or Monday game). Each credential will admit its bearer access to the United Center, the press work room, both team locker rooms (per NHL guidelines) and the press box. All single game media credentials can be picked up the day of the game at Gate 3 ½ on the northeast corner of the United Center after providing government or media outlet identification. Complimentary parking is also provided for all credentialed media in Lot E on the north side of Madison Street.

Credentials must be visibly worn at all times while inside the United Center to assure proper access to designated areas. All credentials are non-transferable and any unauthorized use will subject the bearer to ejection from the United Center and the forfeiture of the credential and future credential privileges.

PHOTOGRAPHERS

Photo credentials are available on a game-by-game basis only by contacting a member of the Blackhawks Media Relations staff at least 48 hours prior to the scheduled start of a game. All photographers must shoot from designated areas assigned by the Blackhawks team photographer one hour prior to the start of each home game.

PRE-GAME MEDIA ACCESS

In accordance with NHL guidelines, Blackhawks players and coaches will be available to credentialed media for a 30-minute window prior to every game, which begins two hours prior to game time. For example, pre-game media access would be from 5:30 to 6:00 P.M. for a 7:30 P.M. start. Media members who wish to utilize this pre-game access window are strongly encouraged to notify the Blackhawks Media Relations Department in advance with their requests to guarantee player and coach availability.

PRESS WORK ROOM

The press work room is located on the service level in the northwest corner of the United Center. Only working media with valid credentials will be permitted into the press work room. The work area is equipped with photography rooms, electrical outlets, phone lines and wireless Internet service (Wi-Fi login information is available at Gate 3 ½).

PRESS BOX

The press box is located on the south side (7th floor) of the United Center and is equipped with electrical outlets, phone lines and wireless Internet service (Wi-Fi login information is available at Gate 3 ½). The press box is reserved for game personnel and members of the working media only.

SERVICES

A pre-game meal will be available in the press work room for a minimal fee. Prior to the game, the media will be provided with press releases, game notes, game programs, lineups and statistics will be available both in the press work room and the press box. In-game scoresheets will be distributed to all media in the press work room and the press box between periods and following the game. Fax service is also provided before, during and after each game upon request.

LOCKER ROOMS

The Chicago Blackhawks locker room is located on the service level (north side) in the talent corridor. The visiting NHL locker room is adjacent to the Blackhawks' locker room.

TELEVISION AND RADIO LIVE SHOTS AND BETWEEN PERIOD INTERVIEWS

All television and radio live shots and between period interview requests must be made no later than at that day's morning skate and are subject to the approval of the Blackhawks.

PRACTICES

Blackhawks practices take place at the United Center and at Johnny's Ice House. Please contact the Blackhawks Media Relations Department to confirm all practice times and locations.

AUTOGRAPHS/PERSONAL CAMERAS

As in accordance with NHL rules, autographs of any kind and personal cameras, including camera phones, are strictly prohibited at any time.

GATE MEDIA RELATIONS STAFF



BRANDON FABER **DIRECTOR, MEDIA RELATIONS**

Brandon Faber is currently in his second season with the Blackhawks and serves as the organization's primary contact for all media inquiries, including interview requests for front office staff, coaches and players, the dissemination of all team information via press releases and game notes, media credentialing for all games, press conferences and special events, and also serves as the point person for all television and radio broadcasts. He also travels with the team and directs all media access for away games.

During Faber's first season at the helm of the Blackhawks Media Relations Department in 2008-09, the staff finished as a finalist for the 2009 Dick Dillman Award for the NHL's Western Conference. The award is given annually to the team judged to be the best in media relations by the members of the Professional Hockey Writers' Association (PHWA).

Prior to joining the Blackhawks, Faber spent six years (2002-08) as a member of the Chicago Bulls' Public and Media Relations staff, starting as an assistant in 2002, before being promoted to coordinator in 2004. He assisted the Bulls with all day-to-day media activities, including press releases, game notes, credentials, travel and team interviews.

Faber graduated from Indiana University in 2002 with a B.S. in Sports Communications-Broadcast, where he also worked two years as a student assistant in the Hoosiers' Sports Information Department. During his college tenure, he served as the secondary contact with the men's basketball team during its run to the 2002 Final Four while serving as the primary contact for several Olympic sports. After leaving IU, he served as the communications intern at USA Basketball in Colorado Springs, Colo., during the summer of 2002.

Faber, 30, was born in Fostoria, Ohio, and was also raised in Auburn, Ind. He currently resides in Chicago.



ADAM ROGOWIN **MANAGER, MEDIA RELATIONS**

Adam Rogowin enters his second season with the Chicago Blackhawks, serving as the organization's media relations manager.

Prior to joining the Blackhawks organization, Rogowin, 29, spent four seasons with the American Hockey League's Chicago Wolves. From 2006 to 2008, he served as the team's director of media relations, which includes the 2008 Calder Cup Championship season. He initially joined the media relations department as an intern during the summer of 2002 and returned in a full-time capacity in 2004.

Before his tenure with the Wolves, Rogowin worked in the office of television and print hockey analyst Sian Fischler in 2001. The Morton Grove, Ill., native played hockey at the Kent School in Kent, Conn., from 1996-99, and Connecticut College from 1999-2003, where he notched 19 assists and 28 points in 55 career games with the Camels before graduating with a double major in English and Sociology.

Rogowin and his wife, Jen, reside in Chicago.



PAUL KENNEDY **COORDINATOR, MEDIA RELATIONS**


Paul Kennedy enters his first season with the Chicago Blackhawks as the organization's media relations coordinator.

Kennedy, 27, joined the Blackhawks after serving as the Director of Media Relations for the Fresno Grizzlies, Triple-A affiliate of the San Francisco Giants, coordinating the team's media relations, baseball information, and new media initiatives. He previously held the same title with the Birmingham Barons, Double-A affiliate of the Chicago White Sox.

A Massachusetts native, Kennedy graduated from The George Washington University in 2005 with a degree in Economics and currently lives in Chicago.



BROADCASTERS



PAT FOLEY **TELEVISION PLAY-BY-PLAY ANNOUNCER**

Television play-by-play announcer Pat Foley returns for his 27th season with the Chicago Blackhawks in 2009-10.

Foley called Blackhawks games from 1981 to 2006 before spending two years (2006-08) with the American Hockey League's Chicago Wolves. The Glenview native returned to the Blackhawks booth before the 2008-09 season, where he partners with Eddie Olczyk to broadcast all Blackhawks games in HD on Comcast SportsNet Chicago and WGN Channel 9.

Foley was born and raised in the northern suburbs, where he attended Loyola Academy in Wilmette and received a degree in Telecommunications from Michigan State University. Foley called baseball and hockey games at MSU before making his professional debut with the International Hockey League's Grand Rapids Owls in 1977. Late Blackhawks executive vice president Michael Wirtz first heard Foley's broadcasts of the Owls and recommended him for the job with the Blackhawks in the early '80s.

In 1991, Foley received an Emmy for "Outstanding Achievement - Sports Program Live Series," and was inducted into the Chicago Sports Hall of Fame in 2002, joining local legends such as Jack Brickhouse and Harry Caray. He was part of his first professional league championship after broadcasting Wolves games during their run to the 2008 Calder Cup.



EDDIE OLCZYK **TELEVISION COLOR ANALYST**

Eddie Olczyk enters his fourth season as the television analyst for Blackhawks hockey on Comcast SportsNet Chicago and WGN Channel 9.

Olczyk, a 16-year NHL veteran, scored 342 goals and recorded 794 points in 1,031 games with Chicago, Pittsburgh, Toronto, Winnipeg, the New York Rangers and Los Angeles, winning a Stanley Cup with the Rangers in 1994. The third overall choice in the 1984 NHL Entry Draft, he was also a member of the 1984 U.S. Olympic team and represented the U.S. in numerous international competitions.

Olczyk began his NHL career as an 18-year old with his hometown Chicago Blackhawks in 1984-85. He played three seasons recording 180 points (65 goals, 115 assists) in 228 games. He then spent three-and-a-half seasons with the Toronto Maple Leafs (1987-91), scoring a career-high 42 goals during the 1987-88 season and recording a career-high 90 points during the 1988-89 season.

Olczyk was traded to Winnipeg and played two-and-a-half seasons with the Jets from 1990-1992, recording 142 points (66 goals, 76 points) in 150 games. He played for the Rangers (1992-95) before heading back to Winnipeg, scoring 27 goals with the Jets in their last season in Winnipeg (1995-96). He began the 1996-97 season with Los Angeles before being traded to the Penguins late in the season. Olczyk played parts of two seasons with Pittsburgh before returning to Chicago and finishing his NHL career with the Blackhawks. He retired from the league in 2000.

Following his playing career, Olczyk embarked on a career as a broadcaster, working on Pittsburgh Penguins television broadcasts for Fox Sports Net Pittsburgh (2000-03) and calling games for ESPN, ESPN2 and NHL Radio. Olczyk was named head coach of the Penguins on June 11, 2003 and he posted a 31-68-14 record while behind the Penguins' bench (2003-05).

Olczyk returned to broadcasting during the 2005-06 NHL season, serving as an analyst and studio host for Versus and NBC.

"Eddie O.," as he is affectionately known, and his wife Diana have four children: sons Eddie, Tommy and Nicholas and daughter Alexandra.



JOHN WIEDEMAN **RADIO PLAY-BY-PLAY ANNOUNCER**

John Wiedeman enters his fourth season as the radio play-by-play voice of Blackhawks hockey on WGN News/Talk 720.

Wiedeman had served as the radio play-by-play voice of the New York Islanders broadcast team, he spent four seasons as the radio play-by-play voice and director of media relations for the Cincinnati Cyclones of the IHL, also serving as a substitute broadcaster for the Tampa Bay Lightning and Columbus Blue Jackets. In 1996-97, he served as the radio play-by-play broadcaster for the Philadelphia Flyers, a season in which the

Flyers advanced to the Stanley Cup Final.

A graduate of the University of Kansas, Wiedeman was named the director of broadcasting, public and media relations for the Muskegon Fury of the Colonial Hockey League in 1992. In August of 1994, he took over the same position with the Worcester IceCats of the American Hockey League.

An avid hockey player, Wiedeman and his wife, Kelly, have two children: a daughter, Reilly, and a son, Sean Patrick.



TROY MURRAY **RADIO COLOR ANALYST**

Troy Murray enters his tenth year as a member of the Blackhawks broadcast team and his sixth year as the color analyst for the team's radio broadcasts.

Murray was originally selected by the Blackhawks in the 3rd Round (51st overall) in the 1980 NHL Draft. Playing parts of 12 seasons for the Blackhawks (1981-91, 1992-94), he ranks 14th on the team's all-time assists list (291), 15th all-time in points (488), 18th all-time in goals (197) and 19th all-time in games played (688).

Troy posted his best year in the NHL with Chicago during the 1985-86 campaign, becoming the first Blackhawk to win the Frank J. Selke Award as the NHL's top defensive forward that season. That same season, he also notched career-highs in goals (45), assists (54) and points (99).

A five-time 20-goal scorer and veteran of 15 NHL seasons, Murray appeared in 915 career NHL games, scoring 584 points (230 goals, 354 assists) and drawing 875 penalty minutes while playing for Chicago, Winnipeg, Ottawa, Pittsburgh and Colorado. He also appeared in 113 playoffs games, recording 43 points (17 goals, 26 assists) and 145 penalty minutes. Troy was a member of Colorado's Stanley Cup championship in 1996.

A pillar in the community, Troy, his wife, Konnie and three children, Blake, Julia and Phoebe, maintained a residence in Chicago throughout his entire playing career. While serving as the studio analyst for Blackhawks television broadcasts (1999-2004), Troy also worked as a trader at the Chicago Mercantile Exchange.



BROADCASTERS



STEVE KONROYD **TELEVISION STUDIO HOST**

Steve Konroyd enters his fifth season as pre- and post-game analyst on Comcast SportsNet and WGN Channel 9.

During his 15-year NHL career, the defenseman registered 41 goals and 195 assists in 895 NHL games with Chicago, Calgary, Hartford, Detroit, Ottawa and the New York Islanders. He was also a member of Team Canada in 1985 and 1991, winning two silver medals in the World Championships.

After his playing career, Konroyd was named the first-ever radio color commentator for the Phoenix Coyotes in 1995. The following year, Konroyd was the TV color analyst for the San Jose Sharks, where he won a 2000 Northern California Emmy for his on-camera work. While working for the Columbus Blue Jackets in 2004, he was awarded his second Emmy. Konroyd has also worked for ESPN International as a sideline reporter during the 2000 Stanley Cup Finals.

Konroyd and his wife Juli, a Chicago native, have five children: Danielle, Emily, Declan, Braelyn and Stephen.



JUDD SIROTT **RADIO STUDIO HOST**

Judd Sirott enters his second season as radio studio host on the Blackhawks' radio home, WGN News/Talk 720. In his current position, Sirott supplements the live game coverage of John Wiedeman and Troy Murray.

For the two years prior to joining the WGN Radio, Sirott, a native of Arlington Heights and graduate of Buffalo Grove High School, called National Hockey League games nationally for HDNet.

Previously, Sirott was the voice of the American Hockey League's Chicago Wolves from the team's inception in 1994 to 2006, which included serving as the team's lead announcer for all television broadcasts. With the Wolves, he was on board for the organization's 1998 and 2000 Turner Cups and 2002 Calder Cup, holding the role of media relations director during his tenure, as well. He also served as a rinkside and feature reporter during their 2007 and 2008 playoff runs.

Sirott began his Chicago radio career as an intern and producer at WGN. He also served as a weekend host, field reporter and executive producer for WSCR "The Score" in Chicago and called five years of CCHA hockey, which includes four years at his alma mater, the University of Michigan, from 1987 to 1991.

Sirott and his wife Sharon reside in Chicago with their two daughters, Beatrice and Anya.



NEWSPAPER BEAT WRITERS



CHRIS KUC
CHICAGO TRIBUNE



TIM SASSONE
DAILY HERALD



LEN ZIEHM
CHICAGO SUN-TIMES

BROADCAST MEDIA



MARC BRADY
PRODUCER
WGN CHANNEL 9



MIKE LEARY
GAME PRODUCER
COMCAST SPORTSNET



DAVE TURNER
DIRECTOR
COMCAST SPORTSNET



STEVE NOVAK
DIRECTOR
WGN CHANNEL 9



DAVE ROSS
ASSOCIATE PRODUCER
COMCAST SPORTSNET



CHRIS BODEN
REPORTER
COMCAST SPORTSNET



SARAH KUSTOK
REPORTER
COMCAST SPORTSNET

NHL PREMIERE 2009



BLACKHAWKS ALL-TIME GAMES AGAINST EUROPEAN CLUBS (1-4)

| DATE | OPPONENT | VENUE | RESULT |
|-------------------|-----------------------|-----------------|--------|
| January 7, 1976 | Krylia Sovietov (URS) | Chicago Stadium | L, 4-2 |
| December 31, 1977 | Poldi Kladno (TCH) | Chicago Stadium | L, 4-6 |
| January 4, 1989 | Dynamo Riga (URS) | Chicago Stadium | W, 4-1 |
| January 7, 1990 | CSKA Moscow (URS) | Chicago Stadium | L, 4-6 |
| January 1, 1991 | CSKA Moscow (URS) | Chicago Stadium | L, 2-4 |

BLACKHAWKS ALL-TIME GAMES IN EUROPE (1-1)

| DATE | OPPONENT | VENUE | RESULT |
|---------------------|--------------------|------------------------|-------------|
| *September 12, 1992 | Montreal Canadiens | Wembley Arena (London) | L, 3-2 |
| *September 13, 1992 | Montreal Canadiens | Wembley Arena (London) | W (OT), 5-4 |

*Preseason Games


PREVIOUS NHL PREMIERES

2008: New York Rangers vs. Tampa Bay Lightning at O2 Arena in Prague, Czech Republic; Ottawa Senators vs. Pittsburgh Penguins at Globe Arena in Stockholm, Sweden
 2007: Anaheim Ducks vs. Los Angeles Kings at O2 Arena in London (first regular-season NHL games played in Europe)

NHL PREMIERE 2009 NOTES

- The Blackhawks were selected as one of four teams to participate in "NHL Premiere 2009," which launches the 2009-10 regular season on Friday, Oct. 2 and Saturday, Oct. 3. Chicago and the Florida Panthers play a home-and-home series at Hartwall Arena in Helsinki, Finland, while the Detroit Red Wings and St. Louis Blues do the same at the Ericsson Globe Arena in Stockholm, Sweden.
- NHL Premiere 2009 will mark the Blackhawks first regular-season games in Europe in 17 years and the first regular-season NHL games ever played in Finland.
- Prior to launching the regular season, the Blackhawks will play their final two preseason games at Hallenstadion Arena in Zurich, Switzerland, the last of which will be for the 2009 Victoria Cup:
 - Monday, September 28 against 29-time Swiss National Champion HC Davos
 - Tuesday, September 29 against ZSC Zurich Lions (2009 Victoria Cup)
- The Blackhawks previous visit to Europe was in September of 1992 when the club split a pair of exhibition games against the Montreal Canadiens in London, England.

BLACKHAWKS CONVENTION



SECOND ANNUAL BLACKHAWKS CONVENTION NOTES

The Blackhawks hosted their second annual Blackhawks Convention at the Hilton Chicago the weekend of July 17-19, still the first of its kind in the National Hockey League.

For the second consecutive year, over 10,000 fans took part in the weekend's events, which included over 20 Q&A panels, numerous autograph and photo opportunities, an interactive area, live broadcasts on News/Talk 720 WGN Radio and Comcast SportsNet and many more exclusive events.

New for 2009, local media celebrities, such as WGN Radio's Steve Cochran, John Williams, Dave Eanet, Glen Kozlowski and Jim Memelo and ABC 7 Chicago's Mark Giangreco and Ravi Baichwal, moderated sessions.

Fans were entertained with panels that featured both current and former players, the current coaching staff, team executives and broadcasters. The entire Northwest Hall of the Hilton included interactive games for fans to test their skills in a variety of ways, including a goaltender simulator, target shooting, and a slap shot radar test, while attendees had access to

visit over 60 vendors in the Hilton's Southwest Hall.

Eddie Olczyk served as the "Master of Ceremonies" for the Opening Ceremonies on Friday night, which took place in the packed Grand Ballroom and officially launched the weekend's events.

The first-ever "Blackhawks Bash" entertained over 6,000 fans on Saturday night and included a live karaoke band with songs from All-Star defenseman Brian Campbell and Rookie-of-the-Year Finalist Kris Versteeg.





YOUTH HOCKEY

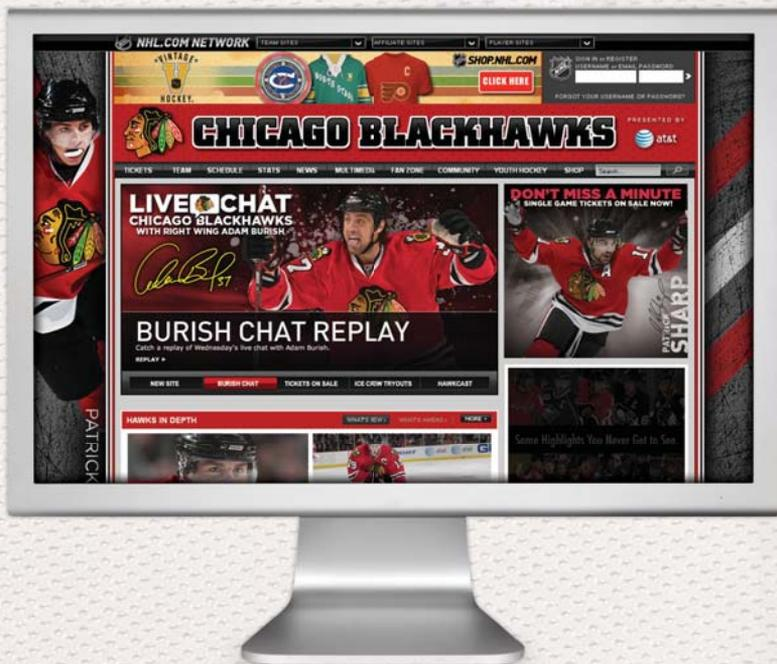


The Chicago Blackhawks are committed to increasing the awareness and participation of youth, girls, high school, disabled and adult hockey in the Midwest. Through our initiatives, we hope to supply the resources to allow anyone to play hockey. For more information on the various partnerships and youth hockey opportunities supported and funded by the Chicago Blackhawks, visit the Blackhawks' official web site at: blackhawks.nhl.com/youthhockey



Presented by
Hinckley Springs





CHICAGOBLACKHAWKS.COM

The place to turn for everything related to your favorite team! The official Web site of the Blackhawks, chicagoblackhawks.com provides media members and fans alike access to the following:

- Game Highlights
- Statistics
- Schedules
- Exclusive Interviews & Features
- Breaking News
- BlackhawksTV
- HawkCast Podcast
- Tickets
- Message Board
- Contests & Promotions




TRAINING CAMP FESTIVAL



2009 TRAINING CAMP FESTIVAL NOTES

- The Blackhawks hosted their second annual "Blackhawks Training Camp Festival" at the United Center on Saturday, September 19. For the second year in a row, fans were treated to a special preview of the upcoming season, including the opportunity to watch two live training camp practices led by the coaching staff.
- Outside the United Center, thousands of fans took part in the "Mad Dash to Madison," a 5K walk/run and a separate 10K inline skate, while almost 500 children and adults participated in a 3-on-3 street hockey tournament in Lot C.
- New this year, 1,000 young fans won the opportunity to get an autograph from a Blackhawks player after the open practice session.
- Held in the United Center's Lot C, the band Spoken Four entertained fans with hours of music while the morning and afternoon also included appearances from Blackhawks alumni, an interactive area, and food and drink
- For the second consecutive year, Chicago Blackhawks Charities held a "stuff the bus" promotion for attendees to donate school supplies to help underprivileged children.





It was the dawn of the Next Ice Age. After 65 years in the historic Chicago Stadium, the Blackhawks moved across Madison Street for the 1994-95 season and into their new home - the United Center.

The Blackhawks' first season in the United Center was certainly a memorable one. Chicago hosted Edmonton on January 25, 1995 in the United Center's inaugural NHL game. Blackhawk forward Joe Murphy scored the first goal in United Center history as the Blackhawks defeated the Oilers 5-1 in the historic game.

That season, the United Center, which has a capacity of 20,500 for hockey (almost 3,000 more than the Stadium) was filled to the rafters almost every time the Hawks took the ice. The Blackhawks set an NHL record by averaging 20,833 fans during the 1994-95 season-becoming the first team in NHL history to record an average of 20,000+ fans for one season.

During the second season of action at the UC, the Blackhawks set another NHL attendance record, becoming the first team in league history to average 20,000+ fans for an entire 41-game regular season. Chicago averaged 20,415 fans per game as 837,021 fans came to watch their Blackhawks.

The Blackhawks continued to set attendance records during their third season at the United Center as a team record 22,819 packed the UC for a matinee against Wayne Gretzky and the New York Rangers on February 15, 1997. Blackhawk hockey at the UC has provided many exciting moments on the ice, but those have been almost equaled by the experience of visiting the United Center.

The United Center features the ultimate in fan entertainment and comfort. Some of the amenities include: an HD video replay scoreboard, 360 degree LED boards on two levels, theatre-style seats, 191 Executive Suites which includes two Super Suites and the Bud Light Legends Lounge, over 3,000 Club seats, 46 permanent concession stands and 194 points of sale, two members only restaurants: The Chicago Stadium Club on the Lexus Club Level and the Ketel One Club, as well as the Bud Select Brew Pub, Iron Works Grill and the Jose Cuervo Cantina,

private banquet facilities, interactive concourse displays, TV monitors throughout the building, Fandemonium (a Blackhawks and Bulls souvenir store) and 11 other merchandise stands.

The United Center also contains the best in fan convenience and accessibility. There are eight escalators and extra wide concourses for better mobility. ATM's are available on all public levels and a coat check service available for our exclusive 200 level Lexus Club members. There are 48 restrooms and an increased capacity for women's restrooms. Seating is unobstructed throughout the arena.

The United Center is a 960,000 square foot multi-use facility that was officially opened on August 18, 1994 with a ribbon cutting ceremony. The UC accommodates 20,500 for hockey, 21,500 for basketball, and up to 23,500 for concerts and other entertainment. The United Center was also home to the 1996 Democratic National Convention.

DIRECTIONS

Coming from the North:

Take 90 East to the Madison St. exit and make a right onto Madison St. The building will then be on the left. Our address is 1901 West Madison St.

Coming from the South:

Take 55 North to the Damen/Ashland exit and make a left, going northbound for approximately seven minutes. The building will then be on the right.

Coming from the East:

Take Madison St. West from the city. Again, our address is 1901 W. Madison.

Coming from the West:

Take 290 East to the Damen St. exit. Take Damen Ave. northbound to Madison St. Make a right onto Madison and the building will be on your right.

MEDIA

UNITED CENTER SEATING CHART



| SECTIONS | MAP | FULL SEASON | SINGLE GAME | GAME DAY | SINGLE PREMIUM | GAME DAY PREMIUM |
|-----------------------------|-----|-------------|-------------|----------|----------------|------------------|
| 300-Level Tickets: | | \$660 | \$25 | \$30 | \$35 | \$40 |
| 300-Level Tickets: | | \$1,188 | \$45 | \$50 | \$55 | \$60 |
| 300-Level Tickets: | | \$1,760 | \$60 | \$65 | \$70 | \$75 |
| Lexus Club Level Tickets: | | \$3,640* | \$85 | \$90 | \$95 | \$100 |
| Lexus Club Level Prime: | | \$4,080* | \$100 | \$105 | \$110 | \$115 |
| 100-Level Tickets: | | \$3,740 | \$120 | \$130 | \$130 | \$140 |
| 100-Level Prime Tickets: | | \$5,500 | \$165 | \$175 | \$180 | \$190 |
| 100-Level Platinum Tickets: | | \$12,540 | \$355 | \$355 | \$400 | \$400 |

* Full season ticket plans based on 42 home game schedule.

* Includes annual premium fee of \$1,000 per seat for Lexus Club Level (200-Level) Full-Season Ticketholder benefits.